

## CHARACTERISTICS OF GEM OF THE STOCK EXCHANGE OF HONG KONG LIMITED (THE "STOCK EXCHANGE")

GEM has been positioned as a market designed to accommodate small and mid-sized companies to which a higher investment risk may be attached than other companies listed on the Stock Exchange. Prospective investors should be aware of the potential risks of investing in such companies and should make the decision to invest only after due and careful consideration.

Given that the companies listed on GEM are generally small and mid-sized companies, there is a risk that securities traded on GEM may be more susceptible to high market volatility than securities traded on the Main Board and no assurance is given that there will be a liquid market in the securities traded on GEM.

Hong Kong Exchanges and Clearing Limited and the Stock Exchange take no responsibility for the contents of this report, make no representation as to its accuracy or completeness and expressly disclaim any liability whatsoever for any loss howsoever arising from or in reliance upon the whole or any part of the contents of this report.

This report, for which the directors (the "Directors") of Link Holdings Limited (the "Company") collectively and individually accept full responsibility, includes particulars given in compliance with the Rules Governing the Listing of Securities on GEM (the "GEM Listing Rules") for the purpose of giving information with regard to the Company. The Directors, having made all reasonable enquiries, confirm that, to the best of their knowledge and belief the information contained in this report is accurate and complete in all material respects and not misleading or deceptive; and there are no other matters the omission of which would make any statement in this report misleading.

## **Contents**

Corporate Information	02
Chairman's Statement	03
Management Discussion and Analysis	04
Corporate Governance Report	15
Environmental, Social and Governance Report	25
Biographical Details of Directors	45
Report of the Directors	48
Independent Auditor's Report	57
Consolidated Statement of Comprehensive Income	61
Consolidated Statement of Financial Position	62
Consolidated Statement of Changes in Equity	64
Consolidated Statement of Cash Flows	66
Notes to the Consolidated Financial Statements	68
Particulars of Properties	151
Financial Summary	152

### **Corporate Information**

#### **DIRECTORS**

#### **Executive Directors**

Mr. Ngan lek (Chairman) Datuk Siew Pek Tho

#### **Non-executive Directors**

Ms. Ngan lek Peng (resigned on 3 April 2020) Mr. Lin Jianguo (appointed on 3 April 2020)

Ms. Zhang Shuo Mr. Zhao Guoming

#### **Independent non-executive Directors**

Mr. Thng Bock Cheng John

Mr. Chan So Kuen

Mr. Lai Yang Chau, Eugene

#### **COMPANY SECRETARY**

Mr. Tong Hing Wah, HKICPA, ACCA

#### **COMPLIANCE OFFICER**

Datuk Siew Pek Tho

#### **AUDIT COMMITTEE**

Mr. Chan So Kuen *(Chairman)* Mr. Thng Bock Cheng John Mr. Lai Yang Chau, Eugene

#### REMUNERATION COMMITTEE

Mr. Lai Yang Chau, Eugene (Chairman)

Mr. Ngan lek

Datuk Siew Pek Tho Mr. Chan So Kuen

Mr. Thng Bock Cheng John

## NOMINATION AND CORPORATE GOVERNANCE COMMITTEE

Mr. Ngan lek (Chairman)
Datuk Siew Pek Tho

Mr. Chan So Kuen

Mr. Lai Yang Chau, Eugene Mr. Thng Bock Cheng John

#### REGISTERED OFFICE

Cricket Square Hutchins Drive PO Box 2681 Grand Cayman KY1-1111 Cayman Islands

# HEADQUARTERS AND PRINCIPAL PLACE OF BUSINESS IN HONG KONG

Room 3503, 35/F West Tower of Shun Tak Centre No.168-200 Connaught Road Central Sheung Wan, Hong Kong

### PRINCIPAL SHARE REGISTRAR AND TRANSFER OFFICE IN THE CAYMAN ISLANDS

Conyers Trust Company (Cayman) Limited Cricket Square Hutchins Drive PO Box 2681 Grand Cayman KY1-1111 Cayman Islands

## HONG KONG BRANCH SHARE REGISTRAR AND TRANSFER OFFICE

Tricor Investor Services Limited Level 54, Hopewell Centre 183 Queen's Road East Hong Kong

#### PRINCIPAL BANKER

DBS Bank Limited 12 Marina Boulevard 43-03 DBS Asia Central Marina Bay Financial Centre Tower 3 Singapore 018982

#### **AUDITOR**

BDO Limited Certified Public Accountants 25th Floor, Wing On Centre 111 Connaught Road Central Hong Kong

#### STOCK CODE

8237

#### **COMPANY'S WEBSITE**

www. link holding slimited. com

#### Chairman's Statement

Dear Shareholders.

On behalf of the board (the "Board") of directors (the "Directors") of Link Holdings Limited (the "Company", together with its subsidiaries, the "Group"), I am pleased to present the results of the Company for the year ended 31 December 2020 (the "Year").

#### BUSINESS AND FINANCIAL REVIEW

The Group is principally engaged in operation of hotel services and properties investment.

For the Year, the Group recorded a total revenue from hotel operation of approximately HK\$57.6 million, accounting for an increase of approximately 4.3% as compared with the last financial year. Such increase was mainly due to the full-year revenue contribution for the Year from the Group's spa hotel in Japan which was opened in September 2019, which was nevertheless partly offset by the decrease in revenue from the Group's Link Hotel in Singapore due to the adverse effect of the coronavirus pandemic. For the Year, loss attributable to owners of the Company was approximately HK\$48.2 million, which was mainly due to (i) the unsatisfactory performance of the Group's hotel business amid the coronavirus pandemic during the Year; (ii) the loss from the Group's distressed debt assets; and (iii) the share of loss of an associate.

As regard the development of the resort project in Bintan, Indonesia, given the Group's financial resources currently available, certain design have been made to accommodate for a reduced budget of overall construction costs. However, the progress of the construction was delayed as the subsisting COVID-19 pandemic has affected the supply chains of various sectors worldwide, including the supply of construction materials. At the same time, as the tourism industry worldwide shall take time to recover and normalise, aiming at providing a newly furnished resort for tourists' enjoyment shortly after the COVID-19 pandemic, the Board expected that, on the basis of having adequate funding, the completion of the construction of the resort project shall be postponed to the end of 2022.

### **PROSPECTS**

Although the Group is facing challenges arising from the subsisting and uncertain development of the coronavirus pandemic since January 2020 which has led to the travel restrictions of tourists in many countries and regions, and affected the Group's hotel business in Asia, we consider such unfavorable market conditions could be progressively relieved upon the upcoming vaccination worldwide, and will not affect the Group's hotel business in the medium to long run. Looking forward, the Company will endeavour to maximise the Group's overall return on assets and its corporate value. The Group adopts an optimistic attitude to cope with any challenges and capture opportunities in a positive way, and remains optimistic in its future growth.

#### **APPRECIATIONS**

Finally, on behalf of the Board, I would like to take this opportunity to express my sincere appreciation to the management and staff of the Group for their dedication, commitment and professionalism in striving to achieve our goals. Our sincere gratitude also goes to all of our shareholders, investors, business partners and stakeholders of the Group for their continued and strong support to the Group. I deeply thank them for their recognition of our vision and strategies towards future development.

#### Ngan lek

Chairman and Executive Director

30 March 2021

#### **BUSINESS REVIEW**

The Group commenced its hotel business in Singapore with the opening of Link Hotel in 2007, and commenced its distressed debt assets management business in 2017. The Group also opened a new spa hotel, namely Hanatsubaki Spa Hotel in Japan in September 2019.

For the Year, the Group continued to stay focused on the operation of its hotel business, and the development of the resort hotel situated in Bintan, Indonesia pursuant to the master plan of the development of the Bintan Assets (as defined in the prospectus of the Company dated 30 June 2014 (the "Prospectus")). Save as disclosed in this annual report, there is no material change in the Group's businesses during the Year. The operation of Link Hotel in Singapore continued to generate the main source of income for the Group during the Year.

#### FINANCIAL REVIEW

For the Year, the Group recorded a total revenue from hotel operation of approximately HK\$57.6 million (2019: approximately HK\$55.2 million), accounting for an increase of approximately 4.3% as compared to FY2019, which was mainly due to the full-year revenue contribution for the Year from the Group's spa hotel in Japan which opened in September 2019, while such increase was partly offset by the decrease in revenue of the Group's Link Hotel in Singapore due to the adverse effect on hotel business caused by the outbreak of the coronavirus (COVID-19) pandemic in early 2020.

For the Year, loss attributable to owners of the Company was approximately HK\$48.2 million (2019: loss of approximately HK\$67.5 million (restated after prior year adjustments)), representing a decease in loss by approximately HK\$19.3 million or 28.6%. The loss for the Year was mainly due to, among others, (i) the loss from the Group's distressed debt assets (i.e. income from distressed debt assets at amortised cost less modification loss) of approximately HK\$14.6 million (2019: loss of approximately HK\$17.5 million) and the related expected credit losses of approximately HK\$1.9 million (2019: approximately HK\$11.0 million); (ii) operating loss of approximately HK\$8.5 million (2019: loss of approximately HK\$12.1 million) in respect of the Group's spa hotel in Japan amid the COVID-19 pandemic; and (iii) share of loss of an associate of approximately HK\$13.7 million (2019: share of loss of approximately HK\$4.4 million (restated after prior year adjustments)), despite the operating profit from Link Hotel which was inadequate to cover the Group's corporate administrative expenses and finance costs.

Basic losses per share for the Year was approximately HK cents 1.381 (2019: basic losses per share of approximately HK cents 1.935 (restated after prior year adjustments)).

#### **Hotel operation**

For the Year, room revenue amounted to approximately HK\$39.7 million (2019: approximately HK\$41.4 million), accounting for approximately 68.9% (2019: approximately 75.0%) of the Group's total revenue from hotel operation. Room revenue mainly represents revenue generated from hotel accommodation in Link Hotel, which accounted for approximately 85.6% of total room revenue for the Year (2019: approximately 96.3%), and depends in part on the achieved average room rate and occupancy rate. Room revenue for the Year also included a minor contribution from the Group's spa hotel in Japan which commenced operation in September 2019.

During the Year, although the normal business of Link Hotel in Singapore was adversely affected by worldwide travel restrictions and lockdown measures due to the COVID-19 pandemic, the hotel has been used as quarantine accommodation for local residents since the second quarter of 2020. As such, the adverse effect was mitigated and the hotel was able to sustain its operation. Nevertheless, the use of Link Hotel as quarantine accommodation is subject to periodic renewal of the relevant contracts with the Singapore government. Should Link Hotel be unable to renew such contracts or the contracts are renewed with less favourable terms due to competition with other local hotel players, while the lockdown measures due to the COVID-19 pandemic subsist and restrict the normal business of the hotel, the income of Link Hotel will be adversely affected going forward.

The following table sets out the total available room nights, occupancy rate, average room rate and Revenue per Available Room ("RevPAR") of the Group's principal hotel, i.e. Link Hotel for the years indicated:

	Year ended 31 Do	Year ended 31 December	
	2020		
Total available room nights	100,284	100,010	
Occupancy rate	75.4%	65.0%	
Average room rate (HK\$)	404.0	555.5	
RevPAR (HK\$)	304.5	362.5	

For the Year, food and beverage ("F&B") revenue was approximately HK\$13.5 million (2019: approximately HK\$6.8 million), representing approximately 23.5% (2019: approximately 12.3%) of the total revenue from hotel operation. F&B revenue represents the sale of F&B in the restaurants, bars, room services and meeting spaces of the Group's hotels. The increase in contribution of F&B revenue for the Year was mainly due to the full-year operation of the Group's spa hotel in Japan and the nature of the food-and-place sales package where the revenue from F&B accounted for a considerable portion of the sales amount of the package.

The Group leased shop units in its hotels and received rental income from hotel tenants. For the Year, rental income from hotel tenants was approximately HK\$2.9 million (2019: approximately HK\$5.8 million) representing approximately 5.0% (2019: approximately 10.5%) of the total revenue from hotel business. The decrease in rental income for the Year was mainly due to the fact that certain shop units of Link Hotel in Singapore cannot be leased out when it was used as COVID-19 quarantine accommodation for most of the Year.

#### **Bintan Assets**

The construction contract for the first stage of the first phase of the Bintan Development Plan (as defined in the Prospectus) was signed in September 2016 (details were disclosed in the Company's announcement dated 29 September 2016). During the Year, due to the tight financial resources and the COVID-19 pandemic, the construction progress was substantially suspended. Based on the assessment of the Group's financial resources available, the Group made certain design changes in order to accommodate for a reduced budget of the overall construction cost. However, the progress of the construction was delayed as the subsisting COVID-19 pandemic has affected the supply chains of various sectors worldwide, including the supply of construction materials. At the same time, as the tourism industry worldwide shall take time to recover and normalise, aiming at providing a newly furnished resort for tourists' enjoyment shortly after the COVID-19 pandemic, the Board expected that, on the basis of having adequate funding, the completion of the construction of the resort project shall be postponed to the end of 2022.

#### Distressed debt assets management business

During the Year, the the Group recorded loss from distressed debts assets (net of modification loss) of approximately HK\$14.6 million (2019: loss of approximately HK\$17.5 million). Due to the outbreak of the COVID-19 pandemic, the execution plan on recovering the distressed debts was substantially suspended during the Year. Besides, due to the nil recoverability of the distressed debts during the Year and the anticipated decrease in value realisable underlying the current downtrend of the PRC economy, the Group recorded a loss allowance for expected credit losses on distressed debt assets of approximately HK\$1.9 million for the Year (2019: approximately HK\$11.0 million).

#### Liquidity, financial resources and capital structure

During the Year, the Group mainly financed its operations with its own working capital and bank and other loans. As at 31 December 2020, the Group had net current liabilities of approximately HK\$207.3 million (2019: net current liabilities of approximately HK\$227.1 million), including cash and cash equivalents of approximately HK\$39.5 million (2019: approximately HK\$36.7 million) and short-term interest-bearing bank and other borrowings of approximately HK\$190.1 million (2019: approximately HK\$189.5 million). As at 31 December 2020, the Group also had non-current interest-bearing bank and other borrowings of approximately HK\$109.6 million (2019: approximately HK\$111.6 million).

The Directors have been closely monitoring its working capital and considered appropriate funding such as internal operating fund, unutilised banking facilities and seeking new external funding. The Directors will manage the capital of the Group and ensure that the Group will have sufficient financial resources to finance its working capital requirements.

The net debt to equity ratio calculated based on the Group's total debts (being amounts due to a non-controlling shareholder of subsidiaries and a director, lease liabilities, interest-bearing bank and other borrowings and convertible bonds, less cash and cash equivalents) divided by the Group's total equity and multiplied by 100% as at 31 December 2020 was approximately 101% (2019: approximately 91% (restated after prior year adjustments)).

Apart from the convertible bonds due in November 2020 (the "CB (due 2020)"), the Company issued new convertible bonds in July 2020 (the "CB (due 2025)") with principal amount of approximately HK\$25.1 million (please refer to the paragraph headed "Issue of securities" below for further details).

During the Year, there was no cancellation or conversion of the CB (due 2020) which matured and was due for redemption on 30 November 2020. Nevertheless, the Company was yet to redeem the CB (due 2020) as at 31 December 2020. Due to the default in repayment, according to the terms of the CB (due 2020), the outstanding principal amount was accredited by 30% and became approximately HK\$32.9 million as at 31 December 2020 (2019: approximately HK\$25.3 million). As at the date of this annual report, the Company was under negotiation with the holder of the CB (due 2020) for an amicable repayable schedule.

For the CB (due 2025), there was no cancellation, conversion or redemption during the Year, and the outstanding principal amount remained at approximately HK\$25.1 million as at 31 December 2020, with maturity date on 17 July 2025.

#### Issue of securities

On 21 June 2020, the Company and Mr. Ng Meng Chit (the "Subscriber") entered into a subscription agreement (the "Subscription Agreement"), pursuant to which, the Subscriber agreed to subscribe for and the Company agreed to issue the CB (due 2025) in the principal amount of HK\$25,128,000 at the initial conversion price (the "Conversion Price") of HK\$0.036 per conversion share (the "Conversion Shares"). The closing price of the Shares quoted on the Stock Exchange on the last trading date immediately prior to the date of the Subscription Agreement is HK\$0.035. Based on the initial Conversion Price of HK\$0.036 per Conversion Share, a total of 698,000,000 Conversion Shares (with aggregate nominal value of HK\$698,000) will be allotted and issued upon exercise of the conversion rights attaching to the CB (due 2025) in full. The subscription and issue of the Convertible Bonds were completed on 17 July 2020. The gross proceeds from the issue of the CB (due 2025) is HK\$25,128,000. The net proceeds is approximately HK\$24,889,000, representing a net issue price of approximately HK\$0.0357.

The Group suffered a net loss of approximately HK\$67.6 million (restated after prior year adjustments) for the year ended 31 December 2019, and the Group's current liabilities, totalling approximately HK\$352.9 million (including the CB (due 2020)), exceeded its current assets by approximately HK\$227.1 million as at 31 December 2019. In addition, the Group's hotel business has been adversely affected by the COVID-19 pandemic. Accordingly, the Group has been undertaking a number of measures, including seeking fund raising opportunities, to improve its liquidity and financial position. Hence, taking into account that the net proceeds will mainly be applied for the redemption of the CB (due 2020) and as general working capital of the Group, the Directors considered that the issue of the convertible bonds will help reduce the Group's liabilities and improve its liquidity position. Please refer to the Company's announcement dated 21 June 2020 for further details.

#### Significant investments

The Group did not acquire or hold any significant investment during the Year (2019: nil).

#### Material acquisitions and disposals

Save for the disposal of the Group's interests in an associate as disclosed in the Company's announcement dated 12 November 2020, during the Year, the Group did not have any material acquisitions and disposals of subsidiaries, associates and joint ventures.

#### **Contingent liabilities**

During the year ended 31 December 2020, the Group was required to make repayment of CB (due 2020) of HK\$25,278,000 and corresponding penalty on default repayment and penalty interest of HK\$7,583,400 and HK\$659,536 respectively. The Group has made the provision as at 31 December 2020. Up to the date of this annual report, the outstanding amount of HK\$33,520,936 had not yet been repaid. In the opinion of the Directors, no further provision was required to be made for the year ended 31 December 2020.

Other than the disclosure above, as at the end of the reporting period, the management of the Group was not aware of any other material claim which was threatened against the Group.

As at 31 December 2019, the Group did not have any contingent liabilities.

#### **Employees and remuneration policies**

As at 31 December 2020, the Group engaged a total of approximately 77 employees (2019: approximately 90). Total staff costs excluding Directors' remuneration for the Year amounted to approximately HK\$24.3 million (2019: approximately HK\$21.6 million). The Group's remuneration policies are in line with the prevailing market practices and are determined on the basis of performance and experience of individual employees.

The Group provides retirement benefits in accordance with the relevant laws and regulations in the place where the staff is employed.

The Company has adopted a share option scheme pursuant to which the Directors and employees of the Group are entitled to participate. As at 31 December 2020, no options had been granted under the share option scheme.

Trainings are provided to the employees to equip them with practical knowledge and skills. For details of the training programmes, please refer to the Environmental, Social and Governance Report.

#### Foreign currency exposure

Substantially all the transactions of the Group's subsidiaries in Singapore, Indonesia, Japan and the PRC are carried out in Singapore dollar, Indonesia Rupiah, Japanese Yen and Renminbi ("RMB") respectively, which are the functional currencies of the subsidiaries. Therefore, foreign currency risk for the respective currencies above are minimal. However, the translation of functional currencies for respective subsidiaries above to presentation currency in Hong Kong dollar might be exposed to foreign currency risk. During the Year, the Group had not used any financial instruments for foreign currency risk hedging purposes. For the analysis of the Group's foreign currency risk, please refer to the note 44 to the consolidated financial statements.

#### Charges on group assets

As at 31 December 2020, certain property, plant and equipment of the Group with net carrying amount of approximately HK\$140.9 million (2019: approximately HK\$168.9 million) were pledged to secure for the banking facilities.

#### **Dividends**

The Directors do not recommend the payment of final dividend for the Year (2019: nil).

#### COMPLIANCE WITH LAWS AND REGULATIONS

The Group has in place compliance and risk management policies and procedures, and members of the senior management are delegated with the continuing obligation to monitor adherence to and compliance with all significant legal and regulatory requirements by the Group.

To the best knowledge of the Board, the Group has complied with the relevant laws and regulations applicable to its business and industry in those jurisdictions in which the Group operates, in all material respects during the Year.

#### **ENVIRONMENTAL POLICIES**

During the Year, the Group has complied with all applicable laws and regulations in relation to environmental protections in all material respects. Details of the Group's environmental, social and governance performance for the Year can be found in in the section headed "Environmental, Social and Governance Report" of this annual report.

#### **KEY RISKS AND UNCERTAINTIES**

The Group has implemented certain risk management practices to mitigate the risks that are present in our operations and financial position.

Risk Name	Description	Control Measures
Strategic and Bus	iness Risk	
Competitor	Newly opened hotels, competitors' renovation/facilities upgrade or promotional campaign of competitors might decrease the attractiveness of our hotel business.	<ol> <li>Continuously monitor pricing, renovation or promotional campaign of our competitors and take necessary actions to reduce the impact on our performance;</li> </ol>
		2. Collect guest satisfactory rating to understand the needs of our guests; and
		3. Reinvestments into our hotel to ensure competitiveness.
Macroeconomic and business environment	Economic downturn and the adverse effect of travel restrictions due to the outbreak of the COVID-19 pandemic which has led to a decrease in	<ol> <li>Keep updated with the macroeconomic and business environment, adjust business activities promptly to adapt to changes; and</li> </ol>
	the number of tourists, corporate travelling budget and their sentiment on consumption could impact the occupancy rate, the competitions among the hotels and the profitability.	2. Closely monitor operating costs and budget.

Risk Name	Description	Control Measures
Brand Name	Any negative impact on the Group's brand name might affect the Group's market share, ability to maintain	Provide clear procedural guidelines to staff to ensure the service level is maintained;
	profitable room rate and occupancy rate.	Revenue team will closely monitor responses from hotel guests on social media; and
		3. Provide code of conduct and training to all staff to increase their awareness of the Company's requirements.
Political and Regulatory	Adverse changes in government policy or regulatory requirement to the hotel industry might affect the Group's business model, incur extra operating cost or affect the Group's	<ol> <li>Continuously monitor the macroeconomic, political and regulatory landscape in the Group's key markets to anticipate issues for possible adjustment of any business activities promptly; and</li> </ol>
	competitiveness.	2. Closely monitor operating costs and savings measures when required.
Operational risk		
Service Quality	Poor service delivered to guests might cause complaint which might lead to a bad rating and negative impact to our	Provide clear procedural guidelines to staff to ensure the service level is maintained;
	brand name, image and market share.	Provide sufficient trainings to staff to ensure high- quality service can be provided; and
		<ol> <li>Local knowledge and cases are shared to enhance staff skill levels to ensure guest satisfaction.</li> </ol>
Human Resources	The hotel industry is a people-intensive business. Insufficient competent staff could affect the ability to deliver quality	<ol> <li>Maintain a competitive remuneration package to attract competent employees;</li> </ol>
	service to the guests and achieve the Group's strategies.	<ol><li>Provide comprehensive training to staff, especially new staff, to maintain their knowledge and skill; and</li></ol>
		3. Share local knowledge and case to enhance staff skill levels to ensure guest satisfaction.

Risk Name	Description	Control Measures
Natural Disaster/ Terrorist Attacks	Continued terrorist incidents around the globe bring tragic damages to people and negative impacts on travellers. Terrorist attacks could	<ol> <li>Conduct ongoing risk surveys by external risk engineering consultant on selected properties focusing on insurable risks;</li> </ol>
	occur at our business location, which could bring fatalities and injuries to our guests and employees, as well as damages to our properties.	2. Organise security threat awareness training sessions in particular to the Group's hotels and the locations in which the Group's operate; and
		3. Establish emergency plans.
	Major disasters, such as fire, extreme weather conditions, contagious diseases, etc., could bring damage to our assets, adversely impact the Group's business operations and earnings and affect the health and safety of the Group's guests and employees.	

#### **Financial Risk**

An analysis of the Group's financial risk management (including foreign currency risk, credit risk, interest rate risk and liquidity risk) are set out in note 44 of the notes to the consolidated financial statements.

#### DISCLAIMER OF OPINION

The following is an extract of the independent auditor's report on the Group's consolidated financial statements for the year ended 31 December 2020 which included a disclaimer of opinion:

"We do not express an opinion on the consolidated financial statements of the Group. Because of the significance of the matters described in the "Basis for Disclaimer of Opinion" section of our report, we have not been able to obtain sufficient appropriate audit evidence to provide a basis for an audit opinion on these consolidated financial statements. In all other respects, in our opinion the consolidated financial statements have been properly prepared in compliance with the disclosure requirements of Hong Kong Companies Ordinance.

#### Appropriateness of going concern assumption

As set out in note 3(c) to the consolidated financial statements, the Novel Coronavirus ("COVID-19") pandemic which began in early 2020 has adversely affected the Group's operations for the year ended 31 December 2020 as the Group has hotel operations in Singapore and Japan and it still has a significant impact on the Group's operations. The Group incurred a loss of HK\$48,302,876 during the year ended 31 December 2020 and, as of that date, had net current liabilities of HK\$207,298,477. As of 31 December 2020, the Group had an interest-bearing bank borrowing of HK\$181,818,100 from a bank which is subject to renewal in March 2022 (Note 29). In addition, as at 31 December 2020, the Group had other financial liabilities of HK\$121,372,113 in total which are repayable on demand, but only had cash and cash equivalents of HK\$39,521,013.

These events and conditions indicate that material uncertainties exist that may cast significant doubt on the Group's ability to continue as a going concern, and therefore that the Group may be unable to realise its assets and discharge its liabilities in the normal course of business.

In view of the above circumstances, the Directors have prepared a forecast which takes into account of certain plans and measures as set out in note 3(c) to the consolidated financial statements. Based on the Directors' assessment, the Group is able to continue as a going concern and it is appropriate to prepare the consolidated financial statements on a going concern basis.

The appropriateness of the consolidated financial statements prepared on a going concern basis largely depends on whether those plans and measures can be successfully implemented as scheduled. However, in respect of the measure to negotiate with contractors to extend the settlement of construction payable of HK\$48,320,812, the directors of the Company have not provided us with information regarding the constructor's consent or intent to granting such extension or revision of repayment schedule. There are no alternative audit procedures that we can perform to obtain sufficient appropriate audit evidence to support such measure can be successfully implemented. As a result, we were unable to conclude whether it is appropriate for the Company to prepare the consolidated financial statements on a going concern basis.

Should the Group fail to continue as a going concern, adjustments would have to be made to reduce the value of assets to their net realisable amounts, to reclassify non-current assets and non-current liabilities as current assets and current liabilities and to provide for any further liabilities which might arise. The effect of these adjustments have not been reflected in these consolidated financial statements.

We disclaimed our opinion on the Company's consolidated financial statements for the year ended 31 December 2019 ("2019 Consolidated Financial Statements") relating to the going concern basis of preparing the consolidated financial statements. The balances as at 31 December 2019 and the amounts for the year then ended are presented as comparative information in the 2020 Consolidated Financial Statements. We disclaimed our audit opinion on the 2020 Consolidated Financial Statements also for the possible effect of the disclaimer of audit opinion on 2019 Consolidated Financial Statements on the comparability of 2020 figures and 2019 figures in 2020 Consolidated Financial Statements.

#### Scope limitation on interest in an associate

As disclosed in note 19 to the consolidated financial statements, the Group had 42.3% equity interest in its associate, Zhuhai Shi Kang Ming De Enterprise Management Service Limited ("Kang Ming De") as at 31 December 2019. During our audit of the Company's 2019 Consolidated Financial Statements, Kang Ming De's staff were unable to attend the business premises to perform daily operation due to travel restrictions implemented by government authority in COVID-19 pandemic. Therefore, we were unable to carry out certain of our audit procedures on the Group's interest in Kang Ming De for the year ended 31 December 2019. In addition, due to the inability of Kang Ming De's staff to attend the business premises, the staff were unable to prepare the financial information of Kang Ming De for the year ended 31 December 2019. As a result, the financial information based on which the Group applied the equity method to account for its interest in Kang Ming De did not cover a full year ended 31 December 2019. Accordingly, together with other matter, we modified our opinion on the 2019 Consolidated Financial Statements.

During the year ended 31 December 2020, the Group's management had obtained Kang Ming De's financial information for the year ended 31 December 2019 and made prior year adjustments (the "PYA") in the Company's 2020 Consolidated Financial Statements to (i) revise the Group's share of the results of Kang Ming De of a full year ended on 31 December 2019 by increasing the share of loss of an associate of HK\$3,186,185 and decreasing the share of other comprehensive income of an associate of HK\$261,930 and recognising an exchange difference arising on translating foreign operations of HK\$50,610; (ii) recognise an impairment loss of HK\$8,723,003 arising from the impairment assessment of the Group's interest in Kang Ming De as at 31 December 2019, which was classified as other gains and losses in the consolidated statement of comprehensive income and the respective exchange difference arising from translation of HK\$128,031; and (iii) decrease the Group's interest in Kang Ming De as at 31 December 2019 by HK\$11,992,477. After taking up the PYA, as detailed in note 47 to the consolidated financial statements, the share of loss of associate for the year ended 31 December 2019 was restated to HK\$4,401,554, the share of other comprehensive income of an associate was restated to HK\$1,032,352, exchange difference on translating foreign operations was restated to HK\$8,240,109, other gains and losses was restated to HK\$24,853,287 and the interest in an associate as at 1 January 2020 was restated to HK\$31,285,205.

As detailed in note 19 to the consolidated financial statements, during the year ended 31 December 2020, the Group disposed of its entire interest in Kang Ming De. Upon the disposal of the interest in Kang Ming De, the Group recognised a gain on disposal of HK\$10,909,956 and released the hotel properties revaluation reserve of HK\$1,308,384 to accumulated losses. In addition, the Group recognised its share of associate's loss of HK\$13,730,964 prior to the disposal of Kang Ming De during the Year.

As Kang Ming De is identified as a significant component of the Group due to its individual financial significance to the Group, accordingly, as part of our audit, we shall perform an audit on the financial information of Kang Ming De which is included in 2020 Consolidated Financial statements. During our audit of the 2020 Consolidated Financial Statements, the Directors of the Company were unable to grant us the access to the books and records and the relevant information of Kang Ming De because Kang Ming De was no longer an associate of the Group and the management of Kang Ming De denied the Group's Directors and our access to the books and records and other information of Kang Ming De. As a result, we were unable to perform an audit on the financial information of Kang Ming De and to determine whether the revisions to 2019 financial statement items (ie the PYA), the Group's share of loss from Kang Ming De for the year ended 31 December 2020 prior to its disposal, the Group's gain on disposal of Kang Ming De and the release of hotel properties revaluation reserve to accumulated losses upon disposal of Kang Ming De were fairly stated.

The limitations on our scope of work on Kang Ming De in our audit of the Group's 2019 Consolidated Financial Statements as summarised in the first paragraph of this section remained unresolved during our current year audit. Therefore, in addition to the limitation on our scope of work in the current year audit as mentioned in the paragraph immediate above, we were unable to determine financial statements items and disclosures relating to Kang Ming De, as restated and presented as comparatives in 2020 Consolidated Financial Statements, including interests in associates of HK\$31,285,205, share of loss of an associate of HK\$4,401,554, share of other comprehensive expense of an associate of HK\$1,032,352 and impairment loss on interests in an associate of HK\$8,723,003 included in other gains and losses were fairly stated.

Any adjustments in respect of the opening balance of interests in an associate as at 1 January 2020 found necessary would have consequential effects on (i) the impairment loss on interests in an associate, if any; (ii) the Group's share of other comprehensive income of an associate for the year ended 31 December 2020, if any; (iii) the gain on disposal of an associate; (iv) the transfer of hotel properties revaluation reserve to accumulated losses upon disposal of an associate; and (v) the related disclosures in 2020 Consolidated Financial Statements."

#### AUDIT COMMITTEE'S VIEW ON THE DISCLAIMER OF OPINION

The audit committee of the Company (the "Audit Committee") had critically reviewed the disclaimer of opinion (the "2020 Audit Qualifications") of the auditors (the "Auditor") and also the management's position and action plan of the Group to address the 2020 Audit Qualifications. The Audit Committee is in agreement with the management with respect to the 2020 Audit Qualifications and the Group's ability to continue as a going concern, and in particular the actions or measures to be implemented by the Group. The Audit Committee's views are based on (i) a critical review of the action plan to address the 2020 Audit Qualifications (and the assumption of successful and continued implementation), (ii) discussions between the Audit Committee, the auditors and the management regarding the 2020 Audit Qualifications; and (iii) the latest development of the COVID-19 pandemic. The Audit Committee is also of the view that the management should continue its efforts in implementing the actions and measures with the intention of mitigating the Group's liquidity pressure, and removing the 2020 Audit Qualifications in the next financial year.

## THE COMPANY'S VIEW AND MEASURES TO ADDRESS THE AUDIT QUALIFICATIONS

In respect of the audit qualifications (the "2019 Audit Qualifications") as disclosed in the independent auditor's report for the year ended 31 December 2019, relating to (i) the appropriateness of the assumption regarding the Company's ability to continue as a going concern; and (ii) the scope limitation and disagreement in accounting treatment on the Group's interest in an associate (which was disposed of in November 2020), the Group has been undertaking a number of measures to improve its liquidity and financial position, including but not limited to: (a) the negotiation with the Group's principal lending bank in Singapore for postponement of principal repayment of its credit facilities; (b) the application for government-supported low-interest-rate loans from Japan financial institutions to finance the operation of the Group's spa hotel in Japan; (c) the application for various COVID-19 related subsidies from local governments so as to reduce the operation costs of the Group; and (d) the completion of issue of new convertible bonds with net proceeds raised amounting to approximately HK\$25 million.

The issues leading to the 2019 Audit Qualifications relating to the Company's ability to continue as a going concern remained unresolved during the audit of the Group's consolidated financial statements for the year ended 31 December 2020. Hence, the Auditor issued disclaimer of opinion on the consolidated financial statements of the Company for the Year, on the basis as set out in the section headed "Basis of disclaimer of opinion" in the independent auditor's report.

In view of the 2020 Audit Qualifications, the Group has discussed with the Auditor prior to the publication of this annual report. In respect of the interest in an associate, as the completion of the disposal of its interest in the associate took place on 4 December 2020, Kang Ming De ceased to be recognised as an associate in the consolidated financial statements of the Company since then, and the Auditors were unable to perform an audit on the financial information of the associate after the disposal. However, given the disposal, the audit qualification on the associate will not be carried forward in respect of the Company's consolidated financial statements for the year ending 31 December 2021.

In order to address the uncertainties which may cast doubt regarding the Group's ability to continue as a going concern, and with a view to removing the 2020 Audit Qualifications in the next financial year, the Company had taken and intends to continue to implement the following measures to mitigate the liquidity pressure and to improve its cash flows, including but not limited to:

- (1) the Group cooperated with the review by its principal lending bank (the "Lending Bank") on its loans, and passed the annual credit assessment conducted by the Lending Bank in March 2021, and the next credit assessment will be conducted in March 2022;
- the Group arranged smooth rollover/renewal of its revolving loans during the period from January to March 2021, and made the interest payment for the revolving loans as requested by the Lending Bank on time;
- (3) the Group successfully negotiated with the Lending Bank to partially defer the principal repayments of its instalment loans for the period from February to June 2021;
- (4) the Group has been communicating with the contractor for further extension of the repayment of the construction payable and an amicable repayment schedule so as to reduce the liquidity pressure to the Group. Further details will be discussed with the contractor by mid-2021;
- (5) the Group's Link Hotel in Singapore obtained government contracts for using the hotel as COVID-19 quarantine accommodation since the second quarter of 2020 and has successfully renewed such contracts upon periodic review by the Singapore government authority. The latest government contract for such usage has been extended to mid-May 2021. The Group will continue to apply for renewal of the contracts with the government should the COVID-19 pandemic subsist, so as to allow the hotel to earn a stable income to sustain its operation;

- (6) the Group will continue to apply for COVID-19 related government subsidies applicable to its hotels in Singapore and Japan, including salary subsidies, levy fee for foreign workers and costs of hotel sterilization, which will reduce the operation costs of the Group to a certain extent;
- (7) the Group will negotiate with potential purchaser(s) regarding the disposal of its distressed debt assets in order to generate working capital and strengthen the Group's liquidity position; and
- (8) the Company will continue its negotiation with the convertible bond holder for an amicable repayment schedule in respect of the convertible bonds which matured in November 2020.

Taking into account the successful and continued implementation of such measures, the management and also the Directors are satisfied that the Group will have sufficient working capital for a period of not less than 12 months from 1 January 2021 to 31 December 2021, and hence it is appropriate to prepare the Group's consolidated financial statements on a going concern basis.

## IMPACT OF THE 2020 AUDIT QUALIFICATIONS ON THE COMPANY'S FINANCIAL POSITION

Should the Group fail to achieve the intended effects resulting from above measures, it might not be able to continue as a going concern, and adjustments would have to be made to reduce the value of assets to their net realisable amounts, to reclassify non-current assets and non-current liabilities as current assets and current liabilities and to provide for any further liabilities which might arise. The effect of these adjustments has not been reflected in these consolidated financial statements.

#### **OUTLOOK**

The Group adopts an optimistic attitude in the future growth of its businesses. Apart from attracting new valuable guests to Link Hotel in Singapore and Hanatsubaki Spa Hotel in Japan, the Group will continue to focus on the development of the Bintan Land (as defined in the Prospectus) to contribute income to the Group and increase return of the assets and enterprise value, with an aim to be a leader of the vacation and resort industry in Asia with international competitiveness. To broaden the Group's income stream, the Group will take the opportunity of "One Belt, One Road" and continuously seek potential acquisition opportunities in the PRC.

Although the Group is facing challenges arising from the outbreak of the COVID-19 pandemic since January 2020 which has led to the travel restrictions of tourists from Hong Kong, China and certain countries, and affected the Group's hotel business in Asia, the Directors consider such unfavorable market conditions could be progressively relieved upon the upcoming vaccination worldwide, and will not affect the Group's hotel business in the medium to long run. The Group will continue to explore potential projects for expanding its business horizon to the Greater China region and other Asian countries in order to capture the opportunities arising from the growth in the tourism industry in the PRC and other areas in Asia. Nevertheless, the Group will take a cautious approach when seeking potential acquisition opportunities to maximise shareholders' value.

#### EVENT AFTER THE REPORTING DATE OF 31 DECEMBER 2020

Save for the impact to the Group's business and operations as a result of the outbreak and subsisting of the COVID-19 pandemic as disclosed above, which may affect the financial results of the Group, the Board is not aware of any important event requiring disclosure that has taken place subsequent to 31 December 2020 and up to the date of this annual report. For details, please refer to Note 48 to the consolidated financial statements of the Group.

The Group is committed to high standards of corporate governance in the interest of its shareholders. It has continued and will continue to identify and adopt the best corporate governance practices appropriate to the Company.

#### CORPORATE GOVERNANCE CODE

Save as disclosed in the section headed "Board of Directors" in the Corporate Governance Report, during the Year, the Company has complied with the code provisions set out in the Corporate Governance Code (the "CG Code") contained in the Appendix 15 to the GEM Listing Rules.

#### SECURITIES TRANSACTIONS BY DIRECTORS

The Company adopted the required standard of dealings as set out in Rules 5.48 to 5.67 of the GEM Listing Rules as the code of conduct regarding securities transactions in securities of the Company by the Directors. Having made specified enquiry with the Directors, all the Directors confirmed that they had complied with the required standard of dealings during the Year.

#### **BOARD OF DIRECTORS**

The Board is responsible for the formulation of strategies and policies, including an oversight of the management. The management of the Company is responsible for the day-to-day operations of the Company. As at 31 December 2020, the Board comprised eight Directors, including two executive Directors, three non-executive Directors ("NEDs") and three independent non-executive Directors ("INEDs").

During the period from 1 January 2020 up to the date of this report, there have been changes in the composition of the Board. As at the date of this report, the Board comprised eight Directors, including two executive Directors, three NEDs and three INEDs. The list of all Directors and the aforesaid changes are set out below:

#### **Executive Directors**

Mr. Ngan lek (Chairman) Datuk Siew Pek Tho

#### Non-executive Directors

Ms. Ngan lek Peng (resigned on 3 April 2020) Mr. Lin Jianguo (appointed on 3 April 2020)

Mr. Zhao Guoming Ms. Zhang Shuo

#### **Independent non-executive Directors**

Mr. Thng Bock Cheng John

Mr. Chan So Kuen

Mr. Lai Yang Chau, Eugene

Each of the INEDs, namely Mr. Chan So Kuen, Mr. Lai Yang Chau, Eugene and Mr. Thng Bock Cheng John has appropriate professional qualifications, or accounting or legal or related financial management expertise.

In determining the independence of INEDs, the Board has followed the requirements set out in the GEM Listing Rules. The Company has received from each of the INEDs an annual confirmation of independence pursuant to Rule 5.09 of the GEM Listing Rules. Based on such confirmation, the Company is of the view that all the INEDs have met the independence guidelines set out in Rule 5.09 of the GEM Listing Rules and considers that they are independent.

Pursuant to the articles of association of the Company (the "Articles"), at each annual general meeting, one-third of the Directors for the time being, or, if their number is not three or a multiple of three, then the number nearest to but not less than one-third, shall retire from office by rotation provided that every Director, including those appointed for a specific term, shall be subject to retirement by rotation at least once every three years. A retiring Director shall be eligible for re-election. A circular which includes the biographical details of the retiring Directors who stand for re-election together with the notice of annual general meeting of the Company will be despatched to the shareholders of the Company in due course.

The Board meets regularly, and at least four times a year of approximately quarterly intervals. Between scheduled meetings, senior management of the Company from time to time meets with Directors to discuss the businesses of the Company. In addition, Directors have full access to information on the Group and independent professional advice whenever deemed necessary by the Directors.

During the Year, the Board held four regular board meetings. The attendance records of these meetings are set out below:

	Attendance (for general meetings)	Attendance (for Board meetings)
Executive Directors		
Mr. Ngan lek	0/1	4/4
Datuk Siew Pek Tho	1/1	4/4
Non-executive Directors		
Ms. Ngan lek Peng (resigned on 3 April 2020)	0/1	N/A
Mr. Lin Jianguo (appointed on 3 April 2020)	0/1	4/4
Mr. Zhao Guoming	0/1	4/4
Ms. Zhang Shuo	0/1	3/4
Independent non-executive Directors		
Mr. Chan So Kuen	0/1	4/4
Mr. Lai Yang Chau, Eugene	0/1	2/4
Mr. Thng Bock Cheng John	0/1	4/4

The annual general meeting of the Company was held on 23 June 2020. Except for Datuk Siew Pek Tho, the other Directors, due to their respective other important engagements, did not attend the annual general meeting of the Company held on 23 June 2020.

Biographical details of the Directors are set out in the section of "Biographical Details of Directors" on pages 45 to 47. Mr. Ngan lek, the chairman and executive Director of the Company, is the elder brother of Ms. Ngan lek Peng, a former NED. Datuk Siew Pek Tho, an executive Director, is the brother-in-law of Mr. Ngan lek and Ms. Ngan lek Peng. Save as disclosed above, there are no family or other material relationships among members of the Board.

#### ROLES AND RESPONSIBILITIES OF THE BOARD

The Company is headed by the Board which is responsible for the leadership, control and promotion of success of the Group in the interest of the Shareholders by formulating overall strategies of the Group, setting management targets, and supervising management performance.

#### DELEGATION BY THE BOARD

The overall management and control of the Company's business are vested in its Board, which assumes responsibility for its leadership and control of the Company and is collectively responsible for promoting the success of the Company by directing and supervising the Company's affairs.

Management is responsible for the day-to-day management of the Group's businesses and the implementation of the strategies and policies as determined by the Board. Where the Board delegates aspects of its management and administrative functions to the management, it gives clear directions as to the powers of management and periodically reviews the delegations to the management to ensure that they are appropriate and continue to be beneficial to the Group as a whole.

#### CHAIRMAN AND CHIEF EXECUTIVE OFFICER

Under code provision A.2.1 of the CG Code, the role of the chairman and chief executive officer should be separated and should not be performed by the same individual. The posts of chairman and chief executive officer are separated to ensure a clear division between the chairman's responsibility to manage the Board and the chief executive officer's responsibility to manage the company's business. The separation ensures a balance of power and authority so that power is not concentrated.

Mr. Ngan lek as a chairman of the Group, plays a leading role and is responsible for formulating development strategies and overseeing the overall business of the Group. During the Year, the Company did not have an officer with the title of chief executive officer. The duties of the chief executive officer have been undertaken by the members of the Board. The Board considers that this structure will not impair the balance of power and authority of the Board. The Board currently comprises two executive Directors, three NEDs and three INEDs.

The Company has complied with the code provisions as set out in the CG Code contained in Appendix 15 of the GEM Listing Rules throughout the Year.

#### **BOARD DIVERSITY POLICY**

The Board had adopted a board diversity policy (the "Board Diversity Policy") in December 2018, which sets out the approach to achieve diversity on the Board. The Company considered diversity of board members can be achieved through consideration of a number of aspects, including but not limited to gender, age, cultural and educational background, ethnicity, integrity, management experience, technical skills, industry or professional knowledge and experience. All Board appointments are based on meritocracy, and candidates are considered against objective criteria, having due regard for the benefits of diversity on the Board.

#### NOMINATION POLICY

The Board had adopted a nomination policy (the "Nomination Policy") in December 2018, which sets out the approach to determine the nomination of Directors, the procedure, process and criteria to be adopted for the purposes of selecting and recommending candidates for directorship, and shall make recommendations to the Board on the appointment or re-appointment of Directors.

The Company considered that, in assessing the suitability of a proposed candidate, the nomination committee of the Board may make reference to certain criteria, including but not limited to experience in the Company's principal business and/or the industry in which the Company operates, balance of skills, knowledge and experience on the Board, and various aspects set out in the Board Diversity Policy.

## DIRECTORS' CONTINUOUS TRAINING AND PROFESSIONAL DEVELOPMENT

Pursuant to the code provision A.6.5 of the CG Code, all directors should participate in continuous professional development to develop and refresh their knowledge and skills so as to ensure their contribution to the board remains informed and relevant.

The Company should be responsible for arranging and funding suitable training, placing an appropriate emphasis on the roles, functions and duties of the director.

During the Year and up to the date of this report, the Company has arranged an in-house seminar for the Directors on the topic relating to compliance of the GEM listing rules. Directors are also encouraged to keep up-to-date their knowledge of directors' duties and responsibilities by reading relevant materials or attending relevant training courses.

#### AUDIT COMMITTEE

The Company has established an audit committee (the "Audit Committee") on 20 June 2014 with written terms of reference in compliance with the requirements as set out in Rule 5.28 of the GEM Listing Rules. The primary duties of the Audit Committee are set out in its terms of reference which are posted on the websites of the Company and the Stock Exchange.

The Audit Committee comprises three INEDs, namely, Mr. Chan So Kuen, Mr. Lai Yang Chau, Eugene and Mr. Thng Bock Cheng John. Mr. Chan So Kuen is the chairman of the Audit Committee. The Audit Committee has met the external auditor of the Group to review the accounting principles and practices adopted by the Group and discussed auditing, internal control, risk management and financial reporting matters including the review of this report and financial statements of the Group for the Year. During the Year, the Audit Committee held five meetings. The attendance record of the Audit Committee meetings during the Year are set out below:

	Attendance
Mr. Chan So Kuen (Chairman)	5/5
Mr. Thng Bock Cheng John	5/5
Mr. Lai Yang Chau, Eugene	3/5

During the Year, the Audit Committee reviewed with the management or the auditors of the Company (i) the audit findings; (ii) the accounting principles and practices adopted by the Company; (iii) financial reporting matters (including quarterly, half-yearly and annual results); and recommended to the Board the re-appointment of the external auditor at the 2020 annual general meeting (the "2020 AGM"). The audited consolidated results of the Group for the Year have been reviewed by the Audit Committee.

#### REMUNERATION COMMITTEE

The Company established a remuneration committee (the "Remuneration Committee") on 20 June 2014 in compliance with Rule 5.34 of the GEM Listing Rules. The primary duties of the Remuneration Committee are set out in its terms of reference which are posted on the websites of the Company and the Stock Exchange.

The Remuneration Committee consists of five members, namely, Mr. Ngan lek, Datuk Siew Pek Tho, Mr. Lai Yang Chau, Eugene, Mr. Chan So Kuen and Mr. Thng Bock Cheng John. Mr. Lai Yang Chau, Eugene is the chairman of the Remuneration Committee and majority of the members are INEDs.

During the Year, the Remuneration Committee held two meetings. Details of the attendance of the Remuneration Committee meetings during the Year are set out below:

	Attendance
Mr. Lai Yang Chau, Eugene (Chairman)	2/2
Mr. Ngan lek	2/2
Datuk Siew Pek Tho	2/2
Mr. Thng Bock Cheng John	2/2
Mr. Chan So Kuen	2/2

During the Year, the Remuneration Committee has considered and reviewed the existing terms of appointment of the Directors and the remuneration package of a newly appointed non-executive Director, which were considered fair and reasonable. The Remuneration Committee has also determined, with delegated responsibility, the remuneration packages of individual executive Directors and senior management.

#### NOMINATION AND CORPORATE GOVERNANCE COMMITTEE

The Company established a nomination and corporate governance committee (the "Nomination and Corporate Governance Committee") on 20 June 2014. The primary duties of the Nomination and Corporate Governance Committee are set out in its terms of reference which are posted on the websites of the Company and the Stock Exchange.

The Nomination and Corporate Governance Committee consists of five members, namely, Mr. Ngan lek, Datuk Siew Pek Tho, Mr. Chan So Kuen, Mr. Lai Yang Chau, Eugene and Mr. Thng Bock Cheng John. Mr. Ngan lek is the chairman of the Nomination and Corporate Governance Committee. During the Year, the Nomination and Corporate Governance Committee held two meetings. Details of the attendance of the Nomination and Corporate Governance Committee meetings are set out below:

	Attendance
Mr. Ngan lek (Chairman)	2/2
Datuk Siew Pek Tho	2/2
Mr. Chan So Kuen	2/2
Mr. Lai Yang Chau, Eugene	2/2
Mr. Thng Bock Cheng John	2/2

During the Year, the Nomination and Corporate Governance Committee has (i) considered and reviewed the Nomination Policy, the Board Diversity Policy, the Company's policies and practices on corporate governance, the process and criteria to select and recommend candidates for directorship; (ii) approved the nomination for appointment of a new non-executive Director; and (iii) recommended the Board to approve the proposed sequence for re-election of retiring Directors in the 2020 AGM. The Nomination and Corporate Governance Committee considers that the Nomination Policy, the Board Diversity Policy and the existing polices and practices of corporate governance of the Company are suitable.

#### DIRECTORS' RESPONSIBILITY FOR THE FINANCIAL STATEMENTS

The Directors acknowledge their responsibility for preparing the financial statements of the Group in accordance with the statutory requirement and applicable accounting standards. The Directors' responsibilities in the preparation of the financial statements and the auditor's responsibilities are set out in the section headed "Independent auditor's report" of this report.

#### RISK MANAGEMENT AND INTERNAL CONTROL

The Board is responsible to maintain a sound and effective risk management and internal control system, in order to protect the interest of the Company and its shareholders. The risk management and internal control systems are designed to manage rather than eliminate the risks of failure to achieve the Company's business objectives, and can only provide reasonable, but not absolute assurance against material misstatements or losses.

The Company has established an Enterprise Risk Management Framework (the "ERM Framework") in order to implement risk management effectively. Our ERM Framework comprises two key elements: risk management structure and risk management process.

#### Risk Management Structure

#### **Board of Directors**

The Board has a duty to ensure the effectiveness of the risk management and internal control systems of the Group (the "ERM system"). The Board oversees the ERM system, assesses and evaluates the Group's business strategies and risk tolerance. The Board monitors the ERM system in an on-going manner, and with assistance from the Audit Committee, reviews at least annually the effectiveness of the ERM system.

#### Audit Committee

The Audit Committee has the second highest responsibility to risk management and internal control. The Audit Committee assists the Board in overseeing the Group's ERM system by providing support and advice, including on-going monitoring of the execution of risk management processes, reviewing the Group's risk register, reviewing and approving the internal control review plan and results.

#### Management

The management, comprising the Board and senior managers, (the "Management") is responsible for identifying and monitoring the risks relevant to daily operations of the Group. The Management reports to the Board and the Audit Committee on the risks identified including strategic, operational, financial, reporting and compliance risks and its changes during the Year. The Management is also responsible to develop appropriate internal control measures to mitigate the risk, identify and resolve material internal control defects.

#### Independent internal control consultant and auditors

To ensure the independence of the internal control review, the Group has outsourced the internal audit function to an independent internal control consultant (the "IC consultant") whose scope of work includes reviewing the effectiveness of the Group's risk management and internal control systems. The scope of the internal control review is risk-based and is reviewed by the Audit Committee, and the IC consultant is able to communicate with the Audit Committee directly regarding the results of their review. The Auditor is also able to communicate the internal control issues they noticed during their audit to Audit Committee directly.

#### **Risk Management Process**

Our ERM Framework defined the procedures for identifying, assessing, responding and monitoring risks and their changes. Through regular discussion with each operating functions, the Group can strengthen the understanding of risk management such that all employees will understand and report various risks identified to the Management in a timely manner. It enhanced the Group's ability to identify and manage risks.



To identify and prioritize material risks throughout the Group, Management will communicate with each operating functions, collect significant risk factors that affect the Group from bottom to top, including strategic, operational, financial, reporting and compliance risks. After identifying all relevant risks, Management will assess the potential impact and possibilities of the risks and prioritize the risks. Appropriate internal control measures are then developed to mitigate the risks identified and the changes of risks in an on-going manner.

#### Main features of our risk management and internal control systems

#### Maintain an effective internal control system (operational level)

- Establish clear internal control policies and procedures, clearly define the responsibilities, authorities and accountabilities of each key positions;
- Establish code of conduct, explain the Group's requirements on integrity and ethical value to all staffs;
- Establish whistle blowing mechanism, encourage employees to report incidents of misconduct or fraud;
- Establish appropriate level of information technology access rights, avoid leakage of price sensitive information;
- Establish insider information disclosure policy, including reporting channel and responsible person of disclosure, unified response to external enquiries and obtain advice from professionals or the Stock Exchange, if necessary.

During the Year, the Board has reviewed the effectiveness of internal control policies and procedures, including those related to financial reporting and GEM Listing Rules compliance. The Board has considered the adequacy of resources, staff qualifications and experience, training programmes and budget of the accounting, internal audit and financial reporting functions during the evaluation of the effectiveness of risk management and internal control systems.

#### On-going risk monitoring (risk management level)

Based on the ERM Framework and risk management policies established by the Board, the Management communicates with each operating functions, collects significant risk factors that affect the Group from bottle to top. The Group has established a risk register to record the risks identified, and the Management assesses the potential impact and possibilities of the risks and develop appropriate internal control measures to mitigate the risks identified.

During the Year, the Management conducted evaluation of risk management structure and procedures and submitted a risk assessment report to the Board and the Audit Committee, including a 3-year internal control review plan, to enable the Board and Audit Committee to effectively monitor and mitigate the major risks of the Group.

#### Independent review

The Group has appointed the IC consultant to conduct the annual internal control review<sup>1</sup> and the scope of review has covered the period from 1 January 2020 to 31 December 2020. An internal control review report has been provided to the Audit Committee.

The Management has established a remediation and improvement plan for internal control weaknesses identified. Nothing has come to the Audit Committee's or the Board's attention that causes them to believe that the risk management and internal control systems of the Group are inadequate or ineffective.

#### EXTERNAL AUDITOR'S REMUNERATION

The statement of the external auditor of the Company on their reporting responsibilities and opinion on the Group's financial statements for the Year is set out in the section headed "Independent Auditor's Report" in this annual report. The Audit Committee is responsible for considering the appointment of the external auditor and reviewing any non-audit functions performed by the external auditor, including whether such non-audit functions could lead to any potential material adverse effect on the Company.

The fees charged by the external auditor of the Company in respect of audit services and non-auditing services (interim results review) for the Year amounted to approximately HK\$1.3 million (2019: approximately HK\$1.1 million) and nil (2019: approximately HK\$0.43 million) respectively.

#### **COMPANY SECRETARY**

All Directors have access to the advice and services of the company secretary. The company secretary reports to the chairman on board governance matters, and is responsible for ensuring that the Board and Board committees procedures are followed, and for facilitating communications among Directors, senior management as well as with shareholders of the Company.

Our company secretary, Mr. Tong Hing Wah undertook over 15 hours of professional training to update his skills and knowledge for the Year.

The internal control review performed by the IC consultant does not constitute an assurance engagement made in accordance with Hong Kong Standards on Auditing, Hong Kong Standards on Review Engagements or Hong Kong Standards on Assurance Engagements issued by the Hong Kong Institute of Certified Public Accountants

#### APPROPRIATENESS OF GOING CONCERN ASSUMPTION

The Novel Coronavirus ("COVID-19") pandemic which began in early 2020 has adversely affected the Group's operations for the year ended 31 December 2020 as the Group has hotel operations in Singapore and Japan and it still has a significant impact on the Group's operations. The Group incurred a loss of HK\$48,302,876 during the year ended 31 December 2020 and, as of that date, had net current liabilities of HK\$207,298,477. As of 31 December 2020, the Group had an interest-bearing bank borrowing of HK\$181,818,100 from a bank which is subject to renewal in March 2022. In addition, as at 31 December 2020, the Group had other financial liabilities of HK\$121,372,113 in total which are repayable on demand, but only had cash and cash equivalents of HK\$39,521,013.

These events and conditions indicate that material uncertainties exist that may cast significant doubt on the Group's ability to continue as a going concern, and therefore that the Group may be unable to realise its assets and discharge its liabilities in the normal course of business.

The Company had taken and intends to continue to implement the following measures to mitigate the liquidity pressure and to improve its cash flows, including but not limited to:

- (1) the Group cooperated with the review by its principal lending bank (the "Lending Bank") on its loans, and passed the annual credit assessment conducted by the Lending Bank in March 2021, and the next credit assessment will be conducted in March 2022:
- the Group arranged smooth rollover/renewal of its revolving loans during the period from January to March 2021, and made the interest payment for the revolving loans as requested by the Lending Bank on time;
- (3) the Group successfully negotiated with the Lending Bank to partially defer the principal repayments of its instalment loans for the period from February to June 2021;
- (4) the Group has been communicating with the contractor for further extension of the repayment of the construction payable and an amicable repayment schedule so as to reduce the liquidity pressure to the Group. Further details will be discussed with the contractor by mid-2021;
- (5) the Group's Link Hotel in Singapore obtained government contracts for using the hotel as COVID-19 quarantine accommodation since the second quarter of 2020 and has successfully renewed such contracts upon periodic review by the Singapore government authority. The latest government contract for such usage has been extended to mid-May 2021. The Group will continue to apply for renewal of the contracts with the government should the COVID-19 pandemic subsist, so as to allow the hotel to earn a stable income to sustain its operation;
- (6) the Group will continue to apply for COVID-19 related government subsidies applicable to its hotels in Singapore and Japan, including salary subsidies, levy fee for foreign workers and costs of hotel sterilization, which will reduce the operation costs of the Group to a certain extent;
- (7) the Group will negotiate with potential purchaser(s) regarding the disposal of its distressed debt assets in order to generate working capital and strengthen the Group's liquidity position; and
- (8) the Company will continue its negotiation with the convertible bond holder for an amicable repayment schedule in respect of the convertible bonds which matured in November 2020.

Taken into account of these measures and that the operating environment would gradually improve upon the COVID-19 vaccination worldwide and the performance of hotel operations would be in line with this trend (though with some time lag) with the expectation of gradual relaxation of travel restrictions both locally and worldwide, the Directors are satisfied that it is appropriate to prepare the consolidated financial statements on a going concern basis.

Should the Group fail to achieve the intended effects resulting from above measures, it might not be able to continue as a going concern, and adjustments would have to be made to reduce the value of assets to their net realisable amounts, to reclassify non-current assets and non-current liabilities as current assets and current liabilities and to provide for any further liabilities which might arise. The effect of these adjustments has not been reflected in these consolidated financial statements.

#### SHAREHOLDERS' RIGHTS

Pursuant to article 58 of the Articles, any one or more shareholders of the Company holding at the date of deposit of the requisition not less than one-tenth of the paid up capital of the Company carrying the right of voting at general meetings of the Company shall at all times have the right, by written requisition to the Board or the company secretary, to require an extraordinary general meeting to be called by the Board for the transaction of any business specified in such requisition; and such meeting shall be held within two (2) months after the deposit of such requisition. If within twenty-one (21) days of such deposit the Board fails to proceed to convene such meeting the requisitionist(s) himself (themselves) may do so in the same manner, and all reasonable expenses incurred by the requisitionist(s) as a result of the failure of the Board shall be reimbursed to the requisitionist(s) by the Company. In the event that any shareholders of the Company holding at the date of deposit of the requisition not less than one-tenth of the paid up capital of the Company carrying the right of voting at general meetings of the Company would like to call for an extraordinary general meeting, please make a written requisition to the principal office of the Company in Hong Kong from time to time, making attention to "The Board of Directors and the company secretary".

There are no provisions allowing shareholders to put forward proposals at the general meetings under the memorandum and articles of association. If shareholders wish to do so, they may request to convene an extraordinary general meeting as stipulated above and specify the proposals in such written requisition. For any enquiries, shareholders are welcome to contact the Company by post to the principal office of the Company in Hong Kong, by phone at (852) 3521 1706 or by fax at (852) 2180 7460.

#### **INVESTOR RELATIONS**

All corporate communication materials published on the GEM website (http://www.hkgem.com) are posted on the Company's corporate website (http://www.linkholdingslimited.com) as soon as practicable after their release. The Company's constitutional documents are also available on both websites. During the Year, there were no significant changes to the Company's constitutional documents.

#### ABOUT THIS REPORT

Link Holdings Limited ("Link" or the "Company") together with its subsidiaries (the "Group" or "We") is pleased to present the Environmental, Social and Governance ("ESG") Report for the year ended 31 December 2020 ("the "Report") which outlines our approaches, strategies and performances of sustainability development.

#### REPORTING PERIOD AND SCOPE

The Report covers the period from 1 January 2020 to 31 December 2020 (the "Reporting Period"). Unless otherwise specified, the Report will focus on our principal business, the operation of Link Hotel in Singapore, which contributed the major source of revenue to the Group during the Reporting Period.

#### REPORTING STANDARDS

The Report was prepared in accordance with the applicable disclosure requirements of the Environmental, Social and Governance Reporting Guide (the "ESG Reporting Guide") as set out in Appendix 20 to the Rules Governing the Listing of Securities on GEM of The Stock Exchange of Hong Kong Limited (the "GEM Listing Rules"). As for details of our corporate governance, please refer to the Corporate Governance Report section of our Annual Report.

#### ACCESS TO THE REPORT

The Report is available in both Chinese and English on the Group's official website. The English version shall always prevail for any inconsistency or ambiguity between the two versions.

#### YOUR FEEDBACK

The Group acknowledges the importance of our stakeholders' feedbacks. Should you have any suggestions or comments on the content of the Report or our overall performance in sustainable development, please do not hesitate to contact us at general@linkholdingslimited.com.

#### ABOUT LINK HOTEL

#### The Cultural Heritage of Singapore

Our operation of the award-winning heritage boutique hotel, Link Hotel, located at the heart of the oldest housing estate in Singapore, has been the first and only hotel to be converted from conserved art deco apartment blocks built by the Singapore Housing Development Board in the 1950s and 1960. It has 274 guest rooms with different room categories located at two separate buildings, the Lotus Block and the Orchid Block, serving the need of business, leisure or family travellers.





Our Employees

The Link Hotel

Our mission is to deliver a "Home Away from Home" experience to all guests. We are determined to become a cultural ambassador of the region and promote the history of the area. With a classic British public housing reddish style exterior design, we have incorporated bird cages, representing the neighbourhood's signature leisure activity and traditional abacus into the design concept of the lobby. We strive to create a culturally inspired and comfortable experience for our guests in the old town of Singapore.



The Interior of the Link Hotel



The Interior of the Link Hotel

We are committed to drawing visitors to the district where we operate and enabling them to explore in depth the heritage of Singapore. We see ourselves as a cultural ambassador by turning ourselves into an attraction. The attractions in our neighbourhood and our hotel property come in great varieties, including

- Tiong Bahru Heritage Trail, an exploration trip for the visitors to immerse themselves in the Art Deco buildings in the area;
- Tiong Bahru Market, a landmark since its renovation in 2006, not only selling groceries for locals but offering a spacious and clean indoor dining area with a great selection of Singaporean cuisines;
- Qi Tian Gong Temple, worshipping more than ten monkey god statues where visitors can pray for good fortune;
- Tasty Loong restaurant at Link Hotel, featuring an award-winning celebrity chef who serves Chinese cuisines with a touch of modern creations; and
- Nanyang Old Coffee at Link Hotel, which has been a signature back in the 1940s for making traditional coffees with classic kaya toasts.



Qi Tian Gong Temple



Tiong Bahru Market



Tasty Loong



Nanyang Old Coffee

#### **Impacts of the COVID-19 Pandemic**

The outbreak of COVID-19 has deeply impacted the worldwide hospitality industry for the entire year of 2020. Travellers have become less mobile as the restriction measures carried out by the local government has prevented them from travelling frequently across countries. In the midst of the pandemic, we have been appointed by the Government of Singapore as a hotel for quarantine purposes starting from 16 April 2020. Singaporeans, dormitory workers, students, or domestic helpers who are required to be in quarantine for 14 days are eligible for staying at Link. We ensure that the facilities and accommodations provided are properly cleaned and sanitized before making them available to our guests. Our employees are also well-trained with sufficient protective equipment in order to fulfil the expectations of our guests. The Group endeavours to fight against COVID-19 together in the hospitality industry with the local government so that travellers from all over the world will be able to visit Link in the future when the pandemic is over.

#### **OUR SUSTAINABILITY APPROACH**

It is our belief that historic buildings and cultural heritage of the country could be passed down from one generation to the next through our business, as it is our commitment to be a responsible corporate citizen to create long-term value. We are devoted to integrating environmental, social and governance considerations into the way we manage our business with an aim to create positive social and environmental impacts to our society.

We believe that sustainability encompasses not just cultural preservation, but also underpins our environmental performance, contribution to the wider community, our core business practices and our relationships with stakeholders. Our approach is guided by various standards and policies. We centre our sustainability efforts on four sustainability values.

- The Link with Our Guests
- The Link with Our People
- The Link with Our Community
- The Link with Our Environment

#### Stakeholder Engagement

Stakeholder engagement is a key component of our strategy to anticipate, shape and adapt to changes in the business environment. We regularly engage with a range of stakeholders in our daily operations. Engaging with our stakeholders allows us to better shape our business strategy to respond to their needs, and build business intelligence to make informed decisions, anticipate risks and strengthen key relationships.

Our key stakeholders are those that are significantly influenced by, or have the ability to influence our business, which include our guests, employees, investors and shareholders, government, suppliers and business partners as well as the local community. The chart below shows the channels used to engage various key stakeholder groups and the material sustainability issues of concern to each group.

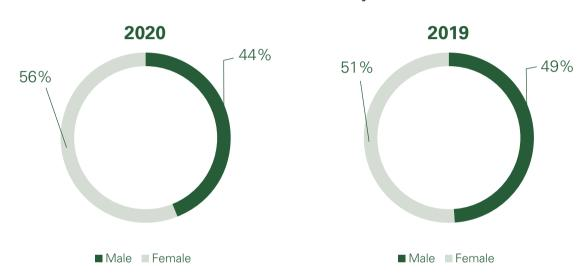
Stakeholder Group	Communication Channels	Matters of Interest
Guests	<ul> <li>Feedback cards</li> <li>E-mails</li> <li>Interactions with hotel employees during the visit</li> </ul>	<ul> <li>Overall value of the cost</li> <li>Customer service quality</li> <li>Providing a "Home Away from Home" experience during the hotel stay</li> <li>Price attractiveness</li> <li>Proximity to tourist attraction</li> </ul>
Employees	<ul> <li>Briefings and meetings</li> <li>Internal e-mails</li> <li>Notice board for employees</li> <li>Employee events</li> </ul>	<ul> <li>➤ Workplace health and safety</li> <li>➤ Benefits and remunerations</li> <li>➤ Employee trainings</li> <li>➤ Career opportunities</li> <li>➤ Team cohesiveness</li> </ul>
Investors & Shareholders	<ul><li>Annual reports</li><li>General meetings</li><li>Official website</li></ul>	<ul><li>➤ Financial performance</li><li>➤ Market positioning</li><li>➤ Peer competitions</li></ul>
Government	<ul><li>Meetings</li><li>Site visits</li></ul>	<ul><li>Heritage and cultural conservation</li><li>Benefits to Singapore's tourism</li></ul>
Suppliers and Business Partners (including tenants and booking agents)	<ul> <li>E-mails</li> <li>Consultations and meetings</li> <li>Phone calls</li> <li>Site visits and meetings</li> </ul>	<ul><li>➤ Financial performance</li><li>➤ Relationship management</li><li>➤ Business volume</li></ul>
Local Community	<ul><li>➤ E-mails</li><li>➤ Service hotline</li></ul>	<ul> <li>Economic growth and job opportunities</li> <li>Impacts on environment (e.g. noise, water, light pollution etc.)</li> <li>Impacts on the neighbourhood (e.g. increase of tourists, traffic etc.)</li> </ul>

#### THE LINK WITH OUR PEOPLE

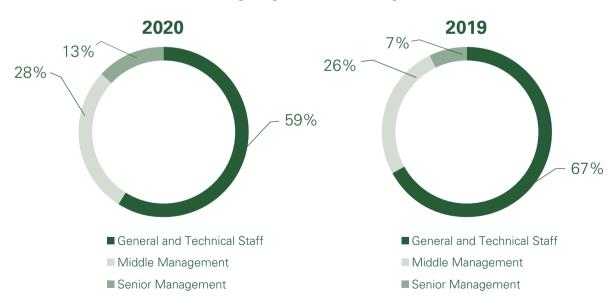
#### **Equal Employer**

To demonstrate that the Group values our employees, we have stringently complied with the Employment Act of Singapore to ensure equal opportunities are given to our employees. We are committed to creating a harmonious working environment for everyone. Link does not tolerate any kind of discrimination including sex, sexual orientation, race, colour, religion, national origin, age or disability. We have our own set of policies and operational standards for our employees to follow. Our employees' handout has clearly set out our policy concerning recruitment, employment, training, compensation, benefits, promotions and dismissals. As of 31 December 2020, we have a total of 32 full-time employees who work in Singapore at the Link Hotel. Below shows the diversity in our workforce:

## **Gender Diversity**



## **Employee Diversity**



Our equitable employee packages offer benefits along with fair remuneration according to the requirements of The Employment Act. To maintain our package at a competitive level, regular review and adjustments would be made to keep up with the industry standard.

During the Reporting Period, the Group was not aware of any material non-compliance with the Employment Act of Singapore and other applicable local laws in relation to employment.

#### **Training and Development**

It is important to continuously provide training to our employees to ensure their services and knowledge align with the Group's standard. For the hospitality industry being a competitive and dynamic market, solid trainings are necessary for further enhancement in daily operations.

As we have employed a number of employees for different departments, the Group has provided continuous, all-round and job-related trainings for them throughout the Reporting Period. We offered trainings on service attitude, teamwork, operational-related skills, food hygiene, grooming and deportment, telephone skills and supervisory skills, so that the employees could improve their efficiency and capability at work.

	2020	2019	Unit
Total training hours for employees	1,337	115.58	Hours

When new employees are recruited, the Group provides comprehensive orientations for them to get familiar with Link's operations and understand the standard procedures for performing their tasks. On-the-job trainings will also be provided with a briefing session led by the Head of Department and attachments to senior colleagues for guidance. If necessary, additional courses related to the safety use of equipment, housekeeping standards will be conducted. During the Reporting Period, we held a special training about Coronavirus ("COVID-19") Precautionary Measures to raise our employees' awareness in protecting the wellbeing of the hotel guests and themselves. Whereas in regular operational period, Link provides cross-departmental trainings to eligible employees so that they can attach to another department to learn new skills. The complexity of the job might also affect the span of the training from three months to one year. Employees who have successfully completed these trainings will have the priority in transferring to relevant departments once there are vacancies. It also serves as a way for employees to learn about the operations of different departments. By doing so, effective communication can be enhanced among departments with a better understanding of the diversity of job responsibilities.

Total training hours (by gender)	2020	2019¹	Unit
Male	47	48	%
Female	53	52	%

The Human Resources Department is responsible for conducting the performance appraisal system regularly for at least once a year. A performance appraisal form will be filled in by the employee's supervisor or manager in evaluating the employee's job performance and personal feedbacks on further improvements or encouragements. The appraisal form will also act as a medium for the employee to decide on career advancement.

Promotion policies are clearly stated in the Employee's Handbook. Length of service with Link is not a major factor in deciding a successful promotion. Instead, the Human Resources Manager will consider the effectiveness of the individual's job performance, arising from their skills and abilities, efficiency, qualifications, past disciplinary records, attendance, safety record and attitude at work. This helps to ensure the promotion assessments are processed in a fair and unbiased manner.

The Stock Exchange of Hong Kong ("HKEx") had published the "How to prepare an ESG report – Appendix 3: Reporting Guidance for Social KPIs" in March, 2020. The guidance stipulates clearly the methodologies for calculating required social KPIs. Therefore, we made reference to this guidance to calculate employment related KPIs this year and adjusted relevant comparative data for 2019, in order to be consistent with this Year's presentation.

We have developed code of conducts for employees which sets out the standards for employees to comply with. Any misconduct will lead to appropriate disciplinary actions according to the guidelines stated in the Employee's Handbook.

In the occurrence of dismissal or termination of employment contracts, notice periods should have been clearly stated on their contracts or otherwise, two weeks for probationary employees or one-month notice for full time employees. Link ensures that the procedure is consistently, appropriately and legally handled in order to protect the interests of the employee and the Group.

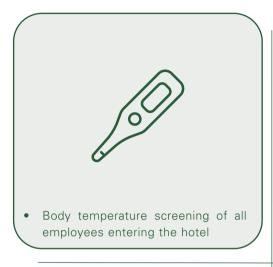
#### Occupational Health & Safety

The Group regards the health, safety and security of our employees and guests as our utmost priority. We ensure that Link strictly complies with the Workplace Safety and Health Act in Singapore. With effective systems and policies in place, we are committed to promoting a hazard-free working environment for our people.

Prevention is a crucial procedure to avoid accidents from happening. Link has conducted regular risk assessments to evaluate potential hazards at work, such as the safety of office equipment and operations of the housekeeping department. The personnel who is responsible for the evaluation will identify different areas of risks whereas department managers will discuss with frontline employees to understand their concerns. Once evaluation results are collected, follow-up actions will be taken. Preventive measures will be taken to mitigate the risk or problem. For example, personal protective equipment will be provided for engineering employees to perform property maintenance tasks. Employees are encouraged to propose constructive and effective solutions to minimize their health and safety risks at work. We hope that this will also help Link build up better communications with the team members and raise their awareness of workplace hazards.

#### The Outbreak of COVID-19

Our strong legacy, resilience and exceptional heritage enables us to overcome adversity and emerge stronger. As we begin to emerge from the current crisis, the safety, health and wellbeing of our guests and our employees remains our highest priority. To safeguard the wellbeing of our employees, we have followed the guidelines provided by the Ministry of Health ("MOT") of Singapore and the Singaporean Tourism Board ("STB"). We have carried out a range of measures to protect our staff and reduce the potential risk of infection, including but not limited to the following items:





 Flexible working arrangement for back-of-the-house employees and shortened work week for all employees



 Notices to offer advice on social distancing, travelling and hygiene at office and staff elevators



 Provision of sanitizers, face shields and masks to employees on duty

During the Reporting Period, the Group was not aware of any material non-compliance with the Workplace Safety and Health Act or relevant laws and regulations in Singapore which caused any significant impact on the Group. We did not have any lost days due to injury and there were no work-related fatalities.

#### Work-life Balance

Employees are part of our significant assets. Therefore, the Group pays great attention to both the mental and physical health of our employees. We take great pride in and value their contributions in assisting the development of our business and services. We are devoted to maintaining the well-being of and create a work-life balance for our people.

Due to the nature of our hotel operation, a certain amount of workforce is required to work on shift. In spite of the shift pattern, the standard working hours remain 44 hours with one rest day per week, which are set according to the Employment Act of Singapore. We do not encourage overtime work. However, when it is necessary, especially during peak seasons with high occupancy rate, overtime is allowed with the permission of the head of the department prior to the shift. Compensation will also be offered according to the Employment Act of Singapore. For example, monthly meal and transportation allowances to employees working on midnight shifts.

Our employees are also entitled to a variety of leaves including, statutory leave, paid annual leave, child care leave, compassionate leave, maternity leave, matrimonial leave, paternity leave and public holidays. In addition, Link also offers medical insurance to employees to ensure that their health conditions are well-covered.

During the Reporting Period, we organized company activities for our employees such as quarterly birthday parties, Mid-autumn Festival party and the annual staff dinner to show our commitment to creating a pleasant workplace and promoting a healthy lifestyle.

#### **Labour Standards**

The Group strictly prohibits child labour and forced labour. With reference to the Employment Act of Singapore, the Group applies a standard procedure in protecting the rights of our employees and complies with the Act's requirement. Our Human Resources Department is responsible for verifying applicants' identities during the recruitment process. Moreover, regular inspection will also be conducted to ensure that no child or forced labour are employed.

During the Reporting Period, the Group was not aware of any material non-compliance with the Employment Act of Singapore or laws and regulations related to child labour and forced labour.

#### **Anti-corruption**

The Group regards integrity, honesty and fair competition as our core values which should be upheld by our employees. The Management is responsible to protect the property and interest of Link. To help our employees to better understand the meaning of topics related to anti-corruption, bribery, extortion, fraud and money laundering, the Group has outlined the measures and controls together with a matrix stated in Link's Employee's Handbook. We have clearly stated disciplinary procedures to be taken if any suspicious cases have to be investigated. Moreover, regular reviews and updates over the polices will also be conducted to guarantee the equality and compliance with the Prevention of Corruption Act in Singapore.

During the Reporting Period, the Group was not aware of any material non-compliance with the laws and regulations pertaining to the prevention of bribery, extortion, fraud and money laundering in the Prevention of Corruption Act of Singapore.

### THE LINK WITH OUR GUESTS

### Comfortable and Safe Accommodation

#### Quality Assurance

Link constantly discovers new services which can entertain our guests. Apart from the current services we are equipped with such as the Rooftop Gym, the Reading Corner, free Wi-Fi, in-room minibar service, a great selection of restaurants, complimentary hotel shuttle service on selected routes, currency exchange service, concierge services, rental of portable power banks and 24-hour self-laundry facilities, Link believes that getting hotel guests involved in local events is the most remarkable method in promoting Link as a heritage hotel and a cultural ambassador.

Even though the Bird Singing Competition was suspended during the Year due to COVID-19, fortunately, during the latter half of 2020, the Mid-Autumn Festival was made special to our hotel guests. The Mid-Autumn Festival celebration was held in September. Everyone was invited to the Link Bridge to enjoy the activity of moongazing together, whereas complimentary lantern packages were provided for them to assemble their own lanterns. By building up a family reunion atmosphere, we believed this event greatly aligned with our mission in creating the "Home Away from Home" experience for our guests.

Apart from the effort maintained by our back of house operations, we ensure that our employees, especially for those who belong to the front of house area, are well-trained and ready to deliver professional services to our guests in a proactive manner. The first step to achieve this is to establish a grooming standard for the employees to follow. Grooming includes the personal hygiene and appearance of an individual, together with their expression of greetings which can influence Link's reputation. Therefore, it is crucial for Link to provide sufficient trainings with clear guidance stated in the Employee's Handbook.

Our Housekeeping Department remains a significant part in assuring the room quality meets our standard at all times. Housekeeping supervisors will conduct inspections regularly with a checklist to guarantee that the presentation and cleanliness of the room is satisfactory. They will contact the Maintenance Department for repair work if necessary. Sales representatives will also check on the rooms prior to guests' arrivals and contact respective departments for further enhancements when required. The Sales and Marketing Department will have follow-up actions if feedbacks are received from the guests after their stay. By conducting layers of inspections, we hope to present our hotel rooms at their best qualities which can build up positive reputation for the Link Hotel.

As an awarding-winning hotel when the travel industry was in a bloom, it has always been our commitment to strive to offer outstanding services at all times, even amid the unprecedented global challenges with uncertainties and difficulties. Being one of the quarantine hotels in Singapore, we are devoted to making concerted efforts to fight the virus and provide accommodation to guests seeking for a hotel offering a "Home Away from Home" experience during their quarantine period.

Feedbacks from our guests contribute a significant portion for Link to seek for continuous improvement. In each hotel room, we have placed the "We Care" card for our guests to submit compliments or suggestions for Link. Guests are also welcome to approach our employees to express their opinions.

### Guest Safety

Guest safety is always of the utmost importance. We perform at our best in guaranteeing the safety of our guests. Apart from having clear indications of exit signs and emergency exit plans visibly posted behind each hotel room's door, the Link Hotel has a full set of safety devices and systems in place, such as smoke detectors, automatic sprinkler system and fire extinguishers, in rigorous compliance with the Fire Safety Act of Singapore. Our Maintenance Department will perform regular checks on these safety facilities for example, conducting yearly fire alarm testing to ensure that they are ready to use in case of any emergencies. In addition, our employees are well-trained to assist in escorting our guests. There are scheduled fire evacuation drills for our employees as required from the Singapore Civil Defence Force.

### **COVID-19 Prevention Measures**

Our employees, especially the housekeeping team undergone proper training to ensure that they are well-prepared to maintain a safe, clean, hygienic and secure environment for our guests under quarantine. We have implemented the following measures to protect the health of our guests:

- Temperature checks are performed for all guests before entering the premises;
- Visitors and hotel guests are required to fill in health declaration forms upon arrival or during the check-in process:
- A notice is posted to inform guests that medical masks are available at the front desk area when necessary
  and remind them to contact the Front Desk Department in case of feeling unwell;
- Appropriate personal protective equipment such as medical masks and face shields are worn by employees throughout the hotel; and
- Designated employees are responsible for using the disinfectant sprayer machine to sanitize areas such as the hotel lobby, elevators, guest rooms, hallways and back of house areas regularly.

### Privacy Protection

The Group is committed to protecting the privacy of our guests. By following the Personal Data Protection Act of Singapore, we ensure that guest information collected is stored in enclosed cabinets and data inputted in the checkin system can only be accessed by authorized personnel. The use of USB drives to save details of hotel guests is strictly prohibited. Any printed documents related to guests' privacy will also be handled and disposed of in a cautious manner. In light of this, we have raised the awareness of our employees by providing relevant training in handling guests' information as it is part of their responsibilities to safeguard interests of our guests.

### Advertising

As a responsible corporate citizen, we uphold a high standard of ethics and integrity in advertising. In stringent compliance with the Singapore Code of Advertising Practice, we strive to ensure the information on our advertising and marketing materials are accurate, honest and legal. Due to our business nature, product labelling was irrelevant to the Group.

During the Reporting Period, the Group was not aware of any violation of any relevant laws and regulations that have a significant impact on the Group in relation to health and safety, advertising and privacy matters.

### **Supply Chain Management**

A healthy supply chain can benefit the Group in building up sustainable business growth. The conduct and performance of our suppliers can have a significant impact on the quality of our offerings to guests and our reputation. It is the reason for us to proactively engage with our suppliers and to uphold our commitment to the Group's corporate social responsibility throughout Link's value chain. When we cooperate with our suppliers, the suppliers are expected to follow the Supplier Code of Conduct before signing on contracts. In the Supplier Code of Conduct, we have stated our expectations and requirements in different ESG aspects covering labour standards, human rights, health and environmental impacts. The Group also schedules evaluation in reviewing suppliers' performances in aligning with the Supplier Code of Conduct. Furthermore, as we place great attention in the area of environmental impact created by the suppliers, we have also set up a Sustainable Procurement Policy for the Sales and Marketing Team in their selection of suppliers. Some of the factors for consideration include price, after-sale services and support, maintenance requirements and packaging materials. Suppliers who have more outstanding performances in sustainability management will become the Group's preferred suppliers.

### THE LINK WITH OUR COMMUNITY

The Group is dedicated to promote social awareness on environmental protection and climate change throughout local communities. We strongly encourage our employees to participate in volunteer activities and be actively engaged in social welfare activities to give back to the community. We believe that this will also build up the awareness of the individual employee and maintain a great reputation for the Group.

As a socially responsible enterprise we consider it as an honour to be appointed as a quarantine hotel as this is an opportunity for us to give back to our community during these unprecedented challenging times and to show support to society that we overcome this pandemic together. At Link, this means caring for each other, taking responsible actions to stop the spread of COVID-19, protecting our guests who stay with us and creating a safe workplace for our staff members.

### THE LINK WITH OUR ENVIRONMENT

The Group constantly strives to maintain and improve the environmental friendliness of the Link Hotel. To achieve this, the Group has formulated the environmental policy which covers topics on energy conservation, waste reduction, water management and environmental protection. The policy is also regulated in accordance with relevant environmental laws and regulations such as the National Environmental Agency Act (Cap. 195) and Environmental Protection and Management Act (Cap. 94A). We actively review Link's operation and optimise resources usage by taking references from the practices implemented by peers in the hospitality industry. We believe that this will help to ensure Link Hotel operates in a sustainable manner.

### Air and Greenhouse Gas Emissions

As the Link Hotel operates around the clock, during the Reporting Period, the main driver of energy consumption, which indirectly generated greenhouse gas emissions was purchased electricity for the operations of the Hotel, such as lighting, air-conditioning and the purpose of general usage. Another key contributor which led to air and greenhouse gas emissions was our shuttle van transportation service which uses unleaded petrol. Although the emission emitted was not material in creating an impact to the environment, Link will continue to revise our current practices at the workplace, periodically update and enhance the Environmental Policy. We always strive to be more attentive and discover better solutions to reduce our environmental impact.

Air Emissions	2020	2019	Unit
Nitrogen Oxides (NOx)	0.53	1.23	kg
Sulphur Oxides (SOx)	0.02	0.02	kg
Particular Matter (PM)	0.04	0.09	kg

	2020	2019	Unit
Total Greenhouse Gas Emission (Scope 1 & Scope 2)	931.45	1,103.93	tonnes

### Waste Management

During the Reporting Period, we did not generate any hazardous waste. However, it is inevitable for the Group to generate non-hazardous waste due to our business nature, our major source of waste was general refuse and office papers generated from daily operations. We have assigned a qualified recycling agency to handle recyclable wastes. In addition, to comply with the requirements from the Environmental Public Health Act of Singapore, our employees are required to dispose of the refuse into the bin and ensure that the bin is covered at all times.

	2020	2019	Unit
Total Non-hazardous Wastes Produced	102.16	184.91	tonnes

### Water Management

Water is important in providing hospitality services to our guests. We did not encounter any issues in sourcing water. As a responsible corporation, we actively promote sustainable water management throughout our operation. By following the Environmental Protection and Management Act of Singapore, we hope to optimise the efficiency of water usage and reduce the environmental impact in the long run.

	2020	2019	Unit
Total Water Consumption	14,663.80	18,958.60	m³

### **Resources Conservation**

The Group aims to consume resources in a more responsible manner. During the Reporting Period, the Group did not produce any packaging materials nor had the need to utilize raw materials. The Group aims to utilize our valuable resources such as water and electricity by implementing methods of recycling and waste reduction. We hope to conserve resources through the following measures:

➤ Temperatures of air-conditioners are set to be between 25°C and 27°C.	Encourage employees to use recycled paper for printing and copying.
> Implementation of the remote energy-saving tuning service to reduce energy spent.	➤ Offer e-confirmation for hotel reservations.
We have placed green cards to offer options for our guests to make up their hotel rooms upon requests. This would lessen the usage of laundry services and amenities and help conserve water.	Reminders such as "go paperless" messages are attached in e-mails to remind employees to refrain from printing if possible.
➤ The usage of sensor lighting for ceilings.	Reminders to employees in switching off all air- conditioning, lights and electrical appliances for any unoccupied rooms and non-office hours.
Make full use of electronic communications and the Office Administration System.	Preference in selecting brands and models of electrical appliances who offer energy efficiency labels.

During the Reporting Period, the Group was not aware of any non-compliance with relevant laws and regulations in Singapore, including but not limited to the Environmental Protection and Management Act, the Sewerage and Drainage Act of Singapore and the Environmental Public Health Act in relation to the environment.

### **ENVIRONMENTAL KPI SUMMARY**

	2020	2019	Unit
Air Emissions			
Nitrogen Oxides (NOx)	0.53	1.23	kg
Sulphur Oxides (SOx)	0.02	0.02	kg
Particulate Matter (PM)	0.04	0.09	kg
Greenhouse Gas Emissions			
Total GHG Emission	931.45	1,103.93	tonnes of CO2e
Direct (Scope 1)	2.69	3.92	tonnes of CO2e
Indirect (Scope 2)	928.76	1,100.01	tonnes of CO2e
Total GHG Emission Intensity (Scope 1 & Scope 2)	0.09	0.11	tonnes of CO2e/m²
Energy			
Total Energy Consumption	2,225.77	2,638.97	MWh
Purchased Electricity	2,215.55	2,624.08	MWh
Diesel Oil	10.22	14.89	MWh
Energy Consumption Intensity	0.22	0.26	MWh/m²
Water			
Total Water Consumption	14,663.80	18,958.60	m³
Water Consumption Intensity	1.44	1.85	m³/m²
Waste <sup>2</sup>			
Total Non-hazardous Waste Generated	102.16	184.91	tonnes
Total Non-hazardous Waste Disposed	99.17	180.10	tonnes
Total Non-hazardous Waste Recycled	2.99	4.81	tonnes
Total Non-hazardous Waste Generated Intensity	0.01	0.02	tonnes/m²

Due to our business nature, we were not aware of any significant generation of hazardous waste and packaging materials.

### **ESG REPORTING GUIDE CONTENT INDEX**

A. Environ	mental	Chapter/Disclosure	Page
Aspect A1	: Emissions		
General Dis			
(b) com	n on: policies; and pliance with relevant laws and regulations that have a significant act on the issuer	The Link with Our Environment	38-40
_	air and greenhouse gas emissions, discharges into water and land, tion of hazardous and non-hazardous waste.		
KPI A1.1	The types of emissions and respective emissions data.	Environmental KPI Summary	40
KPI A1.2	Greenhouse gas emissions in total and where appropriate, intensity.	Environmental KPI Summary	40
KPI A1.3	Total hazardous waste produced and where appropriate, intensity.	N/A	N/A
KPI A1.4	Total non-hazardous waste produced and where appropriate, intensity.	Environmental KPI Summary	40
KPI A1.5	Description of measures to mitigate emissions and results achieved.	Resources Conservation	39
KPI A1.6	Description of how hazardous and non-hazardous wastes are handled, reduction initiatives and results achieved.	Waste Management	38
Aspect A2	Use of Resources		
General Dis	sclosure		
Policies on raw materia	the efficient use of resources, including energy, water and other als.	The Link with Our Environment	38-40
	ources may be used in production, in storage, transportation, in lings, electronic equipment, etc.		
KPI A2.1	Direct and/or indirect energy consumption by type in total and intensity.	Environmental KPI Summary	40
KPI A2.2	Water consumption in total and intensity.	Environmental KPI Summary	40
KPI A2.3	Description of energy use efficiency initiatives and results achieved.	Resources Conservation	39
KPI A2.4	Description of whether there is any issue in sourcing water that is fit for purpose, water efficiency initiatives and results achieved.	Resources Conservation	39
KPI A2.5	Total packaging material used for finished products, and if applicable, with reference to per unit produced.	Resources Conservation	39

General Dis	sclosure		
Policies on natural reso	minimising the issuer's significant impact on the environment and ources.	Resources Conservation	39
KPI A3.1	Description of the significant impacts of activities on the environment and natural resources and the actions taken to manage them.	Resources Conservation	39
B. Social			
Employme	nt and Labour Practices		
Aspect B1	: Employment		
General Dis	sclosure		
(b) com impa	pliance with relevant laws and regulations that have a significant act on the issuer  compensation and dismissal, recruitment and promotion, working periods, equal opportunity, diversity, anti-discrimination, and other	The Link with Our People	30-34
benefits an		The Link with Our	
KPI B1.1	geographical region.	People (Partially disclosed)	30
KPI B1.2	Employee turnover rate by gender, age group and geographical region.	Recommended disclosure item, not disclosed this year	N/A
Aspect B2	Health and Safety		
General Dis Information (a) the		Occupational Health &	22
impa	pliance with relevant laws and regulations that have a significant act on the issuer.  providing a safe working environment and protecting employees	Safety	32
_	ational hazards.		
KPI B2.1	Number and rate of work-related fatalities.	Occupational Health & Safety	32
KPI B2.2	Lost days due to work injury.	No lost day due to work injury during the Reporting Period	32
KPI B2.3	Description of occupational health and safety measures adopted, how they are implemented and monitored.	Occupational Health & Safety	32

General Di	sclosure		
Policies on	improving employees' knowledge and skills for discharging duties escription of training activities.	Training and Development	31
KPI B3.1	The percentage of employees trained by gender and employee category.	Training and Development	31
KPI B3.2	The average training hours completed per employee by gender and employee category.	Recommended disclosure item, not disclosed this year	N/A
Aspect B4	: Labour Standards		
General Di	sclosure		
(b) com	n on: policies; and pliance with relevant laws and regulations that have a significant act on the issuer preventing child and forced labour.	Labour Standards	34
	Description of measures to review employment practices to		
KPI B4.1	avoid child and forced labour.	Labour Standards	34
KPI B4.2	Description of steps taken to eliminate such practices when discovered.	Labour Standards	34
Operating	Practices		
Aspect B5	: Supply Chain Management		
General Dis	sclosure managing environmental and social risks of the supply chain.	Supply Chain Management	37
KPI B5.1	Number of suppliers by geographical region.	Recommended disclosure item, not disclosed this year	N/A
KPI B5.2	Description of practices relating to engaging suppliers, number of suppliers where the practices are being implemented, how they are implemented and monitored.	Recommended disclosure item, not disclosed this year	N/A
Aspect B6	: Product Responsibility		
General Di	sclosure		
(b) com	n on: policies; and pliance with relevant laws and regulations that have a significant act on the issuer	The Link with Our Guests	35-37
	nealth and safety, advertising, labelling and privacy matters relating and services provided and methods of redress.		

KPI B6.1	Percentage of total products sold or shipped subject to recalls for safety and health reasons.	N/A	N/A
KPI B6.2	Number of products and service-related complaints received and how they are dealt with.	Quality Assurance (partially disclosed)	35
KPI B6.3	Description of practices relating to observing and protecting intellectual property rights.	N/A	N/A
KPI B6.4	Description of quality assurance process and recall procedures.	Quality Assurance (partially disclosed)	35
KPI B6.5	Description of consumer data protection and privacy policies, how they are implemented and monitored.	Privacy Protection	36
Aspect B7:	Anti-corruption		
General Dis	sclosure		
(b) com	on: policies; and pliance with relevant laws and regulations that have a significant act on the issuer	Anti-corruption	34
relating to I	oribery, extortion, fraud and money laundering.		
KPI B7.1	Number of concluded legal cases regarding corrupt practices brought against the issuer or its employees during the reporting period and the outcomes of the cases.	Anti-corruption	34
KPI B7.2	Description of preventive measures and whistle-blowing procedures, how they are implemented and monitored.	Anti-corruption	34
Communit	у		
Aspect B8:	Community Investment		
communitie	colosure  n community engagement to understand the needs of the es where the issuer operates and to ensure its activities take into on the communities' interests.	About Link Hotel The Link with Our Community	26 37
KPI B8.1	Focus areas of contribution.	Recommended disclosure item, not disclosed this year	N/A
KPI B8.2	Resources contributed to the focus area.	Recommended disclosure item, not disclosed this year	N/A

## **Biographical Details of Directors**

### **EXECUTIVE DIRECTORS**

Mr. Ngan lek (顏奕先生) ("Mr. Ngan"), aged 48, was appointed as a Director on 15 May 2012. He was subsequently redesignated as a non-executive Director and was appointed as the chairman of our Company on 24 February 2014. Further on 2 March 2016, he was redesignated as an executive Director. He is one of the founders of the Group. He is responsible for formulating development strategies and overseeing the overall business of the Group. He is also a member of the Remuneration Committee and the chairman of the Nomination and Corporate Governance Committee. He obtained a Bachelor of Business degree from University of New England in Australia in March 1997.

Mr. Ngan obtained a Master of Business in Accounting and Finance from the University of Technology, Sydney in Australia in May 1998 and a Doctor of Business Administration from the Macau University of Science and Technology in October 2010. Mr. Ngan obtained a registered accountant licence from the Financial Services of the Government of Macau in June 2000. He became a member of the ninth session of the committee of All-China Youth Federation (中華全國青年聯合會) in January 2004. Mr. Ngan is also a member of the eleventh Fujian Province Committee of the Chinese People's Political Consultative Conference (中國人民政治協商會議第十一屆福建省委員會會員). Mr. Ngan is a director of Vertic Holdings Limited ("Vertic"), the controlling shareholder of the Company, which was ordered to be wound-up pursuant to a Hong Kong court order dated 9 December 2019.

Mr. Ngan is (i) the elder brother of Ms. Ngan lek Peng, a former non-executive Director (resigned on 3 April 2020), and Ms. Ngan lek Chan, the spouse of Datuk Siew Pek Tho, an executive Director; and (ii) the brother-in-law of Datuk Siew Pek Tho.

Datuk Siew Pek Tho (拿督蕭柏濤) ("Datuk Siew"), aged 48, was appointed as an executive Director on 24 February 2014. Datuk Siew is also the compliance officer and one of the authorised representatives of our Company. He is responsible for overseeing financial management and managing investment projects of the Group. Datuk Siew obtained a Bachelor of Business and a Master of Business in Accounting from the University of Technology, Sydney in Australia in September 1995 and May 1998 respectively. He obtained the certificate of membership from The Institute of Chartered Accountants in Australia in January 1998. Datuk Siew is the brother-in-law of Mr. Ngan lek, the chairman and executive Director and Ms. Ngan lek Peng, a former non-executive Director (resigned on 3 April 2020).

## Biographical Details of Directors

### NON-EXECUTIVE DIRECTORS

Mr. Lin Jianguo (林建國先生) ("Mr. Lin"), aged 59, was appointed as a non-executive Director on 3 April 2020. He obtained his bachelor degree in economics (accounting profession) from Xiamen University in the PRC in 1983. Mr. Lin has over 30 years of experience in accounting, financial management and investment management. Mr. Lin has been working for Hang Huo Enterprise Group Limited (恒和企業集團有限公司) ("HHEGL"), a company incorporated in the Macau Special Administrative Region of the PRC, since 2001 and is currently the vice president of general affairs mainly responsible for financial management. HHEGL is owned by the family members of Mr. Ngan lek, the chairman, an executive director and a controlling shareholder of the Company. Prior to joining HHEGL, Mr. Lin held various senior management positions in several PRC enterprises from 1983 to 2000.

Mr. Zhao Guoming (趙國明先生) ("Mr. Zhao"), aged 35, was appointed as a non-executive Director on 15 November 2019. He obtained his bachelor degree in economics from Nanjing University in the PRC in 2005 and a master degree in business administration from Peking University in the PRC in 2012. Mr. Zhao is currently the director of investment department of 中民投亞洲資產管理有限公司 (transliterated as China Minsheng Asia Asset Management Company Limited), which is the holding company of CMI Financial Holding Company Limited, a substantial shareholder of the Company. Prior to his current position, he worked in Shanghai Sailing Capital Management Company Limited (上海賽領資本管理有限公司), SDIC Fund Management Company Limited (國投創新投資管理有限公司) and Deloitte Touche Tohmatsu Certified Public Accountants (德勤華永會計師事務所).

Ms. Zhang Shuo (張碩女士) ("Ms. Zhang"), aged 34, was appointed as a non-executive Director on 8 January 2019. She obtained her Bachelor of Laws degree from the East China Normal University (華東師範大學) in the PRC in 2009 and a Master of Laws degree from the Xiamen University (廈門大學) in the PRC in 2012. Ms. Zhang is currently a senior counsel of CMI Asia. Prior to joining CMI Asia in 2007, Ms. Zhang was a solicitor in JunHe LLP and she possesses extensive legal and compliance experience in corporate investment and financing, asset restructure, cross-border mergers and acquisitions, foreign investment, fund establishment and operation. Since February 2019, Ms. Zhang has been an executive director of New Universe Environmental Group Limited (stock code: 436), a company whose shares are listed on the Main Board of the Stock Exchange.

## Biographical Details of Directors

### INDEPENDENT NON-EXECUTIVE DIRECTORS

Mr. Thng Bock Cheng John (湯木清先生) ("Mr. Thng"), aged 69, was appointed as an independent non-executive Director on 20 June 2014. Mr. Thng worked for Hotel New Otani in Singapore from March 1984 to September 2004. His last position with Hotel New Otani was a general manager where he was responsible for (i) formulating, communicating and administering effective standards of internal control procedures to ensure best practices within the hotel; (ii) implementing policies for an effective operational overview of the hotel; and (iii) implementing divisional performance measurements as an effective management tool in the allocation of the resources of the hotel. From October 2004 to November 2010, he was employed by Rendezvous Hospitality Group Pte. Ltd., a subsidiary of Straits Trading Company in Singapore as the director of development for Southeast Asia. From August 2011 to present, Mr. Thng was employed by Singa Hospitality Pte. Ltd. as a hotel opening consultant.

Mr. Lai Yang Chau, Eugene (黎瀛洲先生) ("Mr. Lai"), aged 51, was appointed as an independent non-executive Director on 16 October 2014. He obtained his bachelor of laws degree from the University of Hong Kong in 1992, a Master of Laws degree on Chinese laws from Renmin University of China in 1998, and an EMBA-Global Asia degree conferred jointly by Columbia University, London Business School and the University of Hong Kong in 2012. He has also completed the Senior Executive Program for China (class 2011), jointly organised by Harvard Business School, Tsinghua University and China Europe International Business School. Mr. Lai is currently a practicing solicitor in Hong Kong. He has experience in international corporate finance, cross border merger and acquisition, and securities laws in Hong Kong.

Mr. Lai is currently one of the joint company secretary of Sinopec Kantons Holdings Limited (stock code: 934), the company secretary of AB Builders Group Limited (stock code: 1615) and one of the joint company secretary of Hengxin Technology Ltd. (stock code: 1085) whose shares are listed on the Main Board of the Stock Exchange.

Mr. Chan So Kuen (陳素權先生) ("Mr. Chan"), aged 41, was appointed as an independent non-executive Director on 16 October 2014. He obtained his Bachelor of Arts degree in Accountancy from the Hong Kong Polytechnic University in 2001. He is a member of the Hong Kong Institute of Certified Public Accountants. Mr. Chan has over 13 years of experience in accounting, auditing, corporate governance and capital market in Hong Kong and the PRC. Since February 2014, Mr. Chan has been the chief financial officer and company secretary of Huazhang Technology Holding Limited (Stock Code: 1673), a company listed on the main board of the Stock Exchange. Since January 2015, Mr. Chan has been an independent non-executive director of Yangzhou Guangling District Taihe Rural Microfinance Company Limited (stock code: 1915), a joint stock limited liability company established in the PRC whose H shares are currently listed on the Main Board of the Stock Exchange.

### COMPANY SECRETARY

Mr. Tong Hing Wah (湯慶華先生) ("Mr. Tong"), aged 50, was appointed as the company secretary of the Company on 30 July 2019. He obtained his bachelor degree in accountancy from the Hong Kong Polytechnic University in 1993. He is a certified public accountant of the Hong Kong Institute of Certified Public Accountants and a fellow member of The Association of Chartered Certified Accountants. He has over 25 years of experience in regulatory compliance, financial reporting, auditing, financial management and corporate finance, including over 15 years of experience as the company secretary of Hong Kong listed companies.

The Directors are pleased to present its report together with the audited consolidated financial statements of the Group for the year ended 31 December 2020 (the "Year").

### PRINCIPAL ACTIVITIES

The principal activity of the Company is investment holding. Details of the principal activities of its subsidiaries are set out in note 41 to the consolidated financial statements.

### RESULTS AND APPROPRIATIONS

The results of the Group for the Year and the state of affairs of the Group as at 31 December 2020 are set out in the consolidated financial statements on pages 61 to 63.

The Board does not recommend the payment of a final dividend for the Year.

### **BUSINESS REVIEW**

The business review of the Group for the Year is set out in the sections headed "Chairman's Statement" and "Management Discussion & Analysis" on pages 3 and 4 to 14 of this annual report respectively.

### **RESERVES**

Movements in the reserves for the Year are set out in the consolidated statement of changes in equity on pages 64 to 65 of this report.

### DISTRIBUTABLE RESERVES

Distributable reserves of the Company as at 31 December 2020 calculated under the Company Law, Cap 22 (Law 3 of 1961, as consolidated and revised) of the Cayman Islands, amounted to approximately HK\$211.5 million.

### SHARE CAPITAL

Details of the movement in share capital of the Company during the Year is set out in note 34 to the consolidated financial statements.

### **CONVERTIBLE BONDS**

Details of the movement in convertible bonds of the Company during the Year is set out in note 33 to the consolidated financial statements.

### PROPERTY, PLANT AND EQUIPMENT AND RIGHT-OF-USE ASSETS

Details of the movements in property, plant and equipment and right-of-use assets during the Year are set out in notes 16 and 17 to the consolidated financial statements respectively.

### **INVESTMENT PROPERTIES**

The Group has revalued its investment properties as at 31 December 2020. Details of movements during the Year are set out in note 18 to the consolidated financial statements.

### INTEREST-BEARING BANK AND OTHER BORROWINGS

Details of the borrowings as at 31 December 2020 are set out in note 29 to the consolidated financial statements.

### CHARITABLE CONTRIBUTIONS

During the Year, the Group did not make any charitable contributions.

### FIVE-YEAR FINANCIAL SUMMARY

A summary of the results and of the assets and liabilities of the Group for the last five financial years is set out on page 152 of this report.

### MAJOR CUSTOMERS AND SUPPLIERS

For the Year, the Group's revenue from the largest customer and the five largest customers combined accounted for approximately 41% and 46% of the Group's total revenue (not including income/loss from distressed debt assets at amortised cost) respectively. For the Year, the Group's purchases from the five largest suppliers combined accounted for less than 30% of the Group's total purchases.

None of the Directors or any of their associates or any shareholders of the Company (the "Shareholders") (which, to the best knowledge of the Directors, own more than 5% of the Company's issued share capital) had any beneficial interest in the Group's five largest customers and suppliers.

### **DIRECTORS**

The Directors during the Year and up to the date of this report were:

### **Executive Directors**

Mr. Ngan lek (Chairman)
Datuk Siew Pek Tho

### **Non-executive Directors**

Ms. Ngan lek Peng (resigned on 3 April 2020) Mr. Lin Jianguo (appointed on 3 April 2020)

Mr. Zhao Guoming Ms. Zhang Shuo

### **Independent Non-executive Directors**

Mr. Thng bock Cheng John

Mr. Chan So Kuen

Mr. Lai Yang Chau, Eugene

### **DIRECTORS' SERVICE CONTRACTS**

Each of the executive Directors has entered into a service contract with the Company with a term of three years which shall be terminated by either party by serving no less than three months' notice in writing subject to the terms and conditions of such service contract.

Each of the non-executive Directors, including the INEDs, has signed an appointment letter with a fixed appointment term of three years.

The emoluments of the Directors are determined with reference to their duties, responsibilities and the prevailing market conditions. Details of the emoluments of each Director are set out in note 12 to the consolidated financial statements.

### CONTRACTS, TRANSACTIONS AND ARRANGEMENTS OF SIGNIFICANCE

No Director had a material interest, either directly or indirectly, in any contract, transaction or arrangement of significance to the business of the Group to which the Company or any of its subsidiaries was a party during the Year.

No contract of significance had been entered into between the Company, or any of its subsidiaries, and the controlling shareholders of the Company or any of its subsidiaries during the Year.

Save as disclosed above, no Director proposed for re-election at the 2020 AGM has an unexpired service contract with the Group which is not determinable by the Company within one year without payment of compensation, other than statutory compensation.

### BIOGRAPHICAL DETAILS OF DIRECTORS

Biographical details of Directors are set out on pages 45 to 47 of this report.

### PRE-EMPTIVE RIGHTS

There are no provisions for pre-emptive rights under the Articles or the laws of the Cayman Islands, being the jurisdiction in which the Company was incorporated, which would oblige the Company to offer new shares on a pro rata basis to existing Shareholders unless otherwise required by the Stock Exchange.

# PURCHASE, SALE OR REDEMPTION OF THE COMPANY'S LISTED SECURITIES

Neither the Company, nor any of its subsidiaries purchased, sold or redeemed any of the Company's listed securities during the Year.

### SUFFICIENCY OF PUBLIC FLOAT

Based on information that is publicly available to the Company and within the knowledge of the Directors, the Company has maintained a sufficient public float as at the date of this report.

### MANAGEMENT CONTRACTS

No contracts, other than employment contracts, concerning the management and administration of the whole and any part of the Company's business were entered into or existed during the Year.

# DIRECTORS' INTERESTS IN SHARES AND UNDERLYING SHARES OF THE COMPANY

As at 31 December 2020, the interests or short positions of the Directors in the shares, underlying shares or debentures of the Company and associated corporations (within the meaning of Part XV of the Securities and Futures Ordinance (Charter 571 of the Laws of Hong Kong) ("SFO")) as recorded in the register to be kept under which have to be notified to the Company and the Stock Exchange pursuant to Divisions 7 and 8 of Part XV of the SFO (including interests and short positions which they are taken or deemed to have under such provisions of the SFO) or which is required, pursuant to section 352 of the SFO, to be recorded in the register referred to therein or which is required to the Company and the Stock Exchange pursuant to Rule 5.46 to 5.67 of the GEM Listing Rules, is as follows:

### Long positions in shares of the Company

Name	Capacity	Total number of shares held	Percentage of shareholding
Mr. Ngan lek	Interest in controlled corporation (Note)	1,900,000,000	54.44%

#### Note:

These shares are registered in the name of Vertic, a company owned as to 50% by Mr. Ngan lek, 25% by Ms. Ngan lek Chan and 25% by Ms. Ngan lek Peng. Mr. Ngan lek is the elder brother of Ms. Ngan lek Chan and Ms. Ngan lek Peng. Mr. Ngan lek is deemed to be interested in the shares of the Company held by Vertic under Part XV of the SFO. Mr. Ngan lek is a director of Vertic. Pursuant to a Hong Kong court order dated 9 December 2019, Vertic was ordered to be wound-up. For details, please refer to the announcement of the Company dated 9 December 2019.

### Long positions in Vertic, an associated corporation of the Company

Name of Directors	Name of Directors Nature of interest		Position	Approximate percentage of shareholding in the associated cosition	
Mr. Ngan lek	Beneficial owner	500	Long	50%	
Ms. Ngan lek Peng	Beneficial owner	250	Long	25%	
Datuk Siew Pek Tho	Interest of spouse <i>(Note 1)</i>	250	Long	25%	

#### Notes:

- 1. Datuk Siew Pek Tho is the spouse of Ms. Ngan lek Chan who is the owner of 25% shareholdings in Vertic. Datuk Siew Pek Tho is deemed to be interested in the 25% shareholdings in Vertic held by Ms. Ngan lek Chan under Part XV of the SFO.
- 2. Pursuant to a Hong Kong court order dated 9 December 2019, Vertic was ordered to be wound-up. For details, please refer to the announcement of the Company dated 9 December 2019.

Save as those disclosed above, as at 31 December 2020, none of the Directors had any interests or short positions in the shares, underlying shares, or debentures of the Company or any of its associated corporations (within the meaning of Part XV of the SFO) as recorded in the register required to be kept under Section 352 of the SFO, or as otherwise notified to the Company and the Stock Exchange pursuant to Rule 5.45 to 5.67 of the GEM Listing Rules.

# SUBSTANTIAL SHAREHOLDERS' INTERESTS AND SHORT POSITIONS IN SHARES AND UNDERLYING SHARES OF THE COMPANY

As at 31 December 2020, so far as any Directors are aware, the following persons (other than the interests disclosed above in respect of certain Directors of the Company) had interests or short positions in the shares and underlying shares of the Company which would fall to be disclosed to the Company under the provisions of Divisions 2 and 3 of Part XV of the SFO or which were required to be recorded in the register of the Company required to be kept under section 336 of the SFO:

### Long position in Shares

Name of Shareholder	Capacity	Number of Shares	Approximate Percentage
Vertic	Beneficial owner	1,900,000,000 (Note 1)	54.44%
Ms. Cheng Wing Shan	Interest of spouse	1,900,000,000 (Note 2)	54.44%
CMI Financial Holding Company Limited ("CMI Hong Kong")	Beneficial owner	690,000,000 (Note 3)	19.77%
China Minsheng Asia Asset Management Company Limited (Formerly known as Minsheng (Shanghai) Asset Management Company Limited#) 中民投亞洲資產管理 有限公司 (前稱民生(上海)資產管理 有限公司) ("CMI Asia")	Interest of controlled corporation	690,000,000 (Note 3)	19.77%
China Minsheng Investment Group Corporation Limited# (中國民生投資股份有限公司) ("China Minsheng Investment")	Interest of controlled corporation	690,000,000 (Note 3)	19.77%
China Orient Asset Management Corporation ("China Orient")	Beneficial owner	310,000,000 (Note 4)	8.88%

### Notes:

- 1. Vertic is a company owned as to 50% by Mr. Ngan lek, 25% by Ms. Ngan lek Chan and 25% by Ms. Ngan lek Peng. Mr. Ngan lek is the elder brother of Ms. Ngan lek Chan and Ms. Ngan lek Peng. Pursuant to a Hong Kong court order dated 9 December 2019, Vertic was ordered to be wound-up. For details, please refer to the announcement of the Company dated 9 December 2019.
- 2. Ms. Cheng Wing Shan is the spouse of Mr. Ngan lek. Ms. Cheng Wing Shan is deemed to be interested in all the Shares in which Mr. Ngan lek is interested in under Part XV of the SFO.
- 3. Such Shares are held by CMI Hong Kong, which is wholly-owned by CMI Asia, which is in turn wholly-owned by China Minsheng Investment. Both CMI Asia and China Minsheng Investment are deemed to be interested in all the Shares held by CMI Hong Kong under Part XV of the SFO.
- 4. Pursuant to the disclosure of interest form filed by China Orient, it has (i) a security interest in 200,000,000 Shares, and (ii) a deemed interest in 110,000,000 Shares held by its controlled corporation.

### Long position in and the underlying shares of the convertible bonds of the Company:

Name of the holder of the convertible bonds	Capacity	Principal amount of the convertible bonds	Number of the total underlying shares	Approximate percentage of the total issued share capital of the Company (Note 1)
CMI Hong Kong (Note 2)	Beneficial owner	HK\$25,278,000	76,600,000	2.19%
CMI Asia (Note 2)	Interest of controlled corporation	HK\$25,278,000	76,600,000	2.19%
China Minsheng Investment (Note 2)	Interest of controlled corporation	HK\$25,278,000	76,600,000	2.19%
Ng Meng Chit	Beneficial owner	HK\$25,128,000	698,000,000	20.00%

#### Notes:

- 1. As at 31 December 2020, the Company has a total number of 3,490,000,000 shares in issue.
- Such underlying shares are held by CMI Hong Kong, which is wholly-owned by CMI Asia, which is in turn wholly-owned by China Minsheng Investment. Both CMI Asia and China Minsheng Investment are deemed to be interested in all the underlying shares held by CMI Hong Kong under Part XV of the SFO.

Save as disclosed above, as at 31 December 2020, the Directors were not aware of any other person who had, or deemed to have, interests or short positions in the shares, underlying shares or debentures of the Company which would fall to be disclosed to the Company under section 336 of the SFO.

# INTERESTS AND SHORT POSITIONS OF OTHER PERSONS WHO ARE REQUIRED TO DISCLOSE THEIR INTERESTS

Save as disclosed above, as at 31 December 2020, so far as the Directors are aware, no person or company (not being a director or chief executive of the Company) had any interests and/or short positions in the shares or underlying shares of the Company which are required to be notified to the Company and the Stock Exchange under Divisions 2 and 3 of Part XV of the SFO and recorded in the register required to be kept under section 336 of the SFO.

### **COMPETING INTEREST**

None of the Directors is or was interested in any business apart from the Group's business that competes or competed or is or was likely to compete, either directly or indirectly, with the Group's business at any time during the Year and up to and including the date of this report.

### SHARE OPTION SCHEME

The principal terms of the share option scheme adopted by the Company on 20 June 2014 (the "Share Option Scheme") are set out as follows:

### **Purpose**

The purpose of the Share Option Scheme is to provide an incentive or a reward to eligible persons for their contribution to our Group and/or to enable our Group to recruit and retain high-calibre employees and attract human resources that are valuable to our Group or any entity in which our Group holds any equity interest ("Invested Entity").

### **Participants**

Subject to the provisions in the Share Option Scheme, the Board shall be entitled at any time and from time to time within the period of 10 years after the date of adoption of the Share Option Scheme to make an offer to any of the following classes of persons:

- (1) any employee (whether full-time or part-time) of our Company, any of our subsidiaries and any Invested Entity;
- any director (including executive, non-executive and independent non-executive directors) of our Company, any of our subsidiaries or any Invested Entity;
- (3) any supplier of goods or services to any member of our Group or any Invested Entity;
- (4) any customer of our Group or any Invested Entity; and
- (5) any consultant, adviser, manager, officer or entity that provides research, development or other technological support to our Group or any Invested Entity.

### Total number of Shares available for issue

- (1) The maximum number of shares of the Company (the "Shares") which may be issued upon the exercise of all outstanding options granted and yet to be exercised under the Share Option Scheme and any other share option schemes of our Company must not, in aggregate, exceed 30% of the total number of Shares in issue from time to time.
- (2) The total number of Shares in respect of which options may be granted under the Share Option Scheme and any other share option schemes of our Company shall not exceed 10% of the total number of Shares in issue, without prior approval from the Company's shareholders (the "Shareholders").

As at 31 December 2019, the outstanding number of options available for grant under the Share Option Scheme is 349,000,000 options to subscribe for Shares, representing 10% of the number of Shares in issue.

### Maximum entitlement of each participants

The total number of Shares issued and to be issued upon exercise of the options granted and may be granted to any participants in any 12-month period must not exceed 1% of the Shares in issue (as for connected persons, not exceed 0.1% of the Shares in issue or the value of HK\$5 million), unless prior approval is obtained from the Shareholders.

### Time of acceptance and exercise of an option

Any offer made to a participant for an option must be taken up within 21 days from the date (the "Offer Date") as specified in the offer letter issued by our Company, upon payment of HK\$1. Option may be exercised in whole or in part at any time before the expiry of the period to be determined and notified by the Board, which shall not be longer than 10 years from the Offer Date.

Unless otherwise determined by the Board and specified in the offer letter at the time of the offer, there is neither any performance target that needs to be achieved by the grantee before an option can be exercised nor any minimum period for which an option must be held before an option can be exercised.

### The subscription price

The subscription price for any Share under the Share Option Scheme is determined by the Board, and shall be at least the highest of: (i) the closing price of a Share on the Offer Date; (ii) the average closing price of a Share for the five business days immediately preceding the Offer Date; and (iii) the nominal value of a Share on the Offer Date.

### Life of the Share Option Scheme

The Share Option Scheme shall be valid and effective for a period of 10 years commencing on the date of adoption of the Share Option Scheme on 20 June 2014.

During the Year, no option has been granted and there has been no movement of any options granted (if any) under the Share Option Scheme.

### DIRECTORS' RIGHTS TO ACQUIRE SHARES OR DEBENTURES

Neither the Company nor any of its subsidiaries was a party to any arrangements to enable the Directors to acquire benefits by means of the acquisition of shares in, or debentures of, the Company or any other body corporate at any time during the Year or at the end of the Year.

### RELATED PARTY TRANSACTIONS

Details of the related party transactions are disclosed in note 36 to the consolidated financial statements. None of these related party transactions constitute a discloseable connected transaction as defined under the GEM Listing Rules.

### PERMITTED INDEMNITY PROVISION

According to the Articles, every Director shall be entitled to be indemnified out of the assets of the Company against all losses or liabilities which he/she may sustain or incur in or about the execution of the duties of his/her office or otherwise in relation thereto. In addition, the Company has maintained appropriate directors and officers liability insurance cover for the directors and officers of the Company and its subsidiaries.

### TAX RELIEF AND EXEMPTION

The Directors are not aware of any tax relief and exemption available to the Shareholders by reason of their holding of the Company's securities.

### **CORPORATE GOVERNANCE**

In the opinion of the Directors, the Company has complied with the Code on Corporate Governance Practices as set out in Appendix 15 to the GEM Listing Rules for the Year. The Corporate Governance Report is set out on pages 15 to 24 of this report.

### **AUDITOR**

The financial statements for the Year have been audited by BDO Limited which retires, and being eligible, offers itself for re-appointment at 2020 AGM. A resolution to re-appoint BDO Limited and to authorise the Directors to fix its remuneration will be proposed at 2020 AGM.

On behalf of the Board

### Ngan lek

Chairman and Executive Director Hong Kong, 30 March 2021

In this report, translated English names of Chinese entities for which no official English translation exist are unofficial translations for identification purposes only, and in the event of any inconsistency between the Chinese names and their English translation, the Chinese names shall prevail.



Tel: +852 2218 8288 Fax: +852 2815 2239 www.bdo.com.hk

www.bdo.com.hk

電話: +852 2218 8288 傳真: +852 2815 2239 www.bdo.com.hk 25<sup>th</sup> Floor Wing On Centre 111 Connaught Road Central Hong Kong

香港干諾道中111號 永安中心25樓

### TO THE SHAREHOLDERS OF LINK HOLDINGS LIMITED

(Incorporated in Cayman Islands with limited liability)

### DISCLAIMER OF OPINION

We were engaged to audit the consolidated financial statements of Link Holdings Limited (the "Company") and its subsidiaries (together the "Group") set out on pages 61 to 150 which comprise the consolidated statement of financial position as at 31 December 2020, and the consolidated statement of comprehensive income, the consolidated statement of changes in equity and the consolidated statement of cash flows for the year then ended, and notes to the consolidated financial statements, including a summary of significant accounting policies.

We do not express an opinion on the consolidated financial statements of the Group. Because of the significance of the matters described in the "Basis for Disclaimer of Opinion" section of our report, we have not been able to obtain sufficient appropriate audit evidence to provide a basis for an audit opinion on these consolidated financial statements. In all other respects, in our opinion the consolidated financial statements have been properly prepared in compliance with the disclosure requirements of Hong Kong Companies Ordinance.

### BASIS FOR DISCLAIMER OF OPINION

### Appropriateness of going concern assumption

As set out in note 3(c) to the consolidated financial statements, the Novel Coronavirus ("COVID-19") pandemic which began in early 2020 has adversely affected the Group's operations for the year ended 31 December 2020 as the Group has hotel operations in Singapore and Japan and it still has a significant impact on the Group's operations. The Group incurred a loss of HK\$48,302,876 during the year ended 31 December 2020 and, as of that date, had net current liabilities of HK\$207,298,477. As of 31 December 2020, the Group had an interest-bearing bank borrowing of HK\$181,818,100 from a bank which is subject to renewal in March 2022 (Note 29). In addition, as at 31 December 2020, the Group had other financial liabilities of HK\$121,372,113 in total which are repayable on demand, but only had cash and cash equivalents of HK\$39,521,013.

These events and conditions indicate that material uncertainties exist that may cast significant doubt on the Group's ability to continue as a going concern, and therefore that the Group may be unable to realise its assets and discharge its liabilities in the normal course of business.

In view of the above circumstances, the directors have prepared a forecast which takes into account of certain plans and measures as set out in note 3(c) to the consolidated financial statements. Based on the directors' assessment, the Group is able to continue as a going concern and it is appropriate to prepare the consolidated financial statements on a going concern basis.

The appropriateness of the consolidated financial statements prepared on a going concern basis largely depends on whether those plans and measures can be successfully implemented as scheduled. However, in respect of the measure to negotiate with contractors to extend the settlement of construction payable of HK\$48,320,812, the directors of the Company have not provided us with information regarding the constructor's consent or intent to granting such extension or revision of repayment schedule. There are no alternative audit procedures that we can perform to obtain sufficient appropriate audit evidence to support such measure can be successfully implemented. As a result, we were unable to conclude whether it is appropriate for the Company to prepare the consolidated financial statements on a going concern basis.

Should the Group fail to continue as a going concern, adjustments would have to be made to reduce the value of assets to their net realisable amounts, to reclassify non-current assets and non-current liabilities as current assets and current liabilities and to provide for any further liabilities which might arise. The effect of these adjustments have not been reflected in these consolidated financial statements.

We disclaimed our opinion on the Company's consolidated financial statements for the year ended 31 December 2019 ("2019 Consolidated Financial Statements") relating to the going concern basis of preparing the consolidated financial statements. The balances as at 31 December 2019 and the amounts for the year then ended are presented as comparative information in the 2020 Consolidated Financial Statements. We disclaimed our audit opinion on the 2020 Consolidated Financial Statements also for the possible effect of the disclaimer of audit opinion on 2019 Consolidated Financial Statements on the comparability of 2020 figures and 2019 figures in 2020 Consolidated Financial Statements.

### Scope limitation on interest in an associate

As disclosed in note 19 to the consolidated financial statements, the Group had 42.3% equity interest in its associate, Zhuhai Shi Kang Ming De Enterprise Management Service Limited ("Kang Ming De") as at 31 December 2019. During our audit of the Company's 2019 Consolidated Financial Statements, Kang Ming De's staff were unable to attend the business premises to perform daily operation due to travel restrictions implemented by government authority in COVID-19 pandemic. Therefore, we were unable to carry out certain of our audit procedures on the Group's interest in Kang Ming De for the year ended 31 December 2019. In addition, due to the inability of Kang Ming De's staff to attend the business premises, the staff were unable to prepare the financial information of Kang Ming De for the year ended 31 December 2019. As a result, the financial information based on which the Group applied the equity method to account for its interest in Kang Ming De did not cover a full year ended 31 December 2019. Accordingly, together with other matter, we modified our opinion on the 2019 Consolidated Financial Statements.

During the year ended 31 December 2020, the Group's management had obtained Kang Ming De's financial information for the year ended 31 December 2019 and made prior year adjustments (the "PYA") in the Company's 2020 Consolidated Financial Statements to (i) revise the Group's share of the results of Kang Ming De of a full year ended on 31 December 2019 by increasing the share of loss of an associate of HK\$3,186,185 and decreasing the share of other comprehensive income of an associate of HK\$261,930 and recognising an exchange difference arising on translating foreign operations of HK\$50,610; (ii) recognise an impairment loss of HK\$8,723,003 arising from the impairment assessment of the Group's interest in Kang Ming De as at 31 December 2019, which was classified as other gains and losses in the consolidated statement of comprehensive income and the respective exchange difference arising from translation of HK\$128,031; and (iii) decrease the Group's interest in Kang Ming De as at 31 December 2019 by HK\$11,992,477. After taking up the PYA, as detailed in note 47 to the consolidated financial statements, the share of loss of associate for the year ended 31 December 2019 was restated to HK\$4,401,554, the share of other comprehensive income of an associate was restated to HK\$1,032,352, exchange difference on translating foreign operations was restated to HK\$8,240,109, other gains and losses was restated to HK\$24,853,287 and the interest in an associate as at 1 January 2020 was restated to HK\$31,285,205.

As detailed in note 19 to the consolidated financial statements, during the year ended 31 December 2020, the Group disposed of its entire interest in Kang Ming De. Upon the disposal of the interest in Kang Ming De, the Group recognised a gain on disposal of HK\$10,909,956 and released the hotel properties revaluation reserve of HK\$1,308,384 to accumulated losses. In addition, the Group recognised its share of associate's loss of HK\$13,730,964 prior to the disposal of Kang Ming De during the year.

As Kang Ming De is identified as a significant component of the Group due to its individual financial significance to the Group, accordingly, as part of our audit, we shall perform an audit on the financial information of Kang Ming De which is included in 2020 Consolidated Financial statements. During our audit of the 2020 Consolidated Financial Statements, the directors of the Company were unable to grant us the access to the books and records and the relevant information of Kang Ming De because Kang Ming De was no longer an associate of the Group and the management of Kang Ming De denied the Group's directors and our access to the books and records and other information of Kang Ming De. As a result, we were unable to perform an audit on the financial information of Kang Ming De and to determine whether the revisions to 2019 financial statement items (ie the PYA), the Group's share of loss from Kang Ming De for the year ended 31 December 2020 prior to its disposal, the Group's gain on disposal of Kang Ming De and the release of hotel properties revaluation reserve to accumulated losses upon disposal of Kang Ming De were fairly stated.

The limitations on our scope of work on Kang Ming De in our audit of the Group's 2019 Consolidated Financial Statements as summarised in the first paragraph of this section remained unresolved during our current year audit. Therefore, in addition to the limitation on our scope of work in the current year audit as mentioned in the paragraph immediate above, we were unable to determine financial statements items and disclosures relating to Kang Ming De, as restated and presented as comparatives in 2020 Consolidated Financial Statements, including interests in associates of HK\$31,285,205, share of loss of an associate of HK\$4,401,554, share of other comprehensive expense of an associate of HK\$1,032,352 and impairment loss on interests in an associate of HK\$8,723,003 included in other gains and losses were fairly stated.

Any adjustments in respect of the opening balance of interests in an associate as at 1 January 2020 found necessary would have consequential effects on (i) the impairment loss on interests in an associate, if any; (ii) the Group's share of other comprehensive income of an associate for the year ended 31 December 2020, if any; (iii) the gain on disposal of an associate; (iv) the transfer of hotel properties revaluation reserve to accumulated losses upon disposal of an associate; and (v) the related disclosures in 2020 Consolidated Financial Statements.

# DIRECTORS' RESPONSIBILITIES FOR THE CONSOLIDATED FINANCIAL STATEMENTS

The directors are responsible for the preparation and fair presentation of these consolidated financial statements in accordance with International Financial Reporting Standards issued by the International Accounting Standards Board and the disclosure requirements of the Hong Kong Companies Ordinance, and for such internal control as the directors determine is necessary to enable the preparation of consolidated financial statements that are free from material misstatement, whether due to fraud or error.

In preparing the consolidated financial statements, the directors are responsible for assessing the Group's ability to continue as a going concern, disclosing, as applicable, matters related to going concern and using the going concern basis of accounting unless the directors either intend to liquidate the Group or to cease operations, or have no realistic alternative but to do so.

The directors are also responsible for overseeing the Group's financial reporting process. The Audit Committee assists the directors in discharging their responsibility in this regard.

# AUDITOR'S RESPONSIBILITIES FOR THE AUDIT OF THE CONSOLIDATED FINANCIAL STATEMENTS

Our responsibility is to conduct an audit of the Group's consolidated financial statements in accordance with Hong Kong Standards on Auditing issued by the Hong Kong Institute of Certified Public Accountants ("HKICPA") and to issue an auditor's report. This report is made solely to you, as a body, in accordance with the terms of our engagement, and for no other purpose. We do not assume responsibility towards or accept liability to any other person for the contents of this report.

However, because of the matters described in the "Basis for Disclaimer of Opinion" section of our report, we have not been able to obtain sufficient appropriate audit evidence to provide a basis for an audit opinion on these consolidated financial statements.

We are independent of the Group in accordance with the HKICPA's "Code of Ethics for Professional Accountants" (the "Code"), and we have fulfilled our other ethical responsibilities in accordance with the Code.

BDO Limited
Certified Public Accountants
Lam Tsz Ka
Practising Certificate Number P06838

Hong Kong, 30 March 2021

## **Consolidated Statement of Comprehensive Income**

For the year ended 31 December 2020

		Year ended 31	December
		2020	2019
		HK\$	HK\$
	Mataa		(Restated)
	Notes		(Note 47)
Revenue	7	57,615,424	55,235,432
Cost of sales	_	(27,374,663)	(22,003,856)
Gross profit		30,240,761	33,231,576
Loss from distressed debt assets at amortised cost	7	(14,581,039)	(17,509,423)
Other income	8	6,408,404	1,431,880
Other gains and losses	9	7,580,756	(24,853,287)
Selling expenses	Ü	(1,783,181)	(1,837,137)
Administrative expenses		(43,049,004)	(46,401,182)
Finance costs	10	(17,011,424)	(11,512,364)
Gain on changes in fair value of investment properties	18	1,250,511	7,180,393
Share of results of an associate	19	(13,730,964)	(4,401,554)
	_		
Loss before income tax expense	11	(44,675,180)	(64,671,098)
Income tax expense	13	(3,627,696)	(2,949,672)
Loss for the year		(48,302,876)	(67,620,770)
Other comprehensive income that will not be reclassified to			
profit or loss:			
(Loss)/gain on revaluation of properties		(21,930,777)	3,128,096
Tax credit/(expense) related to gain on revaluation of properties		3,830,929	(975,620)
Share of other comprehensive income of an associate		-	(1,032,352)
Other comprehensive income that may be reclassified			
subsequently to profit or loss:			
Exchange difference on translating foreign operations		3,587,656	8,240,109
Gain/(loss) on cash flow hedges	_	136,892	(440,554)
Other comprehensive income for the year, net of tax		(14,375,300)	8,919,679
Other comprehensive income for the year, her or tax		(14,375,300)	0,919,079
Total comprehensive income for the year	_	(62,678,176)	(58,701,091)
Loss attributable to:			
Owners of the Company		(48,207,538)	(67,533,912)
Non-controlling interests	_	(95,338)	(86,858)
		(48,302,876)	(67,620,770)
	_	(40,002,070)	(07,020,770)
Total comprehensive income attributable to:			
Owners of the Company		(62,527,690)	(58,815,355)
Non-controlling interests	_	(150,486)	114,264
		(62,678,176)	(58,701,091)
	_	(02,070,170)	(55,761,031)
Losses per share	14		
– Basic (HK cents per share)	_	(1.381)	(1.935)
<ul> <li>Diluted (HK cents per share)</li> </ul>	_	(1.381)	(1.935)

## **Consolidated Statement of Financial Position**

As at 31 December 2020

		At 31 December		
		2020 HK\$	2019 HK\$ <i>(Restated)</i>	
	Notes		(Note 47)	
Non-current assets				
Property, plant and equipment	16	437,816,015	468,348,847	
Right-of-use assets	17	76,535,027	77,579,193	
Investment properties	18	185,419,039	185,777,959	
Interest in an associate	19	_	31,285,205	
Prepayments for construction	20	873,315	713,393	
Deposit for acquisition of land	21	1,664,347	1,648,344	
Deferred tax assets	31 _		772,317	
Total non-current assets		702,307,743	766,125,258	
Current assets				
Hotel inventories	22	436,395	416,133	
Repossessed assets	23	10,823,641	10,192,222	
Distressed debt assets at amortised cost	24	54,695,537	67,882,280	
Trade and other receivables	25	21,292,146	10,562,003	
Amount due from an associate	19	_	64,260	
Cash and cash equivalents	26 _	39,521,013	36,685,154	
Total current assets		126,768,732	125,802,052	
Current liabilities				
Trade and other payables	27	62,986,971	65,489,496	
Amount due to a non-controlling shareholder of subsidiaries	28	8,680,300	8,758,913	
Amount due to a director	28	30,850,065	59,609,880	
Interest-bearing bank and other borrowings	29	190,062,483	189,469,650	
Lease liabilities	30	599,560	1,199,213	
Provision for taxation		3,714,754	3,294,084	
Derivative financial instruments	32	4,311,676	2,545,661	
Convertible bonds	33 _	32,861,400	22,547,249	
Total current liabilities		334,067,209	352,914,146	
Net current liabilities	_	(207,298,477)	(227,112,094)	
Total assets less current liabilities		495,009,266	539,013,164	

## Consolidated Statement of Financial Position

As at 31 December 2020

		At 31 Dece	ember
		2020	2019
		HK\$	HKS
			(Restated
	Notes		(Note 47
Non-current liabilities			
Other payables	27	8,793,090	8,872,723
Interest-bearing bank and other borrowings	29	109,582,513	111,597,814
Lease liabilities	30	624,023	666,388
Deferred tax liabilities	31	21,912,030	25,055,722
Derivative financial instruments	32	_	1,848,980
Convertible bonds	33 _	11,461,760	-
Total non-current liabilities		152,373,416	148,041,627
Net assets	_	342,635,850	390,971,537
Equity			
Share capital	34	3,490,000	3,490,000
Reserves	_	333,670,809	381,856,010
Equity attributable to owners of the Company		337,160,809	385,346,010
Non-controlling interests	_	5,475,041	5,625,527
Total equity		342,635,850	390,971,537

## **Consolidated Statement of Changes in Equity**

For the year ended 31 December 2020

				Attributable	e to owners of th	ne Company					
	Share capital	Share premium HK\$ (Note a)	Hotel properties revaluation reserve HK\$	Other reserve	Translation reserve	Convertible bonds reserve	Hedging reserve HK\$ (Note f)	Retained earnings/ (accumulated losses) HK\$	Total HK\$	Non- controlling interests HK\$	Total equity HK\$
At 1 January 2019	3,490,000	333,122,249	(Note b) 67,976,874	(Note c) 2,014,251	(Note d) (37,790,383)	(Note e)	(3,968,118)	68,618,243	444,161,365	5,511,263	449,672,628
Loss for the year <i>(restated, note 47)</i> Other comprehensive income	-	-	-	-	-	-	-	(67,533,912)	(67,533,912)	(86,858)	(67,620,770
Gain on revaluation of properties     Tax expense related to gain on revaluation of properties	-	-	3,128,096 (975,620)	-	-	-	-	-	3,128,096	-	3,128,096 (975,620
- Share of other comprehensive income of an associate (restated, note 47)	_	_	(1,032,352)	_	_	_	_	_	(1,032,352)	_	(1,032,352
- Exchange differences arising on translation of foreign operations			(1,100-)100-						(-,,		(-,,
(restated, note 47) - Loss on cash flow hedges		-	-	-	8,024,956	-	14,031 (440,554)	-	8,038,987 (440,554)	201,122	8,240,109 (440,554
Total comprehensive income for the year (restated, note 47)			1,120,124		8,024,956		(426,523)	(67,533,912)	(58,815,355)_	114,264	(58,701,091
At 31 December 2019	3,490,000	333,122,249	69,096,998	2,014,251	(29,765,427)	10,698,249	(4,394,641)	1,084,331	385,346,010	5,625,527	390,971,537
At 1 January 2020 (as previously reported) Prior year adjustments <i>(note 47)</i>	3,490,000	333,122,249	69,358,928 (261,930)	2,014,251	(29,944,068) 178,641	10,698,249	(4,394,641)	12,993,519 (11,909,188)	397,338,487 (11,992,477)	5,625,527	402,964,014 (11,992,477
At 1 January 2020 (restated)	3,490,000	333,122,249	69,096,998	2,014,251	(29,765,427)	10,698,249	(4,394,641)	1,084,331	385,346,010	5,625,527	390,971,537
Loss for the year Other comprehensive income	-	-	-	-	-	-	-	(48,207,538)	(48,207,538)	(95,338)	(48,302,876
- Gain on revaluation of properties - Tax credit/(expense) related to gain on	-	-	(21,930,777)	-	-	-	-	-	(21,930,777)	-	(21,930,777
revaluation of properties  - Exchange differences arising on	-	-	3,830,929	-	-	-	-	-	3,830,929	-	3,830,929
translation of foreign operations  - Gain on cash flow hedges		-	-	-	3,588,877	-	53,927 136,892	-	3,642,804 136,892	(55,148)	3,587,656 136,892
Total comprehensive income for the year Issue of convertible bonds (note 33(b))	-	-	(18,099,848)	-	3,588,877	- 14,342,489	190,819	(48,207,538) -	(62,527,690) 14,342,489	(150,486) -	(62,678,176 14,342,489
Release of hotel properties revaluation reserve upon disposal of an associate (note 19)			(1,308,384)				-	1,308,384			-
At 31 December 2020	3,490,000	333,122,249	49,688,766	2,014,251	(26,176,550)	25,040,738	(4,203,822)	(45,814,823)	337,160,809	5,475,041	342,635,850

## Consolidated Statement of Changes in Equity

For the year ended 31 December 2020

#### Notes:

- a. The share premium account of the Group represents the premium arising from the issuance of shares at premium.
- b. The hotel properties revaluation reserve represents the gains arising on the revaluation of hotel buildings of the Group and the associate (other than investment properties).
- c. The other reserve of the Group represents the difference between the nominal value of the shares issued by the Company and the aggregate nominal value of the issued share capital of subsidiaries acquired pursuant to a group reorganisation which became effective on 20 June 2014. The other reserve also resulted from the acquisition of additional interest in a subsidiary which represents the difference between the fair value of the consideration and the carrying amount of the net assets attributable to the additional interest in the subsidiary acquired.
- d. The translation reserve comprises all foreign exchange differences arising from the translation of the financial statements of foreign operations whose functional currencies are different from that of the Group's presentation currency.
- e. The convertible bonds reserve represents the amount of proceeds on issue of convertible bonds, net of issue expenses, relating to the equity component (i.e. option to convert the debt into share capital).
- f. The hedging reserve included the cash flow hedge reserve. The cash flow hedge reserve is used to recognise the effective portion of gains or losses on derivatives that are designated and qualify as cash flow hedge. Amounts are subsequently reclassified to profit or loss as appropriate.

## **Consolidated Statement of Cash Flows**

For the year ended 31 December 2020

		2020	2019
		HK\$	HK\$
	Notes		(Restated) (Note 47)
Cash flows from operating activities			
Loss before income tax expense		(44,675,180)	(64,671,098
Adjustments for:			
Loss from distressed debt assets at amortised cost	7	14,581,039	17,509,423
Interest income	8	(1,552)	(2,110
Gain on disposal of an associate	9	(10,909,956)	-
Gain on disposal of property, plant and equipment	9	-	(121,131
Gain on disposal of right-of-use assets	9	(50,750)	-
Penalty on default repayment of convertible bonds	9	7,583,400	-
Impairment loss on interest in an associate	9	-	8,723,003
Loss allowance for ECLs of distressed debt assets	9	1,886,504	11,000,000
Modification gain on bank borrowings	9	(6,155,897)	-
Write off of property, plant and equipment	9	65,941	5,251,415
Finance cost	10	17,011,424	11,512,364
Depreciation of property, plant and equipment	11	16,855,479	14,369,480
Bad debt written off	11	64,083	25,695
Gain on changes in fair value of investment properties	18	(1,250,511)	(7,180,393
Share of results of an associate	19	13,730,964	4,401,554
Operating profit before working capital changes		8,734,988	818,202
Increase in hotel inventories		(9,207)	(246,829
Cash receipts from distressed debt assets		_	3,501,877
Decrease in trade and other receivables		3,804,917	6,652,531
Increase in trade and other payables	_	1,721,299	3,935,905
Net cash generated from operations		14,251,997	14,661,686
Income taxes paid	_	(2,178,029)	(4,970,212
Net cash flows generated from operating activities		12,073,968	9,691,474
Cash flows from investing activities			
Interest received		1,552	2,110
Payments for purchases of property, plant and equipment		(1,219,748)	(44,436,165
Payments for purchases of right-of-use assets		(237,418)	-
Proceeds from disposal of property, plant and equipment		-	631,883
Proceeds from disposal of an associate		14,934,234	_
Repayments for construction		(3,473,917)	(8,995,785
Deposits paid for acquisition of lands		-	(232,437
Decrease in amount due from an associate	_	-	634,593
Net cash generated from/(used in) investing activities		10,004,703	(52,395,801

## Consolidated Statement of Cash Flows

For the year ended 31 December 2020

		2020	2019
		HK\$	HK\$
			(Restated)
	Notes		(Note 47)
Cash flows from financing activities			_
Decrease in amount due to a director		(32,077,745)	(63,271,874)
Proceed from other borrowing		1,452,892	_
Repayment of bank borrowings		(2,090,624)	(10,018,036)
Net proceed from issuance of convertible bonds		24,889,243	-
Repayments of lease liabilities		(1,190,183)	(803,686)
Interest paid	_	(11,189,003)	(11,793,519)
Net cash used in financing activities	40	(20,205,420)	(85,887,115)
	_		
Net increase/(decrease) in cash and cash equivalents		1,873,251	(128,591,442)
Cash and cash equivalents at beginning of year		36,685,154	165,255,807
Effect of exchange rate changes on cash and cash equivalents	_	962,608	20,789
Cash and cash equivalents at end of year		39,521,013	36,685,154

### **Notes to the Consolidated Financial Statements**

### 1. CORPORATE INFORMATION

Link Holdings Limited (the "Company") was incorporated as an exempted company with limited liability in the Cayman Islands on 15 May 2012 under the Companies Law, Cap 22 of the Cayman Islands. The Company's registered office is located at Cricket Square, Hutchins Drive, P.O. Box 2681, Grand Cayman, KY1-1111, Cayman Islands and its principal place of business in Hong Kong is located at Unit No. 3503, 35/F. of West Tower, Shun Tak Centre, Nos. 168-200 Connaught Road Central, Sheung Wan, Hong Kong.

The ordinary shares of the Company (the "Shares") are listed on the GEM of The Stock Exchange of Hong Kong Limited (the "Stock Exchange").

The immediate and ultimate holding company is Vertic Holdings Limited, a company incorporated in the British Virgin Islands.

The principal activity of the Company is investment holding. Details of the principal activities of the Company's subsidiaries are set out in note 41 to the consolidated financial statements.

The consolidated financial statements were approved and authorised for issue by the board of directors of the Company on 30 March 2021.

# 2. ADOPTION OF INTERNATIONAL FINANCIAL REPORTING STANDARDS ("IFRSs")

### (a) Adoption of new/revised IFRSs

The Group has applied the following amendments to IFRSs to these consolidated financial statements for the current accounting period:

Amendments to IAS 1 and IAS 8
Amendments to IAS 39, IFRS 7 and IFRS 9
Amendments to IFRS 3

Definition of Material Interest Rate Benchmark Reform Definition of a Business

Other than the amendments to IAS 39, IFRS 7 and IFRS 9 and amendments to IFRS 3, none of these amended IFRSs has a material impact on the Group's results and financial position for the current or prior period. The Group has not early applied any new or amended IFRSs that is not yet effective for the current accounting period. Impact on the applications of these amended IFRSs are summarised below.

### Amendments to IFRS 3 – Definition of a Business

The amendments clarify the definition of a business and introduce an optional concentration test that permits a simplified assessment of whether an acquired set of activities and assets is not a business. The election to apply the concentration test is made for each transaction. The concentration test is met if substantially all of the fair value of the gross assets acquired is concentrated in a single identifiable asset or group of similar identifiable assets. If the concentration test is met, the set of activities and assets is determined not to be a business. If the concentration test is failed, the acquired set of activities and assets is further assessed based on the elements of a business.

### Notes to the Consolidated Financial Statements

# 2. ADOPTION OF INTERNATIONAL FINANCIAL REPORTING STANDARDS ("IFRSs") (CONT'D)

### (a) Adoption of new/revised IFRSs (cont'd)

### Amendments to IFRS 7, IFRS 9 and IAS 39 - Interest Rate Benchmark Reform

The amendments address issues affecting financial reporting in the period before the replacement of an existing interest rate benchmark with an alternative risk-free rate ("RFR"). The amendments provided temporary reliefs which enable hedge accounting to continue during the period of uncertainty before the introduction of the alternative RFR. In addition, the amendments require companies to provide additional information to investors about their hedging relationships which are directly affected by these uncertainties. The Group has applied the temporary reliefs to continue its existing interest rate hedging relationships. Information of the hedging relationships to which the Group applies the temporary reliefs is disclosed in note 44(c) to the consolidated financial statements.

### (b) New/revised IFRSs that have been issued but are not yet effective

The following new or amended IFRSs, potentially relevant to the Group's consolidated financial statements, have been issued, but are not yet effective and have not been early adopted by the Group. The Group's current intention is to apply these changes on the date they become effective.

Amendments to IAS 1 Classification of Liabilities as Current or

Non-current<sup>5 & 7</sup>

Insurance Contracts<sup>5</sup>

Reference to the Conceptual Framework<sup>4</sup>

Sale or contribution of assets between an investor

Amendments to IAS 16 Proceeds before Intended Use<sup>3</sup>

Amendments to IAS 37 Onerous Contracts – Cost of Fulfilling a Contract<sup>3</sup>

Amendments to IAS 39, IFRS 4, IFRS 7, IFRS 9 Interest Rate Benchmark Reform – Phase 2<sup>2</sup>

and IFRS 16 IFRS 17

Amendments to IFRS 3

Amendments to IFRS 10 and IAS 28

and its associate or joint venture<sup>6</sup>

Amendments to IFRS 16 Covid-19-Related Rent Concessions<sup>1</sup>

Amendments to IFNS 10 Covid-19-heldted hent Concessions

Annual Improvements to IFRSs 2018-2020 Amendments to IFRS 1, IFRS 9, IFRS 16 and IAS 41<sup>3</sup>

- 1 Effective for annual periods beginning on or after 1 January 2021
- 2 Effective for annual periods beginning on or after 1 January 2021
- 3 Effective for annual periods beginning on or after 1 January 2022
- 4 Effective for business combinations for which the date of acquisition is on or after the beginning of the first annual period beginning on or after 1 January 2022.
- 5 Effective for annual periods beginning on or after 1 January 2023.
- The amendments shall be applied prospectively to the sale or contribution of assets occurring in annual periods beginning on or after a date to be determined.
- As a consequence of the amendments to IAS 1, Interpretation 5 "Presentation of Financial Statements Classification by the Borrower of a Term Loan that Contains a Repayment on Demand Clause" was revised in October 2020 to align the corresponding wording with no change in conclusion

### Amendments to IFRS 1 - Classification of Liabilities as Current or Non-current

The amendments clarify that the classification of liabilities as current or non-current is based on rights that are in existence at the end of the reporting period, specify that classification is unaffected by expectations about whether an entity will exercise its right to defer settlement of a liability and explain that rights are in existence if covenants are complied with at the end of the reporting period. The amendments also introduce a definition of 'settlement' to make clear that settlement refers to the transfer to the counterparty of cash, equity instruments, other assets or services.

### Notes to the Consolidated Financial Statements

# 2. ADOPTION OF INTERNATIONAL FINANCIAL REPORTING STANDARDS ("IFRSS") (CONT'D)

### (b) New/revised IFRSs that have been issued but are not yet effective (Cont'd)

### Amendments to IFRS 1 - Classification of Liabilities as Current or Non-current (Cont'd)

Int 5 (2020) was revised as a consequence of the Amendments to IAS 1 issued in August 2020. The revision to Int 5 (2020) updates the wordings in the interpretation to align with the Amendments to IAS 1 with no change in conclusion and do not change the existing requirements.

### Amendments to IAS 16 - Proceeds before Intended Use

The amendments prohibit deducting from the cost of an item of property, plant and equipment any proceeds from selling items produced while bringing that asset to the location and condition necessary for it to be capable of operating in the manner intended by management. Instead, the proceeds from selling such items, and the cost of producing those items, is recognised in profit or loss.

### Amendments to IAS 37 - Onerous Contracts - Cost of Fulfilling a Contract

The amendments specify that the 'cost of fulfilling' a contract comprises the 'costs that relate directly to the contract'. Costs that relate directly to a contract can either be incremental costs of fulfilling that contract (e.g. direct labour and materials) or an allocation of other costs that relate directly to fulfilling contracts (e.g. the allocation of the depreciation charge for an item of property, plant and equipment used in fulfilling the contract).

### Amendments to IAS 39, IFRS 4, IFRS 7, IFRS 9 and IFRS 16 - Interest Rate Benchmark Reform - Phase 2

The amendments address issues that might affect financial reporting when a company replaces the old interest rate benchmark with an alternative benchmark rate as a result of the interest rate benchmark reform (the "Reform"). The amendments complement those issued in November 2019 and relate to (a) changes to contractual cash flows in which an entity will not have to derecognise or adjust the carrying amount of financial instruments for changes required by the Reform, but will instead update the effective interest rate to reflect the change to the alternative benchmark rate; (b) hedge accounting in which an entity will not have to discontinue its hedge accounting solely because it makes changes required by the Reform, if the hedge meets other hedge accounting criteria; and (c) disclosures in which an entity will be required to disclose information about new risks arising from the Reform and how it manages the transition to alternative benchmark rates.

### IFRS 17 - Insurance Contracts

The new standard establishes the principles for the recognition, measurement, presentation and disclosure of insurance contracts and supersedes IFRS 4, Insurance Contracts. The standard outlines a 'General Model', which is modified for insurance contracts with direct participation features, described as the 'Variable Fee Approach'. The General Model is simplified if certain criteria are met by measuring the liability for remaining coverage using the Premium Allocation Approach.

### Amendments to IFRS 3 – Reference to the Conceptual Framework

The amendments update IFRS 3 so that it refers to the revised Conceptual Framework for Financial Reporting 2018 instead of the version issued in 2010. The amendments add to IFRS 3 a requirement that, for obligations within the scope of IAS 37, an acquirer applies IAS 37 to determine whether at the acquisition date a present obligation exists as a result of past events. For a levy that would be within the scope of IFRIC-Int 21 "Levies", the acquirer applies IFRIC-Int 21 to determine whether the obligating event that gives rise to a liability to pay the levy has occurred by the acquisition date. The amendments also add an explicit statement that an acquirer does not recognise contingent assets acquired in a business combination.

# 2. ADOPTION OF INTERNATIONAL FINANCIAL REPORTING STANDARDS ("IFRSS") (CONT'D)

(b) New/revised IFRSs that have been issued but are not yet effective (Cont'd)

Amendments to IFRS 10 and IAS 28 - Sale or contribution of assets between an investor and its associate or joint venture

The amendments clarify with situations where there is a sale or contribution of assets between an investor and its associate or joint venture. When the transaction with an associate or joint venture that is accounted for using the equity method, any gains or losses resulting from the loss of control of a subsidiary that does not contain a business are recognised in the profit or loss only to the extent of the unrelated investors' interests in that associate or joint venture. Similarly, any gains or losses resulting from the remeasurement of retained interest in any former subsidiary (that has become an associate or a joint venture) to fair value are recognised in the profit or loss only to the extent of the unrelated investors' interests in the new associate or joint venture.

#### Amendments to IFRS 16 - Covid-19-Related Rent Concessions

Rent concessions that satisfy these criteria may be accounted for in accordance with this practical expedient, which means the lessee does not need to assess whether the rent concession meets the definition of lease modification. Lessees shall apply other requirements of IFRS 16 in accounting for the rent concession.

Accounting for rent concessions as lease modifications would have resulted in the Group remeasuring the lease liability to reflect the revised consideration using a revised discount rate, with the effect of the change in the lease liability recorded against the right-of-use asset. By applying the practical expedient, the Group is not required to determine a revised discount rate and the effect of the change in the lease liability is reflected in profit or loss in the period in which the event or condition that triggers the rent concession occurs.

#### Annual Improvements to IFRSs 2018-2020

The annual improvements amends a number of standards, including:

- IFRS 1, First-time Adoption of International Financial Reporting Standards, which permit a subsidiary that applies paragraph D16(a) of IFRS 1 to measure cumulative translation differences using the amounts reported by its parent, based on the parent's date of transition to IFRSs.
- IFRS 9, Financial Instruments, which clarify the fees included in the '10 per cent' test in paragraph B3.3.6 of IFRS 9 in assessing whether to derecognise a financial liability, explaining that only fees paid or received between the entity and the lender, including fees paid or received by either the entity or the lender on other's behalf are included.
- IFRS 16, Leases, which amend Illustrative Example 13 to remove the illustration of reimbursement of leasehold improvements by the lessor in order to resolve any potential confusion regarding the treatment of lease incentives that might arise because of how lease incentives are illustrated in that example.
- IAS 41, Agriculture, which remove the requirement to exclude taxation cash flows when measuring the fair value of a biological asset using a present value technique.

The directors of the Company do not anticipate that the application of the amendments in the future will have an impact on the consolidated financial statements.

#### 3. BASIS OF PREPARATION

#### (a) Statement of compliance

The consolidated financial statements have been prepared in accordance with all applicable IFRSs, International Accounting Standards ("IASs") and Interpretations (hereinafter collectively referred to as "IFRSs") and the disclosure requirements of the Hong Kong Companies Ordinance. In addition, the consolidated financial statements include applicable disclosures required by the Rules Governing the Listing of Securities on GEM of The Stock Exchange of Hong Kong Limited.

#### (b) Basis of measurement

The measurement basis used in preparation of the consolidated financial statement is the historical cost basis except for investment properties, hotel buildings and financial instruments, which are measured at fair values as explained in the accounting policies set out below.

The preparation of financial statements in conformity with IFRSs requires management to make judgements, estimates and assumptions that affect the application of policies and reported amounts of assets, liabilities, income and expenses. The estimates and associated assumptions are based on historical experience and various other factors that are believed to be reasonable under the circumstances, the results of which form the basis of making the judgements about carrying values of assets and liabilities that are not readily apparent from other sources. Actual results may differ from these estimates.

The estimates and underlying assumptions are reviewed on an ongoing basis. Revisions to accounting estimates are recognised in the period in which the estimate is revised if the revision affects only that period, or in the period of the revision and future periods if the revision affects both current and future periods.

Judgements made by management in the application of IFRSs that have significant effect on the financial statements and major sources of estimation uncertainty are discussed in note 5 to the consolidated financial statements.

#### (c) Going concern assumption

The Novel Coronavirus ("COVID-19") pandemic which began in early 2020 has adversely affected the Group's operations for the year ended 31 December 2020 as the Group has hotel operations in Singapore and Japan and it still has a significant impact on the Group's operation.

The Group incurred a loss of HK\$48,302,876 (2019: HK\$67,620,770 (restated)) for the year ended 31 December 2020 and as of that date, had net current liabilities of HK\$207,298,477 (2019: HK\$227,112,094). As of 31 December 2020, the Group had a total interest-bearing bank borrowing of HK\$181,818,100 (2019: HK\$179,378,400) from a bank which is subject to renewal in March 2022 (Note 29). In addition, as at 31 December 2020, the Group had other financial liabilities of HK\$121,372,113 in total which are repayable on demand, including (i) construction payable amounting to HK\$48,320,812 (2019: HK\$52,052,895) (Note 27), (ii) an amount due to a director amounting to HK\$30,850,065 (2019: HK\$59,609,880) (Note 28), (iii) the matured convertible bonds due in November 2020 with penalty on default repayment of the convertible bonds in an aggregate amount of HK\$32,861,400 (Note 33), (iv) an amount due to a noncontrolling shareholder of subsidiaries amounting to HK\$8,680,300 (2019: HK\$8,758,913) (Note 28) and (v) interest payable of convertible bond amounting to HK\$659,536 (Note 27), but only had cash and cash equivalent of HK\$39,521,013.

These events and conditions indicate the existence of material uncertainties that may cast significant doubt on the Group's ability to continue as a going concern and, therefore, that the Group may be unable to realise its assets and discharge its liabilities in the normal course of business.

## 3. BASIS OF PREPARATION (CONT'D)

#### (c) Going concern assumption (Cont'd)

In view of these circumstances, the directors of the Company have given careful consideration of the future liquidity and cash flows of the Group in assessing whether the Group will have sufficient financial resources to continue as a going concern. For this purpose, management has prepared a forecast covering a period of 18 months from the end of the reporting period taken into account of the followings:

- Maintaining its strategic relationship with the Singapore government to secure the renewal of its contract of leasing the hotel properties in Singapore as quarantine hotels in order to stabilise cash inflows and hotel occupancy rate;
- Expected cash inflows from further collection of distressed debt assets and consideration of the disposal of the repossessed assets;
- The bank borrowings of HK\$181,818,100 subject to renewal in March 2022 will be renewed for at least 3 months:
- The Director has undertaken not to request the Group to repay the outstanding amount of HK\$30,850,065 until the Group is able to repay;
- Collateralising its investment properties with a fair value of HK\$185,419,039 and the freehold lands with hotel property located in Japan with a net book value of HK\$48,768,680 as at 31 December 2020 to obtain further source of funds; and
- Negotiating with the contractor to extend the repayment of the construction payable or otherwise revise the repayment schedule.

Assuming the plans and measures in the forecast can be successfully implemented as scheduled, the directors are of the opinion that the Group will have sufficient working capital over the forecast period to finance its operations and fulfil its financial obligations as and when they fall due, including the settlement of the matured convertible bonds due in November 2020 (Note 33). Accordingly, the directors of the Group considered that it is appropriate to prepare the consolidated financial statements on a going concern basis.

Should the Group fail to achieve the plans and measures as scheduled, it might not be able to continue as a going concern, and adjustments would have to be made to reduce the value of assets to their net realisable amounts, to reclassify non-current assets and non-current liabilities as current assets and current liabilities and to provide for any further liabilities which might arise. The effect of these adjustments has not been reflected in these consolidated financial statements.

#### (d) Functional and presentation currency

The consolidated financial statements are presented in Hong Kong dollars ("HK\$"), which is the same as the functional currency of the Company.

#### 4. SIGNIFICANT ACCOUNTING POLICIES

#### (a) Business combination and basis of consolidation

The consolidated financial statements comprise the financial statements of the Company and its subsidiaries ("the Group"). Inter-company transactions and balances between group companies together with unrealised profits are eliminated in full in preparing the consolidated financial statements. Unrealised losses are also eliminated unless the transaction provides evidence of impairment on the asset transferred, in which case the loss is recognised in profit or loss.

The results of subsidiaries acquired or disposed of during the year are included in the consolidated statement of comprehensive income from the dates of acquisition or up to the dates of disposal, as appropriate. Where necessary, adjustments are made to the financial statements of subsidiaries to bring their accounting policies into line with those used by other members of the Group.

Acquisition of subsidiaries or businesses is accounted for using the acquisition method. The cost of an acquisition is measured at the aggregate of the acquisition-date fair value of assets transferred, liabilities incurred and equity interests issued by the Group, as the acquirer. The identifiable assets acquired and liabilities assumed are principally measured at acquisition-date fair value. The Group's previously held equity interest in the acquiree is re-measured at acquisition-date fair value and the resulting gains or losses are recognised in profit or loss. The Group may elect, on a transaction-by-transaction basis, to measure the non-controlling interests that represent present ownership interests in the subsidiary either at fair value or at the proportionate share of the acquiree's identifiable net assets. All other non-controlling interests are measured at fair value unless another measurement basis is required by IFRSs. Acquisition-related costs incurred are expensed unless they are incurred in issuing equity instruments in which case the costs are deducted from equity.

Any contingent consideration to be transferred by the acquirer is recognised at acquisition-date fair value. Subsequent adjustments to consideration are recognised against goodwill only to the extent that they arise from new information obtained within the measurement period (a maximum of 12 months from the acquisition date) about the fair value at the acquisition date. All other subsequent adjustments to contingent consideration classified as an asset or a liability are recognised in profit or loss.

When the Group loses control of a subsidiary, the profit or loss on disposal is calculated as the difference between (i) the aggregate of the fair value of the consideration received and the fair value of any retained interest and (ii) the previous carrying amount of the assets (including goodwill), and liabilities of the subsidiary and any non-controlling interest. Amounts previously recognised in other comprehensive income in relation to the subsidiary are accounted for in the same manner as would be required if the relevant assets or liabilities were disposed of.

Subsequent to acquisition, the carrying amount of non-controlling interests that represent present ownership interests in the subsidiary is the amount of those interests at initial recognition plus such non-controlling interest's share of subsequent changes in equity. Total comprehensive income is attributed to such non-controlling interests even if this results in those non-controlling interests having a deficit balance.

## 4. SIGNIFICANT ACCOUNTING POLICIES (CONT'D)

#### (b) Subsidiaries

A subsidiary is an investee over which the Company is able to exercise control. The Company controls an investee if all three of the following elements are present: power over the investee, exposure, or rights, to variable returns from the investee, and the ability to use its power to affect those variable returns. Control is reassessed whenever facts and circumstances indicate that there may be a change in any of these elements of control.

In the Company's statement of financial position, investments in subsidiaries are stated at cost less impairment loss, if any. The results of subsidiaries are accounted for by the Company on the basis of dividend received and receivable.

#### (c) Associates

An associate is an entity over which the Group has significant influence and that is neither a subsidiary nor a joint arrangement. Significant influence is the power to participate in the financial and operating policy decisions of the investee but not control or joint control over those policies.

Associates are accounted for using the equity method whereby they are initially recognised at cost and thereafter, their carrying amount are adjusted for the Group's share of the post-acquisition change in the associates' net assets except that losses in excess of the Group's interest in the associate are not recognised unless there is an obligation to make good those losses.

Profits and losses arising on transactions between the Group and its associates are recognised only to the extent of unrelated investors' interests in the associate. The investor's share in the associate's profits and losses resulting from these transactions is eliminated against the carrying value of the associate. Where unrealised losses provide evidence of impairment of the asset transferred they are recognised immediately in profit or loss.

Any premium paid for an associate above the fair value of the Group's share of the identifiable assets, liabilities and contingent liabilities acquired is capitalised and included in the carrying amount of the associate. Where there is objective evidence that the investment in an associate has been impaired, the carrying amount of the investment is tested for impairment in the same way as other non-financial assets.

In the Company's statement of financial position, investments in associates are carried at cost less impairment losses, if any. The results of associates are accounted for by the Company on the basis of dividends received and receivable during the year.

#### (d) Property, plant and equipment

Hotel buildings are stated at valuation less accumulated depreciation. Revaluations are performed with sufficient regularity to ensure that the carrying amount does not differ materially from that which would be determined using fair values at the end of the reporting period. Increases in value arising on revaluation are recognised in other comprehensive income and accumulated in equity under the heading of properties revaluation reserve. Decreases in value arising on revaluation are first offset against increases on earlier valuations in respect of the same property and thereafter recognised in profit or loss. Any subsequent increases are recognised in profit or loss up to the amount previously charged and thereafter to the properties revaluation reserve.

Upon disposal, the relevant portion of the revaluation reserve realised in respect of previous valuations is released from the properties revaluation reserve to retained earnings.

## 4. SIGNIFICANT ACCOUNTING POLICIES (CONT'D)

#### (d) Property, plant and equipment (Cont'd)

Other property, plant and equipment are stated at cost less accumulated depreciation and accumulated impairment losses.

The cost of property, plant and equipment includes its purchase price and the costs directly attributable to the acquisition of the items.

Subsequent costs are included in the asset's carrying amount or recognised as a separate asset, as appropriate, only when it is probable that future economic benefits associated with the item will flow to the Group and the cost of the item can be measured reliably. The carrying amount of the replaced part is derecognised. All other repairs and maintenance are recognised as an expense in profit or loss during the financial period in which they are incurred.

No depreciation is provided on freehold land. Other property, plant and equipment are depreciated so as to write off their cost or valuation net of expected residual value over their estimated useful lives on a straight-line basis. The useful lives, residual value and depreciation method are reviewed, and adjusted if appropriate, at the end of each reporting period. The useful lives are as follows:

Other property, plant and equipment are depreciated so as to write off their cost or valuation net of expected residual value over their estimated useful lives on a straight-line basis. The useful lives, residual value and depreciation method are reviewed, and adjusted if appropriate, at the end of each reporting period. The useful lives are as follows:

Buildings60 yearsLeasehold improvements3 - 20 yearsComputer equipment3 - 5 yearsFurniture, fixtures and equipment3 - 15 yearsMotor vehicles3 - 6 years

Construction in progress is stated at cost less impairment losses. Cost comprises direct costs of construction as well as borrowing costs capitalised during the periods of construction and installation. Capitalisation of these costs ceases and the construction in progress is transferred to the appropriate class of property, plant and equipment when substantially all the activities necessary to prepare the assets for their intended use are completed. No depreciation is provided for in respect of construction in progress until it is completed and ready for its intended use.

An asset is written down immediately to its recoverable amount if its carrying amount is higher than the asset's estimated recoverable amount.

Assets held under finance leases are depreciated over their expected useful lives on the same basis as owned assets, or where shorter, the term of the relevant lease.

The gain or loss on disposal of an item of property, plant and equipment is the difference between the net sale proceeds and its carrying amount, and is recognised in profit or loss on disposal.

## 4. SIGNIFICANT ACCOUNTING POLICIES (CONT'D)

#### (e) Investment property

Investment property is property held either to earn rentals or for capital appreciation or for both, but not held for sale in the ordinary course of business, use in production or supply of goods or services or for administrative purposes. Investment property is measured at cost on initial recognition and subsequently at fair value with any change therein recognised in profit or loss. Fair value is determined by external professional valuers with sufficient experience with respect to both the location and the nature of the investment properties. The carrying amounts recognised in the consolidated statement of financial position reflect the prevailing market conditions at the reporting date.

#### (f) Leasing

All leases (irrespective of they are operating leases or finance leases) are required to be capitalised in the statement of financial position as right-of-use assets and lease liabilities, but accounting policy choices exist for an entity to choose not to capitalise (i) leases which are short-term leases and/or (ii) leases for which the underlying asset is of low-value. The Group has elected not to recognise right-of-use assets and lease liabilities for low-value assets and leases for which at the commencement date have a lease term less than 12 months. The lease payments associated with those leases have been expensed on straight-line basis over the lease term.

#### The Group as lessee - Right-of-use asset

The right-of-use asset should be recognised at cost and would comprise: (i) the amount of the initial measurement of the lease liability (see below for the accounting policy to account for lease liability); (ii) any lease payments made at or before the commencement date, less any lease incentives received; (iii) any initial direct costs incurred by the lessee and (iv) an estimate of costs to be incurred by the lessee in dismantling and removing the underlying asset to the condition required by the terms and conditions of the lease, unless those costs are incurred to produce inventories. Except for right-of-use asset that meets the definition of an investment property or a class of property, plant and equipment to which the Group applies the revaluation model, the Group measures the right-of-use assets applying a cost model. Under the cost model, the Group measures the right-to-use at cost, less any accumulated depreciation and any impairment losses, and adjusted for any remeasurement of lease liability. For right-of-use asset that meets the definition of an investment property, they are carried at fair value and for right-of-use asset that meets the definition of a leasehold land and buildings held for own use, they are carried at fair value.

#### The Group as lessee - Lease liability

The lease liability is recognised at the present value of the lease payments that are not paid at the date of commencement of the lease. The lease payments are discounted using the interest rate implicit in the lease, if that rate can be readily determined. If that rate cannot be readily determined, the Group uses the Group's incremental borrowing rate.

The following payments for the right-to-use the underlying asset during the lease term that are not paid at the commencement date of the lease are considered to be lease payments: (i) fixed payments less any lease incentives receivable: (ii) variable lease payments that depend on an index or a rate, initially measured using the index or rate as at commencement date; (iii) amounts expected to be payable by the lessee under residual value guarantees; (iv) the exercise price of a purchase option if the lessee is reasonably certain to exercise that option and (v) payments of penalties for terminating the lease, if the lease term reflects the lessee exercising an option to terminate the lease.

## 4. SIGNIFICANT ACCOUNTING POLICIES (CONT'D)

#### (f) Leasing (cont'd)

The Group as lessee – Lease liability (cont'd)

Subsequent to the commencement date, the Group measures the lease liability by: (i) increasing the carrying amount to reflect interest on the lease liability; (ii) reducing the carrying amount to reflect the lease payments made; and (iii) remeasuring the carrying amount to reflect any reassessment or lease modifications, e.g., a change in future lease payments arising from change in an index or rate, a change in the lease term, a change in the in substance fixed lease payments or a change in assessment to purchase the underlying asset.

#### The Group as lessor

Rental income from operating leases is recognised in profit or loss on a straight-line basis over the term of the relevant lease. Initial direct costs incurred in negotiating and arranging an operating lease are added to the carrying amount of the leased asset and recognised as an expense on the straight-line basis over the lease term.

#### (g) Impairment of assets (other than financial assets)

At the end of each reporting period, the Group reviews the carrying amounts of the following assets to determine whether there is any indication that those assets have suffered an impairment loss or an impairment loss previously recognised no longer exists or may have decreased:

- property, plant and equipment (other than hotel buildings);
- Right-of-use asset;
- investments in subsidiaries;
- interest in an associate:
- prepayments for construction;
- hotel inventories; and
- repossessed assets

If the recoverable amount (i.e. the greater of the fair value less costs to disposal and value in use) of an asset is estimated to be less than its carrying amount, the carrying amount of the asset is reduced to its recoverable amount. An impairment loss is recognised as an expense immediately.

Where an impairment loss subsequently reverses, the carrying amount of the asset is increased to the revised estimate of its recoverable amount, to the extent that the increased carrying amount does not exceed the carrying amount that would have been determined had no impairment loss been recognised for the asset in prior years. A reversal of an impairment loss is recognised as income immediately, unless the relevant asset is carried at a revalued amount under another IFRS, in which case the impairment loss is treated as a revaluation decrease under that IFRS.

Value in use is based on the estimated future cash flows expected to be derived from the asset or cash generating unit, discounted to their present value using a pre-tax discount rate that reflects current market assessments of the time value of money and the risks specific to the asset or cash generating unit.

## 4. SIGNIFICANT ACCOUNTING POLICIES (CONT'D)

#### (h) Financial Instruments

#### (i) Financial assets

A financial asset (unless it is a trade receivable without a significant financing component) is initially measured at fair value plus, for an item not at fair value through profit or loss ("FVTPL"), transaction costs that are directly attributable to its acquisition or issue. A trade receivable without a significant financing component is initially measured at the transaction price.

All regular way purchases and sales of financial assets are recognised on the trade date, that is, the date that the Group commits to purchase or sell the asset. Regular way purchases or sales are purchases or sales of financial assets that require delivery of assets within the period generally established by regulation or convention in the market place.

Financial assets with embedded derivatives are considered in their entirely when determining whether their cash flows are solely payment of principal and interest.

#### Debt instruments

Subsequent measurement of debt instruments depends on the Group's business model for managing the asset and the cash flow characteristics of the asset.

Amortised cost: Assets that are held for collection of contractual cash flows where those cash flows represent solely payments of principal and interest are measured at amortised cost. Financial assets at amortised cost are subsequently measured using the effective interest rate method. Interest income, foreign exchange gains and losses and impairment are recognised in profit or loss. Any gain on derecognition is recognised in profit or loss.

#### Effective interest method

The effective interest method is a method of calculating the amortised cost of a financial asset or liability and of allocating the interest income or expense over the period. The effective interest rate is the rate that exactly discounts estimated future cash receipts or payments through the expected life of the financial instrument or, where appropriate, a shorter period, to the net carrying amount on initial recognition. When calculating the effective interest rate, the Group estimates cash flows considering all contractual terms of the financial instrument but does not consider future credit losses. The calculation includes all fees and points paid or received between parties to the contract that are an integral part of the effective interest rate, transaction costs and all other premiums or discounts.

#### (ii) Impairment loss on financial assets

The Group recognises loss allowances for expected credit loss ("ECL") on trade receivables, contract assets, financial assets measured at amortised cost and debt investments measured at FVOCI. The ECLs are measured on either of the following bases: (1) 12 months ECLs: these are the ECLs that result from possible default events within the 12 months after the reporting date: and (2) lifetime ECLs: these are ECLs that result from all possible default events over the expected life of a financial instrument. The maximum period considered when estimating ECLs is the maximum contractual period over which the Group is exposed to credit risk.

ECLs are a probability-weighted estimate of credit losses. Credit losses are measured as the difference between all contractual cash flows that are due to the Group in accordance with the contract and all the cash flows that the Group expects to receive. The shortfall is then discounted at an approximation to the assets' original effective interest rate.

## 4. SIGNIFICANT ACCOUNTING POLICIES (CONT'D)

#### (h) Financial Instruments (cont'd)

#### (ii) Impairment loss on financial assets (cont'd)

The Group has elected to measure loss allowances for trade receivables and contract assets using IFRS 9 simplified approach and has calculated ECLs based on lifetime ECLs. The Group has established a provision matrix that is based on the Group's historical credit loss experience, adjusted for forward-looking factors specific to the debtors and the economic environment.

For other debt financial assets, the ECLs are based on the 12-months ECLs. However, when there has been a significant increase in credit risk since origination, the allowance will be based on the lifetime ECLs.

When determining whether the credit risk of a financial asset has increased significantly since initial recognition and when estimating ECL, the Group considers reasonable and supportable information that is relevant and available without undue cost or effort. This includes both quantitative and qualitative information analysis, based on the Group's historical experience and informed credit assessment and including forward-looking information.

The Group assumes that the credit risk on a financial asset has increased significantly if it is more than 30 days past due.

The Group considers a financial asset to be credit-impaired when: (1) the borrower is unlikely to pay its credit obligations to the Group in full, without recourse by the Group to actions such as realising security (if any is held); or (2) the financial asset is more than 90 days past due.

For purchased credit-impaired financial assets, the Group only recognises the lifetime cumulative change in expected credit losses after initial recognition on the financial reporting date as impairment allowance. On each financial reporting date, the Group recognises the amount of the changes in expected credit losses in profit or loss.

#### (iii) Financial liabilities

The Group classifies its financial liabilities, depending on the purpose for which the liabilities were incurred. Financial liabilities at fair value through profit or loss are initially measured at fair value and financial liabilities at amortised costs are initially measured at fair value, net of directly attributable costs incurred.

Financial liabilities at fair value through profit or loss

Financial liabilities at fair value through profit or loss include financial liabilities held for trading and financial liabilities designated upon initial recognition as at fair value through profit or loss.

Financial liabilities are classified as held for trading if they are acquired for the purpose of sale in the near term. Derivatives, including separated embedded derivatives, are also classified as held for trading unless they are designated as effective hedging instruments. Gains or losses on liabilities held for trading are recognised in profit or loss.

Where a contract contains one or more embedded derivatives, the entire hybrid contract may be designated as a financial liability at fair value through profit or loss, except where the embedded derivative does not significantly modify the cash flows or it is clear that separation of the embedded derivative is prohibited.

## 4. SIGNIFICANT ACCOUNTING POLICIES (CONT'D)

#### (h) Financial Instruments (cont'd)

#### (iii) Financial liabilities (cont'd)

Financial liabilities at fair value through profit or loss (cont'd)

Financial liabilities may be designated upon initial recognition as at fair value through profit or loss if the following criteria are met: (i) the designation eliminates or significantly reduces the inconsistent treatment that would otherwise arise from measuring the liabilities or recognising gains or losses on them on a different basis; (ii) the liabilities are part of a group of financial liabilities which are managed and their performance evaluated on a fair value basis, in accordance with a documented risk management strategy; or (iii) the financial liability contains an embedded derivative that would need to be separately recorded.

Subsequent to initial recognition, financial liabilities at fair value through profit or loss are measured at fair value, with changes in fair value recognised in profit or loss in the period in which they arise, except for the gains and losses arising from the Group's own credit risk which are presented in other comprehensive income with no subsequent reclassification to the statement of profit or loss. The net fair value gain or loss recognised in the statement of profit or loss does not include any interest charged on these financial liabilities.

#### Financial liabilities at amortised cost

Financial liabilities at amortised cost including trade and other payables, interest-bearing bank and other borrowings, obligations under finance lease, amounts due to non-controlling shareholder and a director, lease liabilities and the debt element of convertible loan note issued by the Group are subsequently measured at amortised cost, using the effective interest method. The related interest expense is recognised in profit or loss.

Gains or losses are recognised in profit or loss when the liabilities are derecognised as well as through the amortisation process.

#### (iv) Convertible bonds

Convertible bonds issued by the Company that contain both the liability and conversion option components are classified separately into their respective items on initial recognition. Conversion option that will be settled by the exchange of a fixed amount of cash or another financial asset for a fixed number of the Company's own equity instruments is classified as an equity instrument.

On initial recognition, the fair value of the liability component is determined using the prevailing market interest of similar non-convertible debts. The difference between the fair value of the convertible bonds and the fair value assigned to the liability component, representing the conversion option for the holder to convert the loan notes into equity, is included in equity (convertible bonds equity reserve).

In subsequent periods, the liability component of the convertible bonds is carried at amortised cost using the effective interest method. The equity component, represented by the option to convert the liability component into ordinary shares of the Company, will remain in convertible bonds equity reserve until the embedded option is exercised (in which case the balance stated in convertible bonds equity reserve will be transferred to share capital and share premium. Where the option remains unexercised at the expiry dates, the balance stated in convertible bonds equity reserve will be released to the retained earnings. No gain or loss is recognised upon conversion or expiration of the option.

## 4. SIGNIFICANT ACCOUNTING POLICIES (CONT'D)

#### (h) Financial Instruments (cont'd)

#### (iv) Convertible bonds (cont'd)

Transaction costs that relate to the issue of the convertible bonds are allocated to the liability and equity components in proportion to the allocation of the proceeds. Transaction costs relating to the equity component are charged directly to equity. Transaction costs relating to the liability component are included in the carrying amount of the liability portion and amortised over the period of the convertible bonds using the effective interest method.

#### (v) Effective interest method

The effective interest method is a method of calculating the amortised cost of a financial asset of financial liability and of allocating interest income or interest expenses over the relevant period. The effective interest rate is the rate that exactly discounts estimated future cash receipts or payments through the expected life of the financial asset or liability, or where appropriate, a shorter period.

#### (vi) Equity instruments

Equity instruments issued by the Company are recorded at the proceeds received, net of direct issue costs.

#### (vii) Derecognition

The Group derecognises a financial asset when the contractual rights to the future cash flows in relation to the financial asset expire or when the financial asset has been transferred and the transfer meets the criteria for derecognition in accordance with IFRS 9.

Financial liabilities are derecognised when the obligation specified in the relevant contract is discharged, cancelled or expires.

Where the Group issues its own equity instruments to a creditor to settle a financial liability in whole or in part as a result of renegotiating the terms of that liability, the equity instruments issued are the consideration paid and are recognised initially and measured at their fair value on the date the financial liability or part thereof is extinguished. If the fair value of the equity instruments issued cannot be reliably measured, the equity instruments are measured to reflect the fair value of the financial liability extinguished. The difference between the carrying amount of the financial liability or part thereof extinguished and the consideration paid is recognised in profit or loss for the year.

#### (i) Derivatives and hedging activities

Derivatives are initially recognised at fair value on the date a derivative contract is entered into and are subsequently remeasured to their fair value at the end of each reporting period. The accounting for subsequent changes in fair value depends on whether the derivative is designated as a hedging instrument, and if so, the nature of the item being hedged. The Group designates certain derivatives as hedges of a particular risk associated with the cash flows of recognised assets and liabilities and highly probable forecast transactions (cash flow hedges).

At inception of the hedge relationship, the Group documents the economic relationship between hedging instruments and hedged items including whether changes in the cash flows of the hedging instruments are expected to offset changes in the cash flows of hedged items. The Group documents its risk management objective and strategy for undertaking its hedge transactions. The fair values of derivative financial instruments designated in hedge relationships are disclosed in note 44(c). Movements in the hedging reserve in shareholders' equity are shown in note 44(c) to the consolidated financial statement. The full fair value of a hedging derivative is classified as a non-current asset or liability when the remaining maturity of the hedged item is more than 12 months; it is classified as a current asset or liability when the remaining maturity of the hedged item is less than 12 months.

## 4. SIGNIFICANT ACCOUNTING POLICIES (CONT'D)

#### (i) Derivatives and hedging activities (cont'd)

Cash flow hedges that qualify for hedge accounting IFRS 9. The effective portion of changes in the fair value of derivatives that are designated and qualify as cash flow hedges is recognised in the cash flow hedge reserve within equity. The gain or loss relating to the ineffective portion is recognised immediately in profit or loss, within other gains/(losses).

Gains or losses relating to the effective portion of the change in intrinsic value of the options are recognised in the cash flow hedge reserve within equity. The changes in the time value of the options that relate to the hedged item ('aligned time value') are recognised within OCI in the costs of hedging reserve within equity.

Amounts accumulated in equity are reclassified in the periods when the gain or loss relating to the effective portion of the interest rate swaps hedging variable rate borrowings is recognised in profit or loss within finance cost at the same time as the interest expense on the hedged borrowings.

When a hedging instrument expires, or is sold or terminated, or when a hedge no longer meets the criteria for hedge accounting, any cumulative deferred gain or loss and deferred costs of hedging in equity at that time remains in equity until the forecast transaction occurs, resulting in the recognition of a non-financial asset such as inventory. When the forecast transaction is no longer expected to occur, the cumulative gain or loss and deferred costs of hedging that were reported in equity are immediately reclassified to profit or loss.

#### (j) Inventories

Inventories are initially recognised at cost, and subsequently at the lower of cost and net realisable value. Cost comprises all costs of purchase, costs of conversion and other costs incurred in bringing the inventories to their present location and condition. Cost is calculated using the weighted average method. Net realisable value represents the estimated selling price in the ordinary course of business less the estimated costs necessary to make the sale.

#### (k) Cash and cash equivalents

Cash comprises cash at bank and on hand. Cash equivalents are short-term, highly liquid investments that are readily convertible to known amounts of cash which are subject to an insignificant risk of changes in value. For the purpose of the consolidated statement of financial position, cash and cash equivalents comprise cash on hand and at banks, including assets similar in nature to cash, which are not restricted as to use.

## 4. SIGNIFICANT ACCOUNTING POLICIES (CONT'D)

#### (l) Repossession of assets

In the recovery of distressed debt assets, the Group may take possession of the collateral assets through court proceedings or voluntary delivery of possession by the borrowers. In accordance with the Group's accounting policy, impairment allowances for impaired loans and advances are maintained after taking into account the net realisable value of the collateral assets, usually resulting in a partial write-off of the loans and advances against impairment allowances. Repossessed assets are assets held for sale if it is highly probable that the future economic benefits will flow to the Group, their carrying amount will be recovered through a sale transaction rather than through continuing use and the assets are available for sale in their present condition.

Repossessed assets are recorded at the lower of the amount of the distressed debt assets and fair value less costs to sell at the date of exchange. They are not depreciated or amortised. Impairment losses on initial classification and on subsequent remeasurement are recognised in the statement of comprehensive income.

#### (m) Revenue recognition

Revenue from contracts with customers is recognised when control of goods or services is transferred to the customers at an amount that reflects the consideration to which the Group expects to be entitled in exchange for those goods or services, excluding those amounts collected on behalf of third parties. Revenue excludes value added tax or other sales taxes and is after deduction of any trade discounts.

Depending on the terms of the contract and the laws that apply to the contract, control of the goods or service may be transferred over time or at a point in time. Control of the goods or service is transferred over time if the Group's performance:

- provides all of the benefits received and consumed simultaneously by the customer;
- creates or enhances an asset that the customer controls as the Group performs; or
- does not create an asset with an alternative use to the Group and the Group has an enforceable right to payment for performance completed to date.

If control of the goods or services transfers over time, revenue is recognised over the period of the contract by reference to the progress towards complete satisfaction of that performance obligation. Otherwise, revenue is recognised at a point in time when the customer obtains control of the goods or service.

## 4. SIGNIFICANT ACCOUNTING POLICIES (CONT'D)

#### (m) Revenue recognition (cont'd)

When the contract contains a financing component which provides the customer a significant benefit of financing the transfer of goods or services to the customer for more than one year, revenue is measured at the present value of the amounts receivable, discounted using the discount rate that would be reflected in a separate financing transaction between the Group and the customer at contract inception./Where the contract contains a financing component which provides a significant financing benefit to the Group, revenue recognised under that contract includes the interest expense accreted on the contract liability under the effective interest method. For contracts where the period between the payment and the transfer of the promised goods or services is one year or less, the transaction price is not adjusted for the effects of a significant financing component, using the practical expedient in IFRS 15.

#### Hotel room service

The Group has determined that for contracts with hotel guests for the hotel room services, there may be one or two performance obligations, which include the provision of hotel room services and provision of free breakfast. For the hotel room services, the Group has determined that the customers simultaneously receives and consumes the benefits of the Group's performance and thus the Group concludes that the service should be recognised overtime. For the performance obligation related to the free breakfast, the Group determines that the customers obtain control of the breakfast when it was delivered to the customers. Revenue is thus recognised when the customers finished their breakfast. Invoices are issued when the hotel guests checked out and the payment was required to settle at the same time. Uninvoiced amounts and the amounts receipt in advance regarding the hotel room services are presented as contract assets and contract liabilities respectively.

#### Sales of food and beverage

The Group operates a restaurant selling food and beverages. Revenue from the sales of food and beverages is recognised when a group entity sells a product to the customer. There is generally only one performance obligation. Invoices are usually payable when the customers finished their meal and the payment of the transaction price is due immediately.

#### Rental income

Rental is recognised in the consolidated income statement on a straight-line basis over the lease term.

#### Income from distressed debt assets

It included interest income and disposal income arising on distressed debt assets at amortised cost. Interest income is recognised in profit or loss using the effective interest method.

#### Interest income

Interest is recognised on a time proportion basis using the effective interest method. When a receivable is impaired, the Group reduces the carrying amount to its recoverable amount, being the estimated future cash flow discounted at the original effective interest rate of the instrument, and continues unwinding the discount as interest income. Interest income on impaired receivables is recognised using the original effective interest rate.

## 4. SIGNIFICANT ACCOUNTING POLICIES (CONT'D)

#### (n) Contract assets and liabilities

A contract asset represents the Group's right to consideration in exchange for services that the Group has transferred to a customer that is not yet unconditional. In contrast, a receivable represents the Group's unconditional right to consideration, i.e. only the passage of time is required before payment of that consideration is due.

A contract liability represents the Group's obligation to transfer services to a customer for which the Group has received consideration (or an amount of consideration is due) from the customer.

#### (o) Income tax

Income taxes for the year comprise current tax and deferred tax.

Current tax is based on the profit or loss from ordinary activities adjusted for items that are non-assessable or disallowable for income tax purposes and is calculated using tax rates that have been enacted or substantively enacted at the end of reporting period.

Deferred tax is recognised in respect of temporary differences between the carrying amounts of assets and liabilities for financial reporting purposes and the corresponding amounts used for tax purposes. Except for goodwill and recognised assets and liabilities that affect neither accounting nor taxable profits, deferred tax liabilities are recognised for all taxable temporary differences. Deferred tax assets are recognised to the extent that it is probable that taxable profits will be available against which deductible temporary differences can be utilised. Deferred tax is measured at the tax rates appropriate to the expected manner in which the carrying amount of the asset or liability is realised or settled and that have been enacted or substantively enacted at the end of reporting period.

An exception to the general requirement on determining the appropriate tax rate used in measuring deferred tax amount is when an investment property is carried at fair value under IAS 40 "Investment Property". Unless the presumption is rebutted, the deferred tax amounts on these investment properties are measured using the tax rates that would apply on sale of these investment properties at their carrying amounts at the reporting date. The presumption is rebutted when the investment property is depreciable and is held within a business model whose objective is to consume substantially all the economic benefits embodied in the property over time, rather than through sale.

Deferred tax liabilities are recognised for taxable temporary differences arising on investments in subsidiaries, associates, except where the Group is able to control the reversal of the temporary difference and it is probable that the temporary difference will not reverse in the foreseeable future.

Income taxes are recognised in profit or loss except when they relate to items recognised in other comprehensive income in which case the taxes are also recognised in other comprehensive income or when they relate to items recognised directly in equity in which case the taxes are also recognised directly in equity.

#### (p) Foreign currencies

Transactions entered into by group entities in currencies other than the currency of the primary economic environment in which they operate (the "functional currency") are recorded at the rates ruling when the transactions occur. Foreign currency monetary assets and liabilities are translated at the rates ruling at the end of each reporting period. Non-monetary items carried at fair value that are denominated in foreign currencies are retranslated at the rates prevailing on the date when the fair value was determined. Non-monetary items that are measured in terms of historical cost in a foreign currency are not retranslated.

## 4. SIGNIFICANT ACCOUNTING POLICIES (CONT'D)

#### (p) Foreign currencies (cont'd)

Exchange differences arising on the settlement of monetary items, and on the translation of monetary items, are recognised in profit or loss in the period in which they arise. Exchange differences arising on the retranslation of non-monetary items carried at fair value are included in profit or loss for the period except for differences arising on the retranslation of non-monetary items in respect of which gains and losses are recognised in other comprehensive income, in which case, the exchange differences are also recognised in other comprehensive income.

On consolidation, income and expense items of foreign operations are translated into the presentation currency of the Group (i.e. Hong Kong dollars) at the average exchange rates for the year, unless exchange rates fluctuate significantly during the period, in which case, the rates approximating to those ruling when the transactions took place are used. All assets and liabilities of foreign operations are translated at the rate ruling at the end of each reporting period. Exchange differences arising, if any, are recognised in other comprehensive income and accumulated in equity as foreign exchange reserve (attributed to minority interests as appropriate). Exchange differences recognised in profit or loss of group entities' separate financial statements on the translation of long-term monetary items forming part of the Group's net investment in the foreign operation concerned are reclassified to other comprehensive income and accumulated in equity as foreign exchange reserve.

On disposal of a foreign operation, the cumulative exchange differences recognised in the foreign exchange reserve relating to that operation up to the date of disposal are reclassified to profit or loss as part of the profit or loss on disposal.

Goodwill and fair value adjustments on identifiable assets acquired arising on an acquisition of a foreign operation on or after 1 January 2005 are treated as assets and liabilities of that foreign operation and translated at the rate of exchange prevailing at the end of reporting period. Exchange differences arising are recognised in the foreign exchange reserve.

For the purpose of the consolidated statement of cash flows, the cash flows of overseas subsidiaries are translated into Hong Kong dollars at the exchange rates ruling at the dates of the cash flows. Frequently recurring cash flows of overseas subsidiaries which arise throughout the year are translated into Hong Kong dollars at the weighted average exchange rates for the year.

#### (q) Employee benefits

#### (i) Short term employee benefits

Short term employee benefits are employee benefits (other than termination benefits) that are expected to be settled wholly before twelve months after the end of the annual reporting period in which the employees render the related service. Short term employee benefits are recognised in the year when the employees render the related service.

#### (ii) Defined contribution retirement plan

Contributions to defined contribution retirement plans are recognised as an expense in profit or loss when the services are rendered by the employees.

Payments to defined contribution retirement benefit plans are charged as an expense as they fall due. In particular the Group makes contributions to the Central Provident Fund scheme in Singapore, a defined contribution pension scheme. Contributions to defined contribution pension schemes are made based on a percentage of the employee's basic salaries and are recognised as an expense in the period in which the related service is performed. The Group's employer contributions vest fully with the employees when contributed into the Central Provident Find scheme.

## 4. SIGNIFICANT ACCOUNTING POLICIES (CONT'D)

#### (q) Employee benefits (cont'd)

#### (ii) Defined contribution retirement plan (cont'd)

The Group operates a defined contribution Mandatory Provident Fund retirement benefits scheme (the "MPF Scheme") under the Mandatory Provident Fund Ordinance for all of its employees in Hong Kong. Contributions are made based on a percentage of the employees' basic salaries and are charged to profit and loss as they become payable in accordance with the rules of the MPF Scheme. The assets of the MPF Scheme are held separately from those of the Group in an independent administered fund. The Group's employer contributions vest fully with the employees when contributed into the MPF Scheme.

#### (iii) Termination benefits

Termination benefits are recognised on the earlier of when the Group can no longer withdraw the offer of those benefits and when the Group recognises restructuring costs involving the payment of termination benefits.

#### (iv) Employee leave entitlements

Employee entitlements to annual leave are recognised when they accrue to employees. Accrual is made for the estimated liability for annual leave as a result of services rendered by employees up to the end of reporting period.

#### (r) Share-based payments

Where share options are awarded to employees and others providing similar services, the fair value of the services received is measured by reference to the fair value of the options at the date of grant. Such fair value is recognised in profit or loss over the vesting period with a corresponding increase in the share option reserve within equity. Non-market vesting conditions are taken into account by adjusting the number of equity instruments expected to vest at the end of each reporting period so that, ultimately, the cumulative amount recognised over the vesting period is based on the number of options that eventually vest. Market vesting conditions are factored into the fair value of the options granted. As long as all non-market vesting conditions are satisfied, a charge is made irrespective of whether the market vesting conditions are satisfied. The cumulative expense is not adjusted for failure to achieve a market vesting condition.

Where the terms and conditions of options are modified before they vest, the increase in the fair value of the options, measured immediately before and after the modification, is also recognised in profit or loss over the remaining vesting period.

The Group also operates a phantom share option scheme which is determined to be a cash-settled share-based payment transaction with employees. An option pricing model is used to measure the Group's liability at grant date and subsequently at the end of each reporting period, taking into account the terms and conditions on which the bonus is awarded and the extent to which employees have rendered service. Movements in the liability (other than cash payments) are recognised in profit or loss.

#### (s) Capitalisation of borrowing costs

Borrowing costs attributable directly to the acquisition, construction or production of qualifying assets which require a substantial period of time to be ready for their intended use or sale, are capitalised as part of the cost of those assets. Income earned on temporary investments of specific borrowings pending their expenditure on those assets is deducted from borrowing costs capitalised. All other borrowing costs are recognised in profit or loss in the period in which they are incurred.

## 4. SIGNIFICANT ACCOUNTING POLICIES (CONT'D)

#### (t) Provisions and contingent liabilities

Provisions are recognised for liabilities of uncertain timing or amount when the Group has a legal or constructive obligation arising as a result of a past event, which will probably result in an outflow of economic benefits that can be reasonably estimated.

Where it is not probable that an outflow of economic benefits will be required, or the amount cannot be estimated reliably, the obligation is disclosed as a contingent liability, unless the probability of outflow of economic benefits is remote. Possible obligations, the existence of which will only be confirmed by the occurrence or non-occurrence of one or more future events, are also disclosed as contingent liabilities unless the probability of outflow of economic benefits is remote.

#### (u) Government grants

Government grants are recognised when there is reasonable assurance that they will be received and that the Group will comply with the conditions attaching to them. Grants that compensate the Group for expenses incurred are recognised as revenue in profit or loss on a systematic basis in the same periods in which the expenses are incurred. Grants that compensate the Group for the cost of an asset are deducted from the carrying amount of the asset and consequently are effectively recognised in profit or loss over the useful life of the asset by way of reduced depreciation.

#### (v) Related parties

- (a) A person or a close member of that person's family is related to the Group if that person:
  - (i) has control or joint control over the Group;
  - (ii) has significant influence over the Group; or
  - (iii) is a member of key management personnel of the Group or the Company's parent.
- (b) An entity is related to the Group if any of the following conditions apply:
  - (i) The entity and the Group are members of the same group (which means that each parent, subsidiary and fellow subsidiary is related to the others).
  - (ii) One entity is an associate or joint venture of the other entity (or an associate or joint venture of a member of a group of which the other entity is a member).
  - (iii) Both entities are joint ventures of the same third party.
  - (iv) One entity is a joint venture of a third entity and the other entity is an associate of the third entity.
  - (v) The entity is a post-employment benefit plan for the benefit of the employees of the Group or an entity related to the Group.
  - (vi) The entity is controlled or jointly controlled by a person identified in (a).
  - (vii) A person identified in (a)(i) has significant influence over the entity or is a member of key management personnel of the entity (or of a parent of the entity).

## 4. SIGNIFICANT ACCOUNTING POLICIES (CONT'D)

#### (v) Related parties (cont'd)

(viii) The entity, or any member of a group of which it is a part, provides key management personnel services to the Group or to the Company's parent.

Close members of the family of a person are those family members who may be expected to influence, or be influenced by, that person in their dealings with the entity and include:

- (i) that person's children and spouse or domestic partner;
- (ii) children of that person's spouse or domestic partner; and
- (iii) dependents of that person or that person's spouse or domestic partner.

### 5. SIGNIFICANT ACCOUNTING JUDGMENTS AND ESTIMATES

In the application of the Group's accounting policies, the Directors are required to make judgements, estimates and assumptions about the carrying amounts of assets and liabilities that are not readily apparent from other sources. The estimates and associated assumptions are based on historical experience and other factors that are considered to be relevant. Actual results differ from these estimates.

The estimates and underlying assumptions are reviewed on an ongoing basis. Revisions to accounting estimates are recognised in the period in which the estimate is reversed if the revision affects only that period, or in the period of the revision and future periods if the revision affects both current and future periods.

### (a) Useful lives of property, plant and equipment

The Group's management determines the estimated useful lives for the property, plant and equipment of the Group. The estimate is based on the historical experience of the actual useful lives of the relevant assets of similar nature and functions. The estimated useful lives could be different as a result of technical innovations which would affect the related amortisation and depreciation charges included in the consolidated statement of comprehensive income.

#### (b) Estimate of income and deferred tax provisions

Significant judgement is required in determining the amount of provision for taxation and the timing of payment of the related taxation. Where the final tax outcome is different from the amounts that were initially recorded, such differences would impact the income and deferred tax provisions in the period in which such determination were made.

#### (c) Provision for impairment of trade receivables

The policy for the provision for impairment of trade receivables of the Group is based on the evaluation of collectability and ageing analysis of accounts and on management's judgment. A considerable amount of judgment is required in assessing the ultimate realisation of these receivables, including the current creditworthiness and the past collection history of each customer. If the financial conditions of customers of the Group were to deteriorate, resulting in an impairment of their ability to make payments, additional provision for impairment may be required. Due to greater financial uncertainty triggered by the COVID-19 pandemic, the Group has increased the expected loss rates in the current year as there is higher risk that a prolonged pandemic could led to increased credit default rates. Further information on the impairment assessment on financial and contract assets are set out in note 44(c) to the consolidated financial statements.

# 5. SIGNIFICANT ACCOUNTING JUDGMENTS AND ESTIMATES (CONT'D)

#### (d) Measurement of distressed debt assets at amortised cost

Distressed debt assets at amortised cost are recognised at fair value (generally the consideration paid) and subsequently measured at amortised cost using the effective interest rate method. The interest rate method is applied at the level of individual distressed debt by using an actuarially determined three-year cash collections forecast to determine an effective interest rate or implicit cash flow. This effective interest rate is used over the collection life cycle to apportion cash collections between the principal and interest components.

As a minimum, cash collections over the three-year collection life cycle are actuarially reforecasted each accounting period and any consequent adjustment to the carrying value is recognised in profit or loss on a net basis across all distressed debt assets tranches.

The appropriateness of the carrying value of distressed debt assets at amortised cost is assessed by management and Directors by reviewing realised cash collections against ongoing forecasts and assessing cash flow generation more broadly.

#### (e) Fair value measurement

A number of assets and liability included in the Group's financial statements require measurement at, and/or disclosure of, fair value.

The fair value measurement of the Group's non-financial assets and financial liabilities utilises market observable inputs and data as far as possible. Inputs used in determining fair value measurements are categorised into different levels based on how observable the inputs used in the valuation technique utilised are (the "fair value hierarchy"):

- Level 1: Quoted prices in active markets for identical items (unadjusted);
- Level 2: Observable direct or indirect inputs other than Level 1 inputs;
- Level 3: Unobservable inputs (i.e. not derived from market data).

The classification of an item into the above levels is based on the lowest level of the inputs used that has a significant effect on the fair value measurement of the item. Transfers of items between levels are recognised in the period they occur.

The Group measures a number of items at fair value:

- Hotel buildings (note 16);
- Investment properties (note 18); and
- Derivative financial instruments (note 32).

More detailed information in relation to the fair value measurement of the items above are set out in note 43(c) to the consolidated financial statements.

The valuation of hotel buildings has factored the potential impact of the COVID-19 pandemic by modifying the previous year's assumptions, by lowering the expected occupancy rate, room rate and expected growth rate in 2021, whilst the discount rate has been increased, reflecting the uncertainty and risk of defaults and non-payment of receivables caused by the COVID-19 pandemic.

# 5. SIGNIFICANT ACCOUNTING JUDGMENTS AND ESTIMATES (CONT'D)

#### (f) Impairment of interest in an associate

The Group determines whether interest an associate is impaired by regularly review whether there are any indicators of impairment of the investments by reference to the requirements under IAS 28 (2011) "Investments in Associates and Joint Ventures" and IAS 36 "Impairment of Assets".

For investments where impairment indicators exist, management estimated the recoverable amounts of the investments, being higher of fair value less costs of disposal and value in use. The value in use of the underlying businesses is determined based on the discounted cash flow projections. Significant judgements are required to determine the key assumptions used in the discounted cash flow models, such as revenue growth, unit price and discount rates. Independent external valuers were also involved in the fair value and value in use assessments, where appropriate.

#### (g) Impairment of non-financial assets

The Group assesses whether there are any indicators of impairment for all non-financial assets at each reporting date. Non-financial assets are tested for impairment when there are indicators that the carrying amounts may not be recoverable. When value in use calculations are undertaken, management estimates the expected future cash flows from the asset or cash-generating unit and determines a suitable discount rate in order to calculate the present value of those cash flows. Further, the cash flows projections, growth rate and discount rate are subject to greater uncertainties in the current year due to uncertainty on how the COVID-19 pandemic may progress and evolve and volatility in financial markets, including potential disruptions in the Group's hotel operations in Singapore and Japan.

#### (h) Going concern and liquidity

The assessment of the going concern assumptions involves making judgements by the Directors of Group, at a particular point of time, about the future outcome of events or conditions which are inherently uncertain. The Directors of Group consider that Group has ability to continue as a going concern and the major conditions that may cast doubt about the going concern assumptions are set out in note 3(c) above.

#### 6. OPERATING SEGMENT INFORMATION

Management determines its operating segments based on the reports reviewed by the chief operating decision-maker that are used to make strategic decisions. The chief operating decision-maker considers the business primarily on the basis of the geographical locations. The Group is currently organised into four reportable segments. The following summary describes the operations in each of the Group's reportable and operating segments:

- Operation of hotel business in Singapore, Indonesia and Japan
- Distressed debt asset management in PRC

#### (a) Reportable segments

Management assesses the performance of the operating segments based on the measure of segment results which represents the net of revenues, incomes and gains, costs and expenditures directly attributable to each operating segment. Central corporate income, other gains and losses, administrative cost and finance cost and share of results of an associate are not allocated to the operating segments as they are not included in the measure of the segment results that are used by the chief operating decision-maker for assessment of segment performance.

## 6. OPERATING SEGMENT INFORMATION (CONT'D)

## (a) Reportable segments (cont'd)

The following is an analysis of the Group's revenue and results by reportable segments for the year:

#### Segment revenue and results

	Operati	ion of hotel bu	siness	Distressed debt asset management	
	Singapore	Indonesia	Japan	The PRC	Total
F	HK\$	HK\$	HK\$	HK\$	HK\$
For the year ended 31 December 2020					
External revenue	43,851,953	-	13,763,471	-	57,615,424
Loss from distressed debt assets at amortised cost	-	_	-	(14,581,039)	(14,581,039)
Segment profit/(loss)	7,637,943	(934,337)	(8,526,737)	(17,669,820)	(19,492,951)
Corporate income, gains or losses  – Others					166,842
Central administrative cost and finance cost					(14,944,663)
Gain on disposal of interest in an associate					10,909,956
Penalty on default repayment of convertible bonds					(7,583,400)
Share of results of an associate					(13,730,964)
Loss before income tax expense					(44,675,180)

## 6. OPERATING SEGMENT INFORMATION (CONT'D)

#### (a) Reportable segments (cont'd)

Segment revenue and results (cont'd)

	Operat	ion of hotel bus	siness	Distressed debt asset management	
	Singapore HK\$	Indonesia HK\$	Japan HK\$	The PRC HK\$	Total HK\$ (Restated) (Note 47)
For the year ended 31 December 2019					
External revenue Loss from distressed debt assets at	52,072,444	-	3,162,988	-	55,235,432
amortised cost	_	_		(17,509,423)	(17,509,423)
Segment profit/(loss)	1,378,132	730,288	(12,055,155)	(33,130,489)	(43,077,224)
Corporate income - Others					37,598
Central administrative cost and finance cost					(8,506,915)
Impairment loss on interest in an associate					(8,723,003)
Share of results of an associate					(4,401,554)
Loss before income tax expense					(64,671,098)

Segment results represents the profit/(loss) earned/(charged) by each segment without allocation of corporate income, corporate finance cost, share of results of an associate, impairment loss on interest in an associate, gain on disposal of interest in an associate, penalty on default repayment of convertible bonds and central administrative cost. Central administrative cost mainly included legal and professional fees and corporate staff costs. This is the information reported to the chief operating decision-maker for the purpose of resource allocation and performance assessment.

#### Segment assets

All assets are allocated to reportable segments other than interest in an associate, a deposit for acquisition of land in Malaysia, corporate's other receivable, deposits and prepayments, corporate's property, plant and equipment, corporate's right-of-use assets, receivable from disposal of interest in an associate and cash and cash equivalents.

## 6. OPERATING SEGMENT INFORMATION (CONT'D)

## (a) Reportable segments (cont'd)

Segment assets (cont'd)

	2020 HK\$	2019 HK\$ (Restated) (Note 47)
Operation of hotel business		
Singapore	220,450,875	248,087,711
Indonesia	384,284,613	386,811,539
Japan	104,856,876	104,484,302
Distressed debt asset management		
The PRC	65,799,679	79,282,758
Total segment assets	775,392,043	818,666,310
Unallocated	53,684,432	73,261,000
Consolidated assets	829,076,475	891,927,310

## 6. OPERATING SEGMENT INFORMATION (CONT'D)

## (a) Reportable segments (cont'd)

#### Segment liabilities

All liabilities are allocated to reportable segments other than accruals of corporate expenses, amount due to a director, corporate's lease liabilities and convertible bonds.

	2020 HK\$	2019 HK\$
Operation of hotel business	·	
Singapore	323,741,504	331,996,125
Indonesia	76,338,522	77,628,776
Japan	6,110,366	5,287,070
Distressed debt asset management		
The PRC	2,138,543	1,045,401
Total segment liabilities	408,328,935	415,957,372
Unallocated	78,111,690	84,998,401
Consolidated liabilities	486,440,625	500,955,773

#### Other segment information

Amounts included in the measure of segment loss or segment assets:

				Distressed debt asset		
	Operat	ion of hotel bu	siness	management	_	
	Singapore HK\$	Indonesia HK\$	Japan HK\$	The PRC HK\$	Unallocated HK\$	Total HK\$
For the year ended 31 December 2020						
Additions to property, plant and equipment	49,753	-	1,169,995	-	-	1,219,748
Additions to right-of-use assets	1,248,107	-	-	-	-	1,248,107
Depreciation of property, plant and equipment	9,468,440	26,600	4,553,062	13,059	54,220	14,115,381
Amortisation of right-of-use assets	1,584,551	105,464	-	-	1,050,083	2,740,098
Gain on disposal of right-of-use assets	50,750	-	-	-	-	50,750
Written off of property, plant and equipment	-	-	65,941	-	-	65,941
Gain on changes in fair value of investment properties	-	1,250,511	-	-	-	1,250,511
Interest income	-	1,334	21	-	197	1,552
Interest expenses	12,620,440	_	1,136	_	4,389,848	17,011,424

## 6. OPERATING SEGMENT INFORMATION (CONT'D)

## (a) Reportable segments (cont'd)

Other segment information (cont'd)

Amounts included in the measure of segment profit or segment assets:

	Opera	tion of hotel bus	siness	Distressed debt asset management		
	Singapore HK\$	Indonesia HK\$	Japan HK\$	The PRC	Unallocated HK\$	Total HK\$
For the year ended 31 December 2019						
Additions to property, plant and equipment	85,990	12,930,774	20,116,027	-	18,398	33,151,189
Additions to right-of-use assets	-	-	-	-	2,187,673	2,187,673
Depreciation of property, plant and equipment	(10,279,666)	-	(1,484,848)	(14,543)	(102,879)	(11,881,936)
Amortisation of right-of-use assets	(1,677,647)	(109,840)	-	-	(700,057)	(2,487,544)
Written off of property, plant and equipment	-	(5,251,415)	-	-	-	(5,251,415)
Gain on disposal of property, plant and equipment	121,131	-	-	-	-	121,131
Addition of deposit for acquisition of land	-	-	-	-	229,593	229,593
Gain on changes in fair value of investment properties	-	7,180,393	-	-	-	7,180,393
Addition of repossessed assets	-	-	-	10,192,222	-	10,192,222
Interest income	-	1,806	60	-	244	2,110
Interest expenses	(11,408,526)	-	-	_	(103,838)	(11,512,364)

## 6. OPERATING SEGMENT INFORMATION (CONT'D)

## (b) Geographical information

The Group's revenue is derived from activities located in Singapore, Japan and the PRC. The following table provides an analysis of the Group's non-current assets.

	Non-current assets As at 31 December		
	2020	2019	
	HK\$	HK\$	
		(Restated)	
		(Note 47)	
Operation of hotel business			
Singapore	213,788,400	242,696,553	
Indonesia	384,284,613	386,317,132	
Japan	102,101,155	101,819,876	
Distressed debt asset management			
The PRC	11,816	796,432	
Unallocated	2,121,759	34,495,265	
	702,307,743	766,125,258	

## **6. OPERATING SEGMENT INFORMATION (CONT'D)**

#### (c) Disaggregation of revenue

			Distressed of	lebt asset
	Hotel bu	siness	manage	ment
	2020	2019	2020	2019
	HK\$	HK\$	HK\$	HK\$
Primary geographical markets				
Singapore	43,851,953	52,072,444	_	_
Japan	13,763,471	3,162,988	-	_
PRC		_	(14,581,039)	(17,509,423)
Total	57,615,424	55,235,432	(14,581,039)	(17,509,423)
Major services and timing of revenue recognition  At a point of time				
Sales of food and beverage	13,546,843	6,784,405	-	-
Others	598,768	52,917	-	-
Transferred over time				
Hotel room services	39,691,023	41,438,815	-	_
Others	872,622	1,184,234	-	-
Rental income from hotel properties (note) Loss from distressed debt assets at	2,906,168	5,775,061	-	-
amortised cost (note)	_	_	(14,581,039)	(17,509,423)
	57,615,424	55,235,432	(14,581,039)	(17,509,423)

Note: Rental income from hotel properties and loss from distressed debt assets at amortised cost are not within the scope of IFRS 15. Accordingly, income from these businesses is shown separately from the disaggregation of revenue from contracts with customers recognised at a point in time or transferred over time.

#### (d) Information about major customers

The hotel buildings located in Singapore has been used as quarantine accommodation for local residents since the second quarter of 2020. The use of these hotel buildings as quarantine accommodation is subject to periodic renewal of the relevant contracts with the Singapore government. For the year ended 31 December 2020, the revenue of HK\$23,705,116 is recognised from the contracts signed with Singapore government for using as quarantine accommodation.

# 7. REVENUE & LOSS FROM DISTRESSED DEBT ASSETS AT AMORTISED COST

An analysis of the Group's revenue mainly represents the aggregate amount of income from hotel operations and distressed debt assets. An analysis is as follows:

	Year ended 31 December		
	2020	2019	
	HK\$	HK\$	
Hotel room	39,691,023	41,438,815	
Food and beverage	13,546,843	6,784,405	
Rental income from hotel properties	2,906,168	5,775,061	
Others (note a)	1,471,390	1,237,151	
	57,615,424	55,235,432	
	Year ended 31	December	
	2020	2019	
	HK\$	HK\$	
Interest income from distressed debt assets at amortised cost	10,631,769	22,638,016	
Less: modification loss (note b)	(25,212,808)	(40,147,439	
	(14,581,039)	(17,509,423	

#### Notes:

- a. The amount mainly represents laundry and car park services from hotel operations.
- b. The amount arising from adjusting the gross amount of distressed debt assets to reflect the renegotiated or modified estimated cash flow.

#### 8. OTHER INCOME

Other income is analysed as follows:

	Year ended 31 December		
	2020	2019	
	HK\$	HK\$	
Insurance compensation income	94,259	_	
Government subsidies and grants (note)	5,121,000	94,642	
Interest income from bank deposits	1,552	2,110	
Others	1,191,593	1,335,128	
	6,408,404	1,431,880	

Note: The government grants represent Special Employment Credit, Wage Credit Scheme and Government-Paid-Childcare leave received from Singapore Government and Inland Revenue Authority of Singapore and COVID-19-related subsidies paid by Hong Kong government and Japan government during the year. There are no unfulfilled conditions or contingencies attached to these grants.

## 9. OTHER GAINS AND (LOSSES)

	Year ended 31 December		
	2020	2019	
	HK\$	HK\$	
		(Restated)	
		(Note 47)	
Gain on disposal of property, plant and equipment	-	121,131	
Gain on disposal of right-of-use assets	50,750	_	
Gain on disposal of interest in an associate (note 19)	10,909,956	_	
Modification gain on bank borrowings	6,155,897	_	
Penalty on default repayment of convertible bonds (note 33)	(7,583,400)	_	
Impairment loss on interest in an associate	_	(8,723,003)	
Loss allowance for ECLs of distressed debt assets	(1,886,506)	(11,000,000)	
Write off of property, plant and equipment	(65,941)	(5,251,415)	
	7,580,756	(24,853,287)	

### 10. FINANCE COSTS

	Year ended 31 December		
	2020 HK\$	2019 HK\$	
Bank overdraft interest	100,794	2,848	
Interest on bank and other borrowings (note a)	7,899,239	10,510,455	
Interest expenses on lease liabilities	98,565	127,750	
Interest on convertible bonds (note 33)	3,648,065	2,659,548	
Penalty interest on convertible bonds	657,228		
Total interest expense on financial liabilities not at fair value			
through profit or loss	12,403,891	13,300,601	
Less: amount capitalised (note b)		(2,940,703)	
	12,403,891	10,359,898	
Interest rate swap: cash flow hedges	4,607,533	1,152,466	
	17,011,424	11,512,364	

#### Notes:

- a. This analysis shows the finance costs of bank and other borrowings, including term loans which contain scheduled repayment date and repayment on demand clause.
- b. During the year ended 31 December 2020, the construction in progress was substantially suspended and no borrowing costs were capitalised. Borrowing costs capitalised during the year ended 31 December 2019 arose on the general borrowing pool and are calculated by applying a capitalisation rate of 3.84% to expenditure on qualifying assets.

## 11. LOSS BEFORE INCOME TAX EXPENSE

The Group's loss before income tax expense is arrived at after charging:

	Year ended 31 December		
	2020	2019	
	HK\$	HK\$	
Staff costs (excluding directors' remuneration (note 12(a)))			
Wages and salaries	20,688,858	17,803,420	
Short-term non-monetary benefits	1,354,699	2,017,125	
Contributions to defined contribution plans	2,295,501	1,763,038	
	24,339,058	21,583,583	
Depreciation of property, plant and equipment			
(included in administrative expenses)  – Owned (note 16)	14,115,381	11,881,936	
- Right-of-use assets (note 17)	2,740,098	2,487,544	
	16,855,479	14,369,480	
Auditor's remuneration	1,300,000	1,100,000	
Bad debt written off	64,083	25,695	
Legal and professional fees	4,748,357	4,039,197	
Minimum lease payments under operating leases			
- Short-term lease expenses	114,929	578,760	
Property taxes	1,023,359	2,435,742	

# 12. DIRECTORS' REMUNERATION AND FIVE HIGHEST PAID INDIVIDUALS

#### (a) Directors' remuneration

					Ye	ar ended 31	December 20	20			
					Thng Bock		Lai				
		Ngan	Siew	Ngan	Cheng	Chan	Yang Chau,	Lin	Zhang	Zhao	
		lek	Pek Tho	lek Peng	John	So Kuen	Eugene	Jianguo	Shuo	Guoming	Total
		HK\$	HK\$	HK\$	HK\$	HK\$	HK\$	HK\$	HK\$	HK\$	HK\$
				(Note a)				(Note b)	(Note c)	(Note d)	
Fees		-	600,000	-	180,000	180,000	180,000	-	-	-	1,140,000
Salaries, allowances and	benefits										
in kind		-	-	-	-	-	-	-	-	-	-
Contributions to defined											
contribution plans							-		-		
Total			600,000	_	180,000	180,000	180,000		_		1,140,000
					Year end	led 31 Decer	mber 2019				
					Thng Bock		Lai				
	Ngan	Siew	Chen	Ngan	Cheng	Chan	Yang Chau,	Luo	Zhang	Zhao	
	lek	Pek Tho	Changzheng	lek Peng	John	So Kuen	Eugene	Guorong	Shuo	Guoming	Total
	HK\$	HK\$	HK\$	HK\$	HK\$	HK\$	HK\$	HK\$	HK\$	HK\$	HK\$
			(Note e)					(Note f)	(Note c)	(Note d)	
Fees	-	150,000	-	-	180,000	180,000	180,000	-	-	-	690,000
Salaries, allowances and											
benefits in kind	680,504	-	981,032	-	-	-	-	-	-	-	1,661,536
Contributions to defined											
contribution plans		-	41,015	-	-	-	_	_	-	-	41,015
Total	680,504	150,000	1,022,047	_	180,000	180.000	180.000	_	_	_	2,392,551

#### Notes:

- a. Ms. Ngan lek Peng resigned on 3 April 2020.
- b. Mr. Lin Jianguo was appointed on 3 April 2020.
- c. Mr. Zhang Shuo was appointed on 8 January 2019.
- d. Mr. Zhao Guoming was appointed on 15 November 2019.
- e. Mr. Chen Changzheng resigned on 30 July 2019.
- f. Mr. Luo Guorong was appointed on 8 January 2019 and resigned on 15 November 2019.

Salaries, allowance and benefits in kind paid to or for the executive directors are generally emoluments paid or payable in respect of those persons' other services in connection with the management of the affairs of the Company and its subsidiaries.

# 12. DIRECTORS' REMUNERATION AND FIVE HIGHEST PAID INDIVIDUALS (CONT'D)

#### (b) Five highest paid employees

The five highest paid individuals whose emoluments were the highest in the Group for the year ended 31 December 2020 included 1 director (2019: 2 directors) and their emoluments are reflected in note 12(a). The emoluments of the remaining 4 highest paid individuals (2019: 3) for the year ended 31 December 2020 are as follows:

	Year ended 31 I	Year ended 31 December		
	2020	2019		
	HK\$	HK\$		
Salaries, allowances and benefits in kind	4,024,617	3,014,000		
Contributions to defined contribution plans	266,429	140,163		
	4,291,046	3,154,163		

The number of non-directors, highest paid employees whose remuneration fell within the bands is as follows:

	Year ended 31 Dece	Year ended 31 December		
	2020	2019		
Nil to HK\$1,000,000	2	1		
HK\$1,000,001 to HK\$1,500,000	2	2		

During the year ended 31 December 2020, no remuneration was paid by the Group to the directors or any of the five highest paid employees of the Group as an inducement to join or upon joining the Group or as compensation for loss of office (2019: Nil). None of the directors, nor the five highest paid employees has waived or agreed to waive any emoluments during the year (2019: Nil).

The remuneration paid or payable to members of senior management was within the following bands:

	Year ended 31	Year ended 31 December		
	2020	2019		
Nil to HK\$1,000,000	2	1		
HK\$1,000,001 to HK\$1,500,000	2	2		

#### 13. INCOME TAX EXPENSE

No provision for Hong Kong profits tax has been made as the Group did not generate any assessable profits arising in Hong Kong during the year (2019: Nil).

Singapore corporate income tax has been provided on the estimated assessable profit arising in Singapore at the rate of 17% (2019: 17%).

The subsidiaries in Indonesia are subject to 25% on their assessable profit as determined in accordance with the relevant Indonesia income tax rules and regulations (2019: 25%).

The PRC Enterprise Income Tax is calculated at 25% on the estimated assessable profits of a subsidiary operating in the PRC. (2019: 25%)

Subsidiary operating in Japan is subject to national corporate income tax, inhabitant tax, and enterprise tax (hereinafter collectively referred to as "Japan Profits Tax") in Japan, which, in aggregate, resulted in effective statutory income tax rates of approximately 33.59% for the year based on the existing legislation, interpretations and practices in respect thereof (2019: 33.59%). Japan profits tax has been provided on the estimated assessable profit arising in Japan. (2019: No provision for Japan profits tax has been provided as the Group has no estimate assessable profit arising in Japan.)

Taxes on profits assessable in elsewhere have been calculated at the prevailing tax rates, based on existing legislation, interpretations and practices in respect thereof.

The amount of taxation in the consolidated statement of comprehensive income represents:

	Year ended 31 December		
	2020 HK\$	2019 HK\$	
Current – Singapore Corporate Income Tax			
- Tax for the year	(2,903,826)	(3,270,185)	
- Over provision in respect of prior years	370,478	457,937	
	(2,533,348)	(2,812,248)	
Current – Japan Corporate Income Tax – Tax for the year	(5,158)	-	
Deferred tax  - Current year (note 31)	(1,089,190)	(137,424)	
Total income tax expense	(3,627,696)	(2,949,672)	

## 13. INCOME TAX EXPENSE (CONT'D)

#### PENDING FOR BDO TAX COMPUTATION

The income tax expense for the year can be reconciled to the loss before income tax expense per the consolidated statement of comprehensive income as follows:

	Year ended 31 December		
	2020	2019	
	HK\$	HK\$	
		(Restated)	
		(Note 47)	
Loss before income tax expense	44,675,180	(64,671,098)	
Tax at Singapore Corporate Income Tax rate of 17%	7,594,781	10,994,086	
Effect of different tax rate of subsidiaries operating in other			
jurisdictions	(852,989)	3,550,402	
Tax effect of expense not deductible for tax purpose	(1,535,654)	(5,857,940)	
Tax effect of income not taxable for tax purpose	3,390,381	26,797	
Tax effect of share of result of an associate	(2,265,609)	(726,256)	
Effect of tax exemptions	196,029	200,193	
Tax effect of deductible temporary differences not recognised	(1,861,656)	(2,058,089)	
Tax effect of tax loss not recognised	(8,663,457)	(9,536,802)	
Over provision in prior years	370,478	457,937	
Income tax expense	(3,627,696)	(2,949,672)	

At 31 December 2020, no unused tax loss can be carried forward indefinitely (2019: Nil).

### 14. LOSSES PER SHARE

The calculation of the basic and diluted losses per share attributable to the owners of the Company is based on the following data:

	2020	2019
	HK\$	HK\$
		(Restated)
		(Note 47)
Losses		
Losses for the purposes of basic losses per share	(48,207,538)	(67,533,912)
Interest expenses on convertible bonds	3,648,065	
Losses for the purposes of diluted losses per share	(44,559,473)	(67,533,912)
Number of shares		
Weighted average number of ordinary shares for the purposes of		
basic losses per share	3,490,000,000	3,490,000,000
Effect of dilutive potential ordinary shares on convertible bonds	N/A	N/A
Weighted average number of ordinary shares for the purposes of		
diluted losses per share	3,490,000,000	3,490,000,000

Ordinary shares are derived from 3,490,000,000 ordinary shares, being the number of shares in issue during the year ended 31 December 2020 (2019: 3,490,000,000 ordinary shares).

For the years ended 31 December 2020 and 2019, diluted losses are the same as basic losses per share as the impact of the potential dilutive ordinary shares outstanding has an anti-dilutive effect on the basic losses per share.

### 15. DIVIDEND

The Directors do not recommend payment of final dividend for the year ended 31 December 2020 (2019: Nil).

# 16. PROPERTY, PLANT AND EQUIPMENT

	Freehold lands HK\$	Hotel buildings HK\$	Leasehold improvements	Computer equipment HK\$	Furniture, fixtures and equipment HK\$	Motor vehicles HK\$	Construction in progress	<b>Total</b> HK\$
Cost	· .			· .		· .	· · ·	
At 1 January 2019	9,860,406	126,339,280	83,005,914	4,112,724	15,998,994	631,287	250,931,278	490,879,883
Additions	_	_	-	398,354	2,341,123	901,727	29,509,985	33,151,189
Transfer from Construction				,	,,,,,,,,,,,,,,,,,,,,,,,,,,,,,,,,,,,,,,,	,	.,,	,
in progress	_	35,874,028	51,428,834	_	_	_	(87,302,862)	_
Transfer from right-of-use		***************************************	0.1/.20/00.				(**  ** =  ** =	
assets	_	_	_	_	_	593,027	_	593,027
Disposal	_	_	_	_	_	(593,027)	_	(593,027)
Written off	_	_	_	_	_	(000,027)	(5,251,415)	(5,251,415)
Adjustment arising on							(0,201,710)	(0,201,710)
revaluation		281,186				_		281,186
Exchange realignment	6,715	883,454	476,655	28,558	111,042	5,228	6,852,555	8,364,207
	0,710	000,404	470,000	20,000	111,042	0,220	0,002,000	0,304,207
At 31 December 2019 and								
1 January 2020	9,867,121	163,377,948	134,911,403	4,539,636	18,451,159	1,538,242	194,739,541	527,425,050
Additions	-	29,276	1,125,100	26,158	39,214	_	-	1,219,748
Written off	-	-	-	-	(70,651)	_	-	(70,651)
Adjustment arising on								
revaluation	_	(25,283,260)	_	_	_	_	_	(25,283,260)
Exchange realignment	47,029	3,261,290	3,648,401	76,839	330,755	50,189	(1,649,687)	5,764,816
At 31 December 2020	9,914,150	141,385,254	139,684,904	4,642,633	18,750,477	1,588,431	193,089,854	509,055,703
Accumulated depreciation								
At 1 January 2019	-	-	33,418,327	3,463,807	12,528,888	278,062		49,689,084
						-1	_	-11
Depreciation charge for						.,	-	7,,
Depreciation charge for the year	-	2,828,338	7,097,488	319,458	1,401,009	235,643	-	11,881,936
	-	2,828,338	7,097,488	319,458	1,401,009		- -	
the year	- - -	2,828,338 - (2,846,910)	7,097,488 - -	319,458 - -	1,401,009 - -	235,643	- - -	11,881,936
the year Disposal	- - - -	-	7,097,488 - - 285,621	319,458 - - - 27,364	1,401,009 - - 100,459	235,643	- - - -	11,881,936 (82,275)
the year Disposal Write back on revaluation Exchange realignment	- - - -	(2,846,910)	-	-	- -	235,643 (82,275)	- - - -	11,881,936 (82,275) (2,846,910)
the year Disposal Write back on revaluation Exchange realignment  At 31 December 2019 and	- - - -	(2,846,910)	- - 285,621	27,364	- - 100,459	235,643 (82,275) – 2,352	- - - -	11,881,936 (82,275) (2,846,910) 434,368
the year Disposal Write back on revaluation Exchange realignment  At 31 December 2019 and 1 January 2020	- - - -	(2,846,910)	-	-	- -	235,643 (82,275)	- - - -	11,881,936 (82,275) (2,846,910)
the year Disposal Write back on revaluation Exchange realignment  At 31 December 2019 and 1 January 2020 Depreciation charge for	- - - -	- (2,846,910) 18,572	285,621 40,801,436	27,364 3,810,629	- 100,459 14,030,356	235,643 (82,275) - 2,352 433,782	- - - -	11,881,936 (82,275) (2,846,910) 434,368 59,076,203
the year Disposal Write back on revaluation Exchange realignment  At 31 December 2019 and 1 January 2020 Depreciation charge for the year	- - - -	(2,846,910)	- - 285,621	27,364	100,459 14,030,356 1,274,150	235,643 (82,275) – 2,352	- - - -	11,881,936 (82,275) (2,846,910) 434,368 59,076,203 14,115,381
the year Disposal Write back on revaluation Exchange realignment  At 31 December 2019 and 1 January 2020 Depreciation charge for the year Written off	- - - -	- (2,846,910) 18,572 - 3,220,350 -	285,621 40,801,436	27,364 3,810,629	- 100,459 14,030,356	235,643 (82,275) - 2,352 433,782	- - - - -	11,881,936 (82,275) (2,846,910) 434,368 59,076,203 14,115,381 (4,710)
the year Disposal Write back on revaluation Exchange realignment  At 31 December 2019 and 1 January 2020 Depreciation charge for the year Written off Write back on revaluation	- - - - -	- (2,846,910) 18,572 - 3,220,350 - (3,352,483)	285,621 40,801,436 9,001,545	27,364 3,810,629 284,662	14,030,356 1,274,150 (4,710)	235,643 (82,275) - 2,352 433,782 334,674 -	- - - - - -	11,881,936 (82,275) (2,846,910) 434,368 59,076,203 14,115,381 (4,710) (3,352,483)
the year Disposal Write back on revaluation Exchange realignment  At 31 December 2019 and 1 January 2020 Depreciation charge for the year Written off	- - - - - -	- (2,846,910) 18,572 - 3,220,350 -	285,621 40,801,436	27,364 3,810,629	100,459 14,030,356 1,274,150	235,643 (82,275) - 2,352 433,782	- - - - -	11,881,936 (82,275) (2,846,910) 434,368 59,076,203 14,115,381 (4,710)
the year Disposal Write back on revaluation Exchange realignment  At 31 December 2019 and 1 January 2020 Depreciation charge for the year Written off Write back on revaluation	- - - - - -	- (2,846,910) 18,572 - 3,220,350 - (3,352,483)	285,621 40,801,436 9,001,545	27,364 3,810,629 284,662	14,030,356 1,274,150 (4,710)	235,643 (82,275) - 2,352 433,782 334,674 -	- - - - - - -	11,881,936 (82,275) (2,846,910) 434,368 59,076,203 14,115,381 (4,710) (3,352,483)
the year Disposal Write back on revaluation Exchange realignment  At 31 December 2019 and 1 January 2020 Depreciation charge for the year Written off Write back on revaluation Exchange realignment  At 31 December 2020	- - - - - - -	- (2,846,910) 18,572 - 3,220,350 - (3,352,483)	285,621 40,801,436 9,001,545 - - 941,480	27,364 3,810,629 284,662 - - 64,595	14,030,356 14,74,150 (4,710) 246,005	235,643 (82,275) - 2,352 433,782 334,674 - - 21,084	- - - - - - -	11,881,936 (82,275) (2,846,910) 434,368 59,076,203 14,115,381 (4,710) (3,352,483) 1,405,297
the year Disposal Write back on revaluation Exchange realignment  At 31 December 2019 and 1 January 2020 Depreciation charge for the year Written off Write back on revaluation Exchange realignment	- - - - - - - - 9,867,121	- (2,846,910) 18,572 - 3,220,350 - (3,352,483)	285,621 40,801,436 9,001,545 - - 941,480	27,364 3,810,629 284,662 - - 64,595	14,030,356 14,74,150 (4,710) 246,005	235,643 (82,275) - 2,352 433,782 334,674 - - 21,084	- - - - - - - 194,739,541	11,881,936 (82,275) (2,846,910) 434,368 59,076,203 14,115,381 (4,710) (3,352,483) 1,405,297
the year Disposal Write back on revaluation Exchange realignment  At 31 December 2019 and 1 January 2020 Depreciation charge for the year Written off Write back on revaluation Exchange realignment  At 31 December 2020  Net book value	- - - - - - - 9,867,121	- (2,846,910) 18,572 - 3,220,350 - (3,352,483) 132,133	285,621 40,801,436 9,001,545 - 941,480 50,744,461	27,364 3,810,629 284,662 - 64,595 4,159,886	14,030,356 14,030,356 1,274,150 (4,710) - 246,005 15,545,801	235,643 (82,275) - 2,352 433,782 334,674 - 21,084		11,881,936 (82,275) (2,846,910) 434,368 59,076,203 14,115,381 (4,710) (3,352,483) 1,405,297 <b>71,239,688</b>

# 16. PROPERTY, PLANT AND EQUIPMENT (CONT'D)

As at 31 December 2020 and 31 December 2019, construction in progress includes all costs related to the construction of the resorts and amenities. The accumulated costs will be transferred to the appropriate property and equipment upon completion.

The Group's hotel buildings was valued on 31 December 2010 by AVISTA Valuation Advisory Limited ("AVISTA"), a qualified professional valuer not connected to the Group, who holds a recognised and relevant professional qualification and has recent experience in the location and category of property, plant and equipment being valued. AVISTA are of the view that the valuation techniques and estimates they have employed are reflective of the current market conditions and have taken into account the impact of COVID-19 based on information available as at 31 December 2020. The independent valuer has also highlighted that given the heightened uncertainty over the length and severity of COVID-19 outbreak in the respective countries in which the Group operates and the ongoing measures being adopted to address the outbreak, valuations may be subjected to more fluctuation subsequent to 31 December 2020 than during normal market conditions. The revaluation deficit of HK\$21,930,777 (2019: revaluation surplus of HK\$3,128,096) net of applicable deferred tax expense of HK\$3,830,929 was debited to hotel properties revaluation reserve in the amount of approximately HK\$18,099,848 (2019: deferred tax income of HK\$975,620 was credited to hotel properties revaluation reserve in the amount of approximately HK\$2,152,476). If the buildings had not been revalued, it would have been included in the consolidated financial statements at historical cost of HK\$80,396,176 (2019: HK\$85,565,700) as at 31 December 2020.

In estimating the fair value of the Group's hotel buildings, the highest and best use of the hotel buildings is their current use. The following table gives information about how the fair values of these hotel buildings are determined (in particular, the valuation techniques and key inputs used), as well as the fair value hierarchy into which the fair value measurements are categorised level 3 based on the degree to which the key inputs to the fair value measurements is observable.

Element	Fair value hierarchy	Valuation techniques and key inputs	Significant unobservable inputs	Relationship of unobservable inputs to fair value
Buildings	Level 3	Discounted cash flow method (note)  Key inputs:  - Room rate;	Room rate Occupancy rate Discount rate	The higher the occupancy rate and room rate, the higher the fair value
		<ul><li>Occupancy rate;</li><li>Discount rate; and</li><li>Annual growth</li></ul>		The higher the discount rate, the lower the fair value

Note: The estimated fair values of the hotel properties (including the land, hotel buildings, leasehold improvements, furniture, fixtures and equipment) were determined using the discount cash flow method with the key inputs described in the table above. The estimated fair values of the land were then determined using market comparison method and leasehold improvements and furniture, fixtures and equipment components using depreciated replacement cost method respectively, and such fair values were then deducted from the estimated fair value of the hotel properties to arrive at the estimated fair value of the Group's hotel buildings.

The Group's hotel buildings are located (i) in the Republic of Singapore under long term lease, and (ii) in Japan under freehold lands.

As at 31 December 2020, certain property, plant and equipment with net carrying amount of approximately HK\$140,861,089 (2019: HK\$168,878,221) were pledged to the bank for banking facilities granted to the Group (note 29).

# 16. PROPERTY, PLANT AND EQUIPMENT (CONT'D)

During the year ended 31 December 2020, the construction progress was slowed down due to the tight financial resources of the Group. Based on the assessment of the Group's financial resources availability, the Group made certain design changes in order to accommodate for a reduced budget of the overall construction cost. At 31 December 2020, management identified impairment indicator of certain property, plant and equipment and right-of-use assets (note 17) located in Bintan due to the delay progress of the construction. The Group assessed the recoverable amounts of these property, plant and equipment and right-of-used assets allocated to the Bintan cash-generating unit ("Bintan CGU").

The management relied on the valuation carried out by AVISTA to determine the recoverable amount of the Bintan CGU. The recoverable amount of Bintan CGU is determined based on the higher of fair value less cost to disposal and value in use calculation. The recoverable amount of the CGU related to the Bintan CGU has been determined based on value in use calculation. The calculation used cash flow projections based on the most recent financial forecast approved by the Directors covering the period from one to forty-three years which is assessed with reference to the useful life of the Bintan assets. AVISTA is of the view that the valuation techniques and estimates they have employed are reflective of the current market conditions and have taken into account the impact of COVID-19 based on information available as at 31 December 2020. AVISTA has also highlighted that given the heightened uncertainty over the length of COVID-19 outbreak in the respective countries in which the Group operates and the ongoing measures being adopted to address the outbreak, valuations may be subjected to more fluctuation subsequent to 31 December 2020 than during normal market conditions.

The key assumptions for the cash flow projections are those regarding the discount rates, remaining construction cost, annual projected revenue and growth rates. The Group estimates discount rate using pre-tax rate that reflect current market assessments of the time value of money and the risks specific to the Bintan CGU. The annual projected revenue over and growth rate over projection period are based on the trend of the historical performance of same industry and expectations of market development. The key assumption used for the cash flow projection of the Bintan CGU in 2020 is a discount rate of 9%.

### 17. RIGHT-OF-USE ASSETS

	Building HK\$ (Note a)	Motor vehicles HK\$	Prepaid lease payments HK\$ (Note b)	Total HK\$
At 1 January 2019 Addition Amortisation Transfer to property, plant and equipment Exchange realignment	2,187,673 (700,056) –	1,376,757 - (214,172) (593,027) 4,261	76,395,966 - (1,573,316) - 695,107	77,772,723 2,187,673 (2,487,544) (593,027) 699,368
At 31 December 2019 and 1 January 2020 Addition Amortisation Disposal Exchange realignment	1,487,617 - (1,050,083) - 	573,819 1,248,107 (151,513) (437,495) 35,944	75,517,757 - (1,538,502) - 849,376	77,579,193 1,248,107 (2,740,098) (437,495) 885,320
At 31 December 2020	437,534	1,268,862	74,828,631	76,535,027

#### Notes:

- a. The Group has obtained the right-to-use of properties as its office premise through tenancy agreement. The lease typically run for an initial period of 2 years. The lease does not include any option to renew the lease for an additional period after the end of the contract term.
- b. The Group holds several leasehold land in Singapore and Bintan Islands in Indonesia. The right-to-use of the leasehold lands in Singapore are subject to the expiry on 31 December 2066. The right-of-use of leasehold lands in Bintan Islands, Indonesia are subject to the expiry in June 2044 and the Group has the option to extend for another 20 years. The Group is the registered owner of these property interests, including the whole or part of undivided share in the underlying land. Lump sum payments were made upfront to acquire these property interests from their previous registered owners, and there are no ongoing payments to be made under the terms of the land lease, other than payments based on rateable values set by the relevant government authorities. These payments vary from time to time and are payable to the relevant government authorities.

# 18. INVESTMENT PROPERTIES

	2020	2019
	HK\$	HK\$
At the beginning of the year (level 3 recurring fair value)	185,777,959	172,166,917
Transferred from deposits for acquisition of lands	_	_
Change in fair value	1,250,511	7,180,393
Exchange realignment	(1,609,431)	6,430,649
At the end of the year (level 3 recurring fair value)	185,419,039	185,777,959

During the years ended 31 December 2020 and 2019, there was no direct operating expenses arising from investment properties. As at 31 December 2020 and 2019, the Group had no unprovided contractual obligations for future repairs and maintenance.

The fair value of the Group's investment properties as at 31 December 2020 and 2019 has been arrived at on the basis of a valuation carried out by AVISTA. They have relevant professional qualifications and recent experience in the location and category of the investment properties being valued.

The valuations of the vacant parcels of land are determined based on direct comparison approach. Change in fair value of investment properties is recognised in line item "Gain on changes in fair value of investment properties" on the face of the consolidated statements of comprehensive income.

In relation to direct comparison approach, the valuation is based on the market comparable approach that reflects recent transaction prices for similar properties. Prices of comparable properties in close proximity are adjusted for differences in key attributes regarding property location, size, time, accessibility, surrounding environment and other relevant factors.

Significant unobservable inputs	2020	2019
Direct comparison approach (Level 3):		
Market unit rate with adjustment for property location, size,	Range	Range
time, accessibility, surrounding environment and other		
relevant factors		
– per square meter	HK\$254 - HK\$397	HK\$245 - HK\$367

In estimating the fair value of the properties, the highest and best use of the properties is their current use. During the year ended 31 December 2020, there were no transfers amongst Level 1, Level 2 and Level 3 in the fair value hierarchy (2019: Nil). The Directors estimated that the effect on the fair value of investment properties in response to reasonably possible changes in key inputs would be insignificant for the year ended 31 December 2020 and 2019.

The investment properties comprising lands only are located in Bintan Islands, Indonesia which are held under medium-term lease and currently at undetermined future use.

### 19. INTEREST IN AN ASSOCIATE

In 2016, the Group has acquired 42.3% equity interest in Zhuhai Shi Kang Ming De Enterprise Management Service Limited ("Kang Ming De") at a consideration of RMB21,150,000 (equivalent to HK\$25,280,595). The subsidiaries of Kang Ming De are principally engaged in management of tourist scenic spots, hotel operation and provision of travel and travel related services.

Due to the travel restrictions implemented by government authority during the COVID-19 pandemic, Kang Ming De's staff were unable to attend the business premises to perform daily operation. They were unable to prepare the financial information of Kang Ming De for the year ended 31 December 2019. As a result, the financial information based on which the Group applied the equity method to account for its interest in Kang Ming De did not cover a full year ended 31 December 2019. Therefore, the Group's share of results, share of other comprehensive income of an associate for the year ended 31 December 2019 and its interest in an associate as at 31 December 2019 as stated in the audited consolidated financial statements of the Company for the year ended 31 December 2019 (the "2019 AFS") were not prepared in accordance with International Accounting Standard 28 "Investments in Associates and Joint Ventures".

During the year ended 31 December 2020, the management of the associate provided the unaudited financial information of the associate for the year ended 31 December 2019 to the Company. Based on the unaudited financial information of associate, the Group applied the equity method to account for its interest in an associate for the year ended 31 December 2019. Accordingly, prior year adjustments have been made and certain comparative amounts as at the year ended 31 December 2019 have been restated to reflect the recognition of the interest in an associate. Details of the prior year adjustments are set out in note 47 to the consolidated financial statements.

	At 31 December
	2019
	HK\$
	(Restated)
	(Note 47)
Share of net assets of an associate	36,038,146
Goodwill	3,970,062
Impairment loss recognised	(8,723,003)
	31,285,205
Amount due from an associate (note)	64,260

Note: Amount due from an associate is unsecured, interest-free and repayable on demand.

Given the unsatisfactory and deteriorating operating results of Kang Ming De, the Group has continued to record its share of losses for two years ended 31 December 2019. For the purpose of impairment testing on the interest in Kang Ming De, the recoverable amount has been determined by the value-in-use calculation based on cash flow forecast projections covering a five-year period at a discount rate of 18.4% which is carried out by AVISTA. As the carrying amount of interest in an associate exceeds its recoverable amount, impairment loss of HK\$8,723,003 was recognised on the Group's interest in an associate for the year ended 31 December 2019.

# 19. INTEREST IN AN ASSOCIATE (CONT'D)

As disclosed in the announcement of the Company dated 12 November 2020, the Group and an independent third party ("Purchaser") entered into an equity transfer agreement, pursuant to which the Group conditionally agreed to sell, and the Purchaser conditionally agreed to purchase 42.3% of the equity interests in Kang Ming De at the consideration of RMB25,000,000 (equivalent to HK\$29,267,000). On 4 December 2020, the disposal of interest in an associate is completed due to all the conditions precedent of the disposal of Kang Ming De were fulfilled. The Group no longer holds any ordinary shares in Kang Ming De and Kang Mind De ceased to be an associate of the Group. For the year ended 31 December 2020, the Group recorded a gain on disposal of an associate of HK\$10,909,956 was computed as follows:

	HK\$
Carrying amount of interest in an associate as at 1 January 2020 Share of result from an associate for the period upon disposal Exchange realignment	31,285,205 (13,730,964) 802,803
	18,357,044
Cash consideration Less: Interest in an associate as at 4 December 2020	29,267,000 18,357,044
Gain on disposal of an associate (note 9)	10,909,956

Details of the major group companies in the associate as at disposal date and 31 December 2019 are as follows:

	Percentage of ownership interest Place of held by the Group			Place of operation and	
Company names	incorporation	Direct %	Indirect %	principal activities	
Kang Ming De	The PRC	42.3	-	Investment holding and provision of hotel management services in the PRC	
Guangxi Detian Travel Development Group Limited	The PRC	-	40.02	Tourist scenic spots waterfall sightseeing and hospitality and catering services in the PRC	
Daxin Mingshi Travel Development Company Limited	The PRC	-	39.91	Tourist scenic spots bamboo raft adventure and hospitality and catering services in the PRC	
Nanning Mingshi Travel Consulting Limited	The PRC	-	40.02	Inactive in the PRC	
Daxin County Detian Travel Agency Limited	The PRC	-	40.02	Travel agency in the PRC	
Daxin Minsu Hotel Management Limited	The PRC	-	40.02	Hospitality services in the PRC	
Daxin Minshi Scenic Area Services Limited	The PRC	-	40.02	Inactive in the PRC	

# 19. INTEREST IN AN ASSOCIATE (CONT'D)

Summarised financial information in respect of the associate, adjusted for any differences in accounting policies, are disclosed below:

		At 31 December 2019
		HK\$
		(Restated)
		(Note 47)
Non-current assets		121,569,191
Current assets		37,892,053
Current liabilities		58,082,622
Non-current liabilities		12,368,433
Net assets		89,010,189
Non-controlling interests		3,813,627
Group's share of the net assets of an associate (excluding non	-controlling interests)	36,038,146
	For the	For the
	period from	year ended
	1 January 2020 to	31 December
	12 November 2020	2019 HK\$
	HK\$	(Restated)
		(Note 47)
Revenue	9,456,801	58,400,690
Loss for the year	(34,499,519)	(11,023,951)
Share of loss to non-controlling interests	(2,038,611)	(618,383)
Group's share of results of the associate for the year		
(excluding non-controlling interests)	(13,730,964)	(4,401,554)

### 20. PREPAYMENTS FOR CONSTRUCTION

As at 31 December 2020 and 31 December 2019, the prepayments for construction is related to advances made under the construction contract related to development in Bintan Islands, Indonesia.

# 21. DEPOSIT FOR ACQUISITION OF LAND

As at 31 December 2020 and 2019, the amount represented the refundable earnest money to an independence third entity, pursuant to the sale and purchase agreement for the acquisition of land located in Malaysia.

### 22. HOTEL INVENTORIES

Hotel inventories comprise food and beverage and other consumables.

### 23. REPOSSESSED ASSETS

During the year ended 31 December 2019, the Group obtained by taking possession of collaterals held as security. The nature and carrying value of these assets held as at 31 December 2020 is summarised as follows:

	At 31 December	
	2020	2019
	HK\$	HK\$
At the beginning of the year	10,192,222	_
Obtained from a distressed debtors (note 24)	_	10,344,006
Exchange realignment	631,419	(151,784)
At the end of the year	10,823,641	10,192,222

The estimated market value of the repossessed asset held by the Group as at 31 December 2020 was approximately RMB9.4 million (equivalent to approximately HK\$11.2 million) (2019: RMB9.6 million (equivalent to approximately HK\$10.7 million)). It comprises retail shops in respect of which the Group has acquired assess or control through court proceedings for release in full or in part of the obligations of a borrower (note 24). As at 31 December 2019, the management of the Group has committed themselves to a plan for disposal of the repossessed properties and expected to complete the disposal within one year.

### 24. DISTRESSED DEBT ASSETS AT AMORTISED COST

On 25 April 2017, a wholly-owned subsidiary of the Company, entered into a debt assignment agreement with Kang Ming De, an associate of the Group, pursuant to which Kang Ming De agreed to assign, and the wholly-owned subsidiary agreed to accept, the distressed debt assets and the enforcement right of the collaterals in connection with the non-performing debts, at the cash consideration of RMB108.9 million (equivalent to HK\$125,555,116). The transaction was completed on 29 September 2017.

	At 31 December
	<b>2020</b> 2019
	HK\$
Current	<b>54,695,537</b> 67,882,280
Non-current	
	<b>54,695,537</b> 67,882,280

For distressed debt assets at amortised cost, it represented the receivables from the obligors of non-performing loans. The borrowers are obliged to settle the amount according to the terms set out in relevant loan. These receivables at amortised cost are measured at amortised cost using the effective interest method in accordance with IFRS 9 "Financial Instruments". The effective interest rate is the rate that exactly discounts estimated future cash receipts over the expected life of the distressed debt assets.

When the original cash flows of the distressed debt assets are modified and the modification does not result in derecognition, the calculation of the modification gain or loss is the difference between the gross carrying amount of the asset before the modification and the recalculated gross carrying amount. The recalculated gross carrying amount is the present value of the estimated future cash payments or receipts through the expected life of the modified distressed debt assets discounted using the credit-adjusted effective interest rate before the modification. The movements during the year are as follows:

	2020 HK\$	2019 HK\$
	· ·	<u> </u>
At the beginning of the year	78,882,280	111,877,949
Add: interest income recognised during the year (note 7)	10,631,769	22,638,016
Less: net modification loss recognised during the year (note 7)	(25,212,808)	(40,147,439)
Less: cash receipts from debtors	-	(3,501,877)
Less: obtained repossessed assets (note 23)	-	(10,344,006)
Exchange realignment	4,068,181	(1,640,363)
Gross amount of distressed debt assets	68,369,422	78,882,280
Less: Loss allowance for ECLs (note 9)	(13,673,885)	(11,000,000)
At the end of the year	54,695,537	67,882,280

During the year ended 31 December 2020, the net of modification loss represented the actual recoverability of the distressed debt assets are lower than the expected at initial recognition.

Loss allowance for ECLs of HK\$13,673,885 (2019: HK\$11,000,000) is recognised as at 31 December 2020. Details of the loss allowance for ECLs are set out in note 44(a) to the consolidated financial statements.

# 25. TRADE AND OTHER RECEIVABLES

	At 31 December	
	2020	2019
	HK\$	HK\$
Trade receivables (note a)	6,338,904	4,224,434
Contract assets (note b)	21,858	433,264
Prepayments	1,522,806	4,200,600
Deposits	1,474,236	1,503,128
Other receivables	11,934,342	200,577
	21,292,146	10,562,003

#### (a) Trade receivables

Trade receivables, which generally have credit terms of 30 days, are recognised and carried at their original invoiced amounts less impairment which is made when collection of the full amounts is no longer probable. Bad debts are written off as incurred.

The Group seeks to maintain strict control over its outstanding receivables and overdue balances are reviewed regularly by senior management. In view of the aforementioned and the fact that the Group's trade receivables relate to a large number of diversified customers, there is no significant concentration of credit risk. The Group does not hold any collateral or other credit enhancements over its trade receivable balances. Trade receivables are non-interest bearing.

The aged analysis as at the end of reporting period, based on the invoice date, is as follows:

	At 31 December	
	2020	2019
	HK\$	HK\$
Current to 30 days	5,435,193	3,811,033
31 to 60 days	903,629	325,990
61 to 90 days	_	30,227
Over 90 days	82	57,184
	6,338,904	4,224,434

# 25. TRADE AND OTHER RECEIVABLES (CONT'D)

#### (b) Contract assets

The amount represents the uninvoiced revenue regarding the hotel room services.

	At 31 December	At 31 December	
	2020	2019	
	HK\$	HK\$	
Contract assets arising from:			
Hotel business	21,858	433,264	

The contract assets are expected to be recovered or settled within one months.

An impairment analysis is performed at each reporting date using a provision matrix to measure expected credit losses. The provision rates for the measurement of the expected credit losses of the contract assets are based on those of the trade receivables as the contract assets and the trade receivables are from the same customer bases. The provision rates of contract assets are based on days past due of trade receivables appropriately grouped by similar loss pattern. The calculation reflects the probability weighted outcome, the time value of money, and reasonable and supportable information that is available at the reporting date about past events, current conditions and forecast of future economic conditions. As at 31 December 2020 and 2019, the amount of ECLs for contract assets is not material, no provision is recorded. Further details on the Group's credit policy and credit risk arising from trade debtors and contract assets are set out in note 44(a) to the consolidated financial statements.

# 26. CASH AND CASH EQUIVALENTS

	At 31 De	At 31 December	
	2020	2019	
	HK\$	HK\$	
Cash at bank and on hand	39,521,013	36,685,154	

Cash at bank and on hand are mainly denominated in SG\$, IDR, Renminbi ("RMB"), Japanese Yen ("JPY") and HK\$.

Cash at bank earns interest at floating rates based on daily bank deposit rates. The bank balances are deposited with creditworthy banks with no recent history of default.

# 27. TRADE AND OTHER PAYABLES

	At 31 December	
	2020	2019
	HK\$	HK\$
Current liabilities		
Trade payables (note a)	1,559,674	1,291,087
Contract liabilities (note b)	770,274	2,520,420
Accruals and other payables	11,676,675	9,625,094
Construction payables	48,320,812	52,052,895
Interest payable of convertible bonds	659,536	_
	62,986,971	65,489,496
Non-current liabilities		
Construction payables (note c)	8,793,090	8,872,723

# (a) Trade payables

The Group normally obtains credit terms of up to 30 days from its suppliers. Trade payables are interest-free. The aged analysis of trade payables as at the end of reporting period, based on the invoice dates, is as follows:

	At 31 December	
	2020	2019
	HK\$	HK\$
Current to 30 days	1,331,259	1,104,400
31 to 60 days	161,912	_
Over 90 days	66,503	186,687
	1,559,674	1,291,087

# 27. TRADE AND OTHER PAYABLES (CONT'D)

### (b) Contract liabilities

The Group recognises contract liabilities when a customer pays consideration before the Group recognises the related revenue.

	At 31 December	
	2020	2019
	HK\$	HK\$
Contract liabilities arising from:		
Hotel business	770,274	2,520,420
Movements in contract liabilities		
	2020	2019
	HK\$	HK\$
At the beginning of the year	2,520,420	1,501,490
Decrease in contract liabilities as a result of recognising revenue during the year that was included in the contract		
liabilities at the beginning of the year	(2,520,420)	(1,501,490)
Increase in contract liabilities as a result of receipt in advance		
from hotel operating activities	770,274	2,520,420

#### (c) Construction payables

At the end of the year

The amount represents the retention payable for the construction in Bintan. It is payable one year after the date of completion.

770,274

2,520,420

# 28. AMOUNTS DUE TO A NON-CONTROLLING SHAREHOLDER OF SUBSIDIARIES AND A DIRECTOR

	At 31 December	
	2020	2019
	HK\$	HK\$
Amount due to a non-controlling shareholder of subsidiaries (note a)	8,680,300	8,758,913
Amount due to a director (note b)	30,850,065	59,609,880

#### Notes:

- a. Amount due to a non-controlling shareholder of subsidiaries is unsecured, interest-free and repayable on demand.
- b. Amount due to a director Mr. Ngan lek is unsecured, interest-free and repayable on demand. Mr. Ngan lek has shareholding in the Company with significant influence.

# 29. INTEREST-BEARING BANK AND OTHER BORROWINGS

	At 31 December	
	2020	2019
	HK\$	HK\$
Current		
Secured		
- bank borrowings due for repayment within one year (note)	189,959,531	189,469,650
- other borrowing due for repayment within one year	102,952	
	190,062,483	189,469,650
Non-current		
Secured		
– bank borrowings due for repayment after one year	108,182,519	111,597,814
- other borrowing due for repayment after one year	1,399,994	
	109,582,513	111,597,814
	100,002,010	111,007,014
	299,644,996	301,067,464

Note: During the year ended 31 December 2020, the banking facilities are revised. Revolving loans amounted to HK\$181,818,100 (2019: HK\$179,378,400) are subject to renewal for every 1, 3 or 6 months.

Bank borrowings bear interest ranging from 1.75% to 2% (2019: 1.75% to 2%) per annum above the bank's Singapore swap offer rate. The effective interest rate ranging from 0.67% to 3.42% (2019: from 3.84% to 3.99%). The Group has entered into an interest rate swap contract to hedge the interest rate risk of the floating rate interest-bearing bank borrowings (note 32).

The Group's banking facilities and its interest-bearing bank and other borrowings are secured by:

- the pledge of certain property, plant and equipment of the Group with net carrying amount of approximately HK\$140,861,089 as at 31 December 2020 (2019: HK\$168,878,221) (note 16);
- a fixed and floating charge on all of the assets and undertakings of a Company's subsidiary;
- corporate guarantees from the Company and the Company's subsidiary; and
- a charge over an operating bank account of a Company's subsidiary.

During the year ended 31 December 2020, a business loan is granted from Japan Finance Corporation, a public corporation wholly owned by the Japanese government. The other borrowing bears interest ranging from 0.46% to 1.36% (2019: Nil) per annum. Personal guarantee is provided from a director of the Company's subsidiary.

# 29. INTEREST-BEARING BANK AND OTHER BORROWINGS (CONT'D)

At 31 December 2020 and 2019, total current and non-current bank and other borrowings were scheduled to repay as follows:

	At 31 December	
	2020	2019
	HK\$	HK\$
On demand or within one year	190,062,483	189,469,650
More than one year, but not exceeding two years	8,362,590	10,091,250
More than two years, but not exceeding five years	101,219,923	101,506,564
	299,644,996	301,067,464

Note: The amounts due are based on the scheduled repayment dates in the loan agreements and ignore the effect of repayment on demand clause.

Certain of the banking facilities are subject to the fulfilment of covenants relating to the aggregate market value of the Group's properties, which are to be maintained not less than a specific ratio to the outstanding balances of interest-bearing bank borrowings at the end of the reporting period. If the Group breaches the covenants, the drawn down facilities shall become repayable on demand.

The Group regularly monitors its compliance with these covenants and does not consider it probable that the bank will exercise its discretion to demand repayment so long as the Group continues to meet these requirements. Further details of the Group's management of liquidity risk are set out in note 44(b) to the consolidated financial statements. The Directors became aware that the Group has technically breached the bank covenants of a bank as the Group has failed to fulfil certain financial criteria in which the calculation is based on the Group's financial information set out in these financial statements as at 31 December 2020. Up to the date of this report, the revolving loan facilities of HK\$181,818,100 has been renewed until March 2022.

#### 30. LEASE LIABILITIES

The following table shows the remaining contractual maturities of the Group's lease liabilities at the end of the current and at the date of transition to IFRS 16:

	Minimum lease payments HK\$	Interest HK\$	Present value
As at 31 December 2020			
Not later than one year	624,180	24,620	599,560
Later than one year and not later than two years	172,293	16,258	156,035
Later than two years and not later than five years	516,598	48,610	467,988
	1,313,071	89,488	1,223,583
As at 31 December 2019			
Not later than one year	1,297,686	98,473	1,199,213
Later than one year and not later than two years	687,691	21,303	666,388
	1,985,377	119,776	1,865,601

# 31. DEFERRED TAX ASSETS/(LIABILITIES)

Details of the deferred tax assets and liabilities recognised, and movements during the year are as follows:

	Hotel properties revaluation HK\$	Revaluation of investment properties HK\$	Unrealised (income)/ expense from distressed debt assets HK\$	<b>Total</b> HK\$
At 1 January 2019	(13,684,866)	(8,173,820)	(877,504)	(22,736,190)
Charge to profit or loss for the year (note 13)	_	(1,795,098)	1,657,674	(137,424)
Charge to other comprehensive income	(975,620)	-	_	(975,620)
Exchange realignment	(101,016)	(325,302)	(7,853)	(434,171)
At 31 December 2019 and 1 January 2020	(14,761,502)	(10,294,220)	772,317	(24,283,405)
Charge to profit or loss for the year (note 13)	-	(312,628)	(776,562)	(1,089,190)
Charge to other comprehensive income	3,830,929	-	-	3,830,929
Exchange realignment	(452,516)	77,907	4,245	(370,364)
At 31 December 2020	(11,383,089)	(10,528,941)	-	(21,912,030)

Reconciliation to the consolidated statement of financial position

	At 31 December	
	2020	2019
	HK\$	HK\$
Deferred tax assets		772,317
Deferred tax liabilities	(21,912,030)	(25,055,722)

As at 31 December 2020, no deferred tax asset has been recognised in respect of the unused tax losses of HK\$7,121,801 and HK\$8,447,696 due to the unpredictability of future profit streams of the PRC and Japan subsidiaries. The tax losses of the PRC subsidiary and Japan subsidiary will expire in five and ten years respectively.

### 32. DERIVATIVE FINANCIAL INSTRUMENTS

The derivative financial instruments represent an interest rate swap contract held by the Group, in which the contract period is 3 years with the maturity date on 15 September 2021.

The following table details the interest rate swaps outstanding as at the end of the reporting period:

	At 31 Dece	At 31 December	
	2020 HK\$	2019 HK\$	
Swap #1	4,311,676	4,394,641	
Less: Current portion	4,311,676	2,545,661	
Non-current portion		1,848,980	

At 31 December 2020, the notional amount of the outstanding interest rate swap contract was approximately HK\$298,142,050 (2019: HK\$301,067,464).

The interest rate swap contract is settled on a monthly basis. The interest rate swaps and the interest payments on the loan occur simultaneously. The floating rate on the interest rate swaps is the Singapore swap offer rate and the contracted fixed interest rate of the interest rate swaps is 2.1%. At 31 December 2020, the Group's effective interest of bank borrowings is fixed at 3.85% (2019: fixed at 3.85%). The Group will settle the difference between the fixed and floating interest rate on a net basis. The hedge ratio of the interest rate swap is 1:1 to hedged instrument.

	2020 HK\$	2019 HK\$
At the beginning of the year	4,394,641	3,921,917
Fair value loss on hedging	4,470,641	1,593,020
Settlement during the year (note 10)	(4,607,533)	(1,152,466)
Exchange realignment	53,927	32,170
At the end of the year	4,311,676	4,394,641

# 33. CONVERTIBLE BONDS

	At 31 December			
	202	20	201	9
	Equity			Equity
	Liability	conversion	Liability	conversion
	components	components	components	components
	HK\$	HK\$	HK\$	HK\$
2015 Convertible bonds (note a)	32,861,400	10,698,249	22,547,249	10,698,249
2020 Convertible bonds (note b)	11,461,760	14,342,489	_	
	44,323,160	25,040,738	22,547,249	10,698,249

#### (a) 2015 Convertible bonds

On 8 October 2015, the Group entered into a subscription agreement with CMI Hong Kong to issue the 5-year convertible bonds with an aggregate principal amount of HK\$25,278,000 (the "2015 Convertible Bonds"). The subscription was completed on 30 November 2015 and the Group issued the 2015 Convertible Bonds

The 2015 Convertible Bonds are denominated in Hong Kong dollars and are convertible at the option of the bondholder at any time after the date of issuance up to the date falling seven days prior to the maturity date of 30 November 2020 into new share of the Company at a price of HK\$0.33 per share, subject to anti-dilutive adjustments.

The 2015 Convertible Bonds contain liability and equity components. The fair value of the liability component of the 2015 Convertible Bonds at the issue date was valued by AVISTA determined based on the present value of the estimated future cash outflows discounted at the prevailing market rate. The effective interest rate of the liability component is approximately 13.37% per annum. The 2015 Convertible Bonds is bearing interest at fixed rate of 0.01% per annum and are payable annually in arrears. The equity component is included in the equity headed "convertible bonds reserve". At the date of maturity and 31 December 2019, none of the 2015 Convertible Bonds has been converted into ordinary shares of the Group.

At 31 December 2020, the Company is still negotiating the repayment schedule with the bondholder of 2015 convertible bonds with principal amount of HK\$25,278,000, which remained unexercised upon maturity on 30 November for further repayment arrangement. Pursuant to the relevant convertible bonds subscription agreement, the Group is required to pay the bondholder penalty of HK\$7,853,400 on default repayment of convertible bonds. The balances of HK\$32,861,400 is unsecured, bearing interest at 30% per annum and repayable on demand.

Pursuant to the relevant convertible bonds subscription agreement, if the 2015 Convertible Bonds is not redeemed on the maturity date, the conversion rights attached to the 2015 Convertible Bonds will revive and/or will continue to be exercisable up to, and until, the close of business on the date upon which the full amount of the moneys payable in respect of the 2015 Convertible Bonds have been duly received by the bondholder, notwithstanding that the full amount of moneys payable in respect of such 2015 Convertible Bonds shall have been received by the bondholders before such conversion date or that the conversion period may have expired before such relevant conversion date. Accordingly, 2015 Convertible Bonds is not derecognised even it is matured on 30 November 2020.

# 33. CONVERTIBLE BONDS (CONT'D)

### (a) 2015 Convertible bonds (cont'd)

The movements of the components of 2015 Convertible Bonds of during the year are set out below:

	Liability	Equity conversion	
	component	component	Total
	HK\$	HK\$	HK\$
At 1 January 2019	19,890,219	10,698,249	30,588,468
Effective interest expense for the year	2,659,548	-	2,659,548
Accrual of interest expense on 2015 Convertible Bonds	(2,518)		(2,518)
At 31 December 2019 and 1 January 2020	22,547,249	10,698,249	33,245,498
Effective interest expense for the year	2,733,059	_	2,733,059
Accrual of interest expense on 2015 Convertible Bonds	(2,308)	_	(2,308)
Penalty on default repayment of convertible bonds	7,583,400		7,583,400
At 31 December 2020	32,861,400	10,698,249	43,559,649

The interest expense of 2015 Convertible Bonds for the year ended 31 December 2020 is calculated using the effective interest method by applying an effective interest rate of approximately 13.37% to the liability component (2019: 13.37%).

### (b) 2020 Convertible bonds

On 21 June 2020, the Group entered into a subscription agreement with Mr. Ng Meng Chit to issue the 5-year convertible bonds with an aggregate principal amount of HK\$25,128,000 (the "2020 Convertible Bonds"). The subscription was completed on 17 July 2020 and the Group issued the 2020 Convertible Bonds.

The 2020 Convertible Bonds are denominated in Hong Kong dollars and are convertible at the option of the bondholder at any time after the date of issuance up to the date falling seven days prior to the maturity date of 17 July 2025 into new share of the Company at a price of HK\$0.036 per share, subject to anti-dilutive adjustments.

# 33. CONVERTIBLE BONDS (CONT'D)

#### (b) 2020 Convertible bonds (cont'd)

The 2020 Convertible Bonds contain liability and equity components. The fair value of the liability component of the 2020 Convertible Bonds at the issue date was valued by International Valuation Limited, a qualified professional valuer not connected to the Group, determined based on the present value of the estimated future cash outflows discounted at the prevailing market rate. The effective interest rate of the liability component is approximately 18.96% per annum. The 2020 Convertible Bonds in interest-free. The equity component is included in the equity headed "convertible bonds reserve". Based on the terms of the subscription agreement, the Company may at any time before 31 December 2020 by serving at least five business days' prior written notice on the holder of the 2020 Convertible Bonds redeem the 2020 Convertible Bonds. At 31 December 2020, none of the 2020 Convertible Bonds has been converted into ordinary shares of the Group or repurchased by the Company.

	Liability	Equity conversion	
	component	component	Total
	HK\$	HK\$	HK\$
At 1 January 2020	_	_	_
Issue of 2020 Convertible Bonds	10,647,926	14,480,074	25,128,000
Capitalised transaction costs	(101,172)	(137,585)	(238,757)
Effective interest expense for the year	915,006	_	915,006
At 31 December 2020	11,461,760	14,342,489	25,804,249

### 34. SHARE CAPITAL

At 1 January and 31 December

		At 31 December	
		2020	2019
		HK\$	HK\$
Authorised:			
50,000,000,000 (2019: 50,000,000,000) ordinary shares of HK\$0.001 (2019: HK\$0.001) each		50,000,000	50,000,000
Issued and fully paid:			
3,490,000,000 (2019: 3,490,000,000) ordinary shares of HK\$0.001 (2019: HK\$0.001) each		3,490,000	3,490,000
The movements in issued share capital were as follows:			
2020		2019	)
Number of shares in	Issued share	Number of shares in	Issued share

issue

3,490,000,000

issue

3,490,000,000

capital

3,490,000

HK\$

capital

3,490,000

HK\$

### 35. RESERVES

Details of the movements in the reserves of the Company during the year are as follows:

	Share premium	Convertible bonds reserve	Accumulated losses	Total HK\$
At 1 January 2019 Loss and total comprehensive income for the	333,122,249	10,698,249	(73,738,249)	270,082,249
At 31 December 2019 and 1 January 2020 Loss and total comprehensive income for the	333,122,249	10,698,249	(31,111,764)	(31,111,764)
year Issue of convertible bonds (note 33(b))		14,342,489	(41,784,032) <u> </u>	(41,784,032) 14,342,489
At 31 December 2020	333,122,249	25,040,738	(146,634,045)	211,528,942

### 36. RELATED PARTY TRANSACTIONS

(i) In addition to the transactions detailed elsewhere in these financial statements, the Group had the following material transactions with related parties during the year:

		Year ended 31 December	
Names of related party		2020	2019
and relationship	Natures of transaction	HK\$	HK\$
Kang Ming De, Associate	Management fee paid for distressed debt		
	asset business	_	728,733

(ii) Compensation of key management personnel of the Group, including directors' remuneration as set out in note 12 to the consolidated financial statements is as follows:

	Year ended 31 December	
	2020	
	HK\$	HK\$
Salaries, allowances and benefits in kind	5,332,562	6,761,768
Contributions to defined contribution plans	266,430	187,178
	5,598,992	6,948,946

- (iii) Details of the balances with related parties are disclosed in note 28 to the consolidated financial statements.
- (iv) As disclosed in note 29 to the consolidated financial statements, the other borrowing of the Group was guaranteed by a director of the Company's subsidiary who is also the key management personnel of the Group.

### 37. OPERATING LEASE ARRANGEMENTS

#### As lessor

The Group leases certain retail space and areas of its hotel properties under operating lease arrangements, with leases negotiated for terms ranging from 1 to 2 years. The terms of leases generally also require the tenants to pay security deposits and, in certain cases, provide for periodic rent adjustments according to the terms under the leases.

At 31 December 2020, the Group had total future minimum lease receivables under non-cancellable operating leases with its tenants falling due as follows:

	At 31 Dece	At 31 December	
	2020	2019	
	HK\$	HK\$	
Within one year	4,769,289	5,853,669	
In the second to fifth years inclusive	2,115,415	4,393,431	
	6,884,704	10,247,100	

# 38. CAPITAL COMMITMENTS

At 31 December 2020, the Group had the following capital commitments:

	At 31 Decei	At 31 December		
	2020	2019		
	HK\$	HK\$		
Authorised, but not contracted for, in respect of Property,				
plant and equipment	59,302,208	59,839,271		
Contracted, but not provided for, in respect of Property,				
plant and equipment	15,598,718	15,365,280		

### 39. CONTINGENT LIABILITIES

During the year ended 31 December 2020, the Group was required to make repayment of 2015 Convertible Bonds of HK\$25,278,000 (note 33(a)) and corresponding penalty on default repayment and penalty interest of HK\$7,583,400 (note 33(a)) and HK\$659,536 (note 27) respectively. The Group has made the provision as at 31 December 2020. Up to the date of annual report, the outstanding amount of HK\$33,520,936 had not yet been repaid. In the opinion of the Directors, no further provision was required to be made for the year ended 31 December 2020.

Other than the disclosure above, as at the end of the reporting period, the management of the Group was not aware of any other material claim which was threatened against the Group.

As at 31 December 2019, the Group did not have any contingent liabilities.

### 40. NOTES SUPPORTING CASH FLOW STATEMENT

### (a) Cash and cash equivalents comprise:

	At 31 Dece	At 31 December		
	2020	2019		
	HK\$	HK\$		
Cash and cash equivalents in the consolidated cash flow				
statement	39,521,013	36,685,154		
Significant non-cash transactions are as follows:  Investment activities				
Acquisition of right-of-use assets through finance lease	1,010,689	-		
Transfer from prepayments for construction to property, plant and equipment	_	2,325,337		

# 40. NOTES SUPPORTING CASH FLOW STATEMENT (CONT'D)

# (b) Reconciliation of liabilities arising from financing activities:

	Lease	Interest payable of convertible	Derivative financial	Amount due	Interest-bearing bank and other	Convertible	
	liabilities	bonds	instruments	to a director	borrowings	bonds	Total
	(note 30)	(note 27)	(note 32)	(note 28)	(note 29)	(note 33)	
	HK\$	HK\$	HK\$	HK\$	HK\$	HK\$	HK\$
At 1 January 2020	1,865,601	-	4,394,641	59,609,880	301,067,464	22,547,249	389,484,835
Changes from cash flows:							
Repayment of	-	-	-	(32,077,745)	-	-	(32,077,745
Proceed from other borrowing	-	-	-	-	1,452,892	-	1,452,892
Repayment of bank loans	-	-	-	-	(2,090,624)	-	(2,090,624
Net proceed from issue of							
convertible bonds	-	-	-	-	-	24,889,243	24,889,243
Repayments of lease liabilities	(1,190,183)	-	-	-	-	-	(1,190,183
Interest expenses on lease liabilities	(96,016)	-	-	-	-	-	(96,016
Interest paid	-		(4,607,533)	-	(6,485,454)		(11,092,987
Total changes from financing							
cash flows:	(1,286,199)	<del>-</del>	(4,607,533)	(32,077,745)	(7,123,186)	24,889,243	(20,205,420
Exchange realignment:	23,170	-	53,927	3,317,930	3,856,582	-	7,251,609
Other changes:							
Interest expenses	98,565	659,536	4,607,533	-	8,000,033	3,645,757	17,011,424
Modification gain on bank borrowings	-	-	-	-	(6,155,897)	-	(6,155,897
Gain on cash flow hedges through							
other comprehensive income	-	-	(136,892)	-	-	-	(136,892
Addition of lease liabilities	748,117	-	-	-	-	-	748,117
Repayment of lease liabilities	(225,671)	-	-	-	-	-	(225,671
Penalty on default repayment of							
convertible bonds	-	-	-	-	-	7,583,400	7,583,400
Equity component of convertible							
bonds	_	_	_	-	-	(14,342,489)	(14,342,489
Total other changes =-	621,011	659,536	4,470,641		1,844,136	(3,113,332)	4,481,992
At 31 December 2020	1,223,583	659,536	4,311,676	30,850,065	299,644,996	44,323,160	381,013,016

# 40. NOTES SUPPORTING CASH FLOW STATEMENT (CONT'D)

# (b) Reconciliation of liabilities arising from financing activities: (cont'd)

					1		
			Amount due to a		Interest-bearing bank		
		Derivative	non-controlling		borrowings,		
	Lease	financial	shareholder of	Amount due	exclude bank	Convertible	
	liabilities	instruments	subsidiaries	to a director	overdrafts	bonds	Total
	(note 30)	(note 32)	(note 28)	(note 28)	(note 29)	(note 33)	10101
	HK\$	HK\$	HK\$	HK\$	HK\$	HK\$	HK\$
	•	·	· · ·	·	· ·	· .	·
At 1 January 2019	479,378	3,921,917	8,448,206	123,756,917	308,878,693	19,890,219	465,375,330
Changes from cash flows:							
Advance from/(repayment of)	-	-	377	(63,271,874)	-	-	(63,271,497
Repayment of bank loans	-	-	-	-	(10,018,036)	-	(10,018,036
Repayments of lease liabilities	(803,686)	-	-	-	-	-	(803,686
Interest expenses on lease liabilities	(127,750)	-	-	-	-	-	(127,750
Interest paid	-	(1,152,466)	-	_	(10,510,785)	(2,518)	(11,665,769
Total changes from financing							
cash flows:	(931,436)	(1,152,466)	377	(63,271,874)	(20,528,821)	(2,518)	(85,886,738
Exchange realignment:	2,236	32,170	310,330	(875,163)	2,204,289	_	1,673,862
Exchange realignment.				(075,100)	2,204,200		1,070,002
Other changes:							
Interest expenses Loss on cash flow hedges through	127,750	1,152,466	-	-	10,232,148	-	11,512,364
other comprehensive income	_	440,554	_	_	_	_	440,554
Capitalised borrowing costs	_	-	_	_	281,155	2,659,548	2,940,703
Addition of lease liabilities	2,187,673	-			-		2,187,673
Total other changes	2,315,423	1,593,020	_	_	10,513,303	2,659,548	17,081,294
		1,1000,1050					
At 31 December 2019	1,865,601	4,394,641	8,758,913	59,609,880	301,067,464	22,547,249	398,243,748

### (c) Total cash outflow for leases

	Year ended 31 December		
	2020	2019	
	HK\$	HK\$	
Within operating cash flows	114,929	578,760	
Within financing cash flows	1,286,199	931,514	
	1,401,128	1,510,274	

# 40. NOTES SUPPORTING CASH FLOW STATEMENT (CONT'D)

### (c) Total cash outflow for leases (cont'd)

These amounts relate to the following:

	Year ended 31 December		
	2020 HK\$		
Lease rentals paid	1,307,141	1,319,085	
Purchase of motor vehicles under finance lease	93,987	191,189	
	1,401,128	1,510,274	

### 41. INTERESTS IN SUBSIDIARIES

Details of the principal subsidiaries are as follows:

	Place, date of incorporation/ establishment and	Particulars of issued and fully paid share capital/	Percent equity attr to the Co	ributable	Principal activities and
Company name	kind of legal entity	registered capital	Direct %	Indirect %	place of operation
Subsidiaries Hang Huo Investment	Republic of Singapore,	3,000,000 shares of		100	Hotel ownership,
Pte. Ltd.	4 May 2004, limited liability company	SG\$1 per share		100	Republic of Singapore
Link Hotels International Pte. Ltd.	Republic of Singapore, 21 May 2007, limited liability company	1,000,000 shares of SG\$1 per share	-	100	Operation of hotel services, Republic of Singapore
PT Hang Huo Investment	Republic of Indonesia, 27 July 2013, limited liability company	3,000,000 shares of United States dollar ("USD") 1 per share	-	92	Accommodation (hotel and cottage) and real estate, Indonesia
PT Hang Huo International	Republic of Indonesia, 29 May 2015, limited liability company	225,000 shares of USD1 per share	-	90	Property investment, Indonesia
Star Adventure Investment Limited	Hong Kong, 9 October 2015, limited liability company	Ordinary share of HK\$1	-	100	Investment holding, Hong Kong
Link Kaga Company Limited	Japan, 30 March 2016, limited liability company	40 shares of JPY50,000 each	-	100	Operation of hotel services, Japan
Guangxi Heng He Zhi Da Asset Management Limited	The PRC, 15 December 2016, limited liability company	USD50,000,000	- # 4	100	Provision of distressed debt assets management services, The PRC

# 42. NON-CONTROLLING INTERESTS

The total non-controlling interests as at 31 December 2020 is HK\$5,475,041 (2019: HK\$5,625,527), among which HK\$4,674,108 is attributable to PT Hang Huo Investment (2019: HK\$4,828,747) and HK\$827,760 is for PT Hang Huo International (2019: HK\$823,607).

Set out below are the summarised financial information for the subsidiaries including PT Hang Huo Investment and PT Hang Huo International that have non-controlling interests that are material to the Group, and the information below is the amount before inter-company elimination:

	_	PT Hang Huo Investment		nternational
	2020	2019	2020	2019
	HK\$	HK\$	HK\$	HK\$
For the year ended 31 December				
Revenue			_	
(Loss)/profit for the year	(1,329,645)	(1,018,834)	110,340	(5,307)
Total comprehensive income	(1,932,985)	1,146,164	41,533	286,970
(Loss)/profit allocated to non-controlling				
interests	(106,372)	(81,507)	11,034	(531)
For the year ended 31 December				
Cash flows used in operating activities	(6,062,685)	(6,769,356)	(10,750)	(17,939)
Cash flows used in investing activities Cash flows generated from financing	(1,012,231)	(10,965,473)	-	-
activities	772,108	22,307,095		
Net cash inflows/(outflows)	(6,302,808)	4,572,266	(10,750)	(17,939
As at 31 December				
Current assets	3,188,164	10,366,022	2,288,316	2,297,690
Non-current assets	353,479,979	355,472,724	19,872,290	19,912,063
Current liabilities	(281,428,260)	(288,808,634)	(11,570,133)	(11,674,916)
Non-current liabilities	(16,813,533)	(16,670,777)	(2,312,867)	(2,298,764)
Net assets	58,426,350	60,359,335	8,277,606	8,236,073
Accumulated non-controlling interests	4,674,108	4,828,747	827,760	823,607

# 43. SUMMARY OF FINANCIAL ASSETS AND FINANCIAL LIABILITIES BY CATEGORY

The carrying amounts of each of the categories of financial instruments at the end of the reporting period are as follows:

### (a) Categories of financial instruments

	At 31 Dec	ember
	2020	2019
	HK\$	HK\$
Financial assets		
Measured at amortised cost:		
Distressed debt assets at amortised cost	54,695,537	67,882,280
Trade receivables	6,338,904	4,224,434
Deposits and other receivable	13,408,578	1,703,705
Amount due from an associate	-	64,260
Cash and cash equivalents	39,521,013	36,685,154
Total	113,964,032	110,559,833
Financial liabilities		
Financial liabilities measured at amortised cost:		
Trade payables	1,559,674	1,291,087
Accruals and other payables	69,450,113	70,550,712
Amount due to a non-controlling shareholder of subsidiaries	8,680,300	8,758,913
Amount due to a director	30,850,065	59,609,880
Interest-bearing bank and other borrowings, secured	299,644,996	301,067,464
Lease liabilities	1,223,583	1,865,601
Convertible bonds	44,323,160	22,547,249
Total	455,731,891	465,690,906
Derivative financial instruments:		
Interest rate swap	4,311,676	4,394,641

# 43. SUMMARY OF FINANCIAL ASSETS AND FINANCIAL LIABILITIES BY CATEGORY (CONT'D)

#### (b) Financial instruments not measured at fair value

Financial instruments not measured at fair value include cash and cash equivalents, trade and other receivables, distressed debt assets, amount due from an associate, trade and other payables, interest-bearing bank and other borrowings, other borrowing, amounts due to a non-controlling shareholder of subsidiaries and a director and convertible bonds.

Due to their short term nature, the carrying value of cash and cash equivalents, trade and other receivables and trade and other payables approximates fair value.

#### (c) Financial instruments measured at fair value

#### Fair value hierarchy

The fair value of interest rate swaps is the estimated amount that the present value of the Group would receive or pay to terminate the swap at the end of the reporting period, taking into account current interest rates and the observable yield curves.

The derivative financial instruments in the consolidated statements of financial position in accordance with the fair value hierarchy are described below. The hierarchy groups financial liabilities into three levels based on the relative reliability of significant inputs used in measuring the fair value of these financial liabilities. The fair value hierarchy has the following levels:

- Level 1 valuations: Fair value measured using only Level 1 inputs i.e. unadjusted quoted prices in active markets for identical assets or liabilities at the measurement date:
- Level 2 valuations: Fair value measured using Level 2 inputs i.e. observable inputs which fail to
  meet Level 1, and not using significant unobservable inputs. Unobservable inputs are inputs for
  which market data are not available.
- Level 3 valuations: Fair value measured using significant unobservable inputs.

The Group's financial instrument in the consolidated statement of financial position is approximately HK\$4,311,676 (2019: HK\$4,394,641) as at 31 December 2020 is grouped into level 2 of the fair value hierarchy.

During the years ended 31 December 2020 and 2019, there were no transfers amongst Level 1, Level 2 and Level 3 in the fair value hierarchy.

### 44. FINANCIAL RISK MANAGEMENT

Exposure to credit, liquidity, interest rate and currency risks arises in the normal course of the Group's business. The Group's exposure to these risks and the financial risk management policies and practices used by the Group to manage these risks are described below.

#### (a) Credit risk

The Group's credit risk is primarily attributable to its trade receivables, distressed debt assets at amortised cost, other receivables, cash and cash equivalents. There was no history of default for other receivables. The bank deposits are placed in the banks with high credit-ratings.

#### Trade receivables and contract assets

In respect of trade receivables, the Group trades only with recognised and credit worthy customers and the receivable balances are monitored on an ongoing basis and on an individual basis. The Group did not have a significant degree of concentration of credit risk on trade receivables. As at 31 December 2020, the trade receivables from the five largest debtors represented 87% (2019: 17%) of the total trade receivables respectively, while the largest debtor represented 73% (2019: 6%) of the total trade receivables respectively. Given the credit worthiness and reputation of the major debtors, management believes the risk arising from concentration is manageable and not significant.

Individual credit evaluations are performed on major customers requiring credit over a certain amount. These evaluations focus on the customer's past history of making payments when due and current ability to pay, and take into account information specific to the customer as well as pertaining to the economic environment in which the customer operates. Trade receivables are due within 30 days from the date of billing. Normally, the group does not obtain collateral from customers.

The Group measures loss allowances for trade receivables and contract assets at an amount equal to lifetime ECLs, which is calculated using a provision matrix. Given the Group has not experienced any significant credit losses in the past, management considered that the allowance for ECLs is insignificant. As a result, no provision for impairment of trade receivables and contract assets is necessary for the year.

As at 31 December 2020

	Expected credit loss rate	Gross carrying amount HK\$	Loss allowance HK\$
Current	_	6,360,680	_
With 1 months past due	3%	_	_
1 to 3 months past due	3%	_	_
3 to 12 months past due	10% _	82	8
Total	_	6,360,762	8

# 44. FINANCIAL RISK MANAGEMENT (CONT'D)

#### (a) Credit risk (cont'd)

Trade receivables and contract assets (cont'd)

As at 31 December 2019

	Expected credit loss rate	Gross carrying amount HK\$	Loss allowance HK\$
Current	-	4,244,298	_
With 1 months past due	3%	325,990	9,780
1 to 3 months past due	3%	55,368	1,661
3 to 12 months past due	7%	32,042	2,243
Total		4,657,698	13,684

Expected loss rates are based on actual loss experience over the past 5 years. These rates are adjusted to reflect differences between economic conditions during the period over which the historic data has been collected, current conditions and the Group's view of economic conditions over the expected lives of the receivables.

#### Distressed debt asset at amortised cost

The Group has investments in distressed debt assets at amortised cost which contain certain elements of credit risk. Depending on the status of the obligor of distressed debt asset, the Group decide to pursue cash collections from disposing obligor's pledged assets, credit risk arises in such situation. To minimise the credit risk of distressed debt assets, the Group assesses the value of collateral which can fully covers the credit exposure before purchasing the distressed debt assets. The Group also timely evaluating the recoverability of the distressed debt assets and obtaining legal advice regarding the legal status of the distressed debt assets.

Specially, the risks to which distressed debt assets at amortised cost mainly comprise valuation risk, legal title risk and to extent credit risk. The management's estimated cash flow forecast would be adjusted up to the result of certain risks assessments.

#### (i) Valuation risk

Valuation risk is the risk of negative impact arising for the difference between actual results and value estimations that the Group would use in its management of distressed debt assets at amortised cost, due to variance in factors including future estimated cash flows, collection period, disposal cost and etc. Measures the Group takes to minimise the valuation risk include:

- Perform investigation on the parties involved in the transaction (including the debtors and the guarantors), pledged collateral and etc.; and
- Adopt conservative estimation on discount rate, and disposal cost when performing valuation and review the difference between actual results.

# 44. FINANCIAL RISK MANAGEMENT (CONT'D)

### (a) Credit risk (cont'd)

Distressed debt asset at amortised cost (cont'd)

#### (ii) Legal title risk

Legal title risk is the risk of loss, arising from the decrease of recoverable amount when the legal rights to claim was partially or entirely lost due to unexpected circumstances such as the collaterals have been impounded by another plaintiff. Measures the Group takes to minimise the legal title risk include setting up reporting mechanism of significant event to ensure immediate recovery action be taken when certain risk elements emerge and enhance the communication with the counsel and the count to accelerate the legal processing.

The loss allowance for ECLs for distressed debt assets as at 31 December 2020 has been estimated on the basis of a valuation carried out by AVISTA.

The following table provides information about the Group's exposure to credit risk and ECLs for distressed debt assets at amortised cost:

	2020	2019
	HK\$	HK\$
At the beginning of the year	11,000,000	_
Loss allowance for ECLs (note 9)	1,886,506	11,000,000
Exchange realignment	787,379	_
At the end of the year (note 24)	13,673,885	11,000,000
Exchange realignment	787,379	, 

# 44. FINANCIAL RISK MANAGEMENT (CONT'D)

### (b) Liquidity risk

The Group's policy is to regularly monitor its liquidity requirements and its compliance with lending covenants, to ensure that it maintains sufficient reserves of cash and adequate committed lines of funding from major financial institutions to meet its liquidity requirements in the short and longer term.

The following tables show the remaining contractual maturities at the end of the reporting period of the Group's financial liabilities, based on undiscounted cash flows (including interest payments computed using contractual rates or, if floating, based on rates current at the reporting date) and the earliest date the Group can be required to pay.

	Carrying	Total contractual undiscounted	Within 1 year or	More than 1 year but less than	More than
0000	amount	cash flow	on demand	5 years	5 years
2020	HK\$	HK\$	HK\$	HK\$	HK\$
Non-derivatives					
Trade payables	1,559,674	1,559,674	1,559,674	-	-
Accruals and other payables	69,450,113	69,450,113	60,657,023	8,793,090	-
Amount due to a non-controlling					
shareholder of subsidiaries	8,680,300	8,680,300	8,680,300	-	-
Amount due to a director	30,850,065	30,850,065	30,850,065	-	-
Interest-bearing bank and					
other borrowings	299,644,996	309,595,955	194,397,018	115,198,937	-
Lease liabilities	1,223,583	1,313,071	624,180	688,891	-
Convertible bonds	44,323,160	57,989,400	32,861,400	25,128,000	
Total non-derivatives	455,731,891	479,438,578	329,629,660	149,808,918	

2020	Total contractual undiscounted cash flow HK\$	Within 1 year or on demand HK\$	More than 1 year but less than 5 years HK\$
Derivatives			
Interest rate swap – cash flow hedges (inflow) Interest rate swap – cash flow	(3,950,905)	(3,950,905)	-
hedges outflow	8,262,581	8,262,581	
Total derivatives	4,311,676	4,311,676	_

# 44. FINANCIAL RISK MANAGEMENT (CONT'D)

# (b) Liquidity risk (cont'd)

Total		More than	
contractual	Within	1 year but	
Carrying undiscounted	1 year or	less than	More than
amount cash flow or	n demand	5 years	5 years
HK\$ HK\$	HK\$	HK\$	HK\$
vatives			
yables 1,291,087 1,291,087 1	1,291,087	-	-
and other payables 70,550,712 70,550,712 61	1,677,989	8,872,723	-
due to a non-controlling			
older of subsidiaries 8,758,913 8,758,913 8	8,758,913	_	-
due to a director 59,609,880 59,609,880 59	9,609,880	_	-
pearing bank borrowings 301,067,464 329,019,117 198	8,868,324	130,150,793	-
bilities 1,865,601 1,985,377 1	1,297,686	687,691	-
ble bonds 22,547,249 25,278,000 25	5,278,000		
n-derivatives 465,690,906 496,493,086 356	6,781,879	139,711,207	
Total contractual		Mo	ore than 1 year
undiscounted	Within 1	year	but less than
cash flow	or on der	mand	5 years
HK\$		HK\$	HK\$
ives			
rate swap – cash flow			
es (inflow) (27,951,653)	(9,398	3,673)	(18,552,980
rate swap – cash flow			
es outflow <u>33,942,344</u>	11,413	3,029	22,529,315
<b>erivatives</b> 5,990,691	2,014	1,356	3,976,335

Specifically, for bank borrowings which contain a repayment on demand clause which can be exercised at the bank's sole discretion, the above analysis shows the cash outflow based on the earliest period in which the Group can be required to pay, that is if the lenders were to invoke their unconditional rights to call the loans with immediate effect.

# 44. FINANCIAL RISK MANAGEMENT (CONT'D)

#### (c) Interest rate risk

Interest rate risk is the risk that the fair value or future cash flows of a financial instrument will fluctuate because of changes in market interest rates. The Group's interest rate risk arises primarily from long-term borrowings. Borrowings at variable rates expose the Group to cash flow interest rate risk. The Group ensures that between its borrowings are effectively on a fixed rate basis, either through the contractual terms of the interest-bearing financial liabilities or through the use of interest rate swaps. The Group's interest rate profile as monitored by management is set out in (ii) below.

#### (i) Hedges of interest rate risk

Interest rate swaps, denominated in Singapore dollars, have been entered into to achieve an appropriate mix of fixed and floating rate exposure consistent with the Group's policy.

The following table provides information on the interest rate swaps which have been designated as cash flow hedges of the interest rate risk inherent in the Group's variable rate bank borrowings at the end of the reporting period:

	At 31 December		
	2020	2019	
	HK\$	HK\$	
Notional amount	298,142,050	301,067,464	
Carrying amount of derivative financial instruments			
– Liability	4,311,676	4,394,641	

The swap mature over the next 2 years matching the maturity of the bank borrowings and have fixed effective interest rate at 3.85% per annum.

The Group seeks to hedge the benchmark interest rate component only and applies a hedge ratio of 1:1. The existence of an economic relationship between the interest rate swaps and the variable rate borrowings is determined by matching their critical contract terms, including the reference interest rates, tenors, interest repricing dates, maturity dates, interest payment and/or receipt dates, the notional amounts of the swaps and the outstanding principal amounts of the loans.

The following table provides a reconciliation of the hedging reserve in respect of interest rate risk and shows the effectiveness of the hedging relationships:

	2020 HK\$	2019 HK\$
At the beginning of the year	4,394,641	3,968,118
Effective portion of the cash flow hedge recognised in other comprehensive income Amount recognised to profit or loss Exchange realignment	4,470,641 (4,607,533) 53,927	1,593,020 (1,152,466) (14,031)
At the end of the year	4,311,676	4,394,641

The entire balance in the hedging reserve relates to continuing hedges. During the years ended 31 December 2020 and 2019, the Group has no hedge ineffectiveness recognised in the consolidated statement of profit or loss.

# 44. FINANCIAL RISK MANAGEMENT (CONT'D)

### (c) Interest rate risk (cont'd)

### (ii) Interest rate profile

The following table details the interest rate profile of the Group's borrowings at the end of the reporting period, after taking into account the effect of interest rate swaps designated as cash flow hedging instruments (see (i) above).

	Year ended 31 December				
	20	)20	20	019	
	Effective		Effective		
	interest rate		interest rate		
	%	HK\$	%	HK\$	
Fixed rate borrowings:					
Interest-bearing bank borrowings	3.85	298,142,050	3.85	301,067,464	
Other borrowing	0.46	1,502,946	_	_	
Lease liabilities	3.96-6.69	1,223,583	5.75-6.69	1,865,601	
Convertible bonds	18.96-30	44,323,160	13.37	22,547,249	
Total borrowings		345,191,739		325,480,314	
Fixed rate borrowings as a percentage of total borrowings		100%		100%	

# 44. FINANCIAL RISK MANAGEMENT (CONT'D)

### (d) Foreign currency risk

The Group is exposed to foreign currency risk primarily through transactions that are denominated in currencies other than the functional currency of the group entities.

Substantially all the transactions of the Company's major subsidiaries are carried out in SG\$, IDR, JPY and RMB, which are the functional currencies of the major subsidiaries. Therefore, the risks on foreign currency risk are minimal.

The currencies giving arise to this risk are primarily SG\$, IDR, JPY and RMB at company level as the Company has amounts due from subsidiaries denominated in SG\$, IDR, JPY and RMB.

The following table indicates the sensitivity to a reasonably possible change in the exchange rate of currencies, with all other variables held constant, of the Group's other component of equity:

	Year ended 31 December		
	2020	2019	
	Effect on other	Effect on other	
	component	component	
	of equity	of equity	
	HK\$	HK\$	
SG\$ to HK\$:			
Appreciates by 1%	(375,500)	(324,571)	
Depreciates by 1%	375,500	324,571	
IDR to HK\$:			
Appreciates by 1%	1,418,158	1,410,144	
Depreciates by 1%	(1,418,158)	(1,410,144)	
JPY to HK\$:			
Appreciates by 5%	1,132,600	2,129,267	
Depreciates by 5%	(1,132,600)	(2,129,267)	
RMB to HK\$:			
Appreciates by 6%	3,800,211	3,491,630	
Depreciates by 6%	(3,800,211)	(3,491,630)	

# 45. CAPITAL RISK MANAGEMENT

The Group's capital management objectives are to ensure the Group's ability to continue as a going concern and to provide an adequate return to shareholders by pricing services commensurately with the level of risk.

The Group actively and regularly reviews its capital structure and makes adjustments in light of changes in economic conditions. The Group monitors its capital structure on the basis of the net debt to equity ratio. For this purpose net debt is defined as amounts due to a non-controlling shareholder of subsidiaries and a director, interest-bearing bank and other borrowings, lease liabilities and convertible bonds less cash and cash equivalents. In order to maintain or adjust the ratio, the Group may adjust the amount of dividends paid to shareholders, issue new shares, return capital to shareholders, raise new debt financing or sell assets to reduce debt.

The Group's net debt to equity ratio at the end of reporting period was:

	At 31 Dece	ember
	2020	2019
	HK\$	HK\$
		(Restated)
		(Note 47)
Amount due to a non-controlling shareholder of subsidiaries	8,680,300	8,758,913
Amount due to a director	30,850,065	59,609,880
Interest-bearing bank and other borrowings	299,644,996	301,067,464
Lease liabilities	1,223,583	1,865,601
Convertible bonds	44,323,160	22,547,249
Less: cash and cash equivalents	(39,521,013)	(36,685,154)
Net debts	345,201,091	357,163,953
Total equity	342,635,850	390,971,537
Net debt to equity ratio	101%	91%

# 46. HOLDING COMPANY STATEMENT OF FINANCIAL POSITION AS AT 31 DECEMBER 2020

Note	HK\$ 19,879 437,534 39,000,080 39,457,493	HK\$ 74,099 1,487,617 39,000,080 40,561,796
-	437,534 39,000,080	1,487,617 39,000,080
	437,534 39,000,080	1,487,617 39,000,080
	39,000,080	39,000,080
	39,457,493	40,561,796
	350,460	2,074,988
	241,184,887	255,113,853
	29,271,612	_
	882,865	14,626,325
	271,689,824	271,815,166
	48,877,240	43,782,521
		1,279,697
	· · ·	755,823
	443.524	1,107,663
	32,861,400	22,547,249
_		
	04,000,013	69,472,953
_	187,023,209	202,342,213
	226,480,702	242,904,009
	-	443,524
_	11,461,760	
_	11,461,760	443,524
	215,018,942	242,460,485
_		
	2 400 000	2 400 000
25		3,490,000
35 _	211,528,942	238,970,485
	215,018,942	242,460,485
	35	882,865  271,689,824  48,877,240 2,484,451 443,524 32,861,400  84,666,615  187,023,209  226,480,702  11,461,760  11,461,760  215,018,942  3,490,000 211,528,942

### 47. PRIOR YEAR ADJUSTMENTS

In prior year ended 31 December 2019, the Group had not accounted for its interest in an associate in accordance with the equity method as set out in the Group's consolidated financial statements in prior year.

During the course of preparation of the consolidated financial statements of the Group for the financial year ended 31 December 2020, the Group's management had obtained Kang Ming De's consolidated financial statements for the year ended 31 December 2019 which were prepared under IFRSs and other financial information for the purpose of equity accounting of the Group. In addition, the Directors of the Company have performed an impairment assessment on the interest in an associate. In accordance with the Group's accounting policies, the impairment assessment of interest in an associate is by comparing the carrying amount to the recoverable amount. The recoverable amount of the interest in an associate as at 31 December 2019 was determined by the Directors of the Company by reference to a valuation report prepared by AVISTA based on a cash flows forecast developed by the management.

Accordingly, prior year adjustments have been made. Details of the restatements made to the consolidated statement of financial position as at 31 December 2019 and the consolidated statement of comprehensive income for the year ended 31 December 2019 are set out below:

### (a) Recognition of share of loss of an associate for the year ended 31 December 2019

The effect of the above change on the consolidated financial position as at 31 December 2019 is to decrease the interest in an associate and the closing balance of equity by HK\$3,397,505. The effect on the consolidated statement of comprehensive income for the year ended 31 December 2019 are to recognise the share of loss of an associate, decrease the share of other comprehensive income of an associate and increase the exchange difference on translating foreign operations by HK\$3,186,185, HK\$261,930 and HK\$50,610 respectively.

#### (b) Recognition of impairment of an associate as at 31 December 2019

The effect of the above change on the consolidated financial position as at 31 December 2019 is to decrease the interest in an associate and the closing balance of equity by HK\$8,594,972. The effect on the consolidated statement of comprehensive income for the year ended 31 December 2019 are to recognise impairment loss for interest in an associate which is presented in "other gains and losses" and increase the exchange difference on translating foreign operations by HK\$8,723,003 and HK\$128,031 respectively.

# 47. PRIOR YEAR ADJUSTMENTS (CONT'D)

Impact on the consolidated statement of comprehensive income for the year ended 31 December 2019:

	As previously reported HK\$	Prior year adjustments HK\$	As restated
Other gains and losses	(16,130,284)	(8,723,003)	(24,853,287)
Share of results of an associate	(1,215,369)	(3,186,185)	(4,401,554)
Loss before income tax expense	(52,761,910)	(11,909,188)	(64,671,098)
Loss for the year	(55,711,582)	(11,909,188)	(67,620,770)
Share of other comprehensive income of an associate	(770,422)	(261,930)	(1,032,352)
Exchange difference on translating foreign operations	8,061,468	178,641	8,240,109
Other comprehensive income for the year, net of tax	9,002,968	(83,289)	8,919,679
Total comprehensive income for the year	(46,708,614)	(11,992,477)	(58,701,091)
Loss attributable to: Owners of the Company Non-controlling interests	(55,624,724) (86,858)	(11,909,188) –	(67,533,912) (86,858)
	(55,711,582)	(11,909,188)	(67,620,770)
<b>Total comprehensive income attributable to:</b> Owners of the Company Non-controlling interests	(46,822,878) 114,264	(11,992,477) –	(58,815,355) 114,264
	(46,708,614)	(11,992,477)	(58,701,091)
Losses per share - Basic (HK cents per share)	(1.594)	_	(1.935)
- Diluted (HK cents per share)	(1.594)		(1.935)

# 47. PRIOR YEAR ADJUSTMENTS (CONT'D)

Impact on the consolidated statement of financial position as at 31 December 2019:

	As previously reported	Prior year adjustments HK\$	As restated
Non-current assets			
Interest in an associate	43,277,682	(11,992,477)	31,285,205
Total non-current assets	778,117,735	(11,992,477)	766,125,258
Total assets less current liabilities	551,005,641	(11,992,477)	539,013,164
Net assets	402,964,014	(11,992,477)	390,971,537
Total equity	402,964,014	(11,992,477)	390,971,537

### 48. EFFECT OF COVID-19

The outbreak of COVID-19, it had affected almost all countries of the world, and resulted in border closures, production stoppages, workplace closures, movement controls and other measures imposed by the various governments and brought unprecedented challenges and added uncertainties to the economy. COVID-19 affected the financial performance and position of the industry of hotel business including the room rate and occupancy rate of hotel businesses, construction progress of Bintan resort business, and the fair value of hotel buildings and investment properties. The directors of the Company are continuing to assess the implications of COVID-19 pandemic to the business in which the Group operates. Depending on the duration of the COVID-19 pandemic and continued negative impact on economic activity, the Group might experience further negative results, and liquidity restraints and incur additional impairments on its assets in 2021.

As the global COVID-19 situation remains very fluid as at the date these financial statements were authorised for issuance, the Group cannot reasonably ascertain the full extent of the probable impact of the COVID-19 disruptions on its operating and financial performance for the financial year ending 31 December 2021. If the situation persists beyond management's current expectations, the Group's assets may be subject to further write-downs in the subsequent financial periods.

# **Particulars of Properties**

# **INVESTMENT PROPERTIES IN INDONESIA**

Location	Use	Lease expiry	Approximate site area sq.m.	Group's interest %
Land located at Malang Rapat, Gunung Kijang, Bintan, Riau Island, Indonesia				
(held under medium term leasehold land)	Commercial	2044	417,089	92
Land located at Gunung Kijang Village, Gunung Kijang, Bintan, Riau Island, Indonesia				
(held under medium term leasehold land)	Commercial	2046	78,257	90

### HOTEL PROPERTIES IN SINGAPORE

#### Link Hotel

- Location: Nos. 50 & 51, Tiong Bahru Road, Singapore
- Held under long term leasehold land (expiry: 2066)
- Group's interest: 100%
- Use of properties: hotel operation

# **HOTEL PROPERTIES IN JAPAN**

### Hanatsubaki Spa Hotel

- Location: 922-0138 Ishikawa, Kaga, Yamanaka-onsen Kayanomachi Ha 36, Japan
- Held under freehold land
- Group's interest: 100%
- Use of properties: hotel operation

### PROPERTIES UNDER CONSTRUCTION IN INDONESIA

### Usage: hotel and resort

- Location: Malang Rapat, Gunung Kijang, Bintan, Riau Island, Indonesia
- Held under medium term leasehold land (expiry: 2044)
- Site area: approximately 14,864 sq.m.
- Stage of completion as at 31 December 2020: approximately 73%
- Expected completion: by the end of 2022
- Group's interest: 92%

# **Financial Summary**

A summary of the results and of the financial position of Link Holdings Limited (the "Company", together with its subsidiaries, the "Group") for the last five financial years, which are extracted from the published audited financial statements, is set out below:

	Year ended 31 December				
	2020	2019	2018	2017	2016
	HK\$	HK\$	HK\$	HK\$	HK\$
		(restated)			
Revenue	57,615,424	55,235,432	60,628,594	66,017,970	52,336,912
(Loss)/profit before income tax expense	(44,675,180)	(64,671,098)	2,111,346	19,504,567	17,654,559
(Loss)/profit for the year	(48,302,876)	(67,620,770)	(3,052,772)	11,158,502	11,938,609
Total comprehensive income					
for the year	(62,678,176)	(58,701,091)	(26,498,557)	24,649,183	9,565,719
	As at 31 December				
	2020	2019	2018	2017	2016
	HK\$	HK\$	HK\$	HK\$	HK\$
		(restated)			
Total assets	829,076,475	891,927,310	1,027,779,008	866,760,665	767,124,035
Total liabilities	(486,440,625)	(500,955,773)	(578,106,380)	(390,589,519)	(315,602,072)
Non-controlling interests	(5,475,041)	(5,625,527)	(5,511,263)	(5,646,750)	(5,523,285)
	337,160,809	385,346,010	444,161,365	470,524,396	445,998,678

### Note:

The consolidated results of the Group for each of the two years ended 31 December 2019 and 2020 and the consolidated assets and liabilities of the Group as at 31 December 2019 and 2020 are those set out on pages 61 to 63 of this annual report.

The summary above does not form part of the audited financial statements.