





9M20 Operational Update Company Presentation





### Q3 Highlights



Retail Gas Sales Volume Up 18.2%

Dollar Margin Maintained at 0.61/m³

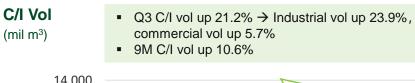
C/I and Residential Development Up 33.6% & 45.2%

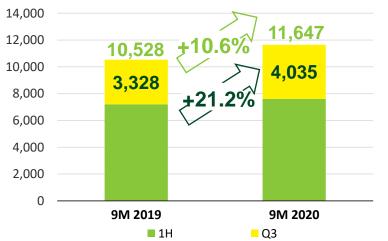
Integrated Energy Sales Volume Up 142.2% cumulatively



### **Strong Volume Growth Momentum in Q3**

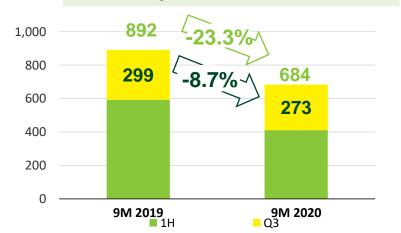






#### Vehicle Gas (mil m³)

- Higher frequency of commute, vol decline tapered
- Q3 refueling vol declined 8.7%
- 9M refueling vol declined 23.3%



#### Res Vol (mil m³)

- COVID-19 under control, reopening of schools and social welfare institutions increased gas vol
- Q3 residential vol up 14.0%
- 9M residential vol up 9.4%



### Wholesale (mil m³)

2

- Developed customers outside concessions with lowcost LNG resources, enhanced bargaining power
- Q3 wholesale vol up 19.9%; 9M vol up 11.2%



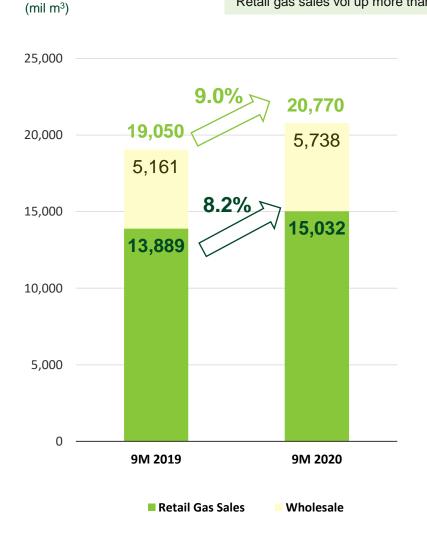
### **FY20 Gas Sales Target on Track**



### **Total Gas Sales Vol**

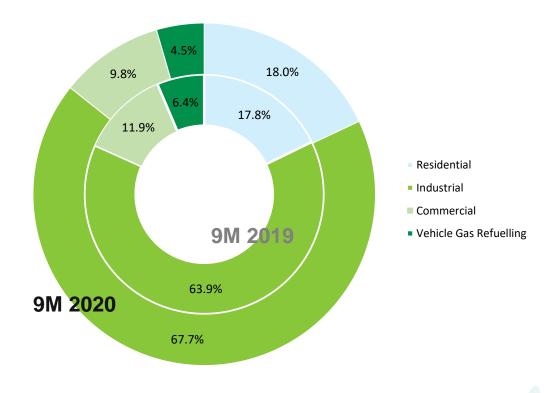
FY20 Guidance:

Retail gas sales vol up more than 10%



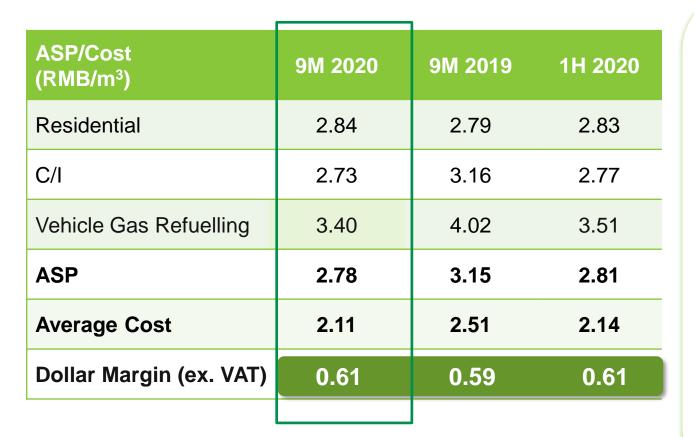
### **Quality Gas Sales Vol Mix**

C/I gas sales vol accounted for over 77%





### **Intact Dollar Margin**



#### Gas Procurement:

- Imported 1.62mil tonnes of LNG
- Average import cost (all-in) lower than citygate price by 15-20%
- Commenced direct gas supply from
   Zhoushan terminal to ENN Huzhou gas
   project through Zhejiang provincial
   pipeline, realized pipeline liberalization,
   reduced gas cost

#### Retail gas sales:

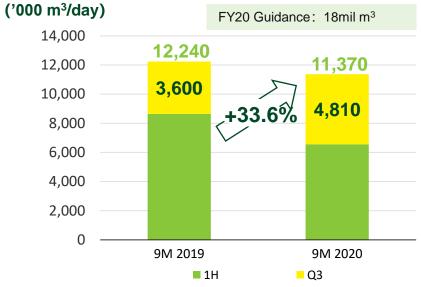
 Stimulated vol growth and expanded customer base leveraging low-cost gas purchase while maintaining reasonable dollar margin

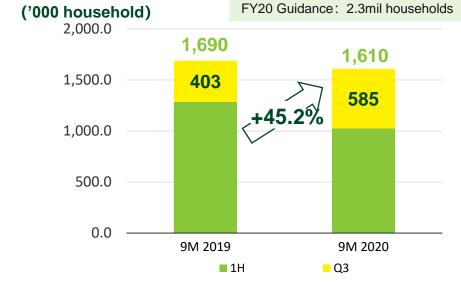


## New Users Development Accelerated, FY20 Target on Track

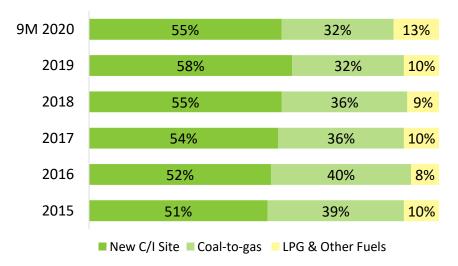






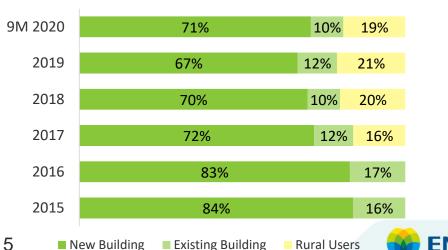


#### **New C/I Customers Breakdown**



#### **New Residential Customers Breakdown**

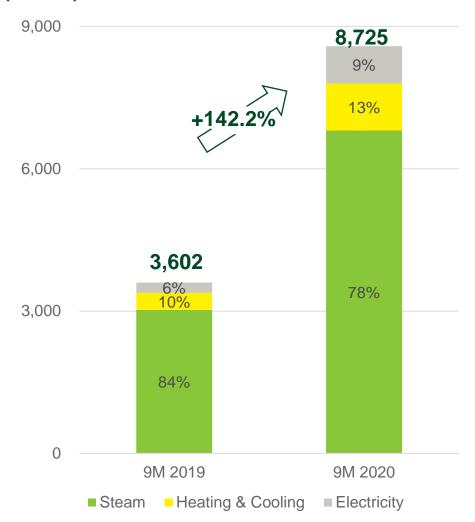
**New Residential Household** 



# Provide customers with Low-carbon Integrated Energy Solutions



### Integrated Energy Sales Vol (mil kWh)





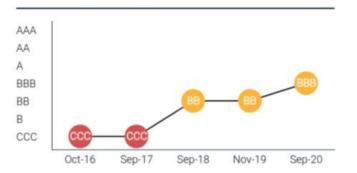


## Upholding the Principle of Sustainable Development to Drive Growth

### **Enhanced ESG performance and disclosure**



#### **ESG Rating history**



Motivated project companies to obtain international certifications, launched series of ESG training, aimed at incorporating ESG into our daily operations



- One more project company certified with ISO9001
- Expect 10 project companies obtain international certifications
- Plan to start ISO14064 certification works



#### **ESG** Training:

- Completed 90 days internal ESG training
- Will launch anti-corruption training, and promote "ENN Integrity & Compliance Guidelines"

### Successfully issued US\$750mil 2030 due 2.625% coupon offshore Green Bond

According to "ENN Green Finance Framework", proceeds will be used in the financing of green projects, incl. renewables, energy efficiency, pollution control

#### **Green Certification Institutions**





US,



### Helped the society & customers save energy and reduced carbon emission

Performance of Energy Saving and Emission Reduction in 9M 20			
Gas Sales Business	Coal replacement	mil tce	26.71
	Gasoline replacement	mil tons	0.62
	CO <sub>2</sub> emission reduction	mil tons	26.41
"Coal-to-Gas" Business for C/I users	Coal replacement	ktce/day	4.84
	CO <sub>2</sub> emission reduction	kt/day	4.72
Integrated Energy Business	Energy saving	mil tce	1.18
	CO <sub>2</sub> emission reduction	mil tons	3.50

### Outlook

GDP declined by 6.8% in Q1 rebounded to 3.2% growth in Q2, Q3 continued to improve to **4.9%** growth, Q4 GDP growth is expected to return to pre-pandemic level

### Macroeconomic Recovery

- Sept export rose **9.9%** yoy
- China Industrial production activities accelerated, Q3 increased 5.8% yoy

2020 is the critical year to "Winning the Battle for Blue Sky" policy, local governments will continue to enhance environmental protection efforts to achieve the scheduled milestone

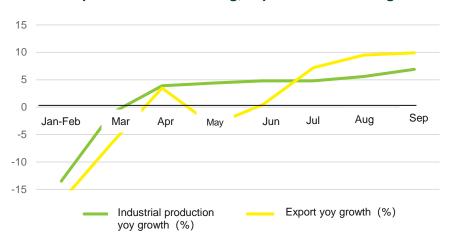
## Supportive > Industry Policies

- Energy transition in China will continue to push natural gas as one of the most important clean energy, to achieve peak carbon emission by 2030 and decline thereafter
- China "Energy Production & Consumption Revolution Strategy" set target to raise gas penetration to 15% in 2030

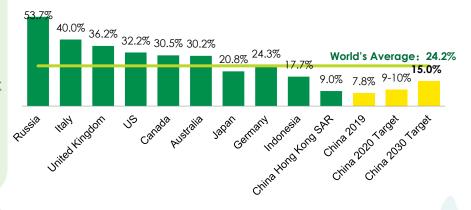
## Diversified > Gas Sources

PipeChina is operational, allowing enterprises to book gas transmission pipelines, storage and LNG receiving capacity

#### Industrial production recovering, export continues to grow



#### China natural gas penetration is lower than world's average





### **Summary**



Strong core businesses growth, FY20 free cash flow expected to reach FY19's level

Robust balance sheet, rising dividend payout

Green financing to enhance ESG performance

Proactively explore hydrogen, renewables utilization, provide zero-carbon energy solutions





## Q&A





## Explore the Application of Zero-carbon Energy – Distributed Solar

- Case Study –Yangkou Distributed Solar Station in Shandong Shouguang
  - Summary
  - Installed capacity: 11.33MW
  - Utilized customer's rooftop of 146,000 m<sup>2</sup>
  - Investment amount: RMB70.98mil
  - Operation: Grid connection & all-on-grid
  - Generation Capacity: 16mil kWh in 2019
  - Tariff Subsidy: RMB0.98/kWh
  - Return: IRR 12%



- Government's front: "14 · 5 Year Plan" is expected to continue to drive the use of clean energy, and to implement renewable power generation quotas and license waiver policies
- Customer's needs: Pressure to digest renewable-generated power, demand for cost reduction and efficiency enhancement
- Competitive Edge:
  - ENN Energy possesses tremendous C/I customers resources
     (>3GW rooftop resources)
  - Gas concession areas, IE projects, and incremental power distribution networks will create synergy, able to reduce operating costs & mitigate receivables issues

### Explore the Application of Zero-carbon Energy – Hydrogen

**Government's front**: China pledged to reach peak level of carbon emission by 2030, and carbon neutral by 2060

Characteristics of H<sub>2</sub>: High heat value, zero emission, burns fast

### Competitive Edge:

- H<sub>2</sub> can be blended into natural gas pipelines at specific concentration (10% or below according to international practice) and pressure, can be supplied to commercial and residential users as fuel, reduce carbon emission
- ENN's technological know-hows of operating CNG &
   LNG transportation & storage provide support to
   develop compressed H<sub>2</sub> or liquified H<sub>2</sub> business
- Possesses resources and technology of natural gas to hydrogen production
- Founding member of "Yangtze River Delta Hydrogen
  Infrastructure Industry Alliance", aims at exploring the
  development of hydrogen refuelling infrastructure following
  the policy of "Yangtze River Delta G60 Hydrogen Corridor"

### Hydrogen Supply Project – A Pharmaceutical Company in Liaoning Huludao

### Summary

- H<sub>2</sub> production capacity: 1,500m³/h
- Customer's need: 12.48mil m³/year
- Use of existing pipelines, factories and land for free, reduced investment cost, revitalized customer's assets
- Investment amount: RMB17.39mil
- Expected return: IRR 20%
- Status: Under construction, expected commencement in March 2021





#### **Disclaimer**

The information provided to you in this presentation does not constitute or form part of any offer for subscription or sale of, or solicitation of any offer to subscribe for or sale of any securities of ENN Energy Holdings Limited (the "Company") nor shall it form the basis of, nor can it be relied on in connection with, any contract or commitment whatsoever.

### **Investor Relations Contact:**

Ms. Shirley Kwok / Ms. Grace Wei / Ms. Olivia Xia

Tel: +852 2528 5666 / +86 316 2599928 Fax: +852 2865 7204

Email: <u>ir@enn.cn</u> Website: <u>www.ennenergy.com</u>

