

Kingsgate consolidated Limited

Transition to Growth Successful Return to Full Capacity

March Our Update 20 April 2009

Disclaimer

Forward Looking Statements:

These materials include forward looking statements. Forward looking statements inherently involve subjective judgment & analysis & are subject to significant uncertainties, risks & contingencies, many of which are outside of the control of, & may be unknown to, the company.

Actual results and developments may vary materially from that expressed in these materials. The types of uncertainties which are relevant to the company may include, but are not limited to, commodity prices, political uncertainty, changes to the regulatory framework which applies to the business of the company & general economic conditions. Given these uncertainties, readers are cautioned not to place undue reliance on such forward looking statements.

Forward looking statements in these materials speak only at the date of issue. Subject to any continuing obligations under applicable law or any relevant stock exchange listing rules, the company undertakes any obligation to publicly update or revise any of the forward looking statements, changes in events, conditions or circumstances on which any such statement is based.

Competent Persons Statement:

Information in this presentation that relates to Exploration Results, Mineral Resource and Ore Reserve estimates, geology, drilling and mineralisation, is based on information compiled by Ron James, who is an employee of the Kingsgate Group and is a member of The Australasian Institute of Mining and Metallurgy. Ron James is a Competent Person under the meaning of the JORC Code with respect to Exploration Results, Mineral Resource and Ore Reserve estimates, geology, drilling and mineralisation being presented. He has given his consent to the Public Reporting of these statements concerning Exploration Results, Mineral Resource and Ore Reserve estimates, geology, drilling and mineralisation, and is in agreement with the contents and format of this presentation.

Reporting on Exploration Targets:

Any statement or information relating to the potential quantity and grade of an exploration target, specifically the Chokdee Prospect, is based on recent public announcements and is conceptual in nature. There has been insufficient exploration to define a Mineral Resource and it is uncertain if further exploration will result in the determination of a Mineral Resource.

Kingsgate's Value Drivers

Cold Production Increasing *Full capacity reached - Mar Qtr *125-150,000 oz/yr rate *Cash costs <US\$350/oz in CY09 *Large expanding asset *****Growing reserves / resources *****Expanding to double throughput **Solid balance sheet & cashflow** *Major new discovery in Gold Belt



Growing Thai Gold Chatree North

* Thai focus - listed in ASX 200 * Key asset - Chatree Gold Mine ***** Gold producer for 7 years * Mine life a further 7-10+ years * Rural area; good infrastructure US\$30 million debt facility ***** Drawn, but net cash positive * ASX:KCN Mkt Cap: ~A\$500M Shares: 96 million + 6M options * Held: 15% USA, 25% Europe, 5% Asia, 49% Aust, 6% Directors



Freduction Ramp-up Success

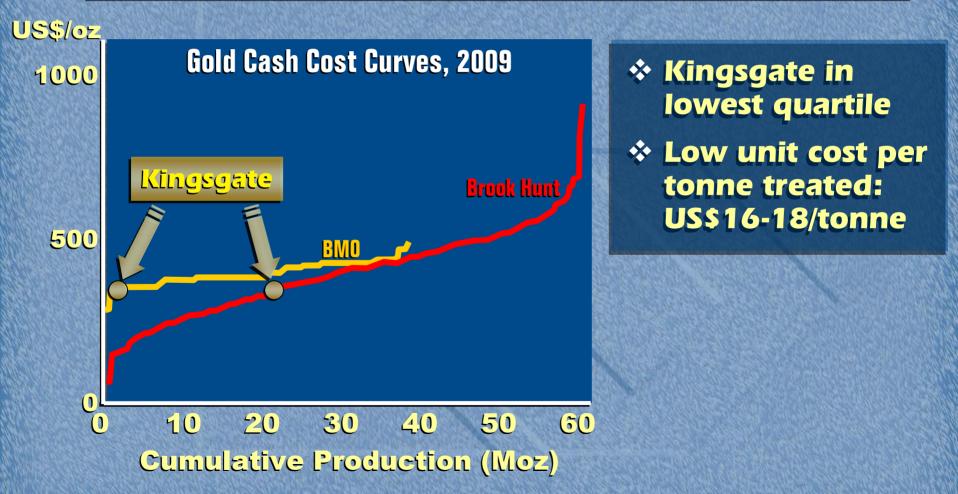
Successful Ramp-up 150,000ozs Jan-Dec'09 Increased grade ~2g/t Dec Qtr'08 Production: 12,771 ozs Mar Qtr'09 Production: 32,992 ozs Mar Qtr'09 Cash Costs: US\$364/oz Grade increased: 1.1 to 1.7 to ~2g/t Plant at full capacity: 2.6 Mtpa rate CY'09 F'cast: 150,000oz @US\$350/oz



New mining areas opening up

Operating Cash Costs

Kingsgate <US\$350/oz during CY2009



Source: BMO "Global Metals & Mining", Feb 09. BMO Universe & Brook Hunt Cost Curves.

Access to Higher Grades

Mining A Pit & C North Higher grades in June Otr Increased production Lower costs

Never Drilled

Fre 2002

Higher grades at A Hill lift head grade Resource Devel drilling on West side of hill

C North high grades (>3g/t) commence late in April'09

Mining

Drilling 30m@5.1g/t



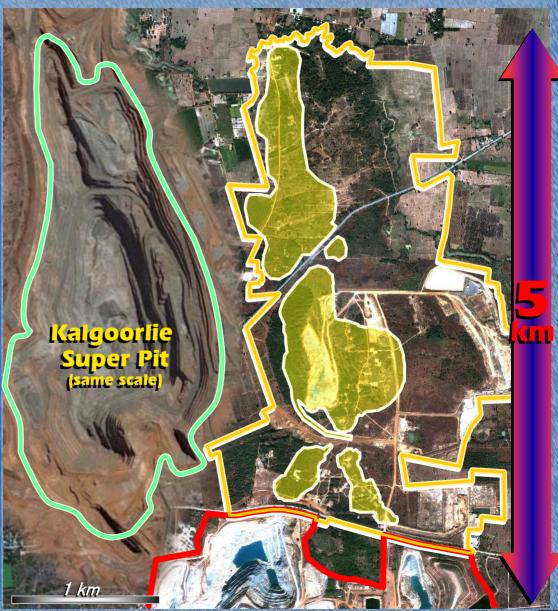
Quality Asset - Chatree Nth

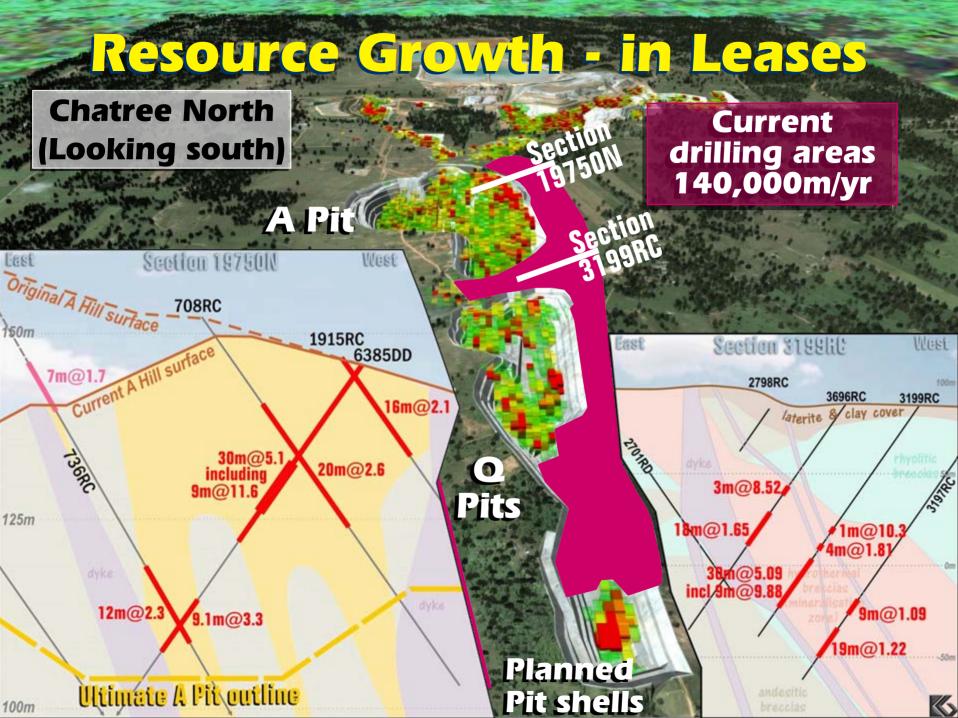
- Average LARGE gold deposits are ~4 Moz
- Chatree system ~5 Moz (incl. mined to date)
- Drilling will increase Resources/Reserves
- Pits could become a Thai Super Pit

Current status:

- * 1.4Moz Reserve
- 3.2Moz Resource

Ore Reserve (JORC) Jun'08 33.9Mt @ 1.2g/t Au, 12g/t Ag Mineral Resource – Jun'08 81.0Mt @ 1.2g/t Au, 10g/t Ag





3D Section, "A" Fit



Current drilling



The second se

Resource 'A' Pit1.8 Moz GoldReserve 'A' Pit1.1 Moz Gold

30m @ 16g/t gold 12m @ 30g/t gold + 300g/t silver Higher grade underground potential

Expansion: De-risking Process

Review underway - revised capex scheduled for June
 Proposal finalised in Sept Otr
 Already purchased grinding mills – delivery pre-June

Plant Expansion + 2.6 mtpa



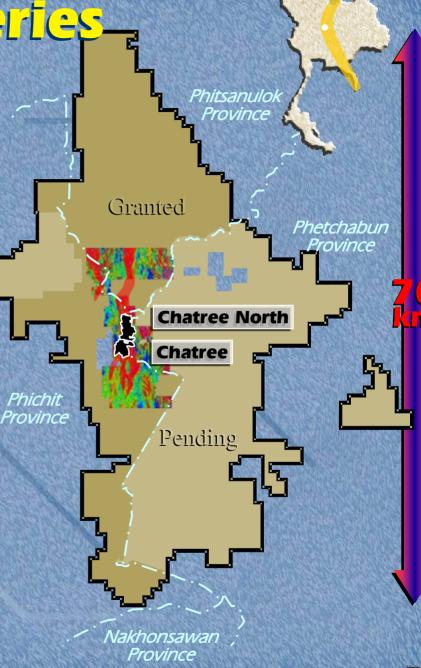
Current Plant 2.4 mtpa

Expanded Total 5 mtpa



New Discoveries-

* Regional drilling started * US\$6m/year budget Chokdee - New discovery with Chatree size potential Discovery made in initial drilling of key target * Large gold-in-soil anomaly: potential open cut mine ***** Several drill ready targets Potential for further discoveries in gold belt



Chokdee Prospect - Chatree Size?

Chatree Resource Growth

5-km

Chatree

------3 km------



7 KM

1.2Moz20002.0Moz2003

3.6Moz

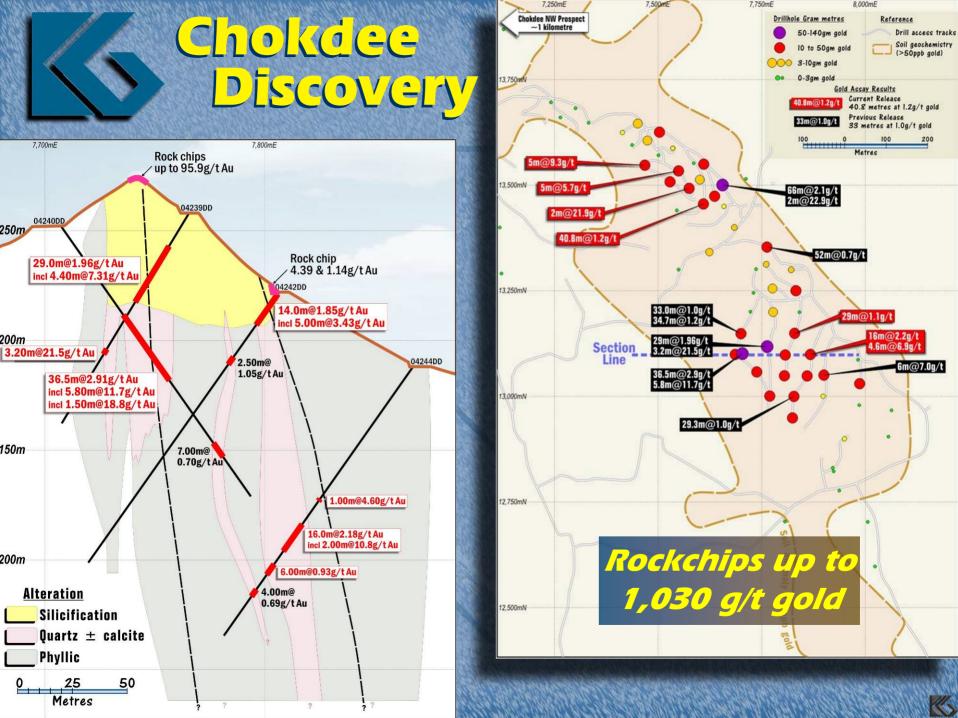
4.6Moz 2006

2005

Potential 5-10Moz

Current drilling

> Soil Geochemical Anomalies



Competitive Advantages

Robust Deposit – Organic growth ***** Simple metallurgy ***** Low cost discovery ounces Lowest Quartile of Cost Curve ***** Lower input costs * Grid Power - US7.5c/Kwh ***** Skilled manufacturing- "Buy Thai" * Labour – Skilled & available Good infrastructure; Not remote **Cool support industries locally** * Social License to Operate ***** Opens doors in SE Asia



Excellent Track Record

- World's Safest Gold Mine
 AusIMM award
- * World's best ISO standards
- Only mining company granted Social Accountability SA8000
- * Zero Environmental Incidents
- Community projects
- Training focus 99% Thai
 23% women in management
 High quality, stable workforce











Future's Improving

Production Growth Higher Grades Successful Ramp-up Higher Production during June Otr Costs to reduce to <US\$350/oz

Resource Growth Extend mining areas

Drilling extensions to orebodies Areas have never been drilled Resource growth within leases

New Discoveries Chokdee Prospect 1st of Several

New discovery: Potential to be larger than Chatree Several other drill ready targets

www.kingsgate.com.au

