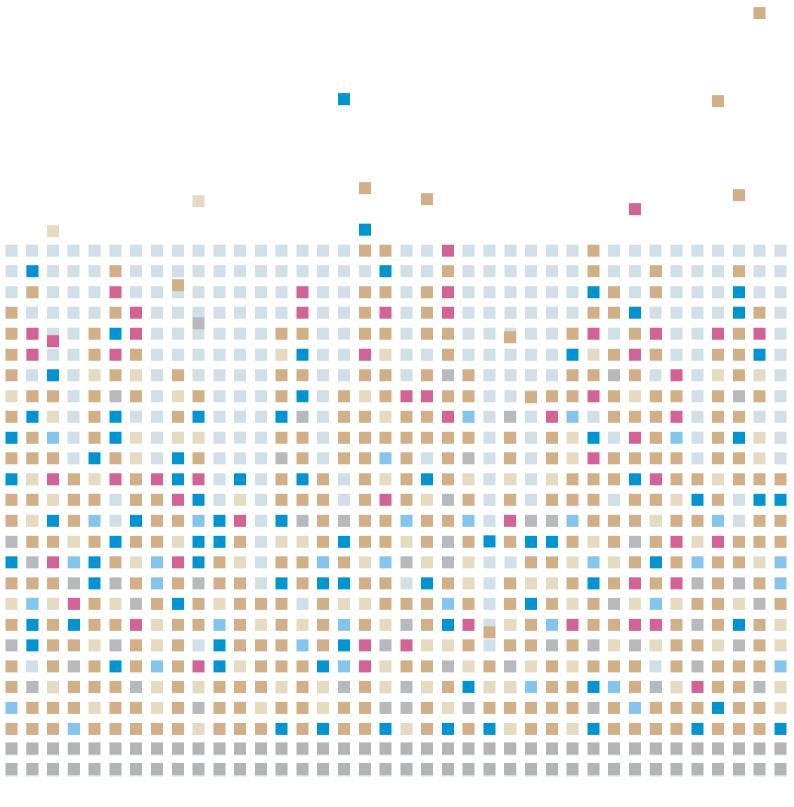
ALLIED PROPERTIES (H.K.) LIMITED

聯合地產(香港)有限公司

(Stock Code 股份代號:56)



Contents

	Page
Corporate Information	3
Chairman's Statement	4
Review of Operations	5
Profile of Directors and Senior Management	12
Corporate Governance Report	14
Directors' Report	24
Independent Auditor's Report	61
Consolidated Income Statement	63
Consolidated Statement of Comprehensive Income	65
Consolidated Statement of Financial Position	66
Statement of Financial Position	68
Consolidated Statement of Changes in Equity	69
Consolidated Statement of Cash Flows	70
Notes to the Consolidated Financial Statements	73
Financial Summary	205
Particulars of Major Properties	206

BOARD OF DIRECTORS

Arthur George Dew

Chairman and Non-Executive Director

Lee Seng Hui

Chief Executive and Executive Director

Li Chi Kong

Executive Director

Mark Wong Tai Chun

Executive Director

John Douglas Mackie

Independent Non-Executive Director

Steven Samuel Zoellner

Independent Non-Executive Director

Alan Stephen Jones

Independent Non-Executive Director

EXECUTIVE COMMITTEE

Lee Seng Hui Chairman Li Chi Kong

Mark Wong Tai Chun

REMUNERATION COMMITTEE

Alan Stephen Jones Chairman Arthur George Dew John Douglas Mackie Steven Samuel Zoellner

AUDIT COMMITTEE

Alan Stephen Jones Chairman Arthur George Dew John Douglas Mackie Steven Samuel Zoellner

BANKERS

Bank of China (Hong Kong) Limited CITIC Bank International Limited Fubon Bank (Hong Kong) Limited Public Bank (Hong Kong) Limited Standard Chartered Bank (Hong Kong) Limited Wing Hang Bank, Limited

REGISTERED OFFICE

22nd Floor

Allied Kajima Building 138 Gloucester Road

Wanchai Hong Kong

Tel: 2519 2288

Fax : 2598 5518 / 2598 0419 E-mail : contactapl@aphk.com

SHARE REGISTRAR

Computershare Hong Kong Investor Services Limited Shops 1712-1716 17th Floor Hopewell Centre 183 Queen's Road East Wanchai Hong Kong

COMPANY SECRETARY

Winnie Lui Mei Yan

AUDITOR

Deloitte Touche Tohmatsu

SOLICITORS

Fred Kan & Co. Mallesons Stephen Jaques P. C. Woo & Co.

STOCK CODE

56

WEBSITES

http://www.alliedproperties.com.hk http://www.irasia.com/listco/hk/alliedproperties/index.htm

4 Chairman's Statement

I am pleased to present to shareholders of Allied Properties (H.K.) Limited ("Company") the annual results of the Company and its subsidiaries (collectively the "Group") for the year 2010. The performance of the Group this year has been very pleasing as all of the Group's core operating divisions continued to deliver solid performances.

FINANCIAL RESULTS

For the year ended 31st December, 2010, the Group's revenue (including continuing and discontinued operations) was HK\$4,589.2 million (2009: HK\$4,473.7 million). Profit attributable to the owners of the Company (including continuing and discontinued operations) was HK\$3,003.1 million in 2010, an increase of 63% as compared to HK\$1,840.3 million in 2009. The earnings per share (including continuing and discontinued operations) increased to HK45.11 cents, as compared to HK31.20 cents in 2009.

DIVIDEND

The Board has recommended a final dividend of HK3 cents per share for the year ended 31st December, 2010 (2009: HK1.5 cents per share) payable to the shareholders of the Company ("Shareholders") whose names appear on the register of members of the Company on Wednesday, 1st June, 2011.

CLOSURE OF REGISTER OF MEMBERS

The register of members of the Company will be closed from Friday, 27th May, 2011 to Wednesday, 1st June, 2011 (both days inclusive), during which period no transfer of shares of the Company will be registered. In order to qualify for the final dividend, all transfer forms accompanied by the relevant share certificates must be lodged with the Company's share registrar, Computershare Hong Kong Investor Services Limited of Shops 1712-1716, 17th Floor, Hopewell Centre, 183 Queen's Road East, Wanchai, Hong Kong for registration not later than 4:30 p.m. on Thursday, 26th May, 2011. Subject to approval by the Shareholders at the forthcoming annual general meeting of the Company, dividend warrants are expected to be despatched to the Shareholders by post on or around Thursday, 30th June, 2011.

FUTURE PROSPECTS

The "Review of Operations" by the Chief Executive, which immediately follows this statement, incorporates the Group's business outlook for the future.

APPRECIATION

We have experienced a rewarding year in 2010. The Group expects there will be various challenges ahead. We believe that with its prudent strategy, and the dedication, loyalty, professionalism of its staff, the Group is well prepared to meet these challenges in 2011. I would like to express the Group's appreciation for the efforts of our staff and look forward to their continued support. I would also like to thank my fellow Directors, our professional advisors and our Shareholders for their support during the year.

Arthur George Dew

Chairman

Hong Kong, 30th March, 2011

INTRODUCTION

The core businesses of the Company and its subsidiaries and associates consist of property investment, property development, hospitality related activities and financial services. The Company is a subsidiary of Allied Group Limited ("Allied Group"). The Company's interests in property investment and development and hospitality related activities in Hong Kong are mainly held through its wholly owned subsidiaries or the 50% owned Allied Kajima Limited ("Allied Kajima"), and in respect of property investment and development and hospitality related activities in The People's Republic of China ("PRC"), through Tian An China Investments Company Limited ("Tian An"), being an associate held by the Company. The Company's financial services business is mainly conducted through the Company's 62.72% holding in Sun Hung Kai & Co. Limited ("Sun Hung Kai") as well as Sun Hung Kai's effective 58.18% holding in United Asia Finance Limited ("UAF"). Allied Overseas Limited ("AOL", previously known as Quality HealthCare Asia Limited), a 69.76% subsidiary of the Company, is engaged in the business of provision of elderly care services.

FINANCIAL REVIEW

Financial Results

The revenue of the Group for 2010 (including continuing and discontinued operations) was HK\$4,589.2 million, which was a slight increase of 2.6% when compared with the year 2009.

The profit attributable to the owners of the Company (including continuing and discontinued operations) amounted to HK\$3,003.1 million, as compared to HK\$1,840.3 million in 2009. The earnings per share (including continuing and discontinued operations) amounted to HK45.11 cents (2009: HK31.20 cents).

The increase in profit attributable to owners of the Company was mainly due to:

- 1. Profit on disposal of medical and associated health services businesses by AOL. The profit attributable to the owners of the Company amounted to HK\$736.3 million;
- 2. Increase in contributions from investment, broking and finance division as well as the consumer finance division; and
- 3. Increase in profit of listed associate, Tian An, together with increase in attributable percentage shareholding in Tian An during the year.

Material Acquisitions and Disposals

- (a) In April 2010, Sun Hung Kai disposed of 49% ownership interest in a wholly-owned subsidiary engaging in leveraged foreign exchange trading business at a consideration of HK\$141.1 million. The Group recognised a gain of HK\$29.3 million in the disposal.
- (b) On 28th June, 2010, China Elite Holdings Limited ("China Elite"), a wholly-owned subsidiary of the Company completed the acquisition of Sun Hung Kai's entire interest in an associate, Tian An, representing approximately 38.06% of the issued share capital of Tian An. The consideration of the acquisition was a share entitlement note ("SEN"), which conferred the right to call for the issue of 2,293,561,833 fully paid shares of the Company ("Shares"). Immediately upon receipt of the SEN, Sun Hung Kai distributed a special dividend by way of distribution in specie, 1.309 fully paid Shares under the SEN for each share of Sun Hung Kai. At the time of the distribution by Sun Hung Kai, the Company and its subsidiaries collectively held the right to a total entitlement to 1,429,277,678 of the 2,293,561,833 Shares which were immediately cancelled on distribution of the SEN. Accordingly, only 864,284,155 Shares were issued and allotted to Sun Hung Kai's shareholders other than the Company, China Elite or any other subsidiaries of the Company. Immediately upon completion of the acquisition of Tian An by China Elite and issue of Shares under the SEN by the Company, the effective shareholding in Tian An of the Group increased from approximately 23.72% to approximately 38.06%.

The loss on disposal of Tian An of HK\$159.3 million recorded by Sun Hung Kai was reversed at Group level as the transaction is an intragroup transaction and the loss recorded by Sun Hung Kai was regarded as unrealised at Group level. A difference of HK\$177.3 million between consideration and the increase in effective interest in the associate attributable to the Group, by which the non-controlling interests are adjusted, was recognised directly in equity attributable to owners of the Company.

Details regarding the acquisition and the issue of Shares are contained in the circular of the Company dated 24th May, 2010.



FINANCIAL REVIEW (CONT'D)

Material Acquisitions and Disposals (Cont'd)

(c) On 8th October, 2010, AOL entered into a share sale agreement to dispose of its 100% shareholding in a group of subsidiaries, representing AOL's entire interest in medical and associated health services businesses ("Disposal"). The Disposal was completed on 30th November, 2010. Further details of the Disposal are set out in the circular of AOL dated 2nd November, 2010.

Apart from the above, there were no material acquisitions or disposals of subsidiaries, associated companies or jointly controlled entities during the period.

Financial Resources, Liquidity and Capital Structure

At the end of the reporting period, the current ratio (current assets/current liabilities) of the Group was 2.9 times, which increased from the 1.5 times applicable at the end of the preceding year.

At the end of the reporting period, the Group's net borrowings amounted to HK\$2,546.3 million (2009: HK\$4,476.1 million), representing bank and other borrowings, amounts due to fellow subsidiaries, financial liabilities portion of mandatory convertible notes ("MCN") being the accrued effective interest and bonds held by a fellow subsidiary totalling HK\$6,900.8 million (2009: HK\$6,300.5 million) less bank deposits, bank balances, treasury bills and cash of HK\$4,354.5 million (2009: HK\$1,824.4 million) and the Group had equity attributable to owners of the Company of HK\$17,359.5 million (2009: HK\$12,641.3 million). Accordingly, the Group's gearing ratio of net borrowings to equity attributable to owners of the Company was 14.7% (2009: 35.4%).

	31/12/2010 HK\$ Million	31/12/2009 HK\$ Million
Bank loans and overdrafts are repayable as follows:		
On demand or within one year	1,625.4	2,153.0
More than one year but not exceeding two years	522.6	252.6
More than two years but not exceeding five years	2,167.8	155.0
Bank loans with a repayment on demand clause are repayable as follows:		
Within one year	851.3	780.9
More than one year but not exceeding two years	41.8	253.2
More than two years but not exceeding five years	180.5	447.8
	5,389.4	4,042.5
Other borrowings repayable on demand or within one year	8.3	8.5
Other borrowings with a repayment on demand clause are repayable as follows: Within one year	143.9	156.3
More than one year but not exceeding two years	23.6	10.2
More than two years but not exceeding two years More than two years but not exceeding five years	23.0	22.8
Amounts due to fellow subsidiaries	757.1	1,560.2
Bonds held by a fellow subsidiary repayable within five years	500.0	500.0
bolids field by a fellow subsidiary repayable within five years		
	1,432.9	2,258.0
	6,822.3	6,300.5

The banking facilities of the Group are reviewed from time to time and new banking facilities will be obtained or renewed to meet the funding requirements for capital commitments, investments and operations of the Group.



FINANCIAL REVIEW (CONT'D)

Financial Resources, Liquidity and Capital Structure (Cont'd)

Financial liabilities portion of MCN being the accrued effective interest at the end of the reporting period:

	HK\$ Million
Current portion Non-current portion	32.6
Non-current portion	45.9
	78.5

Other than the MCN, most of the bank and other borrowings of the Group, the amount due to a fellow subsidiary and the bonds held by a fellow subsidiary are charged at floating interest rates. There are no known seasonal factors in the Group's borrowing profile.

Risk of Foreign Exchange Fluctuation

The Group is required to maintain foreign currency exposure to cater for its recurring operating activities and present and potential investment activities, meaning it will be subject to reasonable exchange rate exposure. However, the Group will closely monitor this risk exposure as required.

Contingent Liabilities

Details of contingent liabilities are set out in note 49 to the consolidated financial statements.

Material Litigation Update

- (a) On 14th October, 2008, a writ of summons was issued by Sun Hung Kai Investment Services Limited ("SHKIS"), a wholly-owned subsidiary of Sun Hung Kai, in the High Court of Hong Kong against Quality Prince Limited, Allglobe Holdings Limited, the Personal Representative of the Estate of Lam Sai Wing, Chan Yam Fai Jane ("Ms. Chan") and Ng Yee Mei ("Ms. Ng"), seeking recovery of (a) the sum of HK\$50,932,876.64; (b) interest; (c) legal costs; and (d) further and/or other relief. Having sold collateral for the partial recovery of the amounts owing, SHKIS filed a Statement of Claim in the High Court of Hong Kong on 24th October, 2008 claiming (a) the sum of HK\$36,030,376.64; (b) interest; (c) legal costs; and (d) further and/or other relief. Summary judgment against all the defendants was granted by Master C Chan on 25th May, 2009, but judgment with respect to Ms. Chan and Ms. Ng only was overturned on appeal by the judgment of Suffiad J dated 7th August, 2009. SHKIS' appeal of that judgment to the Court of Appeal was heard on 6th May, 2010, and was dismissed. The trial will be heard on a date to be fixed.
- (b) Details of proceedings relating to Chang Zhou Power Development Company Limited, a mainland PRC joint venture, are set out in paragraph (b) of note 49 to the consolidated financial statements on the "Contingent Liabilities".

Pledge of Assets

Details regarding pledge of assets are set out in note 53 to the consolidated financial statements.

OPERATIONAL REVIEW

Properties

Hong Kong

- The Group achieved a slight increase in total rental income on its property portfolio.
- Hotel operation improved as a result of recovery of tourist industries from 2009.
- The net gain in value of the Group's property portfolio for the full year was HK\$871.3 million, as compared to HK\$994 million in 2009.
- Allied Kajima, 50% indirectly owned by the Group and holding various properties including Allied Kajima Building, Novotel Century Hong Kong hotel and Sofitel Philippine Plaza Hotel, contributed a profit increase of 29% compared to 2009. The increase was mainly due to revaluation of its investment properties and a commendable performance by Novotel Century Hong Kong hotel which recorded significantly higher occupancies and average room rates.

Mainland PRC

- The profit attributable to owners of Tian An was HK\$1,432.5 million (2009: HK\$1,067.4 million), representing a 34% increase over 2009.
- Rental income of Tian An increased by 60%.
- Tian An has continued to dispose of non-core assets. Gain on disposal of subsidiaries amounted to HK\$613.7 million.
- Profit attributable to the owners of Tian An arising from the Shanghai Allied Cement factory site relocation compensation was HK\$192.6 million, after deducting the income taxation and income attributable to the non-controlling interests. Shanghai Allied Cement factory will be rebuilt in the Pudong District of Shanghai subsequent to the confirmation of site area with the government.
- Tian An currently has an attributable GFA landbank of approximately 6,597,200 m², consisting of 333,900 m² of completed investment properties and 6,263,300 m² of properties under construction and for development.
- Tian An will continue to adjust through acquisitions and disposals the quality of its landbank and sale of end products to balance the demands of short term returns and long term capital appreciation.

Financial Services

Broking and finance

- Sun Hung Kai, the Group's broking and finance arm, recorded a profit attributable to its owners of HK\$1,087.7 million (2009: HK\$1,258.4 million).
- Sun Hung Kai disposed of its entire 38.06% stake in Tian An to a wholly-owned subsidiary of the Company. The entire consideration of HK\$3.8 billion received in the form of shares in the Company was subsequently distributed to its shareholders. It should be noted that this group reorganisation is an intragroup transaction and the loss recorded by Sun Hung Kai on its disposal of Tian An was reversed at Group level.
- Sun Hung Kai's five core businesses, namely, Wealth Management & Brokerage, Asset Management, Corporate Finance, Consumer Finance and Principal Investments continued to perform well in 2010 despite the uncertain business environment.



OPERATIONAL REVIEW (CONT'D)

Financial Services (Cont'd)

Broking and finance (Cont'd)

- Sun Hung Kai continued to invest and build up its business platform through selective strategic relationships. The recent alliance with CVC Capital Partners, one of the world's largest private equity firms, has provided financial capital as well as access to wide ranging industry networks and investment experience.
- The establishment of a strategic partnership with EK Immigration Consulting Limited and the launch of the dedicated brand, SHK Private, were both direct towards servicing demands from high net worth individuals originating from China looking to emigrate to Hong Kong and globally and customers seeking high end services.
- Sun Hung Kai's strategic partnership in foreign exchange with Australian-based Macquarie Bank led to a number of initiatives in forex business including the launch of FX Trader Pro in September 2010.
- Sun Hung Kai completed its relocation of various offices to The Lee Gardens in Causeway Bay in January 2011. The centralization of most of its business units within the same building facilitates improved productivity and efficiency.

Consumer finance

- UAF delivered another record set of strong financial results. The consumer finance gross loan principal balance as at 31st December, 2010 increased by 20% to HK\$5.9 billion (31st December, 2009: HK\$4.9 billion), with growth accelerating towards the end of the year.
- UAF's loan business in mainland China was the main driver of this growth. UAF in Shenzhen has developed into a growing profit contributor after its third year of operation. 8 branches were added in Shenzhen during the year, bringing the number of branches in Shenzhen to a total of 28.
- UAF has been granted licences to operate in six other cities or provinces, marking an important step in its national expansion. Shenyang and Chongqing branches commenced businesses in the first half of 2010 and Tianjin and Chengdu followed in the second half of the year. Expansion continues into 2011 with more branch openings in Kunming and Dalian.
- The loan business in Hong Kong also saw healthy growth during 2010. The Hong Kong economy benefited substantially from robust retail consumption and the strengthening of consumer confidence. UAF had a total of 43 branches in Hong Kong at the end of 2010.
- UAF re-launched the "SHK Finance" brand in the fourth quarter of 2010 to target mortgage loan business. A new service centre at Langham Place, Mongkok, was opened and its loan generation performance was satisfactory.
- China will be the major growth driver going forward, while UAF continues to consolidate its market leading position in Hong Kong.
- Included in UAF's results were also the non-cash amortisation charges of HK\$174.7 million (2009: HK\$181.1 million) on intangible assets, arising from Sun Hung Kai's acquisition of its interest in UAF in 2006. On a stand alone basis, UAF's after tax profit set a new record of HK\$794 million. That said, this is lower than the forecast level of HK\$1,001.5 million which was projected when Sun Hung Kai acquired UAF in 2006. In spite of the strong performance in 2010, the difference from the forecast reflected lower interest yields, higher impairment allowances on loans, and an increase of operating overheads resulting from the additional establishment costs relating to the rapid expansion of UAF's China business. The Group remains confident in UAF's long term growth prospects and business.



OPERATIONAL REVIEW (CONT'D)

Investments

AOL

- Profit attributable to owners of AOL amounted to HK\$1,463.4 million, compared to HK\$75.9 million in 2009. The substantial increase in profit was inclusive of a gain on disposal of the medical and associated health services businesses of HK\$1,428.3 million.
- AOL is now in a position to continue to operate and develop its elderly care business in Hong Kong and to acquire or develop both healthcare businesses and elderly care businesses in the PRC and elsewhere as well as to diversify into other business sectors in Hong Kong, the PRC and elsewhere.

EMPLOYEES

The total number of staff of the Group as at 31st December, 2010 was 4,009 (2009: 4,270). Total staff costs (including continuing and discontinued operations), including Directors' emoluments, amounted to HK\$983.7 million (2009: HK\$949.5 million). The Group reviews remuneration packages from time to time. In addition to salary payments, other staff benefits include contributions to employee provident funds, medical subsidies and a discretionary bonus scheme.

MANAGEMENT OF RISKS

Financial Services Business

Policies and Procedures

The Group applied a comprehensive risk management framework during 2010. Risk management policies and procedures are regularly reviewed and updated to reflect changes based on market conditions and the Group's business strategy. The risk management committee is a standing committee reporting to the respective board of directors. It helps to scrutinise risk-related policies that promote proper monitoring and control of all major risks arising from the Group's business activities, external changing risks and regulatory environment.

Financial Risk

The Group's financial risk management is discussed and outlined in note 47c to the consolidated financial statements, covering areas of market risk (equity, interest rate and foreign exchange risk), credit risk and liquidity risk

Operational Risk

Operational risk is defined as the risk of losses resulting from inadequate or failed internal processes, people or systems or from external events. The Group also extends operational risk to cover potential losses arising from legal and compliance breaches. Operational risk is reduced and controlled through establishing robust internal controls, clear lines of responsibility, proper segregation of duties and effective internal reporting and contingency planning. It is the Group's corporate culture that the business and operating line managements are fully aware and responsible for managing and reporting operational risks specifically related to their business units on a day-to-day basis. There are periodic monitoring and ongoing reviews conducted by respective compliance and internal audit teams, which act independently and report regularly to the Group's senior management.

MANAGEMENT OF RISKS (CONT'D)

Financial Services Business (Cont'd)

Reputational Risk

Reputational risk is the risk related to the trustworthiness of business, which relates to declines in the customer base, revenue erosion, costly litigation and destruction of shareholder value and/or damage of company reputation as a whole. The Group has adopted a comprehensive approach in managing reputational risks through sound corporate governance practices. Group employees and sales personnel are provided with adequate and comprehensive training; operating procedures manuals are regularly updated; and responsibilities and duties are properly segregated with the internal control functions reporting directly to the relevant senior management and audit committees.

BUSINESS OUTLOOK

Looking forward, the year 2011 presents various challenges such as geo-political uncertainty in North Africa and the Middle East, possible slower growth in China, monetary tightening in Europe and the unknown effects arising from the recent earthquakes and tsunami in Japan. The Group is also aware that interest rates cannot stay low for a prolonged period with inflation remaining a persistent problem. The Group will continue to monitor market changes closely and will implement prudent strategies as appropriate to address any changes with the aim of maximizing returns to our shareholders.

APPRECIATION

The Board would like to thank all the staff for achieving the commendable results for 2010, and would like to express appreciation to the shareholders for their continual support.

Lee Seng Hui *Chief Executive*

Hong Kong, 30th March, 2011

ARTHUR GEORGE DEW

Mr. Arthur George Dew, aged 69, was appointed the Chairman and a Non-Executive Director of the Company in January 2007. He graduated from the Law School of the University of Sydney, Australia, and was admitted as a solicitor and later as a barrister of the Supreme Court of New South Wales, Australia. He is currently a non-practising barrister. He has a broad range of corporate and business experience and has served as a director, and in some instances chairman of the board of directors, of a number of public companies listed in Australia, Hong Kong and elsewhere. He is also the chairman and a non-executive director of each of Allied Group Limited ("AGL") and Allied Overseas Limited ("AOL", formerly known as Quality HealthCare Asia Limited ("QHA")) and a non-executive director of SHK Hong Kong Industries Limited ("SHK HK IND").

LEE SENG HUI

Mr. Lee Seng Hui, aged 42, was appointed the Chief Executive and an Executive Director of the Company in June 2010. He graduated from the Law School of the University of Sydney with Honours. Previously, he worked with Baker & McKenzie and N M Rothschild & Sons (Hong Kong) Limited. Mr. Lee is the chief executive and an executive director of AGL and the chairman and a non-executive director of Tian An China Investments Company Limited ("TACI"). He is also a non-executive director of each of APAC Resources Limited ("APAC Resources"), Mount Gibson Iron Limited ("Mount Gibson") and Tanami Gold NL ("Tanami Gold"), the shares of Mount Gibson and Tanami Gold being listed on the Australian Securities Exchange. Mr. Lee was previously the chairman and an executive director of Yu Ming Investments Limited ("YMI", now known as SHK HK IND).

LI CHI KONG

Mr. Li Chi Kong, aged 57, was appointed the Financial Controller and an Executive Director of the Company in August 1997 and October 1999 respectively. He resigned as the Company Secretary of the Company in July 2010. Mr. Li graduated from the University of Edinburgh in Scotland with a Bachelor's Degree of Science and obtained a Post-graduate Diploma in Accounting from Heriot-Watt University in Edinburgh. He is a member of the Institute of Chartered Accountants of Scotland and a fellow of the Hong Kong Institute of Certified Public Accountants. He has broad experience in the finance and accounting field, having worked in two major audit firms and as group financial controller for several sizeable listed companies in Hong Kong. He is also the group financial controller of AGL. He was previously an executive director of TACI.

MARK WONG TAI CHUN

Mr. Mark Wong Tai Chun, aged 46, was appointed an Executive Director of the Company in June 2010. He has a Master's Degree in Business Administration and is a fellow of the Hong Kong Institute of Certified Public Accountants, the Association of Chartered Certified Accountants, The Institute of Chartered Secretaries and Administrators and The Hong Kong Institute of Chartered Secretaries. He was the financial controller of other listed companies in Hong Kong. He is also an executive director of AOL and was appointed the chief executive officer of AOL in November 2010. He is also an executive director of SHK HK IND and the director of investment of AGL. Mr. Wong was previously an alternate director to Mr. Arthur George Dew in YMI (now known as SHK HK IND).

JOHN DOUGLAS MACKIE

Mr. John Douglas Mackie, aged 82, was appointed an Independent Non-Executive Director of the Company in February 2004. He is the founder and chairman of JDM Associates Limited, and was a major shareholder of a group of companies which is a leading distributor of sports and leisure merchandise in Hong Kong. Graduated from the University of Western Australia and Harvard Business School, Mr. Mackie has over fifty years of performance orientated experience as chief executive officer and lately sole proprietor serving in general, marketing consultancy and representation, and has had extensive experience and successes in agency distribution, manufacturing – proprietary and franchised retailing – supermarket, drugstore specialised products and sourcing. He is also an independent non-executive director of AGL.

STEVEN SAMUEL ZOELLNER

Mr. Steven Samuel Zoellner, aged 41, was appointed an Independent Non-Executive Director of the Company in September 2004. He graduated from the Scots College in Sydney, Australia and completed a real estate licensing course. Mr. Zoellner has been a real estate agent since 1987 and has extensive experience in the industry. Mr. Zoellner has been involved in some of the more prominent upper end residential sales and development sites in Australia. He has previously owned Elders Double Bay for the provision of a variety of real estate services which he sold in the year 2000. Since 2002, he has been the principal of Laing & Simmons Double Bay which consistently sells the most exclusive real estate in Australia.

ALAN STEPHEN JONES

Mr. Alan Stephen Jones, aged 68, was appointed an Independent Non-Executive Director of the Company in January 2006. Mr. Jones, a chartered accountant, has extensive experience in management, administration, accounting, property development, carpark management, finance and trading, and has been involved in successful mergers and acquisitions of a number of public companies in Australia and internationally. Mr. Jones is an independent non-executive director of each of AGL and Sun Hung Kai & Co. Limited. He is also a non-executive director of each of Mount Gibson and Mulpha Australia Limited and is the chairman and a non-executive director of IFC Capital Limited ("IFC Capital"), the shares of Mount Gibson and IFC Capital being listed on the Australian Securities Exchange. He was previously an independent non-executive director of APAC Resources.

WU KWAN YET

Mr. Wu Kwan Yet, aged 46, joined the Company in 1998 and is a qualified accountant of the Company. He obtained a Master's Degree in Professional Accounting from The Hong Kong Polytechnic University in 2001 and is a fellow of the Association of Chartered Certified Accountants and a member of the Hong Kong Institute of Certified Public Accountants.

WINNIE LUI MEI YAN

Ms. Winnie Lui Mei Yan, aged 36, was appointed the Company Secretary of the Company on 31st March, 2011. She holds a Master's Degree in Business Administration and is an associate member of The Institute of Chartered Secretaries and Administrators and The Hong Kong Institute of Chartered Secretaries. She was appointed the company secretary of AGL in September 2008 and QHA (now known as AOL) in September 2010 respectively.

Corporate Governance Report

The Company is committed to maintaining a high standard of corporate governance within a sensible framework with an emphasis on the principles of transparency, accountability and independence. The board of directors of the Company ("Board") believes that good corporate governance is essential to the success of the Company and the enhancement of shareholders' value.

CODE ON CORPORATE GOVERNANCE PRACTICES

In the light of the Code on Corporate Governance Practices ("CG Code") contained in Appendix 14 of the Rules Governing the Listing of Securities on The Stock Exchange of Hong Kong Limited ("Listing Rules"), the Board has reviewed the corporate governance practices of the Company with the adoption of the various enhanced procedures which are detailed in this report. The Company has applied the principles of, and complied with, the applicable code provisions of the CG Code during the year ended 31st December, 2010, except for certain deviations as specified with considered reasons for such deviations as explained below. The Board will review the current practices at least annually, and make appropriate changes if considered necessary.

THE BOARD

14

The Board currently comprises seven directors ("Directors") in total, with three Executive Directors, one Non-Executive Director and three Independent Non-Executive Directors ("INEDs"). The composition of the Board during the year and up to the date of this report is set out as follows:

Executive Directors: Lee Seng Hui (*Chief Executive*)

(appointed on 18th June, 2010)

Li Chi Kong

Mark Wong Tai Chun

(appointed on 18th June, 2010)

Patrick Lee Seng Wei

(former Chief Executive, retired on 18th June, 2010)

Non-Executive Directors: Arthur George Dew (Chairman)

Henry Lai Hin Wing

(resigned on 18th June, 2010)

Steven Lee Siu Chung

(retired on 18th June, 2010)

INEDs: John Douglas Mackie

Steven Samuel Zoellner Alan Stephen Jones

The brief biographical details of the Directors are set out in the Profile of Directors and Senior Management on pages 12 and 13.

During the year, the Non-Executive Directors (a majority of whom are independent) provided the Company and its subsidiaries (collectively "Group") with a wide range of expertise and experience. Their active participation in the Board and committee meetings brought independent judgment on issues relating to the Group's strategy, performance and management process, taking into account the interests of all shareholders of the Company ("Shareholders").

Throughout the year and up to the date of this report, the Company had three INEDs representing not less than one-third of the Board. At least one of the INEDs has the appropriate professional qualifications or accounting or related financial management expertise under Rule 3.10 of the Listing Rules. The Board has received from each INED an annual confirmation of his independence and considers that all the INEDs are independent under the guidelines set out in Rule 3.13 of the Listing Rules.

The Board meets regularly to discuss the overall strategy as well as the operation and financial performance of the Group, and to review and approve the Group's annual and interim results. During the year, four Board meetings were held and attendance of each Director at the Board meetings is set out in the section headed "Board Committees" of this report.



THE BOARD (CONT'D)

The Board has reserved for its decision or consideration matters covering mainly the Group's overall strategy, annual operating budget, annual and interim results, recommendations on Directors' appointment or re-appointment, material contracts and transactions as well as other significant policy and financial matters. The Board has delegated the day-to-day responsibility to the executive management under the instruction/supervision of the Executive Committee which has its specific written terms of reference. The respective functions of the Board and management of the Company have been formalised and set out in writing and will be reviewed by the Board from time to time to ensure that they are consistent with the existing rules and regulations.

Regular Board meetings each year are scheduled in advance to facilitate maximum attendance of Directors. At least 14 days' notice of a Board meeting is normally given to all Directors who are given an opportunity to include matters for discussion in the agenda. The Company Secretary assists the Chairman in preparing the agenda for meetings and ensures that all applicable rules and regulations are complied with. The agenda and the accompanying Board papers are normally sent to all Directors at least 3 days before the intended date of a regular Board meeting (and so far as practicable for such other Board meetings). Draft minutes of each Board meeting are circulated to all Directors for their comment before being tabled at the following Board meeting for approval. All minutes are kept by the Company Secretary and are open for inspection at any reasonable time on reasonable notice by any Director.

According to the current Board practice, if a substantial shareholder or a Director has a conflict of interest in a matter to be considered by the Board which the Board has determined to be material, the matter will be dealt with by the Board at a duly convened Board meeting. The articles of association of the Company ("Articles of Association") also stipulate that save for the exceptions as provided therein, a Director shall abstain from voting and not be counted in the quorum at meetings for approving any contract or arrangement in which such Director or any of his/her associates have a material interest.

Every Director is entitled to have access to Board papers and related materials and has access to the advice and services of the Company Secretary. The Board and each Director also have separate and independent access to the Company's senior management. Directors will be continuously updated on the major development of the Listing Rules and other applicable regulatory requirements to ensure compliance and upkeep of good corporate governance practices. In addition, a written procedure was established in June 2005 to enable the Directors, in discharge of their duties, to seek independent professional advice in appropriate circumstances at a reasonable cost to be borne by the Company.

ROLES OF CHAIRMAN AND CHIEF EXECUTIVE

Code provision A.2.1 of the CG Code stipulates that the roles of the chairman and the chief executive officer ("CEO") shall be separate and shall not be performed by the same individual. Mr. Arthur George Dew, being the Chairman of the Company, is primarily responsible for the leadership of the Board, ensuring that (i) all significant policy issues are discussed by the Board in a timely and constructive manner; (ii) all Directors are properly briefed on issues arising at Board meetings; and (iii) the Directors receive accurate, timely and clear information. The functions of the CEO are performed by Mr. Lee Seng Hui (who succeeded Mr. Patrick Lee Seng Wei effective 18th June, 2010), the Chief Executive of the Company, who is responsible for the day-to-day management of the Group's business. Their responsibilities are clearly segregated and have been set out in writing and approved by the Board in June 2005.

APPOINTMENT AND RE-ELECTION OF DIRECTORS

In June 2005, the Board established and adopted a written nomination procedure ("Nomination Procedure") specifying the process and criteria for the selection and recommendation of candidates for directorship of the Company. The Executive Committee shall, based on those criteria as set out in the Nomination Procedure (such as appropriate experience, personal skills and time commitment, etc.), identify and recommend the proposed candidate to the Board for approval of an appointment.



APPOINTMENT AND RE-ELECTION OF DIRECTORS (CONT'D)

Every newly appointed Director will receive an induction package from the Company Secretary on the first occasion of his appointment. This induction package is a comprehensive, formal and tailored induction on the responsibilities and on-going obligations to be observed by a director pursuant to the Companies Ordinance, Listing Rules and Securities and Futures Ordinance. In addition, this induction package includes materials briefly describing the operations and business of the Company, the latest published financial reports of Company and the documentation for the corporate governance practices adopted by the Board. Directors will be continuously updated on any major developments of the Listing Rules and other applicable regulatory requirements to ensure compliance and upkeep of good corporate governance practices.

All Non-Executive Directors (including INEDs) of the Company were appointed for a specific term, but subject to the relevant provisions of the Articles of Association or any other applicable laws whereby the Directors shall vacate or retire from their office but eligible for re-election. The term of appointment of the Non-Executive Directors (including INEDs) has been renewed for further two years commencing from 1st January, 2011.

According to the Articles of Association, at each annual general meeting of the Company ("AGM"), one-third of the Directors for the time being (or, if their number is not a multiple of three, the number nearest to but not less than one-third) shall retire from office by rotation. Further, any Director appointed to fill a casual vacancy shall hold office only until the next following general meeting of the Company whilst for those appointed as an addition to the Board shall hold office until the next following AGM and in both cases, those Directors shall then be eligible for re-election at the relevant meeting. Every Director shall be subject to retirement by rotation at least once every three years.

BOARD COMMITTEES

The Board has established various committees, including a Remuneration Committee, an Audit Committee and an Executive Committee, each of which has its specific written terms of reference. Copies of minutes of all meetings and resolutions of the committees, which are kept by the Company Secretary, are circulated to all Board members and the committees are required to report back to the Board on their decision and recommendations where appropriate. The procedures and arrangements for a Board meeting, as mentioned in the section headed "The Board" of this report, have been adopted for the committee meetings so far as practicable.

The individual attendance records of each Director at the meetings of the Board, Remuneration Committee and Audit Committee during the year ended 31st December, 2010 are set out below:

	Number of meetings attended / held			
Name of D'oratous	n	Remuneration	Audit	
Name of Directors	Board	Committee	Committee	
Executive Directors:				
Lee Seng Hui (Chief Executive) (appointed on 18th June, 2010)	2/2			
Li Chi Kong	4/4			
Mark Wong Tai Chun (appointed on 18th June, 2010)	2/2			
Patrick Lee Seng Wei (former Chief Executive, retired on 18th June, 2010)	2/2			
Non-Executive Directors:				
Arthur George Dew (Chairman)	4/4	1/1	2/2	
Henry Lai Hin Wing (resigned on 18th June, 2010)	2/2	1/1	1/1	
Steven Lee Siu Chung (retired on 18th June, 2010)	2/2			
INEDs:				
John Douglas Mackie	4/4	1/1	2/2	
Steven Samuel Zoellner	3/4	1/1	2/2	
Alan Stephen Jones	3/4	1/1	2/2	



Remuneration Committee

The Remuneration Committee has been established since December 1993 and currently consists of four members, including Messrs. Alan Stephen Jones (Chairman of the Committee), John Douglas Mackie and Steven Samuel Zoellner, all being the INEDs, and Mr. Arthur George Dew being the Non-Executive Director. The Remuneration Committee is provided with sufficient resources to discharge its duties and has access to independent professional advice according to the Company's policy if considered necessary.

The major roles and functions of the Remuneration Committee are:

- (i) to review and recommend to the Board the remuneration policy and packages of the Directors and, where appropriate, to consult the Chairman and/or the Chief Executive about the Committee's proposals relating to the remuneration of other Executive Directors;
- (ii) to review and recommend performance-based remuneration by reference to corporate goals and objectives approved by the Board from time to time;
- (iii) to review and recommend the compensation payable to Executive Directors relating to any loss or termination of their office or appointment;
- (iv) to review and recommend compensation arrangements relating to dismissal or removal of Directors for misconduct; and
- (v) to ensure that no Director is involved in deciding his own remuneration.

The terms of reference of the Remuneration Committee of the Company are in line with the code provision B.1.3 of the CG Code, but with a deviation from the code provision of the remuneration committee's responsibilities to determine the specific remuneration packages of all executive directors and senior management of a listed company. The Board considers that the Remuneration Committee of the Company shall review (as opposed to determine) and make recommendations to the Board on the remuneration packages of Executive Directors only and not senior management for the following reasons:

- (i) the Board believes that the Remuneration Committee is not properly in a position to evaluate the performance of senior management and that this evaluation process is more effectively carried out by the Executive Directors;
- (ii) a majority of the Remuneration Committee members are INEDs who may not be industry skilled and come from differing professions and backgrounds and they are not involved in the daily operation of the Company. They may have little direct knowledge of industry practice and standard compensation packages. The Remuneration Committee is thus not in a position to properly determine the remuneration of the Executive Directors;
- (iii) the Executive Directors must be in a position to supervise and control senior management and thus must be able to control their compensation; and
- (iv) there is no reason for Executive Directors to pay senior management more than industry standards and thus Shareholders will benefit by reducing costs in the fixing of such compensation packages.

The terms of reference of the Remuneration Committee are available on the website of the Company.

The Remuneration Committee shall meet at least once a year in accordance with its terms of reference. One Committee meeting was held in 2010 and the attendance of each member is set out in the section headed "Board Committees" of this report.



Remuneration Committee (Cont'd)

In addition to the Committee meeting, the Remuneration Committee also dealt with matters by way of circulation during 2010. In 2010 and up to the date of this report, the Remuneration Committee performed the works as summarised below:

- (i) reviewed the existing policy and structure for the remuneration of Directors;
- (ii) reviewed the existing remuneration packages of the Executive Directors;
- (iii) reviewed the existing remuneration of the Non-Executive Directors (including the INEDs);
- (iv) reviewed and recommended the bonus for the year ended 31st December, 2009 and the increment in salary for the year ended 31st December, 2010 of the former Chief Executive and an Executive Director for the Board's approval; and
- (v) reviewed and recommended the increase in consultancy fees of the INEDs and the renewal of the term of appointment of the Non-Executive Directors (including the INEDs) for two years commencing from 1st January, 2011 for the Board's approval.

The remuneration payable to Directors will depend on their respective contractual terms under their employment contracts or service contracts as approved by the Board on the recommendation of the Remuneration Committee. Details of the Directors' remuneration are set out in note 11 to the consolidated financial statements whereas detailed changes in the emoluments of certain directors of the Company during the interim period and up to the date of the Interim Report were also disclosed in the Interim Report of the Company dated 27th August, 2010. Details of the remuneration policy of the Group are also set out in the "Employees" section contained in the Review of Operations on page 10.

Audit Committee

The Audit Committee has been established since December 1993 and currently consists of four Non-Executive Directors, three of whom are INEDs. To retain independence and objectivity, the Audit Committee is chaired by an INED with appropriate professional qualifications or accounting or related financial management expertise. The current members of the Audit Committee are Messrs. Alan Stephen Jones (Chairman of the Committee), Arthur George Dew, John Douglas Mackie and Steven Samuel Zoellner. The Audit Committee is provided with sufficient resources to discharge its duties and has access to independent professional advice according to the Company's policy if considered necessary.

The major roles and functions of the Audit Committee are:

- (i) to consider and recommend to the Board on the appointment, re-appointment and removal of the external auditor, and to approve the remuneration and terms of engagement of the external auditor, and any questions of resignation or dismissal of the external auditor;
- (ii) to consider and discuss with the external auditor the nature and scope of each year's audit;
- (iii) to review and monitor the external auditor's independence and objectivity;
- (iv) to review the interim and annual consolidated financial statements before submission to the Board;
- (v) to discuss any problems and reservation arising from the interim review and final audit, and any matters the external auditor may wish to discuss;



Audit Committee (Cont'd)

- (vi) to review the external auditor's management letters and management's response;
- (vii) to review the Group's financial controls, internal control and risk management systems;
- (viii) to review the internal audit plan, promote co-ordination between the internal and external auditors, and check whether the internal audit function is adequately resourced and has appropriate standing within the Group; and
- (ix) to consider any findings of the major investigations of internal control matters and management's response.

The terms of reference of the Audit Committee of the Company are revised from time to time to comply with the code provision C.3.3 of the CG Code, but with deviations from the code provision of the audit committee's responsibility to:

- (i) implement policy on the engagement of the external auditors to supply non-audit services;
- (ii) ensure the management has discharged its duty to have an effective internal control system; and
- (iii) ensure co-ordination between the internal and external auditors, and ensure that the internal audit function is adequately resourced and has appropriate standing within the listed company.

The Board considers that the Audit Committee of the Company shall recommend (as opposed to implement) the policy on the engagement of the external auditors to supply non-audit services for the following reasons:

- (i) it is proper and appropriate for the Board and its committees to develop policy and make appropriate recommendations;
- (ii) the proper and appropriate mechanism for implementation of such policy and recommendations is through the Executive Directors and management; and
- (iii) INEDs are not in an effective position to implement policy and follow up the same on a day-to-day basis.

Further, the Board considers that the Audit Committee of the Company only possesses the effective ability to scrutinise (as opposed to ensure) whether management has discharged its duty to have an effective internal control system. The Audit Committee is not equipped to ensure that the same is in place as this would involve day-to-day supervision and the employment of permanent experts. The Audit Committee is not in a position either to ensure co-ordination between the internal and external auditors but it can promote the same. Similarly, the Audit Committee is not in a position to ensure that the internal audit function is adequately resourced but it can check whether it is adequately resourced.

The terms of reference of the Audit Committee are available on the website of the Company.

Audit Committee (Cont'd)

The Audit Committee shall meet at least twice a year in accordance with its terms of reference. Two Committee meetings were held in 2010 and the attendance of each member is set out in the section headed "Board Committees" of this report.

In addition to the Committee meetings, the Audit Committee also dealt with matters by way of circulation during 2010. In 2010 and up to the date of this report, the Audit Committee performed the works as summarised below:

- (i) reviewed and recommended the audit scope and fees proposed by the external auditor in respect of the final audit for the year ended 31st December, 2009 ("2009 Final Audit"), the interim results review for the six months ended 30th June, 2010 ("2010 Interim Review") and the final audit for the year ended 31st December, 2010 ("2010 Final Audit") of the Group for the Board/Executive Committee's approval;
- (ii) reviewed the reports of findings/independent review report from the external auditor and the management's response in relation to the 2009 Final Audit, 2010 Interim Review and 2010 Final Audit;
- (iii) reviewed and recommended the financial reports for the year ended 31st December, 2009, for the six months ended 30th June, 2010 and for the year ended 31st December, 2010 together with the relevant management representation letters and announcements for the Board's approval;
- (iv) reviewed the Internal Audit Follow-up Reports ("IA Reports") prepared by the Group Internal Audit Department ("IAD"), and monitored that the issues raised would be addressed and managed promptly by the management;
- (v) reviewed and recommended the updated Whistle Blower Policy for the Board's approval;
- (vi) reviewed and recommended the modified Manual of Company Management Authority for the Board's approval;
- (vii) reviewed the Price-Sensitive Information Guideline for the Board's annual review;
- (viii) reviewed and recommended the modified Connected Transaction Policies to align with the amendments of the relevant Listing Rules for the Board's approval;
- (ix) reviewed the Related Party Transaction Policies and Procedures for the Board's annual review; and
- (x) reviewed and recommended the report on substantiation of the resources, qualifications and experience of staff of the Group's accounting and financial reporting function, and their training programmes and budget for the Board's approval.

Executive Committee

The Executive Committee has been established since January 1993 and currently consists of three Executive Directors, being Messrs. Lee Seng Hui (Chairman of the Committee), Li Chi Kong and Mark Wong Tai Chun. The Executive Committee is vested with all the general powers of management and control of the activities of the Group as are vested in the Board, save for those matters which are reserved for the Board's decision and approval pursuant to the written terms of reference of the Executive Committee. The terms of reference of the Executive Committee were revised in November 2007 following the adoption of the Whistle Blower Policy by the Company.

The Executive Committee will meet as and when necessary to discuss the operating affairs of the Group and may also deal with matters by way of circulation. The Executive Committee is mainly responsible for undertaking and supervising the day-to-day management and is empowered:

- (i) to formulate and implement policies for the business activities, internal control and administration of the Group; and
- (ii) to plan and decide on strategies to be adopted for the business activities of the Group within the overall strategy of the Group as determined by the Board.



CODES FOR SECURITIES TRANSACTIONS BY DIRECTORS AND RELEVANT EMPLOYEES

The Company has adopted the Model Code for Securities Transactions by Directors of Listed Issuers ("Model Code") as set out in Appendix 10 of the Listing Rules as its code of conduct regarding securities transactions by the Directors. All Directors have confirmed, following a specific enquiry by the Company, that they have complied with the required standard as set out in the Model Code.

The Company has also adopted the Model Code as the Code for Securities Transactions by Relevant Employees to regulate dealings in securities of the Company by certain employees of the Company, or any of its subsidiaries and the holding companies who are considered to be likely in possession of unpublished price sensitive information in relation to the Company or its securities.

ACCOUNTABILITY AND AUDIT

Financial Reporting

The Directors acknowledge their responsibility for preparing, with the support from the Accounts Department, the consolidated financial statements of the Group. In preparing the consolidated financial statements for the year ended 31st December, 2010, the accounting principles generally accepted in Hong Kong have been adopted and the requirements of the Hong Kong Financial Reporting Standards (which also include Hong Kong Accounting Standards and Interpretations) issued by the Hong Kong Institute of Certified Public Accountants and the disclosure requirements of the Hong Kong Companies Ordinance were complied with. The Directors believe that they have selected suitable accounting policies and applied them consistently, and made judgments and estimates that are prudent and reasonable and ensure the consolidated financial statements are prepared on the going concern basis.

The reporting responsibilities of the Company's external auditor, Deloitte Touche Tohmatsu, are set out in the Independent Auditor's Report on pages 61 and 62.

Internal Control

The Board has the responsibility to review annually the effectiveness of the Group's internal control systems and ensure that the controls are sound and effective to safeguard the Shareholders' investments and the Group's assets at all times. In 2010, the Board, through the Audit Committee and IAD, had reviewed the adequacy of resources, qualifications and experience of staff of the Company's accounting and financial reporting function, and their training programmes and budget.

The internal control system is designed to provide reasonable, but not absolute, assurance against material misstatement or loss; to manage rather than completely eliminate the risk of system failure; and to assist in the achievement of the Group's agreed objectives and goals. It has a key role in the management of risks that are significant to the fulfilment of business objectives. In addition to safeguarding the Group's assets, it should provide a basis for the maintenance of proper accounting records and assist in the compliance with relevant laws and regulations.

The Company's principal subsidiaries are managed under independent systems of internal controls. These subsidiaries have provided appropriate assurance to the Company on their compliance with the CG Code regarding internal control systems in general to the Company.

ACCOUNTABILITY AND AUDIT (CONT'D)

Internal Audit

The Internal Audit Manager reports to the Chairman and the Audit Committee. The IAD plays an important role in providing assurance to the Board that a sound internal control system is maintained and operated by the management. This is part of the Board's plan to enhance the standards of the Group's overall corporate governance and comply with the code provision C.2 of the CG Code.

The Group Overall Risk Profile Analysis Report, and the Group Internal Audit Plan and Strategy Report were prepared by the IAD and issued to the Audit Committee and the Board for review. A discussion of the policies and procedures on the management of each of the major types of risk which the Group is facing is included in note 47c to the consolidated financial statements and under the "Management of Risks" section contained in the Review of Operations on pages 10 and 11.

The IAD prepared the IA Reports of the Group for the year ended 31st December, 2010. The IA Reports were distributed to the Audit Committee and the Board for their review. The issues raised in the IA Reports were addressed and managed properly by the management.

External Auditors' Remuneration

During the year, the remuneration paid to the Group's external auditors is set out as follows:

Services rendered for the Group	HK\$ Million
Audit services	8.4
Non-audit services	0.5
 Taxation services 	0.5
 Other professional services 	3.3
Total	12.2

COMMUNICATION WITH SHAREHOLDERS

The Board recognises the importance of good communication with Shareholders. Information in relation to the Group is disseminated to Shareholders in a timely manner through a number of formal channels, which include interim and annual reports, announcements and circulars. Such published documents together the latest corporate information and news are also made available on the website of the Company.

The Company's AGM is a valuable forum for the Board to communicate directly with the Shareholders. The Chairman actively participates in the AGM and personally chairs the meeting to answer any questions from the Shareholders. The Chairman of the Audit Committee and Remuneration Committee or in their absence, another member of the respective committees or failing this his duly appointed delegate, are also available to answer questions at the AGM. The chairman of any independent board committee formed as necessary or pursuant to the Listing Rules (or if no such chairman is appointed, at least a member of the independent board committee) will also be available to answer questions at any general meeting of the Shareholders to approve a connected transaction or any other transaction that is subject to independent Shareholders' approval.

Separate resolutions are proposed at the general meetings for each substantial issue, including the re-election of retiring Directors.

The notice to Shareholders is to be sent in the case of AGM at least 20 clear business days before the meeting and to be sent at least 10 clear business days in case of all other general meetings. An explanation of the detailed procedures of conducting a poll is provided to the Shareholders at the commencement of the meeting. The Chairman answers questions from Shareholders regarding voting by way of a poll. The poll results are published in the manner prescribed under the requirements of the Listing Rules.



CORPORATE GOVERNANCE ENHANCEMENT

Enhancing corporate governance is not simply a matter of applying and complying with the CG Code of The Stock Exchange of Hong Kong Limited but also about promoting and developing an ethical and healthy corporate culture. We will continue to review and, where appropriate, improve our current practices on the basis of our experience, regulatory changes and developments. Any views and suggestions from our Shareholders to promote and improve our transparency are also welcome.

On behalf of the Board

Arthur George Dew

Chairman

Hong Kong, 30th March, 2011

Directors' Report

24

The board of directors of the Company ("Board") presents its annual report and the audited consolidated financial statements of the Company and its subsidiaries (collectively "Group") for the year ended 31st December, 2010.

PRINCIPAL ACTIVITIES

The Company acts as an investment holding company. The principal activities of its principal subsidiaries, associates and jointly controlled entities at 31st December, 2010 are set out in notes 56, 57 and 58 to the consolidated financial statements respectively.

RESULTS AND APPROPRIATIONS

The results of the Group and appropriations of the Company are set out in the consolidated income statement on pages 63 and 64 and in the accompanying notes to the consolidated financial statements.

The Board has recommended a final dividend of HK3 cents per share for the year ended 31st December, 2010 (2009: HK1.5 cents per share) payable to the shareholders of the Company ("Shareholders") whose names appear on the register of members of the Company on Wednesday, 1st June, 2011. Since no interim dividend was paid for both years, the total dividend for the year is HK3 cents per share (2009: HK1.5 cents per share). Details are set out in note 17 to the consolidated financial statements.

INVESTMENT PROPERTIES

During the year, the Group spent HK\$1.4 million on investment properties. Certain of the Group's properties previously included in prepaid land lease payments and property, plant and equipment with aggregated carrying values of HK\$169.8 million were transferred to investment properties. In addition, certain of the Group's properties previously included in properties held for sale with a carrying value of HK\$16.1 million were transferred to investment properties.

The Group's investment properties were revalued on 31st December, 2010 at HK\$5,156.4 million. The net increase in fair value of HK\$794.9 million attributable to investment properties held at 31st December, 2010 has been credited to the consolidated income statement.

Details of these and other movements in the investment properties of the Group during the year are set out in note 18 to the consolidated financial statements.

PROPERTY, PLANT AND EQUIPMENT

During the year, the Group spent HK\$124.3 million on property, plant and equipment. The Group also disposed of certain of its property, plant and equipment with a carrying value of HK\$4.3 million. In addition, certain of the Group's property, plant and equipment with carrying values of HK\$55.8 million were disposed of due to disposal of subsidiaries during the year.

Details of these and other movements in the property, plant and equipment of the Group during the year are set out in note 19 to the consolidated financial statements.

PROPERTIES

Particulars of major properties of the Group at 31st December, 2010 are set out on pages 206 to 208.

SHARE CAPITAL

Details of movement in the share capital of the Company during the year are set out in note 37 to the consolidated financial statements.



DIRECTORS

The directors of the Company ("Directors") during the year and up to the date of this report were:

Executive Directors:

Lee Seng Hui (appointed on 18th June, 2010) Li Chi Kong Mark Wong Tai Chun (appointed on 18th June, 2010) Patrick Lee Seng Wei (retired on 18th June, 2010)

Non-Executive Directors:

Arthur George Dew Henry Lai Hin Wing (resigned on 18th June, 2010) Steven Lee Siu Chung (retired on 18th June, 2010)

Independent Non-Executive Directors: John Douglas Mackie Steven Samuel Zoellner Alan Stephen Jones

In accordance with Article 105(A) of the articles of association of the Company ("Articles of Association"), Messrs. John Douglas Mackie and Steven Samuel Zoellner shall retire from office by rotation and, being eligible, offer themselves for re-election.

In accordance with Article 96 of the Articles of Association, Messrs. Lee Seng Hui and Mark Wong Tai Chun shall hold office until the forthcoming annual general meeting of the Company ("AGM") and, being eligible, offer themselves for re-election.

DIRECTORS' SERVICE CONTRACTS

None of the Directors proposed for re-election at the forthcoming AGM has an unexpired service contract with the Group which is not determinable by the Group within one year without payment of compensation, other than statutory compensation.

TERMS OF OFFICE FOR THE NON-EXECUTIVE DIRECTORS

All the Non-Executive Directors (including the Independent Non-Executive Directors ("INEDs")) were appointed for a specific term of two years which shall continue until 31st December, 2012 but subject to the relevant provisions of the Articles of Association or any other applicable laws whereby the Directors shall vacate or retire from their office.

DIRECTORS' INTERESTS

At 31st December, 2010, Messrs. Lee Seng Hui, Mark Wong Tai Chun and Steven Samuel Zoellner, Directors, had the following interests in the shares and underlying shares of the Company and its associated corporations, within the meaning of Part XV of the Securities and Futures Ordinance ("SFO"), as recorded in the register required to be kept under Section 352 of the SFO:

Name of Directors	Name of Companies	Number of shares and underlying shares held	Approximate % of the relevant issued share capital	Nature of interests
Lee Seng Hui	the Company	5,030,031,045 (Note 1)	72.34%	Other interests
Mark Wong Tai Chun	Allied Overseas Limited ("AOL", formerly known as Quality HealthCare Asia Limited) (Note 2)	119,203 (Note 3)	0.05%	Personal interests (held as beneficial owner)
Steven Samuel Zoellner	the Company	64,402 (Note 4)	0.00%	Personal interests (held as beneficial owner)
	Sun Hung Kai & Co. Limited ("SHK") (Note 2)	49,200 (Note 5)	0.00%	Personal interests (held as beneficial owner)
	AOL (Note 2)	186,000 (Note 6)	0.08%	Personal interests (held as beneficial owner)

Notes:

- 1. Mr. Lee Seng Hui together with Ms. Lee Su Hwei and Mr. Lee Seng Huang are the trustees of Lee and Lee Trust, being a discretionary trust. They together owned approximately 53.32% interests in the issued share capital of Allied Group Limited ("AGL") and were therefore deemed to have an interest in 5,030,031,045 shares of the Company in which AGL was interested.
- 2. Both SHK and AOL are indirect non wholly-owned subsidiaries of the Company. Therefore, SHK and AOL are associated corporations of the Company within the meaning of Part XV of the SFO.
- 3. This represents an interest in 119,203 shares of AOL.
- 4. This represents an interest in 64,402 shares of the Company.
- 5. This represents an interest in 49,200 shares of SHK.
- 6. This represents an interest in 186,000 shares of AOL.
- 7. All interests stated above represent long positions.

Save as disclosed above, at 31st December, 2010, none of the Directors and chief executive of the Company had any interests or short positions in any shares, underlying shares or debentures of the Company or any of its associated corporations, within the meaning of Part XV of the SFO, as recorded in the register required to be kept under Section 352 of the SFO or as otherwise notified to the Company and The Stock Exchange of Hong Kong Limited ("Stock Exchange") pursuant to the Model Code for Securities Transactions by Directors of Listed Issuers as set out in Appendix 10 of the Rules Governing the Listing of Securities on The Stock Exchange of Hong Kong Limited ("Listing Rules").

DIRECTORS' INTERESTS IN COMPETING BUSINESSES

During the year and up to the date of this report, the following Directors (not being the INEDs) are considered to have interests in the businesses which compete or are likely to compete with the businesses of the Group pursuant to the Listing Rules as set out below:

- (i) Messrs. Arthur George Dew and Lee Seng Hui (a Director of the Company who was appointed on 18th June, 2010) are directors of Allied Group Limited ("AGL") which, through a subsidiary, is partly engaged in the business of money lending;
- (ii) Mr. Patrick Lee Seng Wei (a former Director of the Company who retired on 18th June, 2010) is a director of SHK which, through certain of its subsidiaries, is partly engaged in the businesses of money lending and property investment;
- (iii) Mr. Lee Seng Hui is one of the trustees of Lee and Lee Trust which is a deemed substantial shareholder of each of AGL, SHK and Tian An China Investments Company Limited ("TACI") which, through their subsidiaries, are partly engaged in the businesses as follows:
 - AGL, through a subsidiary, is partly engaged in the business of money lending;
 - SHK, through certain of its subsidiaries, is partly engaged in the businesses of money lending and property investment; and
 - TACI, through certain of its subsidiaries, is partly engaged in the businesses of money lending, property development and investment;
- (iv) Messrs. Lee Seng Hui and Patrick Lee Seng Wei are directors of TACI which, through certain of its subsidiaries, is partly engaged in the businesses of money lending, property development and investment;
- (v) Messrs. Lee Seng Hui, Li Chi Kong and Mark Wong Tai Chun (a Director of both the Company and Allied Kajima Limited ("AKL") who was appointed on 18th June, 2010) are directors of AKL, and Mr. Patrick Lee Seng Wei (a former director of AKL who resigned on 18th June, 2010) was a director of AKL which, through certain of its subsidiaries, is partly engaged in the businesses of property rental and hospitality related activities;
- (vi) Mr. Li Chi Kong is a director of AG Capital Limited, a subsidiary of AGL which is partly engaged in the business of money lending; and
- (vii) Mr. Lee Seng Hui is a director of each of APAC Resources Limited, Mount Gibson Iron Limited and Tanami Gold NL which, through certain of its subsidiaries, are partly involved in the investment and trading in listed securities in the resources and related industries.

Although the above-mentioned Directors have competing interest in other companies by virtue of their respective common directorship, they will fulfill their fiduciary duties in order to ensure that they will act in the best interest of the Shareholders and the Company as a whole at all times. Hence, the Group is capable of carrying on its businesses independently of, and at arm's length from, the businesses of such companies.

DIRECTORS' INTERESTS IN CONTRACTS

No contracts of significance to which the Company, its holding company, or any of its fellow subsidiaries or subsidiaries was a party and in which the Directors had a material interest, whether directly or indirectly, subsisted at the end of the year or at any time during the year.

ARRANGEMENTS TO PURCHASE SHARES OR DEBENTURES

At no time during the year was the Company, its holding company, or any of its fellow subsidiaries or subsidiaries a party to any arrangements to enable the Directors to acquire benefits by means of the acquisition of shares in, or debentures of, the Company or any other body corporate with the exception of granting of share options to subscribe for shares in the Company's ultimate holding company, AGL, under its share option scheme.

SUBSTANTIAL SHAREHOLDERS' AND OTHER PERSONS' INTERESTS

At 31st December, 2010, the following Shareholders had interests in the shares and underlying shares of the Company as recorded in the register required to be kept under Section 336 of the SFO:

Name of Shareholders	Number of shares and underlying shares held	Approximate % of the relevant issued share capital	Notes
Allied Group Limited ("AGL")	5,030,031,045	72.34%	1
Lee and Lee Trust	5,030,031,045	72.34%	2, 3
Penta Investment Advisers Limited	837,078,600	12.04%	4

Notes:

- 1. The interest includes the holding of: (i) an interest in 1,973,216,190 shares held by Capscore Limited ("Capscore"); (ii) an interest in 45,903,120 shares held by Citiwealth Investment Limited ("Citiwealth"); (iii) an interest in 2,042,556,855 shares held by Sunhill Investments Limited ("Sunhill"); and (iv) an interest in 968,354,880 shares held by AGL. Capscore, Citiwealth and Sunhill are all wholly-owned subsidiaries of AGL. AGL is therefore deemed to have an interest in the shares in which Capscore, Citiwealth and Sunhill were interested.
- 2. This represents the same interest of AGL in 5,030,031,045 shares.
- 3. Mr. Lee Seng Hui, Director, together with Ms. Lee Su Hwei and Mr. Lee Seng Huang are the trustees of Lee and Lee Trust, being a discretionary trust. They together owned approximately 53.32% interest in the issued share capital of AGL and were therefore deemed to have an interest in the shares in which AGL was interested.
- 4. This includes (i) an interest in 482,798,637 shares; and (ii) an interest in unlisted cash settled derivatives of the Company equivalent to 354,279,963 underlying shares of the Company.
- 5. All interests stated above represent long positions.

CONTINUING CONNECTED TRANSACTIONS

1. As disclosed in the announcement of the Company dated 1st February, 2008 and the 2009 Annual Report of the Company, the Company entered into a renewed sharing of administrative services and management services agreement ("Services Agreement") with AGL on 31st January, 2008, pursuant to which the Company agreed to renew and extend the terms of the sharing of administrative services and management services agreement dated 14th September, 2005 for a period of three years commencing from 1st January, 2008 to 31st December, 2010 (both days inclusive) to reimburse AGL the actual costs incurred in respect of the administrative services, which included secretarial services, provision of registered office address, office space, utilities, courier and delivery, telephone (including international telephone), internet, photocopying and other ancillary office services provided by AGL to the Group (i.e. the Company and its subsidiaries, but excluding those in the group of SHK and AOL) ("Administrative Services") and management services, which included the management, consultancy, strategic and business advice provided by the senior management and the selective staff of AGL to the Group (i.e. the Company and its subsidiaries, but excluding those in the group of SHK and AOL) ("Management Services").

Since AGL is the controlling shareholder and ultimate holding company of the Company, the entering into of the Services Agreement and the transactions regarding the sharing of the Management Services contemplated thereunder constituted a continuing connected transaction for the Company under Rule 14A.14 of the Listing Rules, which are subject to the reporting and announcement requirements but are exempt from the independent shareholders' approval requirements under the Listing Rules. The transaction regarding the sharing of the Administrative Services between the Company and AGL contemplated under the Services Agreement are exempt from the reporting, announcement and independent shareholders' approval requirements under Rules 14A.31(8) and 14A.33(2) of the Listing Rules.



CONTINUING CONNECTED TRANSACTIONS (CONT'D)

Pursuant to Rule 14A.37 of the Listing Rules, the INEDs have reviewed the transactions regarding the sharing of the Management Services and have confirmed that the transactions were:

- (i) entered into in the ordinary and usual course of business of the Company;
- (ii) conducted on normal commercial terms; and
- (iii) entered into in accordance with the terms of the Services Agreement governing the transactions regarding the sharing of the Management Services and on terms that were fair and reasonable and in the interests of the Shareholders as a whole.

Pursuant to Rule 14A.38 of the Listing Rules, the Board engaged the auditor of the Company to perform a review in respect of the above continuing connected transactions and the auditor has reported its conclusion to the Board, confirming the matters set out in Rule 14A.38 of the Listing Rules.

Pursuant to Rule 14A.34 of the Listing Rules, details of the Services Agreement and the aggregate amount of the Management Services for the year ended 31st December, 2010 of HK\$11,860,000 are required to be included in this report of the Company in accordance with Rule 14A.45 of the Listing Rules.

As disclosed in the announcement of the Company dated 31st January, 2011, subsequent to the year end date, the Company entered into a renewed sharing of administrative services and management services agreement ("Renewed Services Agreement") with AGL on 31st January, 2011 to renew and extend the terms of which for a period of three years commencing from 1st January, 2011 to 31st December, 2013, pursuant to which the Company agreed to reimburse AGL the costs incurred in respect of the Administrative Services and the Management Services. Since AGL is the controlling shareholder and ultimate holding company of the Company, entering into the Renewed Services Agreement and the transactions contemplated thereunder regarding the sharing of the Management Services constituted continuing connected transactions for the Company under Rule 14A.14 of the Listing Rules. Pursuant to Rule 14A.31(8) and 14A.33(2) of the Listing Rules, the transactions regarding the renewed sharing of Administrative Services between the Company and AGL contemplated thereunder are exempt from the reporting, announcement and independent shareholders' approval requirements under the Listing Rules. In accordance with Rules 14A.45 and 14A.46 of the Listing Rules, details of the continuing connected transactions will be included in the next published annual report of the Company.

2. As disclosed in the announcement of the Company dated 30th December, 2009, a renewed tenancy agreement ("Tenancy Agreement") was entered into on 24th December, 2009 between Hillcrest Development Limited ("Hillcrest"), a wholly-owned subsidiary of the Company, as the landlord and AGL as the tenant for the renewal of a tenancy of 60 Plantation Road, The Peak, Hong Kong for residential use for a further term of two years commencing from 1st January, 2010 to 31st December, 2011 at a monthly rental of HK\$380,000 (exclusive of rates and management fee). This property is held by Hillcrest for investment purposes. The rent has been determined based on the prevailing market rent as reviewed by Norton Appraisals Limited, which is an independent firm of property valuer and is not a connected person to the Company as defined under the Listing Rules. Since AGL is the controlling shareholder and ultimate holding company of the Company, the renewed tenancy constituted a continuing connected transaction for the Company under Rule 14A.34 of the Listing Rules and is exempt from the independent shareholders' approval requirement.

Pursuant to Rule 14A.37 of the Listing Rules, the INEDs have reviewed the transaction regarding entering into of the Tenancy Agreement and have confirmed that the transaction was:

- (i) entered into in the ordinary and usual course of business of the Company;
- (ii) conducted on normal commercial terms; and
- (iii) entered into in accordance with the terms of the Tenancy Agreement governing it and on terms that were fair and reasonable and in the interests of the Shareholders of the Company as a whole.



CONTINUING CONNECTED TRANSACTIONS (CONT'D)

Pursuant to Rule 14A.38 of the Listing Rules, the Board engaged the auditor of the Company to perform a review in respect of the above continuing connected transaction and the auditor has reported its conclusion to the Board, confirming the matters set out in Rule 14A.38 of the Listing Rules.

Pursuant to Rule 14A.34 of the Listing Rules, details of the Tenancy Agreement and the annual cap of HK\$4,560,000 are required to be included in this report of the Company in accordance with Rule 14A.45 of the Listing Rules.

EMOLUMENT POLICY

Details of the Directors' emoluments and of the five highest paid individuals in the Group are set out in note 11 to the consolidated financial statements.

The emolument policy of the employees of the Group is set up by the Executive Committee on the basis of their merit, qualifications and competence.

The emoluments payable to Directors will depend on their respective contractual terms under their employment contracts or service contracts as approved by the Board on the recommendation of the Remuneration Committee, having regard to the Company's operating results, individual performance and comparable market statistics.

MAJOR CUSTOMERS AND SUPPLIERS

During the year, the aggregate sales attributable to the Group's five largest customers accounted for less than 30% of the total turnover for the year. Also, the aggregate purchases attributable to the Group's five largest suppliers taken together were less than 30% of the Group's total purchases for the year.

PURCHASE, SALE OR REDEMPTION OF SHARES

Neither the Company nor any of its subsidiaries has purchased, sold or redeemed any of the Company's shares on the Stock Exchange during the year ended 31st December, 2010.

DONATIONS

The Group made charitable donations of HK\$3.1 million during the year.

CORPORATE GOVERNANCE

The Company is committed to maintaining a high standard of corporate governance practices. Information on the corporate governance practices adopted by the Company is set out in the Corporate Governance Report on pages 14 to 23.

SUFFICIENCY OF PUBLIC FLOAT

Based on the information that is publicly available to the Company and within the knowledge of the Directors, as at the date of this report, the Company has maintained sufficient public float as required under the Listing Rules.

AUDITOR

A resolution will be submitted to the AGM to re-appoint Deloitte Touche Tohmatsu as the auditor of the Company.

On behalf of the Board

Arthur George Dew

Chairman

Hong Kong, 30th March, 2011

Deloitte.

德勤

TO THE MEMBERS OF ALLIED PROPERTIES (H.K.) LIMITED (incorporated in Hong Kong with limited liability)

We have audited the consolidated financial statements of Allied Properties (H.K.) Limited (the "Company") and its subsidiaries (collectively referred to as the "Group") set out on pages 63 to 204, which comprise the consolidated and Company's statements of financial position as at 31st December, 2010, and the consolidated income statement, consolidated statement of comprehensive income, consolidated statement of changes in equity and consolidated statement of cash flows for the year then ended, and a summary of significant accounting policies and other explanatory information.

DIRECTORS' RESPONSIBILITY FOR THE CONSOLIDATED FINANCIAL STATEMENTS

The directors of the Company are responsible for the preparation of consolidated financial statements that give a true and fair view in accordance with Hong Kong Financial Reporting Standards issued by the Hong Kong Institute of Certified Public Accountants and the Hong Kong Companies Ordinance, and for such internal control as the directors determine is necessary to enable the preparation of consolidated financial statements that are free from material misstatement, whether due to fraud or error.

AUDITOR'S RESPONSIBILITY

Our responsibility is to express an opinion on these consolidated financial statements based on our audit and to report our opinion solely to you, as a body, in accordance with section 141 of the Hong Kong Companies Ordinance, and for no other purpose. We do not assume responsibility towards or accept liability to any other person for the contents of this report. We conducted our audit in accordance with Hong Kong Standards on Auditing issued by the Hong Kong Institute of Certified Public Accountants. Those standards require that we comply with ethical requirements and plan and perform the audit to obtain reasonable assurance about whether the consolidated financial statements are free from material misstatement.

致聯合地產(香港)有限公司各股東

(於香港註冊成立之有限公司)

本核數師(以下簡稱「我們」)已審核列載於第63頁至204頁聯合地產(香港)有限公司(「貴公司」)及其附屬公司(統稱「貴集團」)的綜合財務報表,此綜合財務報表包括 貴公司於二零一零年十二月三十一日的綜合及公司財務狀況表與截至該日止年度的綜合收益賬、綜合全面收益表、綜合權益變動表及綜合現金流量表,以及主要會計政策概要及其他解釋資料。

董事就綜合財務報表須承擔的責任

貴公司董事須負責根據香港會計師公會頒佈的 香港財務報告準則及香港公司條例,編製反映 真實及公平觀點之綜合財務報表,以及落實其 認為就編製綜合財務報表而言屬必要的內部控 制,使綜合財務報表不存在由於欺詐或錯誤而 導致的重大錯誤陳述。

核數師的責任

我們的責任是根據我們的審核對該等綜合財務報表作出意見,並按照香港公司條例第141條僅向作為整體股東報告。除此之外,本報告不可用作其他用途。我們不會就本報告的內容對任何其他人士負上或承擔任何責任。我們已根據香港會計師公會頒佈的香港審計準則進行審核。這些準則要求我們遵守道德規範,並規劃及執行審核,藉以合理確定此等綜合財務報表是否不存有任何重大錯誤陳述。

AUDITOR'S RESPONSIBILITY (CONT'D)

An audit involves performing procedures to obtain audit evidence about the amounts and disclosures in the consolidated financial statements. The procedures selected depend on the auditor's judgment, including the assessment of the risks of material misstatement of the consolidated financial statements, whether due to fraud or error. In making those risk assessments, the auditor considers internal control relevant to the entity's preparation of the consolidated financial statements that give a true and fair view in order to design audit procedures that are appropriate in the circumstances, but not for the purpose of expressing an opinion on the effectiveness of the entity's internal control. An audit also includes evaluating the appropriateness of accounting policies used and the reasonableness of accounting estimates made by the directors, as well as evaluating the overall presentation of the consolidated financial statements.

We believe that the audit evidence we have obtained is sufficient and appropriate to provide a basis for our audit opinion.

OPINION

In our opinion, the consolidated financial statements give a true and fair view of the state of affairs of the Company and of the Group as at 31st December, 2010, and of the Group's profit and cash flows for the year then ended in accordance with Hong Kong Financial Reporting Standards and have been properly prepared in accordance with the Hong Kong Companies Ordinance.

核數師的責任(續)

審核涉及執行程序以獲取有關綜合財務報表所載金額及披露資料的審核憑證。所選定之程序取決於核數師的判斷,包括評估是否由於陳建或錯誤而導致綜合財務報表存有重大錯誤陳與該的風險。在評估該等風險時,核數師考慮與與意公平觀點之綜合財務報人可能與反映真實及公平觀點之綜合財務報表自對公司的內部控制效能發表意見。審核程序,審包括評價董事所採用的會計政策的合適性及所作出的會計估計的合理性,以及評價綜合財務報表的整體列報方式。

我們相信,我們所獲得的審核憑證乃充足及適當地為我們的審核意見提供基礎。

意見

我們認為,綜合財務報表已根據香港財務報告 準則真實及公平地反映 貴公司及 貴集團於 二零一零年十二月三十一日的事務狀況及 貴 集團截至該日止年度的溢利及現金流量,並已 按照香港公司條例妥為編製。

Telithe Touche Tohnwitzer

Deloitte Touche Tohmatsu *Certified Public Accountants*

Hong Kong 30th March, 2011 德勤 ● 關黃陳方會計師行 執業會計師

香港 二零一一年三月三十日

綜合收益賬

for the year ended 31st December, 2010

截至二零一零年十二月三十一日止年度

		Notes 附註	2010 二零一零年 HK\$ Million 百萬港元	2009 二零零九年 HK\$ Million 百萬港元
Continuing operations Revenue Other income	持續經營業務 收入 其他收入	6 & 7	3,621.8 86.3	3,471.0 67.8
Total income	總收入		3,708.1	3,538.8
Cost of sales and other direct costs Brokerage and commission expenses Selling and marketing expenses Administrative expenses Discount on acquisition of additional interest in a subsidiary Profit on deemed acquisition of additional interests in subsidiaries Net loss on deemed disposal of partial interest in a subsidiary Loss on warrants of a listed associate Changes in values of properties Bad and doubtful debts Other operating expenses Finance costs Share of results of associates Share of results of jointly controlled entities	銷售成本及其他直接成本經經別人。 經紀費用 銷售政有場推廣費用 行政費用 收購賣賣用 收購賣賣用 收購賣賣用 收購賣賣工 數與 數與 數與 數與 數與 數與 數與 數	9 10 12	(221.5) (219.2) (77.1) (1,016.6) 871.3 (109.8) (289.1) (72.1) 612.4 135.9	(223.8) (224.5) (52.5) (986.3) 4.0 13.2 (31.0) (1.2) 994.0 (424.5) (313.9) (86.1) 445.1
Profit before taxation	除税前溢利	13	3,322.3	2,753.8
Taxation	税項	14	(312.7)	(320.9)
Profit for the year from continuing operations	來自持續經營業務之 年度溢利		3,009.6	2,432.9
Discontinued operations Profit for the year from discontinued operations	已終止經營業務 來自已終止經營業務之 年度溢利	15	1,102.2	50.6
Profit for the year	本年度溢利		4,111.8	2,483.5

綜合收益賬(續)

for the year ended 31st December, 2010

截至二零一零年十二月三十一日止年度

			2010	2009
		Notes 附註	二零一零年 HK\$ Million 百萬港元	二零零九年 HK\$ Million 百萬港元
		M13 ETT	口两亿几	
Attributable to : Owners of the Company Profit for the year from continuing	應佔方: 本公司股東 來自持續經營業務之			
operations Profit for the year from discontinued	年度溢利 來自已終止經營業務之		2,266.8	1,807.9
operations [']	年度溢利		736.3	32.4
			3,003.1	1,840.3
Non-controlling interests	非控股權益			
Profit for the year from continuing operations Profit for the year from discontinued	來自持續經營業務之 年度溢利 來自已終止經營業務之		742.8	625.0
operations	年度溢利		365.9	18.2
			1,108.7	643.2
			4,111.8	2,483.5
Earnings per share From continuing and discontinued	每股盈利 來自持續經營及	16		
operations Basic	<i>已終止經營業務</i> 基本		45.11 cents仙	31.20 cents仙
Diluted	攤薄		45.11 cents仙	31.20 cents仙
From continuing operations Basic	<i>來自持續經營業務</i> 基本		33.84 cents仙	30.65 cents仙
Diluted	攤 薄		33.84 cents仙	30.65 cents仙

for the year ended 31st December, 2010

截至二零一零年十二月三十一日止年度

	2010 二零一零年 HK\$ Million 百萬港元	2009 二零零九年 HK\$ Million 百萬港元
Profit for the year 本年度溢利	4,111.8	2,483.5
Other comprehensive income: Available-for-sale financial assets - Net fair value changes during the year - Reclassification adjustment to profit or loss on disposal - Deferred tax 其他全面收益: 可供出售金融資產 一本年度公平價值變動 淨額 一於出售時重新分類調整至 損益賬 一遞延税項	12.2 (2.1)	50.5 (8.0) 0.2
	10.1	42.7
Exchange differences arising on translation of foreign operations	76.2	3.0
of subsidiaries 至損益賬 Revaluation gain on properties 於物業由物業、廠房及設備	(38.0)	-
transferred from property, plant and equipment to investment properties Deferred tax arising from revaluation gain on properties transferred from property, plant and equipment to 轉撥至投資物業時之 轉撥至投資物業時之 轉撥至投資物業時之 重估收益產生之	137.5	-
investment properties	(22.2)	_
of associates 全面收益 Share of other comprehensive income 應估共同控制企業其他	142.9	42.3
of jointly controlled entities 全面收益	3.7	2.0
Other comprehensive income 本年度其他全面收益, for the year, net of tax 已扣除税項	310.2	90.0
Total comprehensive income 本年度全面收益 for the year 總額	4,422.0	2,573.5
Attributable to: 應佔方: 本公司股東 Non-controlling interests 非控股權益	3,214.8 1,207.2	1,911.9 661.6
	4,422.0	2,573.5

於二零一零年十二月三十一日

at 31st December, 2010

		Notes 附註	31/12/2010 二零一零年 十二月三十一日 HK\$ Million 百萬港元	31/12/2009 二零零九年 十二月三十一日 HK\$ Million 百萬港元 (Restated) (重列)	1/1/2009 二零零九年 一月一日 HK\$ Million 百萬港元 (Restated) (重列)
Non-current assets Investment properties Property, plant and equipment Prepaid land lease payments Goodwill Intangible assets Interests in associates Interests in jointly controlled	非流動資產 投資物業 物業納 預學 強之 一個 一個 一個 一個 一個 一個 一個 一個 一個 一個 一個 一個 一個	18 19 20 21 22 26	5,156.4 627.9 10.0 2,490.3 1,190.4 5,274.9	4,203.7 632.7 13.0 2,642.6 1,660.0 4,326.9	3,189.2 647.8 13.4 2,642.4 1,830.5 3,839.5
entities Available-for-sale financial assets Statutory deposits Amounts due from associates Loans and advances to consumer	權益 可供出售金融資產 法定按金 聯營公司欠款 一年後到期之私人	27 28 34	1,221.6 292.1 50.8 56.1	1,043.2 286.2 36.0 56.1	934.7 247.6 18.4
finance customers due after one year Prepaid deposits for acquisition of property, plant and equipment and other receivables	財務客戶貸款及 墊款 收購物業、廠房及 設備之預付按金及 其他應收款項	29	2,291.9 33.4	1,870.2	1,743.5
Deferred tax assets	遞延税項資產	30	94.1	100.5	122.5
			18,789.9	16,871.1	15,393.7
Current assets Properties held for sale and other inventories Financial assets at fair value through	流動資產 待出售物業及 其他存貨 透過損益賬按公平價	31	412.8	374.5	410.5
profit or loss Prepaid land lease payments Loans and advances to consumer finance customers due within	值處理之金融資產 預繳地價 一年內到期之私人 財務客戶貸款及	32 20	720.7 0.4	741.0 0.4	299.3 0.5
one year Trade and other receivables Amounts due from associates Amount due from a jointly controlled	墊款 貿易及其他應收款項 聯營公司欠款	29 33 34	3,172.6 6,737.3 58.5	2,524.2 5,800.3 67.3	2,661.0 4,550.8 101.8
entity Tax recoverable Short-term pledged bank deposits Cash, deposits and cash	企業欠款 可收回税項 短期銀行抵押存款 現金、存款及現金等		7.7 1.5 99.5	3.9 5.9 137.6	3.4 32.8 130.5
equivalents	價物	35	4,255.0	1,686.8	2,036.3
Command Balabilities	运制 名 <i>售</i>		15,466.0	11,341.9	10,226.9
Current liabilities Trade and other payables Financial liabilities at fair value	流動負債 貿易及其他應付款項 透過損害服务公平價	36	1,460.9	1,783.2	1,634.7
through profit or loss Amount due to a holding company Amounts due to fellow subsidiaries Amounts due to associates Amounts due to jointly controlled	值處理之金融負債 欠一間控股公司款項 欠同系附屬公司款項 欠共同控制企業	41	6.3 24.9 757.1 14.1	36.1 16.5 1,560.2 13.7	37.3 7.3 2,157.5 13.8
entities Tax payable Bank and other borrowings due	款項 應付税項 一年內到期之銀行及		0.1 106.7	0.3 78.7	14.1 73.8
within one year Mandatory convertible notes Provisions	其他借貸 強制性可換股票據 撥備	42 44 45	2,874.8 32.6 74.7	3,832.7 - 26.2	1,965.6 - 62.7
Other liabilities due within one year	一年內到期之 其他負債		_		0.6
one year	六世界限		5,352.2	7,347.6	5,967.4
Net current assets	流動資產淨值		10,113.8	3,994.3	4,259.5
Total assets less current liabilities	總資產減流動負債		28,903.7	20,865.4	19,653.2

at 31st December, 2010

於二零一零年十二月三十一日

		Notes 附註	31/12/2010 二零一零年 十二月三十一日 HK\$ Million 百萬港元	31/12/2009 二零零九年 十二月三十一日 HK\$ Million 百萬港元 (Restated) (重列)	1/1/2009 二零零九年 一月一日 HK\$ Million 百萬港元 (Restated) (重列)
Capital and reserves Share capital Share premium and reserves	股本及儲備 股本 股份溢價及儲備	37 39	1,390.6 15,968.9	1,217.8 11,423.5	1,130.3 9,161.7
Equity attributable to owners of the Company	本公司股東應佔 權益		17,359.5	12,641.3	10,292.0
Equity elements of mandatory convertible notes and warrants Shares held for employee ownership scheme	持有股份	44	1,616.5 (23.7)	- (28.0)	(32.6)
Employee share-based compensation reserve Share of net assets of subsidiaries	金儲備應佔附屬公司淨資產		10.6 6,033.6	9.9 6,732.5	10.0 6,039.8
Non-controlling interests	非控股權益		7,637.0	6,714.4	6,017.2
Total equity	權益總額		24,996.5	19,355.7	16,309.2
Non-current liabilities Bank and other borrowings due after one year Bonds Amount due to an associate Mandatory convertible notes Deferred tax liabilities Provisions	非流動負債 一年後到期之銀行及 其他借貸 債券 欠一間聯營公司款項 強制性可換股票據 遞延税項負債 撥備	42 43 44 30 45	2,690.4 500.0 47.1 45.9 610.9 12.9	407.6 500.0 - - 589.8 12.3	1,917.5 900.0 - - 501.8 24.7
			28,903.7	20,865.4	19,653.2

The consolidated financial statements on pages 63 to 204 were approved and authorised for issue by the Board of Directors on 30th March, 2011 and are signed on its behalf by:

第63頁至第204頁之綜合財務報表經董事會於 二零一一年三月三十日批准及授權刊發,並由 下列董事代表簽署:

Arthur George Dew 狄亞法

Director 董事 レ Li Chi Kong 李志剛 Director

董事



at 31st December, 2010

財務狀況表

於二零一零年十二月三十一日

Non-current assets Intangible assets Intangible assets Investments in subsidiaries Amounts due from subsidiaries Current assets Trade and other receivables Amounts due from subsidiaries 所屬公司欠款 Cash, deposits and cash equivalents Current liabilities Trade and other payables Amount due to a holding company Amounts due to subsidiaries Current liabilities Trade and other payables Amount due to a bolding company Amounts due to subsidiaries 流動資產 ② ② ② ② ② ③ ③ ② ③ ③ ③ ③ ③			31/12/2010 二零一零年	31/12/2009 二零零九年
Intangible assets Investments in subsidiaries Amounts due from subsidiaries 於附屬公司之投資 於附屬公司之投資 Phom Subsidiaries 於附屬公司欠款 Phom Subsidiaries 於附屬公司欠款 Phom Subsidiaries Current assets Trade and other receivables Amounts due from subsidiaries Short-term pledged bank deposit Cash, deposits and cash equivalents Cash, deposits and cash equivalents Current liabilities Trade and other payables Amount due to a holding company Amounts due to subsidiaries Trade and other payables Amount due to a holding company Amounts due to subsidiaries Table and other payables Trade and other payables Amount due to a holding company Amounts due to subsidiaries Table and other payables Trade and other payables			HK\$ Million	HK\$ Million 百萬港元
Investments in subsidiaries 於附屬公司之投資 附屬公司欠款 9,522.2 5,06 Current assets Trade and other receivables Amounts due from subsidiaries 附屬公司欠款 9,522.2 5,06 Current assets Trade and other receivables Amounts due from subsidiaries Short-term pledged bank deposit Cash, deposits and cash equivalents Cash, deposits and cash equivalents Current liabilities Trade and other payables Amount due to a holding company Amounts due to subsidiaries Trade and other payables Amount due to a bolding company Amounts due to subsidiaries Trade and other payables Amount due to a holding company Amounts due to subsidiaries Trade and other payables Amount due to a holding company Amounts due to subsidiaries Trade and other payables Amount due to a holding company Amounts due to subsidiaries Trade and other payables Amount due to a holding company Amounts due to subsidiaries Trade and other payables Amount due to a bolding company Amounts due to a bolding company Amounts due to subsidiaries Trade and other payables Trade and other payables Amount due to a bolding company Amounts due to a bolding company Amounts due to Subsidiaries Trade and other payables Trade and other payables		22	0.5	0.5
Current assets Trade and other receivables Amounts due from subsidiaries Short-term pledged bank deposit Cash, deposits and cash equivalents Current liabilities Trade and other payables Amount due to a holding company Amounts due to subsidiaries Net current assets 流動資産 第易及其他應付款項 大一間控股公司款項 大中間控股公司款項 大中間在股公司款項 大中間在股公司款項 大中間在股公司款項 大中間在股公司款項 大中間在股公司款項 大中間在股公司款項 大中間在股公司款可 大中間在股公司	tments in subsidiaries 於附屬公司之投	資 24	299.9	202.6
Current assets流動資產Trade and other receivables貿易及其他應收款項0.6Amounts due from subsidiaries附屬公司欠款25463.232Short-term pledged bank deposit短期銀行抵押存款98.013Cash, deposits and cash equivalents現金、存款及現金等價物356.5「大田健 and other payablesAmount due to a holding company次一間控股公司款項0.8Amounts due to subsidiaries欠附屬公司款項4023.33Net current assets流動資產淨值522.140	Ints due from subsidiaries	25	9,221.0	4,862.4
Trade and other receivables Amounts due from subsidiaries Short-term pledged bank deposit Cash, deposits and cash equivalents Current liabilities Trade and other payables Amount due to a holding company Amounts due to subsidiaries Net current assets \$\begin{array}{cccccccccccccccccccccccccccccccccccc			9,522.2	5,065.5
Amounts due from subsidiaries 附屬公司欠款 25 463.2 32 Short-term pledged bank deposit 短期銀行抵押存款 98.0 13 Cash, deposits and cash equivalents 現金、存款及現金等價物 35 6.5 568.3 46 Current liabilities				
Short-term pledged bank deposit 短期銀行抵押存款 98.0 cash, deposits and cash equivalents 現金、存款及現金等價物 35 6.5 568.3 46 Current liabilities				0.6 321.3
Current liabilities流動負債Trade and other payables貿易及其他應付款項0.8Amount due to a holding company欠一間控股公司款項22.11Amounts due to subsidiaries欠附屬公司款項4023.33Net current assets流動資產淨值522.140	-term pledged bank deposit 短期銀行抵押存	款	98.0	136.0
Current liabilities流動負債Trade and other payables貿易及其他應付款項0.8Amount due to a holding company欠一間控股公司款項22.11Amounts due to subsidiaries欠附屬公司款項4023.33Net current assets流動資產淨值522.140	deposits and cash equivalents 現金、存款及現	金寺	6.5	3.6
Trade and other payables Amount due to a holding company Amounts due to subsidiaries Net current assets ②			568.3	461.5
Amount due to a holding company 欠一間控股公司款項 22.1 1 23.3 3 3 46.2 5. Net current assets 流動資產淨值 522.1 40	ent liabilities 流動負債			
Amounts due to subsidiaries 欠附屬公司款項 40 23.3 3 46.2 5 Net current assets 流動資產淨值 522.1 40	1 /			0.4
Net current assets				14.2 38.2
Net current assets			46.2	52.8
			40.2	32.0
Total assets less current liabilities 總資產減流動負債 10.044.3 5.47	urrent assets 流動資產淨值		522.1	408.7
37.7	assets less current liabilities 總資產減流動負	債	10,044.3	5,474.2
Capital and reserves 股本及儲備	al and reserves 股本及儲備			
Share capital 股本 37 1,390.6 1,21	e capital 股本			1,217.8
Share premium and reserves 股份溢價及儲備 39 8,237.1 4,17	premium and reserves 股份溢慣及儲備	39	8,237.1	4,177.9
Total equity 權益總額 9,627.7 5,39	equity 權益總額		9,627.7	5,395.7
Non-current liability 非流動負債	current liability 非流動負債			
		款項 40	416.6	78.5
10,044.3 5,47			10,044.3	5,474.2

Arthur George Dew 狄亞法

Director 董事 M

Li Chi Kong 李志剛 Director 董事

Consolidated Statement of Changes in Equity

綜合權益變動表

for the year ended 31st December, 2010

						Attributable to ow 本公司	mers of the Comp 股東應佔	any					١	Non-controlling int 非控股權益	lerests		
		Share capital 股本 HKS Million 百萬港元	Share premium 股份溢價 HKS Million 百萬港元	Property revaluation reserve 物業重估機構 HKS Million 百萬港元	Investment revaluation reserve 投資重估機構 HKS Million 百萬港元	Capital redemption reserve 資本類回顧情 HKS Million 百萬港元	Translation reserve 運見婚費 HKS Million 百萬港元	Capital reserve 資本營備 HKS Million 百萬港元	Accumulated profits 累計滋利 HKS Million 百萬港元	Dividend reserve 股息儲備 HKS Million 百萬港元	Total 總計 HK\$ Million 百萬港元	Shares held for employee ownership sheme 身權員股份 擁有計劃 持有股份 HKS Million 百萬港元	Employee share-based compensation reserve 以駁分支付之 僱員酬金儲備 HKS Million 百萬港元	Equity elements of mandatory conversible notes and warrants 強制性 可換股權證之 權益部分 HK\$ Million 百萬港元	Share of net assets of subsidiaries 應估附屬公司 澤資產 HK\$ Million 百萬港元	Total 總計 HK\$ Million 百萬港元	Total equity 權益總額 HK\$ Million 百萬港元
At 1st January, 2009	於二零零九年一月一日	1,130.3	741.3	56.9	342.8	72.2	121.0	(11.7)	7,839.2	-	10,292.0	(32.6)	10.0	-	6,039.8	6,017.2	16,309.2
Profit for the year Other comprehensive income	本年度溢利 本年度其他全面	-	-	-	-	-	-	-	1,840.3	-	1,840.3	-	-	-	643.2	643.2	2,483.5
for the year	收益		-		44.4	-	16.8	0.1	10.3	-	71.6		-	-	18.4	18.4	90.0
Total comprehensive income for the year	本年度全面收益 總額	-	-	-	44.4	-	16.8	0.1	1,850.6	-	1,911.9	-	-	-	661.6	661.6	2,573.5
Exercise of warrants Decrease in non-controlling interests due to further acquisition of shares of	行使認股權證 因進一步收購 附屬公司股份 引致非控股	87.5	349.9	-	-	-	-	-	-	-	437.4	-	-	-	-	-	437.4
subsidiaries Decrease in non-controlling interests due to repurchase of	權益減少 因附屬公司 購回股份引致	-	-	-	-	-	-	-	-	-	-	-	-	-	(23.0)	(23.0)	(23.0)
shares by subsidiaries Deemed disposal of partial interests in subsidiaries	非控股權益減少 視為出售附屬公司之 部份權益	-	-	-	-	-	-	-	-	-	-	-	-	-	(101.6)	(101.6)	(101.6)
Purchase of shares for employee ownership scheme	就僱員股份擁有計劃 購買股份	-	-	-	-	-	-	-	-	-	-	(3.1)	-	-	-	(3.1)	(3.1)
Recognition of equity-settled share-based payment	確認以權益結算之 股份付款	-	-	-	-	-	-	-	-	-	-	-	7.6	-	-	7.6	7.6
Vesting of shares of the employee ownership scheme Dividend distribution to	僱員股份擁有計劃之 股份歸屬 分派予非控股權益之	-	-	-	-	-	-	-	-	-	-	7.7	(7.7)	-	-	-	-
non-controlling interests Proposed final dividend	股息 擬派末期股息	-	-	-	-	-	-	-	(91.3)	- 91.3	-	-	-	-	(168.6)	(168.6)	(168.6)
At 31st December, 2009	於二零零九年十二月三十一日	1,217.8	1,091.2	56.9	387.2	72.2	137.8	(11.6)	9,598.5	91.3	12,641.3	(28.0)	9.9	-	6,732.5	6,714.4	19,355.7
Profit for the year	本年度溢利	-	-	-	-	-	-	-	3,003.1	-	3,003.1	-	-	-	1,108.7	1,108.7	4,111.8
Other comprehensive income (expenses) for the year	本年度其他全面收益 (開支)		-	72.3	(59.7)	-	190.2	0.3	8.6	-	211.7	-	(0.8)	-	99.3	98.5	310.2
Total comprehensive income (expenses) for the year	本年度全面收益(開支) 總額	-	-	72.3	(59.7)	-	190.2	0.3	3,011.7	-	3,214.8	-	(0.8)	-	1,208.0	1,207.2	4,422.0
Issue of shares Issue of mandatory convertible	發行股份 附屬公司發行強制性可換股	172.8	1,261.8	-	-	-	-	-	-	-	1,434.6	-	-	-	-	-	1,434.6
notes and warrants by a subsidiary (note 44) Adjustment arising upon acquisitio of interest in an associate by a wholly owned subsidiary from	非全資附屬公司	-	-	-	-	-	-	-	-	-	-	-	-	1,616.5	-	1,616.5	1,616.5
a non wholly-owned subsidiary (note 48) Acquisition of additional interest		-	-	-	-	-	-	-	177.3	-	177.3	-	-	-	(177.3)	(177.3)	-
in a subsidiary Deemed acquisition of additional	権益	-	-	-	-	-	-	-	0.5	-	0.5	-	-	-	(3.3)	(3.3)	(2.8)
interests in subsidiaries Deemed disposal of partial	権益視為出售附屬公司之	-	-	-	-	-	-	-	(17.7)	-	(17.7)	-	-	-	(73.8)	(73.8)	(91.5)
interests in subsidiaries Recognition of equity-settled	部份權益 確認以權益結算之	-	-	-	-	-	-	-	-	-	-	-	-	-	27.9	27.9	27.9
share-based payment Purchase of shares held for employee ownership scheme	股份付款 購買就僱員股份擁有計劃 所持有股份	-	-					-	-			(3.6)	9.4			9.4	9.4
Vesting of shares of the employee ownership scheme		-	-		-	-	-	-			-	7.9	(7.9)	-	-	(3.0)	(3.0)
Dividend distribution to non-controlling interests	分派予非控股權益之 股息	-	-	-	-	-	-	-	-	-	-	-	-	-	(1,680.4)	(1,680.4)	(1,680.4)
Dividend paid Proposed final dividend	已付股息 餐派末期股息	-	-	-	-	-	-	-	(208.6)	(91.3) 208.6	(91.3)	-	-	-	-	-	(91.3)
At 31st December, 2010	於二零一零年十二月三十一日	1,390.6	2,353.0	129.2	327.5	72.2	328.0	(11.3)	12,561.7	208.6	17,359.5	(23.7)	10.6	1,616.5	6,033.6	7,637.0	24,996.5

綜合現金流量表

			2010	2009
		Notes	二零一零年 HK\$ Million	二零零九年 HK\$ Million
		附註	百萬港元	百萬港元
		114 HT		A 1 1 1 1 2 1
1 0	經營業務			
Profit for the year	本年度溢利		4,111.8	2,483.5
Adjustments for:	調整項目:			
Taxation	税項		316.7	331.1
Amortisation of intangible assets	無形資產攤銷		201.4	209.2
Bad and doubtful debts	呆壞賬		166.0	471.2
Finance costs	融資成本		72.1	86.1
Depreciation	折舊		68.5	64.8
Net exchange loss	匯		34.3	23.9
Expenses recognised for employee ownership scheme	就新鴻基有限公司(「新鴻基」)		J 1 .J	25.9
of Sun Hung Kai & Co. Limited ("SHK")	僱員擁有計劃確認之費用		9.2	7.1
Net loss on disposal of property, plant and	出售物業、廠房及設備		J, <u>z</u>	7.1
equipment	新損淨額 「新規淨額」		3.6	2.1
Impairment loss recognised for intangible assets	無形資產已確認之減值虧損		1.0	24.0
Amortisation of prepaid land lease payments	預繳地價攤銷		0.4	0.5
Impairment loss for amounts due from associates	聯營公司欠款之減值虧損		0.3	0.5
Gain on disposal of Disposal Group	出售已售出集團之收益	15	(1,093.9)	_
Net increase in fair value of investment properties	投資物業公平價值增加淨額	13	(794.9)	(973.6)
Share of results of associates	應佔聯營公司業績		(612.4)	(445.1)
Share of results of jointly controlled entities	應佔共同控制企業業績		(135.9)	(102.5)
Impairment loss reversed for properties held for sale	撥回待出售物業之減值虧損		(70.7)	(25.6)
Profit on disposal of a subsidiary	出售一間附屬公司之溢利		(29.3)	(23.0)
Net unrealised profit on financial assets and liabilities	透過損益賬按公平價值處理之		(23.3)	
at fair value through profit	金融資產及負債未變現溢利			
or loss	淨額		(11.0)	(62.0)
Profit on disposal of investment properties	出售投資物業之溢利		(9.4)	(2.1)
Impairment loss (reversed) recognised for hotel	就酒店物業(撥回)確認之		(311)	(2.1)
property	減值虧損		(5.7)	5.2
Profit on liquidation of subsidiaries	附屬公司清盤之溢利		(3.7)	_
Impairment loss (reversed) recognised for interests in	聯營公司權益(撥回)已確認之		(=1,	
associates	減值虧損		(2.3)	27.9
Net realised profit on disposal of available-for-sale	出售可供出售金融資產之已變現		(,	27.0
financial assets	溢利淨額		(2.1)	(16.6)
Net loss on deemed disposal of partial interests in	視為出售附屬公司部分權益時之		(,	(1313)
subsidiaries	虧損淨額		_	31.0
Profit on deemed acquisition of additional interests in	視為收購附屬公司額外權益時之			
subsidiaries	溢利		_	(13.7)
Profit on disposal of a jointly controlled entity	出售一間共同控制企業之溢利		_	(4.4)
Discount on acquisition of additional interest in	收購一間附屬公司額外權益之			, ,
a subsidiary '	折讓		_	(4.0)
Gain on distribution of assets	分派資產之收益		_	(0.4)
	未計營運資金變動前之			, , ,
working capital	經營業務現金流量		2,214.0	2,117.6
0 1				

		Notes 附註	2010 二零一零年 HK\$ Million 百萬港元	2009 二零零九年 HK\$ Million 百萬港元
Increase in loans and advances to consumer finance customers	私人財務客戶貸款及 墊款增加		(1,213.8)	(496.9)
Increase in properties held for sale and other inventories	待出售物業及其他存貨 增加		(1.4)	(0.7)
Decrease (increase) in financial assets at fair value through profit or loss Increase in trade and other receivables (Decrease) increase in trade and other payables (Decrease) increase in financial liabilities at fair value	透過損益賬按公平價值處理之 金融資產減少(增加) 貿易及其他應收款項增加 貿易及其他應付款項(減少)增加 透過損益賬按公平價值處理之		32.9 (1,116.7) (129.0)	(393.2) (1,048.7) 170.0
through profit or loss Increase in amount due to a holding company Increase (decrease) in provision and other liabilities Decrease in amount due to fellow subsidiaries	金融負債(減少)增加應付一間控股公司款項增加 接備及其他負債增加(減少)應付同系附屬公司款項減少		(31.5) 8.0 55.0 (0.2)	5.9 7.6 (52.6) (576.7)
Cash used in operations	經營所用之現金		(182.7)	(267.7)
Interest paid Hong Kong Profits Tax paid Tax outside Hong Kong paid	已付利息 已付香港利得税 已付香港境外税項		(87.1) (207.4) (23.6)	(108.8) (184.9) (4.2)
Net cash used in operating activities	經營業務所用之現金淨額		(500.8)	(565.6)
Investing activities Proceeds on disposal of Disposal Group Amounts repaid by associates Dividend received from associates Disposal of a subsidiary Decrease (increase) in pledged bank deposits Proceeds on disposal of investment properties Proceeds on disposal of available-for-sale financial assets Amounts repaid by jointly controlled entities Proceeds on disposal of property, plant and equipment Proceeds from distribution of assets Distribution from liquidation of a jointly controlled entity Amounts advanced to an associate Fixed deposits with banks placed Acquisition of additional interest in associates Purchase of property, plant and equipment Amounts repaid to jointly controlled entities Increase in prepaid deposits for acquisition of property, plant and equipment Additions to intangible assets Net payment of statutory deposits Liquidation/disposal of subsidiaries Amounts advanced to jointly controlled entities Purchase of available-for-sale financial assets Additions to investment properties Acquisition of jointly controlled entities Dividend received from a jointly controlled entity Acquisition of interests in associates	投資等務出環計學學學學學學學學學學學學學學學學學學學學學學學學學學學學學學學學學學學學	15 8	1,509.6 322.6 47.5 39.6 38.1 22.1 7.4 4.7 0.7 - 0.6 (299.0) (282.4) (223.3) (113.4) (52.1) (29.6) (19.6) (14.8) (11.8) (8.5) (6.8) (1.4) (0.2)	- 0.1 24.9 - (7.2) 12.6 18.6 4.4 0.1 0.4 - (24.0) - (39.8) - (62.6) (17.7) 0.1 (4.7) (2.7) (3.0) (53.9) 1.0 (48.4)
Net cash from (used in) investing activities	投資業務所產生(所用)之現金淨額		930.0	(201.8)



			2010	2009
		Notes	二零一零年 HK\$ Million	二零零九年
		附註	百萬港元	HK\$ Million 百萬港元
		1.14 HT	H P/0/0	H F41678
Financing activities	融資業務			
New bank and other borrowings raised	籌集所得新造銀行及其他借貸		2,906.5	707.0
Proceeds from issue of mandatory convertible notes	發行強制性可換股票據及		4 =00.0	
and warrants	認股權證之所得款項		1,708.0	- 0.1
Amounts advanced by associates Repayment of bank and other borrowings	聯營公司墊款 償還銀行及其他借貸		47.2 (1,631.8)	0.1 (394.5)
Amounts repaid to fellow subsidiaries	償還同系附屬公司款項		(800.0)	(394.3)
Dividends and repayments by subsidiaries to	附屬公司向非控股權益		(000.0)	
non-controlling interests	派付股息及還款		(218.3)	(167.6)
Amount paid for shares repurchased and	附屬公司購回及註銷股份所		(33337)	(10110)
cancelled by subsidiaries	支付款項		(91.5)	(90.1)
Dividends paid to equity shareholders	支付予權益股東之股息		(91.3)	-
Purchase of shares for employee ownership	就新鴻基僱員股份擁有計劃		()	
scheme of SHK	收購股份 小購欠 ((3.6)	(3.1)
Acquisition of additional interests in subsidiaries			(2.8)	(19.0)
Net proceeds received from issue of shares of the Company	本公司發行股份之已收所得 款項淨額		_	437.4
Net proceeds received from issue of shares by	一間附屬公司發行股份之已收所得		_	437.4
a subsidiary	款項淨額		_	294.1
Amount advanced by a jointly controlled entity	一間共同控制企業墊款		_	35.0
Repayment of bonds	償還債券		_	(400.0)
Amounts repaid to associates	償還聯營公司款項		-	(0.2)
Net cash from financing activities	融資業務所產生之現金淨額		1,822.4	399.1
Net increase (decrease) in cash and cash equivalents	現金及現金等價物增加(減少)淨額		2,251.6	(368.3)
F(C + CC + 1 + 1 + 1 + 1 + 1 + 1 + 1 + 1 +	际 六岭 毛 入 日 编		2.2	
Effect of foreign exchange rate changes	匯率變動之影響		2.2	0.8
Cash and cash equivalents at the beginning of the year	r 於年初之現金及現金等價物		1,668.8	2,036.3
cush and cash equivalents at the segiming of the year			1,000.0	2,030.3
Cash and cash equivalents at the end of the year	於年末之現金及現金等價物		3,922.6	1,668.8
,			,	.,,,,,,,,,,,,,,,,,,,,,,,,,,,,,,,,,,,,,,
Analysis of the balances of cash and cash equivalents	現金及現金等價物結餘分析			
Cash and cash equivalents	現金及現金等價物	35	3,972.6	1,686.8
Bank overdrafts	銀行透支	42	(50.0)	(18.0)
			(= = = =)	(1010)
			3,922.6	1,668.8
			- /	1,55010

Notes to the Consolidated Financial Statements

for the year ended 31st December, 2010

1. GENERAL

The Company is a public limited company incorporated in the Hong Kong Special Administrative Region ("Hong Kong") and its shares are listed on The Stock Exchange of Hong Kong Limited ("Stock Exchange"). The ultimate holding company is Allied Group Limited, a listed public limited company which is also incorporated in Hong Kong. The ultimate controlling party of the Company is the trustees of Lee & Lee Trust. The address of the principal place of business of the trustees of Lee & Lee Trust is 24/F, Allied Kajima Building, 138 Gloucester Road, Wanchai, Hong Kong. The address of the Company is 22/F, Allied Kajima Building, 138 Gloucester Road, Wanchai, Hong Kong.

The consolidated financial statements are presented in Hong Kong dollars, which is the same as the functional currency of the Company.

The Company acts as an investment holding company. The principal activities of its principal subsidiaries, associates and jointly controlled entities are set out in notes 56, 57 and 58 respectively.

2. APPLICATION OF NEW AND REVISED HONG KONG FINANCIAL REPORTING STANDARDS ("HKFRSs")

In the current year, the Group has applied a number of new and revised Standards, Amendments to Standards and Interpretations ("new and revised HKFRSs") issued by the Hong Kong Institute of Certified Public Accountants ("HKICPA"). Except as described below, the adoption of the new and revised HKFRSs has had no material effect on the consolidated financial statements of the Group for the current or prior accounting periods.

HKAS 27 (revised 2008) Consolidated and Separate Financial Statements

HKAS 27 (revised 2008) has resulted in changes in the Group's accounting policies regarding increases or decreases in ownership interests in subsidiaries of the Company. In prior years, increases in interests in existing subsidiaries of the Company were treated in the same manner as the acquisition of subsidiaries, with goodwill or a bargain purchase gain being recognised, where appropriate. The impact of decreases in interests in subsidiaries of the Company that did not involve loss of control was recognised in profit or loss. Under HKAS 27 (revised 2008), all increases or decreases in interests in subsidiaries that do not result in gaining or losing control of the subsidiaries are accounted for as equity transactions, with no impact on profit or loss.

綜合財務報表附註

截至二零一零年十二月三十一日止年度

1. 一般資料

本公司為一間在香港特別行政區(「香港」) 註冊成立之公眾有限公司,其股份於香港 聯合交易所有限公司(「聯交所」)上市。最 終控股公司為聯合集團有限公司,為於香 港註冊成立之公眾上市有限公司。本公 司之最終控制方為Lee and Lee Trust之受 託人,Lee and Lee Trust之受託人之主要 營業地點之地址為香港灣仔告士打道138 號聯合鹿島大廈24樓。本公司註冊辦事處 及主要營業地址為香港灣仔告士打道138 號聯合鹿島大廈22樓。

綜合財務報表以港元呈列,與本公司之功 能貨幣相同。

本公司為一間投資控股公司,其主要附屬公司、聯營公司及共同控制企業之主要業務分別載於附註56、57及58。

採用新訂及經修訂香港財務報告準則 (「香港財務報告準則」)

於本年度,本集團已採用由香港會計師公 會(「香港會計師公會」)所頒佈之若干新訂 及經修訂之準則、準則修訂及詮釋(「新訂 及經修訂香港財務報告準則」)。除了以下 闡述者外,採納該等新訂及經修訂香港財 務報告準則對本會計期間或過往會計期間 之本集團綜合財務報表並無重大影響。

香港會計準則第27號(二零零八年經修訂) 綜合及獨立財務報表

香港會計準則第27號(二零零八年經修訂) 導致有關本公司附屬公司之所有權權益增加或減少之本集團會計政策出現變動。於 過往年度,增加本公司現有附屬公司之權。 於適當時確認商譽或議價購買收益。 於本公司附屬公司之權益減少但不涉及告 去控制權則於損益賬確認。根據香港會計 準則第27號(二零零八年經修訂),於附屬 公司之權益之所有增加或減少而不導致獲 得或失去附屬公司之控制權均列為權益交 易,並對損益賬並無影響。

2. APPLICATION OF NEW AND REVISED HONG KONG FINANCIAL REPORTING STANDARDS ("HKFRSs") (CONT'D)

HKAS 27 (revised 2008) Consolidated and Separate Financial Statements (Cont'd)

The following table summaries the effect on equity in respect of the various changes in interests in subsidiaries of the Company without loss of control during the year:

綜合財務報表附註(續)

截至二零一零年十二月三十一日止年度

 採用新訂及經修訂香港財務報告準則 (「香港財務報告準則 |)(續)

香港會計準則第27號(二零零八年經修訂) 綜合及獨立財務報表(續)

下表概述有關於年內在沒有失去本公司附屬公司控制權之情況下本公司附屬公司權 益之各種變動對權益之影響:

HK\$ Million 百萬港元

Credited (charged) to accumulated profits in respect of:

Acquisition of additional interest in a subsidiary

Deemed acquisition of partial interests in subsidiaries

就下列各項於累計溢利入賬 (扣除):

收購一間附屬公司之額外 權益 視為收購附屬公司之部份 權益

0.5

(17.7)

(17.2)

In addition, during the year, a wholly-owned subsidiary of the Company acquired an associate from SHK, a non wholly-owned subsidiary of the Company. Accordingly, the effective interest in the associate held by the Group increased. A difference of HK\$177.3 million between the consideration and the increase in effective interest in the associate attributable to the Group, by which the noncontrolling interests are adjusted, was recognised directly in equity attributable to owners of the Company (note 48).

Under HKAS 27(as revised in 2008), the definition of non-controlling interest has been changed. Specifically, under the revised Standard, non-controlling interest is defined as the equity in a subsidiary not attributable, directly or indirectly, to a parent. The application of the revised Standard has resulted in shares held for employee ownership scheme and employee share-based compensation reserve of a subsidiary being included as part of non-controlling interest in the consolidated statement of financial position and consolidated statement of changes in equity. Previously, such reserves were presented separately in the consolidated statement of financial position and consolidated statement of changes in equity. In addition, the equity elements of mandatory convertible notes and warrants issued during the year (note 44) is so included as part of non-controlling interest for the application of the revised Standard.

Amendment to HKAS 17 Leases

As part of Improvements to HKFRSs issued in 2009, HKAS 17 has been amended in relation to the classification of leasehold land. Before the amendment to HKAS 17, HKAS 17 required leasehold land to be classified as operating leases and to present leasehold land as prepaid lease payments in the consolidated statement of financial position. The amendment has removed such a requirement.

此外,於年內,本公司之全資附屬公司向本公司之非全資附屬公司新鴻基收購一間聯營公司。因此,本集團於該聯營公司之實際權益有所增加。代價與本集團應佔聯營公司之實際權益增加之差額177.3百萬港元(非控股權益已據此作出調整)於本公司股東應佔權益中直接確認(附註48)。

香港會計準則第17號租賃之修訂本

作為於二零零九年頒佈之香港財務報告準則之改進之一部分,香港會計準則第17號已就有關租賃土地分類作出修訂。於香港會計準則第17號修訂前,香港會計準則第17號修訂前,香港會計準則第17號要求將租賃土地分類為經營租賃並在綜合財務狀況表內列為預付租賃支出。該修訂已經刪除有關要求。

截至二零一零年十二月三十一日止年度

2. APPLICATION OF NEW AND REVISED HONG KONG FINANCIAL REPORTING STANDARDS ("HKFRSs") (CONT'D)

Amendment to HKAS 17 Leases (Cont'd)

In accordance with the transitional provisions of HKAS 17, the Group reassessed the classification of unexpired leasehold land as at 1st January, 2010 based on information which existed at the inception of the leases. Leasehold land that qualifies for the finance lease classification has been reclassified from "prepaid and lease payments" to "property, plant and equipment" retrospectively. The adjustments in respect of the comparative figures are as follows:

採用新訂及經修訂香港財務報告準則 (「香港財務報告準則 |)(續)

香港會計準則第17號租賃之修訂本(續)

根據香港會計準則第17號之過渡條文,本集團基於租賃開始時已有之資料重新評估於二零一零年一月一日尚未屆滿之租賃土地分類。符合融資租賃分類之租賃土地由「預繳地價」重新分類至「物業、廠房及設備」,且具追溯效力。有關比較數字之調整如下:

			31/12/2009			1/1/2009		
		二零零九年十二月三十一日			二零零九年一月一日			
		Originally			Originally			
		stated 原先呈列	Adjustments 調整	Restated 重列	stated 原先呈列	Adjustments 調整	Restated 重列	
		HK\$ Million 百萬港元						
Property, plant and	物業、廠房及							
equipment Prepaid land lease payments	設備 預繳地價	304.9	327.8	632.7	314.5	333.3	647.8	
non-currentPrepaid land lease payments	一非即期 預繳地價	335.2	(322.2)	13.0	341.2	(327.8)	13.4	
– current	一即期	6.0	(5.6)	0.4	6.0	(5.5)	0.5	
		646.1	-	646.1	661.7	-	661.7	

As at 31st December, 2010, leasehold land that qualifies for finance lease classification with the carrying amount of HK\$320.6 million has been included in property, plant and equipment. The application of the amendment to HKAS 17 has had no impact on the net profit and total equity of the Group.

Hong Kong Interpretation 5 Presentation of Financial Statements – Classification by the Borrower of a Term Loan that Contains a Repayment on Demand Clause ("HK Int-5")

HK Int-5 clarifies that term loans that include a clause that gives the lender the unconditional right to call the loans at any time ("repayment on demand clause") should be classified by the borrower as current liabilities. The Group has applied HK Int-5 for the first time in the current year. HK Int-5 requires retrospective application.

In order to comply with the requirements set out in HK Int-5, the Group has changed its accounting policy on classification of borrowings with a repayment on demand clause. In the past, the classification of such borrowings were determined based on the agreed scheduled repayment dates set out in the loan agreements. Under HK Int-5, term borrowings with a repayment on demand clause are classified as current liabilities.

於二零一零年十二月三十一日,符合融資租賃分類的租賃土地賬面值為320.6百萬港元,已計入物業、廠房及設備。應用香港會計準則第17號之修訂本對本集團之溢利淨額及權益總額並無影響。

香港詮釋第5號財務報表之列報 — 借款人 對載有按要求償還條文之定期貸款之分類 (「香港詮釋第5號」)

香港詮釋第5號澄清借款人應將載有賦予貸款人無條件權利隨時要求還款之條文 (「按要求償還條文」)之定期貸款分類為流動負債。本集團已於本年度首次應用香港 詮釋第5號。香港詮釋第5號須追溯應用。

為符合香港詮釋第5號所載規定,本集團已更改其對具有按要求償還條文之借貸作分類之會計政策。過往,該等借貸分類乃根據貸款協議所載之協定預定還款日期釐定。根據香港詮釋第5號,具有按要求償還條文之定期貸款乃分類為流動負債。

 APPLICATION OF NEW AND REVISED HONG KONG FINANCIAL REPORTING STANDARDS ("HKFRSs") (CONT'D)

Hong Kong Interpretation 5 Presentation of Financial Statements – Classification by the Borrower of a Term Loan that Contains a Repayment on Demand Clause ("HK Int-5") (Cont'd)

As a result, bank and other borrowings that contain a repayment on demand clause with the aggregate carrying amounts of HK\$734.0 million and HK\$561.8 million have been reclassified from non-current liabilities to current liabilities as at 31st December, 2009 and 1st January, 2009 respectively. As at 31st December, 2010, bank and other borrowings (that are repayable more than one year after the end of the reporting period but contain a repayment on demand clause) with the aggregate carrying amount of HK\$245.9 million have been classified as current liabilities. The application of HK Int-5 has had no impact on the reported profit or loss for the current and prior years.

New and revised Standards and Interpretations in issue but not yet effective

The Group has not early applied the following new and revised standards and amendments that have been issued but are not yet effective, and are relevant to the operations of the Group.

HKAS 12 (Amendment)

Deferred Tax: Recovery of
Underlying Assets¹
Related Party Disclosures²

HKAS 24 (Revised)

Classification of Rights Issues³

HKFRS 7 (Amendment)

Disclosures – Transfers of
Financial Assets⁴
Financial Instruments⁵

- Effective for annual periods beginning on or after 1st January, 2012
- ² Effective for annual periods beginning on or after 1st January, 2011
- Effective for annual periods beginning on or after 1st February, 2010
- ⁴ Effective for annual periods beginning on or after 1st July, 2011
- ⁵ Effective for annual periods beginning on or after 1st January, 2013

The amendments to HKAS 12 "Deferred Tax: Recovery of Underlying Assets" mainly deal with the measurement of deferred tax for investment properties that are measured using the fair value model in accordance with HKAS 40 "Investment Property". Based on the amendments, for the purposes of measuring deferred tax liabilities and deferred tax assets for investment properties measured using the fair value model, the carrying amounts of the investment properties are presumed to be recovered through sale, unless the presumption is rebutted in certain circumstances. The Group anticipates that the application of the amendments to HKAS 12 may affect the measurement of the Group's deferred taxation. The management is still in the process of assessing the impact of adoption of the amendments.

綜合財務報表附註(續)

截至二零一零年十二月三十一日止年度

 採用新訂及經修訂香港財務報告準則 (「香港財務報告準則 |)(續)

香港詮釋第5號財務報表之列報 ─ 借款人 對載有按要求償還條文之定期貸款之分類 (「香港詮釋第5號」)(續)

因此,具有按要求償還條文而賬面總值為734.0百萬港元及561.8百萬港元之銀行及其他借貸已分別於二零零九年十二月三十一日及二零零九年一月一日由非流動負債重新分類為流動負債。於二零一零年十二月三十一日,須於報告期末起計超過一年後償還但具有按要求償還條文之銀行及其他借貸(其賬面總值為245.9百萬港元),已分類為流動負債。應用香港詮釋第5號並無對本年度及過往年度所呈報損益構成影響。

已頒佈但尚未生效之新訂及經修訂準則及 詮釋

本集團並無提早採用以下已頒佈但未生效 並與本集團業務有關之新訂及經修訂準則 及修訂本。

香港會計準則第12號 (修訂本) 香港會計準則第24號 (經修訂) 香港會計準則第32號 (修訂本) 香港財務報告準則第7號 (修訂本)

(修訂本) 資產⁴ 香港財務報告準則第9號 金融工具⁵

- · 於二零一二年一月一日或以後開始之年度期間 生效
- 2 於二零一一年一月一日或以後開始之年度期間 生效______
- 3 於二零一零年二月一日或以後開始之年度期間 生效
- 4 於二零一一年七月一日或以後開始之年度期間
- 5 於二零一三年一月一日或以後開始之年度期間 生效

香港會計準則第12號之修訂「遞延稅項: 相關資產收回」主要處理根據香港會計準 則第40號「投資物業」以公平價值模式計量 之投資物業遞延稅項之計量。根據該等修 訂,為計量按公平價值模式計量投資物業 之遞延稅項負債及遞延稅項資產,投資物 業之賬面值乃推斷為透過銷售收回,除 有關推斷在若干情況下被駁回。本集團預 期應用香港會計準則第12號之修訂可能對 本集團遞延稅項之計量構成影響。管理層 仍在評估該等修訂之影響。

綜合財務報表附註(續)

截至二零一零年十二月三十一日止年度

for the year ended 31st December, 2010

2. APPLICATION OF NEW AND REVISED HONG KONG FINANCIAL REPORTING STANDARDS ("HKFRSs") (CONT'D)

New and revised Standards and Interpretations in issue but not yet effective (Cont'd)

HKFRS 9 (as issued in November 2009) introduces new requirements for the classification and measurement of financial assets. HKFRS 9 (as revised in November 2010) adds requirements for financial liabilities and for derecognition. HKFRS 9 is effective for annual periods beginning on or after 1st January, 2013, with earlier application permitted.

Under HKFRS 9, all recognised financial assets that are within the scope of HKAS 39 "Financial Instruments: Recognition and Measurement" are subsequently measured at either amortised cost or fair value. Specifically, debt investments that are held within a business model whose objective is to collect the contractual cash flows, and that have contractual cash flows that are solely payments of principal and interest on the principal outstanding are generally measured at amortised cost at the end of subsequent accounting periods. All other debt investments and equity investments are measured at their fair values at the end of subsequent accounting periods. In addition, an entity may make an irrevocable election to present changes in fair value of equity investments in other comprehensive income, with only dividend income recognised in profit or loss. The applicable of HKFRS 9 might affect the measurement of the Group's financial assets. The management is still in the process of assessing the impact of adoption of HKFRS9.

The directors of the Company ("Directors") anticipate that the application of the other new and revised standards and amendments will have no material impact on the results and the financial position of the Group.

3. RECLASSIFICATION

During the year, the Group has changed the classification of interest receivable on consumer finance business (previously included in "trade and other receivables") to "loans and advances to consumer finance customers". The Group considers the new presentation is more appropriate. In order to conform to the current year's classification, interest receivable of HK\$72.6 million as at 1st January, 2009 and HK\$68.0 million as at 31st December, 2009 were reclassified from "trade and other receivables" to "loans and advances to consumer finance customers".

 採用新訂及經修訂香港財務報告準則 (「香港財務報告準則 |)(續)

已頒佈但尚未生效之新訂及經修訂準則及 詮釋(續)

香港財務報告準則第9號(於二零零九年十一月頒佈)對金融資產之分類及計量引入新規定。香港財務報告準則第9號(二零一零年十一月經修訂)加入有關金融負債及終止確認之規定。香港財務報告準則第9號於二零一三年一月一日或以後開始之年度期間生效,亦可提前應用。

根據香港財務報告準則第9號,所有屬香 港會計準則第39號「金融工具:確認及計 量」範疇內之已確認金融資產,其後均按 攤銷成本或公平價值計量。尤其是,按商 業模式持有而目的為收取合約現金流之債 務投資,以及純粹為支付本金及未償還本 金之利息而擁有合約現金流之債務投資, 一般均於其後會計期間結算日按攤銷成本 計量。所有其他債務投資及股本投資均於 其後會計期間結算日按公平價值計量。此 外,一個實體均可以不撤銷地選擇在其他 全面收益中呈列股權投資之公平價值變 動, 並只在損益中確認股息收入。採用香 港財務報告準則第9號可能會影響本集團 金融資產之計量。管理層仍在評估採納香 港財務報告準則第9號之影響。

本公司董事(「董事」)預期,應用其他新訂及經修訂準則及修訂本,將不會對本集團之業績及財務狀況構成重大影響。

3. 重新分類

年內,本集團將私人財務業務的應收利息 (先前納入「貿易及其他應收款項」內)改為 分類至「私人財務客戶貸款及墊款」。本集 團認為新呈列方式較為恰當。為貫徹本年 度的分類,於二零零九年一月一日及二零 零九年十二月三十一日的應收利息分別為 72.6百萬港元及68.0百萬港元,已由「貿 易及其他應收款項」重新分類為「私人財務 客戶貸款及墊款」。

4. SIGNIFICANT ACCOUNTING POLICIES

Basis of preparation

The consolidated financial statements have been prepared on the historical cost basis, except for certain properties and financial instruments, which are measured at fair value, as explained in the principal accounting policies set out below.

The consolidated financial statements have been prepared in accordance with HKFRSs issued by the HKICPA. In addition, the consolidated financial statements include applicable disclosures required by the Rules Governing the Listing of Securities on Stock Exchange and by the Hong Kong Companies Ordinance.

Basis of consolidation

The consolidated financial statements incorporate the financial statements of the Company and entities controlled by the Company (its subsidiaries). Control is achieved where the Company has the power to govern the financial and operating policies of an entity so as to obtain benefits from its activities.

The results of subsidiaries acquired or disposed of during the year are included in the consolidated income statement from the effective date of acquisition and up to the effective date of disposal, as appropriate.

Where necessary, adjustments are made to the financial statements of subsidiaries to bring their accounting policies in line with those used by other members of the Group.

All intra-group transactions, balances, income and expenses are eliminated on consolidation.

Non-controlling interests in subsidiaries are presented separately from the Group's equity therein.

Allocation of total comprehensive income to non-controlling interests

Total comprehensive income and expense of a subsidiary is attributed to the owners of the Company and to the non-controlling interests even if this results in the non-controlling interests having a deficit balance. Prior to 1st January, 2010, losses applicable to the non-controlling interests in excess of the non-controlling interests in the subsidiary's equity were allocated against the interests of the Group except to the extent that the non-controlling interests had a binding obligation and were able to make an additional investment to cover the losses.

綜合財務報表附註(續)

截至二零一零年十二月三十一日止年度

4. 主要會計政策

編製基準

綜合財務報表乃按歷史成本基準編製,惟 下列會計政策所説明按公平價值計量的若 干物業及金融工具除外。

綜合財務報表乃根據香港會計師公會頒佈 的香港財務報告準則編製。此外,綜合財 務報表載列聯交所證券上市規則及香港公 司條例規定之相關披露內容。

綜合基準

綜合財務報表包括本公司及受本公司控制 之公司(附屬公司)之財務報表。倘本公司 有權支配一間公司之財務及經營政策而自 其業務獲利,即控制該公司。

於年內所收購或出售的附屬公司,其業績 均自收購生效日期起及截至出售生效日期 止(如適用)計入綜合收益賬。

如有需要,本集團會對附屬公司之財務報 表作出調整,使其會計政策與本集團其他 成員公司所採用者一致。

所有集團內交易、結餘、收入及開支均於 綜合賬目時全數對銷。

附屬公司之非控股權益與本集團所佔權益 分開呈列。

向非控股權益分配全面收益總額

一家附屬公司之全面收益及開支總額歸予本公司股東及非控股權益,即使此舉會令於非控股權益出現赤字結餘。於二零一零年一月一日之前,非控股權益所佔虧損超出非控股權益所佔附屬公司權益之差額在本集團之權益扣除,惟非控股權益有約定責任且可額外投資彌補虧損者除外。

綜合財務報表附註(續)

截至二零一零年十二月三十一日止年度

for the year ended 31st December, 2010

4. SIGNIFICANT ACCOUNTING POLICIES (CONT'D)

Basis of consolidation (Cont'd)

Changes in the Group's ownership interests in existing subsidiaries

Changes in the Group's ownership interests in existing subsidiaries on or after 1st January, 2010

Changes in the Group's ownership interests in subsidiaries that do not result in the Group losing control over the subsidiaries are accounted for as equity transactions. The carrying amounts of the Group's interests and the noncontrolling interests are adjusted to reflect the changes in their relative interests in the subsidiaries. Any difference between the amount by which the non-controlling interests are adjusted and the fair value of the consideration paid or received is recognised directly in equity and attributed to owners of the Company.

When the Group loses control of a subsidiary, the profit or loss on disposal is calculated as the difference between (i) the aggregate of the fair value of the consideration received and the fair value of any retained interest and (ii) the previous carrying amount of the assets (including goodwill), and liabilities of the subsidiary and any noncontrolling interests. Where certain assets of the subsidiary are measured at revalued amounts or fair values and the related cumulative gain or loss has been recognised in other comprehensive income and accumulated in equity, the amounts previously recognised in other comprehensive income and accumulated in equity are accounted for as if the Company had directly disposed of the related assets (i.e. reclassified to profit or loss or transferred directly to retained earnings). The fair value of any investment retained in the former subsidiary at the date when control is lost is regarded as the fair value on initial recognition for subsequent accounting under HKAS 39 Financial Instruments: Recognition and Measurement or, when applicable, the cost on initial recognition of an investment in an associate or a jointly controlled entity.

Changes in the Group's ownership interests in existing subsidiaries prior to 1st January, 2010

Increases in interests in existing subsidiaries were treated in the same manner as the acquisition of subsidiaries, with goodwill or a bargain purchase gain being recognised where appropriate. For decreases in interests in subsidiaries, regardless of whether the disposals would result in the Group losing control over the subsidiaries, the difference between the consideration received and the adjustment to the non-controlling interests was recognised in profit or loss.

主要會計政策(續)

綜合基準(續)

本集團於現有附屬公司擁有權權益之變動

於二零一零年一月一日或之後本集團於現 有附屬公司擁有權權益之變動

倘本集團於附屬公司之擁有權權益出現變動,但並無導致本集團失去對該等附屬公司之控制權,則入賬列作權益交易。本集團之權益與非控股權益之賬面值均予以調整,以反映彼等於附屬公司之相關權益之變動。非控股權益之調整款額與已付或已收代價之公平價值兩者間之差額,均直接於權益確認並歸屬於本公司股東。

倘本集團失去對附屬公司之控制權,則出 售所產生之損益按(i)已收代價之公平價值 及任何保留權益之公平價值,及(ii)該附屬 公司之資產(包括商譽)及負債以及任何非 控股權益兩者間之差額計算。倘附屬公司 之若干資產按重估金額或公平價值計量, 而相關累計損益已於其他全面收益中確認 並累計入權益中,則先前於其他全面收益 確認並累計入權益之款額,會按猶如本公 司已直接出售相關資產入賬(即重新分類 至損益或直接轉撥至保留盈利)。於失去 控制權當日在前附屬公司保留之任何投資 之公平價值,會根據香港會計準則第39號 金融工具:確認及計量在其後入賬時被列 作首次確認時之公平價值,或(如適用)首 次確認於聯營公司或共同控制企業之投資 之成本。

於二零一零年一月一日前本集團於現有附 屬公司之擁有權權益之變動

現有附屬公司之權益增加與收購附屬公司 之處理方法相同,於適當時確認商譽或議 價收購收益。就於附屬公司之權益減少而 言,不論有關出售事項會否導致本集團失 去有關附屬公司之控制權,已收代價與對 非控股權益的調整之間的差額會於損益賬 中確認。

4. SIGNIFICANT ACCOUNTING POLICIES (CONT'D)

Business combinations

Business combinations that took place on or after 1st January, 2010

Acquisitions of businesses are accounted for using the acquisition method. The consideration transferred in a business combination is measured at fair value, which is calculated as the sum of the acquisition-date fair values of the assets transferred by the Group, liabilities incurred by the Group to the former owners of the acquiree and the equity interests issued by the Group in exchange for control of the acquiree. Acquisition-related costs are generally recognised in profit or loss as incurred.

At the acquisition date, the identifiable assets acquired and the liabilities assumed are recognised at their fair value at the acquisition date, except that:

- deferred tax assets or liabilities and liabilities or assets related to employee benefit arrangements are recognised and measured in accordance with HKAS 12 Income Taxes and HKAS 19 Employee Benefits respectively;
- liabilities or equity instruments related to share-based payment transactions of the acquiree or the replacement of an acquiree's share-based payment transactions with share-based payment transactions of the Group are measured in accordance with HKFRS 2 Share-based Payment at the acquisition date; and
- assets (or disposal groups) that are classified as held for sale in accordance with HKFRS 5 Non-current Assets Held for Sale and Discontinued Operations are measured in accordance with that Standard.

Goodwill is measured as the excess of the sum of the consideration transferred, the amount of any non-controlling interests in the acquiree, and the fair value of the acquirer's previously held equity interest in the acquiree (if any) over the net of the acquisition-date amounts of the identifiable assets acquired and the liabilities assumed. If, after assessment, the net of the acquisition-date amounts of the identifiable assets acquired and liabilities assumed exceeds the sum of the consideration transferred, the amount of any non-controlling interests in the acquiree and the fair value of the acquirer's previously held interest in the acquiree (if any), the excess is recognised immediately in profit or loss as a bargain purchase gain.

綜合財務報表附註(續)

截至二零一零年十二月三十一日止年度

4. 主要會計政策(續)

業務合併

於二零一零年一月一日或之後進行之業務 合併

業務收購採用收購法列賬。業務合併中之 轉讓代價按公平價值計量,而公平價值乃 按於收購日本集團所轉讓之資產、本集團 向被收購公司原股東產生之負債及本集團 於交換被收購公司之控制權發行之股權之 公平價值之總額計算。收購相關費用一般 於產生時在損益賬確認。

所收購之可識別資產及所承擔之負債乃於 收購日按公平價值確認,惟以下情況除 外:

- 遞延稅項資產或負債及與僱員福利安 排有關之負債或資產分別按香港會計 準則第12號所得稅及香港會計準則第 19號僱員福利確認及計量;
- 與被收購公司以股份付款之交易有關或以本集團以股份付款之交易取代被收購公司以股份付款之交易有關之負債或權益工具,於收購當日按香港財務報告準則第2號以股份支付之款項計量;及
- 按照香港財務報告準則第5號持作出售之非流動資產及已終止經營業務分類為持作出售之資產(或出售組別)按照該準則計量。

商譽按所轉讓之代價、任何非控股權益於 被收購公司中所佔金額、及收購公司以往 持有之被收購公司股權之公平價值(如有) 之總和,減所收購可識別資產及所承擔負 債於收購當日之淨值後,所超出之差資額 量。倘經過評估後,所與關門識別 資產 所承擔負債於收購當日之淨額高於轉讓之 代價、任何非控股權益於被收購公司 時公司 以及收購公司以往持有之被收 司股權之公平價值(如有)之總和,則差額 即時於損益賬內確認為議價收購收益。

4. SIGNIFICANT ACCOUNTING POLICIES (CONT'D)

Business combinations (Cont'd)

Business combinations that took place on or after 1st January, 2010 (Cont'd)

Non-controlling interests that are present ownership interests and entitle their holders to a proportionate share of the entity's net assets in the event of liquidation may be initially measured either at fair value or at the non-controlling interests' proportionate share of the recognised amounts of the acquiree's identifiable net assets. The choice of measurement basis is made on a transaction-bytransaction basis. Other types of non-controlling interests are measured at their fair value or another measurement basis required by another Standard.

Where the consideration the Group transfers in a business combination includes assets or liabilities resulting from a contingent consideration arrangement, the contingent consideration is measured at its acquisition-date fair value and considered as part of the consideration transferred in a business combination. Changes in the fair value of the contingent consideration that qualify as measurement period adjustments are adjusted retrospectively, with the corresponding adjustments being made against goodwill or gain on bargain purchase. Measurement period adjustments are adjustments that arise from additional information obtained during the measurement period about facts and circumstances that existed as of the acquisition date. Measurement period does not exceed one year from the acquisition date.

The subsequent accounting for changes in the fair value of the contingent consideration that do not qualify as measurement period adjustments depends on how the contingent consideration is classified. Contingent consideration that is classified as equity is not remeasured at subsequent reporting dates and its subsequent settlement is accounted for within equity. Contingent consideration that is classified as an asset or a liability is remeasured at subsequent reporting dates in accordance with HKAS 39, or HKAS 37 Provisions, Contingent Liabilities and Contingent Assets, as appropriate, with the corresponding gain or loss being recognised in profit or loss.

When a business combination is achieved in stages, the Group's previously held equity interest in the acquiree is remeasured to fair value at the acquisition date (i.e. the date when the Group obtains control), and the resulting gain or loss, if any, is recognised in profit or loss. Amounts arising from interests in the acquiree prior to the acquisition date that have previously been recognised in other comprehensive income are reclassified to profit or loss where such treatment would be appropriate if that interest were disposed of.

截至二零一零年十二月三十一日止年度

業務合併(續)

4. 主要會計政策(續)

於二零一零年一月一日或之後進行之業務 合併(續)

屬現時擁有權權益且持有人有權於清盤時按比例分佔公司淨資產之非控股權益,可初步按公平價值或非控股權益應佔被收購公司可識別淨資產之已確認金額比例計量。計量基準可按每項交易而選擇。其他種類之非控股權益乃按其公平價值或另一項準則規定之另一項計量基準計量。

倘本集團於業務合併中轉讓之代價包括因或然代價安排而引致之資產或負債,則有關或然代價會接收購當日之公平價值計量,並會被視為於業務合併中轉讓之代代價之一部分。倘合資格作出計量期調整之或然代價公平價值有變,則有關變動會作出納應調整。計量期調整指因於計量期內取相應調整。計量期調整指因於計量則內取得有關於收購當日已存在之事實及情況之額外資料而產生之調整。計量期為收購當日起計不超過一年。

其後是否將不合資格作出計量期調整之或 然代價公平價值之變動入賬,則視乎或然 代價之分類方式而定。被分類為權益之或 然代價不會於往後之報告日期重新計量, 而其後償付之款項則於權益內入賬。 類為資產或負債之或然代價於往後之報告 日期按照香港會計準則第39號或香港會計 準則第37號撥備、或然負債及或然資產 (視適用情況而定)重新計量,相應之收益 或虧損則於損益賬內確認。

倘業務合併會分階段完成,則本集團以往 所持被收購公司之股權會按收購當日(即 本集團取得控制權當日)之公平價值重新 計量,而所產生之損益(如有)則於損益賬 內確認。就被收購公司權益在收購日期前 於其他全面收益中所確認之數額,會重新 分類至損益賬(若此處埋方法適用於出售 該權益)。

4. SIGNIFICANT ACCOUNTING POLICIES (CONT'D)

Business combinations (Cont'd)

Business combinations that took place on or after 1st January, 2010 (Cont'd)

Changes in the value of the previously held equity interest recognised in other comprehensive income and accumulated in equity before the acquisition date are reclassified to profit or loss when the Group obtains control over the acquiree.

If the initial accounting for a business combination is incomplete by the end of the reporting period in which the combination occurs, the Group reports provisional amounts for the items for which the accounting is incomplete. Those provisional amounts are adjusted during the measurement period (see above), or additional assets or liabilities are recognised, to reflect new information obtained about facts and circumstances that existed as of the acquisition date that, if known, would have affected the amounts recognised as of that date.

Business combinations that took place prior to 1st January, 2010

The acquisition of businesses is accounted for using the purchase method. The cost of the acquisition is measured at the aggregate of the fair values, at the date of exchange, of assets given, liabilities incurred or assumed, and equity instruments issued by the Group in exchange for control of the acquiree, plus any costs directly attributable to the business combination. The acquiree's identifiable assets, liabilities and contingent liabilities that meet the relevant conditions for recognition are generally recognised at their fair values at the acquisition date.

Goodwill arising on acquisition is recognised as an asset and initially measured at cost, being the excess of the cost of the acquisition over the Group's interest in the recognised amounts of the identifiable assets, liabilities and contingent liabilities recognised. If, after reassessment, the Group's interest in the recognised amounts of the acquiree's identifiable assets, liabilities and contingent liabilities exceeded the cost of the acquisition, the excess was recognised immediately in profit or loss.

The interest of minority shareholders in the acquiree is initially measured at the minority's proportionate share of the recognised amounts of the assets, liabilities and contingent liabilities recognised of the acquiree.

When a subsidiary is acquired through more than one exchange transaction, the cost of acquisition is the aggregate cost of the individual transactions, with the cost of each individual transaction determined at the date of each exchange transaction. Each transaction is treated separately to determine the goodwill on that transaction, using cost and fair value information at the date of each exchange transaction.

綜合財務報表附註(續)

截至二零一零年十二月三十一日止年度

4. 主要會計政策(續)

業務合併(續)

於二零一零年一月一日或之後進行之業務 合併(續)

於收購日期前在其他全面收益確認及在權 益中累計之先前所持股權之價值變動,會 於本集團取得對被收購公司之控制權時重 新分類至損益賬。

倘業務合併未能於進行合併之報告期結束 前完成初步入賬,則本集團會呈報未完成 入賬之項目之臨時金額。該等臨時金額會 於計量期(見上文)內,或確認額外資產或 負債時調整,以反映所取得有關於收購當 日已存在之事實及情況(如已知),並會影 響於確認當日之金額之新資料。

於二零一零年一月一日之前進行之業務 合併

業務收購採用收購法列賬。收購成本為換取所收購公司控制權而所給予資產、所產生或所承擔之負債及本集團發行之權益工具於交易日期之公平總值,加上業務合併之直接應佔成本總和。所收購公司之可識別資產、負債及或然負債若符合相關確認條件,則一般按收購當日之公平價值確認。

收購產生之商譽確認為資產,按成本(即收購成本超出本集團佔所確認可識別資產、負債及或然負債確認金額權益之差額)初始入賬。當重新評估後,倘本集團佔所收購公司可識別資產、負債及或然負債確認金額權益高於收購成本,則差額即時於損益賬內確認。

所收購公司之少數股東權益初步按少數股 東權益佔所收購公司已確認資產、負債及 或然負債之已確認金額之比例計量。

如透過多項交換交易收購附屬公司,則收 購成本為各項交易成本總和,而各項交易 之成本於交易當日釐定。每項交易單獨處 理,以交易當日之成本及公平價值資料計 算有關交易產生之商譽。

綜合財務報表附註(續)

for the year ended 31st December, 2010

截至二零一零年十二月三十一日止年度

4. SIGNIFICANT ACCOUNTING POLICIES (CONT'D)

Investments in subsidiaries

Investments in subsidiaries are included in the Company's statement of financial position at cost plus deemed capital contribution less impairment. The results of subsidiaries are accounted for by the Company on the basis of dividend received or receivable.

Interests in associates

An associate is an entity over which the Group has significant influence and that is neither a subsidiary nor an interest in a joint venture. Significant influence is the power to participate in the financial and operating policy decisions of the investee but is not control or joint control over those policies.

The results and assets and liabilities of associates are incorporated in these consolidated financial statements using the equity method of accounting. Under the equity method, investments in associates are carried in the consolidated statement of financial position at cost as adjusted for post-acquisition changes in the Group's share of the net assets of the associate, less any identified impairment loss. Where necessary, adjustments are made to bring the accounting policies of associates in conformity with the Group. When the Group's share of losses of an associate equals or exceeds its interest in that associate (which includes any long-term interests that, in substance, form part of the Group's net investment in the associate), the Group discontinues recognising its share of further losses. An additional share of losses is provided for and a liability is recognised only to the extent that the Group has incurred legal or constructive obligations or made payments on behalf of that associate.

Any excess of the cost of acquisition over the Group's share of the net fair value of the identifiable assets, liabilities and contingent liabilities of the associate recognised at the date of acquisition is recognised as goodwill. The goodwill is included within the carrying amount of the investment and is not tested for impairment separately. Instead, the entire carrying amount of the investment is tested for impairment as a single asset. Any impairment loss recognised is not allocated to any asset, including goodwill, that forms part of the carrying amount of the investment in the associate. Any reversal of impairment loss is recognised to the extent that the recoverable amount of the investment subsequently increases.

When a group entity transacts with an associate of the Group, profits and losses are eliminated to the extent of the Group's interest in the relevant associate.

4. 主要會計政策(續)

於附屬公司之投資

於附屬公司之投資乃按成本及視為資本出 資扣除減值列入本公司財務狀況表。附屬 公司之業績乃由本公司按已收或應收股息 列賬。

於聯營公司之權益

聯營公司指本集團可對其發揮重大影響之公司,而該公司既非附屬公司,亦非於合營公司之權益。重大影響力指有權參與被投資公司財務及營運決策,但並非控制或共同控制該等政策之權力。

收購成本超出本集團應佔收購當日在聯營公司之已確認可識別資產、負債及或然負債中所佔公平淨值之任何差額均確認為商譽。商譽乃計入投資之賬面值,並無作獨立減值。反之,投資之整項賬面值會作為一項獨立資產作減值測試。任何已確認之減值虧損並不撥入任何資產(包括商譽),並組成聯營公司投資之賬面值一部分。任何減值虧損之撥回於投資可收回金額其後增加時確認。

倘集團公司與本集團之聯營公司交易,則 盈虧以本集團於有關聯營公司之權益為限 而撇銷。

4. SIGNIFICANT ACCOUNTING POLICIES (CONT'D)

Interests in jointly controlled entities

A joint venture is a contractual arrangement whereby the Group and other parties undertake an economic activity that is subject to joint control, that is when the strategic financial and operating policy decisions relating to the activities require the unanimous consent of the parties sharing control.

Joint venture arrangements that involve the establishment of a separate entity in which venturers have joint control over the economic activity of the entity are referred to as jointly controlled entities. The results and assets and liabilities of jointly controlled entities are incorporated in the consolidated financial statement using the equity method of accounting. Under the equity method, investments in jointly controlled entities are carried in the consolidated statement of financial position at cost as adjusted for post-acquisition changes in the Group's share of the net assets of the jointly controlled entities, less any identified impairment loss. Where necessary, adjustments are made to bring the accounting policies of jointly controlled entities in conformity with the Group. When the Group's share of losses of a jointly controlled entity equals or exceeds its interest in that jointly controlled entity (which includes any long-term interests that, in substance, form part of the Group's net investment in the jointly controlled entity), the Group discontinues recognising its share of further losses. An additional share of losses is provided for and a liability is recognised only to the extent that the Group has incurred legal or constructive obligations or made payments on behalf of that jointly controlled entity.

Any excess of the cost of acquisition over the Group's share of the net fair value of the identifiable assets, liabilities and contingent liabilities of the jointly controlled entity recognised at the date of acquisition is recognised as goodwill. Goodwill is included within the carrying amount of the investment and is not tested for impairment separately. Instead, the entire carrying amount of the investment is tested for impairment as a single asset. Any impairment loss recognised is not allocated to any asset, including goodwill, that forms part of the carrying amount of the investment in the jointly controlled entity. Any reversal of impairment loss is recognised to the extent that the recoverable amount of the investment subsequently increases.

Where a Group entity transacts with a jointly controlled entity of the Group, unrealised profits and losses are eliminated to the extent of the Group's interest in the jointly controlled entity.

綜合財務報表附註(續)

截至二零一零年十二月三十一日止年度

4. 主要會計政策(續)

於共同控制企業之權益

合營公司乃一項合約性安排,根據安排, 本集團與其他各方共同經營一項各方共同 控制之商業活動,而有關該業務之策略性 財務及經營政策決策需要共同控制之各方 一致同意。

涉及另外建立合營方共同控制某一企業之 經濟活動的單獨實體之合營公司安排乃列 為共同控制企業。共同控制企業之業績、 資產及負債以會計權益法合併入綜合財務 報表。根據權益法,於共同控制企業之 投資按成本並就本集團應佔該共同控制企 業淨資產之收購後變動調整及扣除任何已 識別減值虧損在綜合財務狀況表內列賬。 如有需要,可調整共同控制企業之會計政 策,使之與本集團一致。倘本集團應佔共 同控制企業虧損等於或超出本集團於該共 同控制企業之權益(包括實際構成本集團 於該共同控制企業之淨投資之任何長期權 益),則本集團即終止確認其應佔虧損, 惟倘本集團產生法律或推定責任或須代表 共同控制企業付款,則撥備額外應佔虧損 及確認負債。

收購成本超出本集團應佔收購當日在共同控制企業之已確認可識別資產、負債及或然負債中所佔公平淨值之任何差額均確認為商譽。商譽乃計入投資之賬面值,並無作獨立減值測試。反之,投資之整項賬面值會作為一項獨立資產作減值測試。任何已確認之減值虧損並不撥入任何組成共同控制企業公司投資之賬面值一部分之資產(包括商譽),任何減值虧損之撥回於投資可收回金額其後增加時確認。

倘本集團與其共同控制企業交易,則未變 現盈虧以本集團於該共同控制企業之權益 為限撤銷。

綜合財務報表附註(續)

截至二零一零年十二月三十一日止年度

for the year ended 31st December, 2010

4. SIGNIFICANT ACCOUNTING POLICIES (CONT'D)

Goodwill

Goodwill arising on an acquisition of a subsidiary, an associate or a jointly controlled entity for which the agreement date is on or after 1st January, 2005 represents the excess of the cost of acquisition over the Group's interest in the fair value of the identifiable assets, liabilities and contingent liabilities of the relevant subsidiary, associate or jointly controlled entity at the date of acquisition. Such goodwill is carried at cost less any accumulated impairment losses.

Capitalised goodwill arising on an acquisition of a subsidiary is presented separately in the consolidated statement of financial position. Capitalised goodwill arising on an acquisition of an associate or a jointly controlled entity is included in the cost of the investment of the relevant associate or jointly controlled entity.

On subsequent disposal of the relevant subsidiary, associate and jointly controlled entity, the attributable amount of goodwill capitalised is included in the determination of the amount of profit or loss on disposal.

Revenue recognition

Revenue is measured at the fair value of the consideration received or receivable and represents amounts receivable for goods sold and services provided in the normal course of business, net of discounts and sales related taxes.

Income from properties developed for sale is recognised when the significant risks and rewards of ownership of the properties are transferred to buyers, which is when the construction of relevant properties has been completed and the properties have been delivered to the purchasers and collectibility of related receivables is reasonably assured. Profit or loss arising from the outright sale of an entire development property prior to completion is recognised when a binding sales contract becomes unconditional and the risks and rewards of the ownership have been transferred to the buyer. Deposits received from sales of properties are carried in the statement of financial position under current liabilities.

Rental income from properties under operating leases, including rentals invoiced in advance, is recognised on a straight-line basis over the terms of the relevant leases.

4. 主要會計政策(續)

商譽

收購一間附屬公司、聯營公司或共同控制企業(協議日期為於二零零五年一月一日或之後)產生之商譽,指收購成本超逾本集團於收購當日應佔相關附屬公司、聯營公司或共同控制企業之可識別資產、負債及或然負債之公平價值之權益之差額。該等商譽乃按成本減任何累計減值虧損列賬。

收購附屬公司產生之資本化商譽於綜合財務狀況表內分開列賬。收購聯營公司或共同控制企業產生之資本化商譽列入有關聯營公司或共同控制企業之投資成本。

其後出售有關附屬公司、聯營公司或共同 控制企業,資本化商譽之應佔金額乃計入 釐定出售之損益。

收入確認

收入按日常業務中已收及應收代價之公平 價值計算,指已售貨品及已提供服務之應 收款項,扣除折扣及相關銷售稅項。

出售發展物業的收入於物業擁有權的重大 風險及回報均轉讓予買方時確認,指當相 關物業的建築工程已完成而物業已交付予 買方,並可合理確定收取有關應收款項的 可能性時。在建築竣工前將整個發展物業 出售所得的溢利或虧損於一份具約東力的 銷售合同成為無條件及擁有權的風險及回 報已轉讓予買方時確認。已收取的預售 宇訂金則列入財務狀況表的流動負債內。

經營租約之物業租金收入(包括提前開出發票之租金)乃以直線基準於相關租賃期內確認。

4. SIGNIFICANT ACCOUNTING POLICIES (CONT'D)

Revenue recognition (Cont'd)

Income from the provision of services, including medical services, nursing agencies, physiotherapy and dental services and elderly care services, is recognised upon the provision of the relevant services or on a time apportionment basis over the terms of the service contracts.

Income from the sale of goods is recognised when the significant risks and rewards of ownership have been transferred to the buyer, provided that the Group maintains neither managerial involvement to the degree usually associated with ownership, nor effective control over the goods sold.

Revenue from hotel operations is recognised when services are provided.

Interest income from a financial asset is recognised on a time apportionment basis, taking into account the principal amounts outstanding and at the effective interest rate applicable, which is the rate that discounts the estimated future cash flows through the expected life of the financial asset to that asset's net carrying amount on initial recognition.

Dividend income from investments is recognised when the owner's right to receive payment has been established.

Commission income is recognised as income on a trade date basis.

Underwriting commission, sub-underwriting income, placing commission and sub-placing commission are recognised as income in accordance with the terms and conditions of the relevant agreement or deal mandate when the relevant significant act has been completed.

Fees for management and advisory of funds are recognised when the related services are rendered.

Realised profits or losses from financial assets at fair value through profit or loss are recognised on a trade date basis whilst the unrealised profits or losses are recognised from valuation at the end of the reporting period.

綜合財務報表附註(續)

截至二零一零年十二月三十一日止年度

主要會計政策(續)

收入確認(續)

提供服務(包括醫療服務、護理介紹所、 物理治療及牙科服務及護老服務)之收入 於提供相關服務時或於該等服務合約期內 按已服務時間之比例確認。

銷售貨品之收入於擁有權之重大風險及回 報均轉讓予買家時,且本集團已不能就其 擁有權作出相關行政參與及對售出貨品亦 無有效控制權時確認。

酒店業務收入於提供服務時確認。

一項金融資產之利息收入乃按時間攤分 法,並參照尚未償還本金額及按所適用之 實際利率確認,而實際利率為於金融資產 之預期可用年期將估計日後現金流量折現 至該資產初始確認時之賬面淨值之實際比 率。

來自投資之股息收入於擁有人收取付款之 權利建立時確認。

佣金收入乃按交易日期基準確認為收入。

包銷佣金、分包銷收益、配售佣金及分配售佣金於有關重大活動完成時,根據相關協議或交易授權之條款及條件確認為收入。

基金之管理及顧問費於提供有關服務時確認。

來自透過損益賬按公平價值處理之金融資 產已變現盈虧,以交易日期基準確認,而 未變現盈虧則於報告期末按估值確認。

截至二零一零年十二月三十一日止年度

4. SIGNIFICANT ACCOUNTING POLICIES (CONT'D)

Revenue recognition (Cont'd)

Profits or losses on trading in foreign currencies include both realised and unrealised gains less losses and charges, and premiums arising from position squaring and valuation at the end of the reporting period of foreign currency positions on hand.

Leasing

Leases are classified as finance leases whenever the terms of the lease transfer substantially all the risks and rewards of ownership to the lessee. All other leases are classified as operating leases.

The Group as lessor

Amounts due from lessees under finance leases are recorded as receivables at the amount of the Group's net investment in the leases. Finance lease income is allocated to accounting periods so as to reflect a constant periodic rate of return on the Group's net investment outstanding in respect of the leases.

Rental income from operating leases is recognised in profit or loss on a straight-line basis over the term of the relevant lease.

The Group as lessee

Assets held under finance leases are recognised as assets of the Group at their fair value at the inception of the lease or, if lower, at the present value of the minimum lease payments. The corresponding liability to the lessor is included in the consolidated statement of financial position as a finance lease obligation. Lease payments are apportioned between finance charges and reduction of the lease obligation so as to achieve a constant rate of interest on the remaining balance of the liability. Finance expenses are charged directly to profit or loss.

Operating lease payments are recongised as an expense on a straight-line basis over the term of the relevant lease. Benefits received and receivable as an incentive to enter into an operating lease are recognised as a reduction of rental expense over the lease term on a straight-line basis.

4. 主要會計政策(續)

收入確認(續)

外幣交易之盈虧包括已變現及未變現盈利 減虧損及費用、以及因平倉產生之溢價及 手頭外幣倉盤於報告期末之估值。

和約

倘租賃之條款將擁有權之絕大部份風險及 回報轉予承租人時,租約歸類為融資租 約。所有其他租約歸類為經營租約。

本集團作為出租人

融資租約應收承租人之款項按本集團於租約之淨投資列作應收款項。融資租約收入分配至各會計期間,以按固定期間比率反映本集團就租約之未償還淨投資之回報。

經營租約之租金收入以直線法於相關租期 內於損益賬內確認。

本集團作為承租人

根據融資租約持有之資產以其公平價值於 租約期初或以最低租約付款之現值(以較 低者為準)確認為本集團資產。欠出租人 之相應負債在綜合財務狀況表內列為融資 租約承擔。租約付款在融資費用及租約承 擔減少之間按比例分配,以就負債之餘額 達致固定利率。融資費用直接於損益賬內 扣除。

經營租約付款乃在相關租期內以直線法確認為費用。因訂立一項經營租約作為獎勵之已收及應收福利乃以直線法於租期確認 為租金開支減少。

4. SIGNIFICANT ACCOUNTING POLICIES (CONT'D)

Leasehold land and buildings

When a lease includes both land and building elements, the Group assesses the classification of each element as a finance or an operating lease separately based on the assessment as to whether substantially all the risks and rewards incidental to ownership of each element have been transferred to the Group. Specifically, the minimum lease payments (including any lump-sum upfront payments) are allocated between the land and the building elements in proportion to the relative fair values of the leasehold interests in the land element and building element of the lease at the inception of the lease.

To the extent the allocation of the lease payments can be made reliably, interest in leasehold land that is accounted for as an operating lease is presented as "prepaid land lease payments" in the consolidated statement of financial position and is amortised over the lease term on a straight-line basis. When the lease payments cannot be allocated reliably between the land and building elements, the entire lease is generally classified as a finance lease and accounted for as property, plant and equipment.

Foreign currencies

The individual financial statements of each group entity are presented in the currency of the primary economic environment in which the entity operates (its functional currency). For the purpose of the consolidated financial statements, the results and financial position of each entity are expressed in Hong Kong dollars, which is the functional currency of the Company, and the presentation currency for the consolidated financial statements.

In preparing the financial statements of each group individual entity, transactions in currencies other than the functional currency of that entity (foreign currencies) are recorded in the respective functional currency (i.e. the currency of the primary economic environment in which the entity operates) at the rates of exchange prevailing on the dates of the transactions. At the end of each reporting period, monetary items denominated in foreign currencies are retranslated at the rates prevailing at that date. Nonmonetary items carried at fair value that are denominated in foreign currencies are retranslated at the rates prevailing on the date when the fair value was determined. Nonmonetary items that are measured in terms of historical cost in a foreign currency are not retranslated.

綜合財務報表附註(續)

截至二零一零年十二月三十一日止年度

4. 主要會計政策(續)

租賃土地及樓宇

倘租賃包括土地及樓宇元素時,本集團則會根據各項元素的擁有權所附帶之絕大部分風險及回報是否已轉讓予本集團,分別評估各元素應分類為融資或經營租約。特別是於租約開始時,最低租約付款(包括任何一次性預付款項)按租約內土地元素及樓宇元素之租賃權益之相對公平價值,按比例分配到土地及樓宇元素。

倘能可靠地劃分租約付款時,列賬為經營租約的租賃土地權益於綜合財務狀況表呈列為「預繳地價」,並按直線法於租賃期內攤銷。倘租約付款未能於土地及樓宇元素作可靠分配,則於該情況下整份租約一般分類為融資租約及列賬為物業、廠房及設備。

外幣

各個集團公司之個別財務報表乃以有關公司營運所在主要經濟環境之貨幣(其功能貨幣)呈列。就綜合財務報表而言,各公司之業績及財務狀況以本公司之功能貨幣港元呈列,而港元亦為綜合財務報表之呈列貨幣。

在編製各個別集團公司之財務報表時,以公司功能貨幣以外之貨幣(外幣)進行的交易按交易當日之匯率以各自之功能貨幣(即公司營運所在主要經濟環境之貨幣)記錄。於報告期末,以外幣計值之貨幣項目按各報告期末之匯率重新換算。以外幣計值按公平價值列賬之非貨幣項目按釐定公平價值之日期的匯率重新換算。以外幣之歷史成本計值之非貨幣項目不會重新換算。

綜合財務報表附註(續)

截至二零一零年十二月三十一日止年度

for the year ended 31st December, 2010

4. SIGNIFICANT ACCOUNTING POLICIES (CONT'D)

Foreign currencies (Cont'd)

Exchange differences arising on the settlement of monetary items, and on the translation of monetary items, are recognised in profit or loss in the period in which they arise. Exchange differences arising on the retranslation of non-monetary items carried at fair value are included in profit or loss for the period except for exchange differences arising on the retranslation of non-monetary items in respect of which gains and losses are recognised directly in other comprehensive income, in which cases, the exchange differences are also recognised directly in other comprehensive income.

For the purpose of presenting the consolidated financial statements, the assets and liabilities of the Group's foreign operations are translated into the presentation currency of the Group (i.e. Hong Kong dollars) at the rate of exchange prevailing at the end of the reporting period, and their income and expense items are translated at the average exchange rates for the year, unless exchange rates fluctuate significantly during that period, in which case, the exchange rates prevailing at the dates of transactions are used. Exchange differences arising, if any, are recognised in other comprehensive income and accumulated in equity (the translation reserve).

Goodwill and fair value adjustments on identifiable asset acquired arising on an acquisition of a foreign operation are treated as assets and liabilities of that foreign operation and retranslated at the rate of exchange prevailing at the end of the reporting period. Exchange differences arising are recognised in the translation reserve.

Borrowing costs

Borrowing costs directly attributable to the acquisition, construction or production of qualifying assets, which are assets that necessarily take a substantial period of time to get ready for their intended use or sale, are added to the cost of those assets until such time as the assets are substantially ready for their intended use or sale. Investment income earned on the temporary investment of specific borrowings pending their expenditure on qualifying assets is deducted from the borrowing costs eligible for capitalisation.

All other borrowing costs are recognised on a time apportionment basis, taking into account the principal and the effective interest rates. They are charged to the profit or loss in the period in which they are incurred.

4. 主要會計政策(續)

外幣(續)

因結算貨幣項目及換算貨幣項目產生之匯 兑差額於本期間之損益賬確認。重新換算 以公平價值列賬之非貨幣性項目產生之匯 兑差額計入該期間之損益賬內,惟重新換 算非貨幣性項目產生之匯兑差額,其盈虧 直接於其他全面收益確認,在此情況下, 匯兑差額亦直接於其他全面收益中確認。

就呈列綜合財務報表而言,本集團海外經營業務之資產及負債乃按報告期末之適用 匯率換算至本集團之呈列貨幣(即港元), 而收入及支出項目乃按該年之平均匯率進 行換算,除非匯率於該期間出現大幅波動 則作別論,於此情況下,則採用於交易當 日之匯率換算。所產生之匯兑差額(如有) 乃於其他全面收益確認,並於權益累計 (匯兑儲備)。

因收購海外業務產生之商譽及可識別資產 之公平價值調整,乃視作海外業務之資產 及負債處理及按報告期末之現行匯率重新 換算。所產生之匯兑差額於匯兑儲備內確 認。

借貸成本

與收購、建造或生產合資格資產(即需用較長期間才可作擬定用途或銷售的資產)直接有關之借貸成本加入至該等資產之成本,直至該等資產絕大部份已達致可作擬定用途或銷售為止。擬投資於未完成資產之特定借貸在用於特定投資前所作暫時投資賺取之投資收入,從合資格資本化之借貸成本中扣除。

其他所有借貸成本乃經計及本金與實際利率後,以時間攤分法確認,並於產生之期間在損益賬扣除。

4. SIGNIFICANT ACCOUNTING POLICIES (CONT'D)

Employee benefits

Employee entitlements to annual leave are recognised when they accrue to employees. A provision is made for the estimated liability for annual leave as a result of services rendered by employees up to the end of the reporting period.

The contributions payable to the Group's retirement benefit schemes and the mandatory provident fund scheme are charged to the consolidated income statement as an expense when employees have rendered service entitling them to the contribution.

The Group recognises a liability and an expense for bonuses and profit-sharing, where appropriate, based on approved formulas that take into consideration the profit attributable to the Group after certain adjustments. The Group recognises a provision where contractually obliged or where there is a past practice that has created a constructive obligation.

For shares of SHK ("Awarded Shares") granted under the employee ownership scheme of SHK, the fair value of the employee services received is determined by reference to the fair value of Awarded Shares granted at the grant date and is expensed on a straight-line basis over the vesting period, with a corresponding increase in equity (employee share-based compensation reserve). At the end of each reporting period, the Group revises its estimates of the number of Awarded Shares that are expected to ultimately vest. The impact of the revision of the estimates, if any, is recognised in the consolidated income statement, with a corresponding adjustment to the employee share-based compensation reserve.

Taxation

Taxation represents the sum of the tax currently payable and deferred tax.

The tax currently payable is based on taxable profit for the year. Taxable profit differs from profit as reported in the consolidated income statement because it excludes items of income or expense that are taxable or deductible in other years and it further excludes items that are never taxable or deductible. The Group's liability for current tax is calculated using tax rates that have been enacted or substantively enacted by the end of the reporting period.

綜合財務報表附註(續)

截至二零一零年十二月三十一日止年度

主要會計政策(續)

僱員福利

僱員應享年假之權益於僱員應享有時確 認。就因僱員提供服務而計至報告期末之 年假之估計負債作出撥備。

應付予本集團之退休福利計劃及強制性公 積金計劃供款於僱員提供使其有權獲得供 款之服務時作為開支在綜合收益賬內扣 除。

本集團按照認可計算方法就花紅及分攤溢 利確認負債及開支(如適用),該計算方法 已考慮本集團應佔溢利並作出若干調整。 於出現合約責任或過往慣例引致推定責任 時,本集團即確認撥備。

根據新鴻基僱員股份擁有計劃授出的新鴻基股份(「獎授股份」),所獲取僱員服務的公平價值參考於授出日期所授出獎授股份的公平價值釐定,並採用直線法於歸屬期內支銷,及於權益(以股份支付之僱員酬金儲備)增加相應數額。於每個報告期末,本集團調整對預期最終歸屬獎授股份數目的估計,調整估計所產生的影響(如有)在綜合收益賬確認,及對以股份支付之僱員酬金儲備作出相應調整。

锁饵

税項指現時應付税項及遞延税項。

現時應付税項乃按本年度應課税溢利計算。應課税溢利與綜合收益賬中所報溢利不同,因為其不包括在其他年度應課税之收入或可扣税之開支,亦不包括非課税或扣稅之項目。本集團之即期稅項負債乃按報告期末已頒佈或實際頒佈之稅率計算。

綜合財務報表附註(續)

for the year ended 31st December, 2010

截至二零一零年十二月三十一日止年度

4. SIGNIFICANT ACCOUNTING POLICIES (CONT'D)

Taxation (Cont'd)

Deferred tax is recognised on temporary differences between the carrying amounts of assets and liabilities in the consolidated financial statements and the corresponding tax bases used in the computation of taxable profit. Deferred tax liabilities are generally recognised for all taxable temporary differences. Deferred tax assets are generally recognised for all deductible temporary difference to the extent that it is probable that taxable profits will be available against which those deductible temporary differences can be utilised. Such assets and liabilities are not recognised if the temporary differences arise from goodwill or from the initial recognition (other than in a business combination) of other assets and liabilities in a transaction that affects neither the taxable profit nor the accounting profit.

Deferred tax liabilities are recognised for taxable temporary differences associated with investments in subsidiaries and interests in associates and jointly controlled entities, except where the Group is able to control the reversal of the temporary difference and it is probable that the temporary difference will not reverse in the foreseeable future. Deferred tax assets arising from deductible temporary differences associated with such investments and interests are only recognised to the extent that it is probable that there will be sufficient taxable profits against which to utilise the benefits of the temporary differences and they are expected to reverse in the foreseeable future.

The carrying amount of deferred tax assets is reviewed at the end of the reporting period and reduced to the extent that it is no longer probable that sufficient taxable profits will be available to allow all or part of the asset to be recovered.

Deferred tax assets and liabilities are measured at the tax rates that are expected to apply in the period in which the liability is settled or the asset realised, based on tax rates (and tax law) that have been enacted or substantively enacted by the end of the reporting period. The measurement of deferred tax liabilities and assets reflects the tax consequences that would follow from the manner in which the Group expects, at the end of the reporting period, to recover or settle the carrying amounts of its assets and liabilities. Deferred tax is recognised in profit or loss, except when it relates to items that are recognised in other comprehensive income or directly in equity, in which case the deferred tax is also recognised in other comprehensive income or directly in equity respectively.

主要會計政策(續)

税項(續)

遞延稅項乃以綜合財務報表資產及負債賬面值與計算應課稅溢利所用相應稅基間之臨時差額確認。遞延稅項負債通常會就所有應課稅臨時差額確認。遞延稅項資產則於有可能以可扣稅臨時差額抵銷之應課稅溢利之情況下予以確認。若於一項交易中,因商譽或初始確認(不包括業務合併)其他資產及負債而引致既不影響應課稅溢利亦不影響會計溢利之臨時差額,則不會確認該等資產及負債。

遞延稅項負債乃按於附屬公司之投資及聯營公司及共同控制企業之權益產生之應課稅臨時差額而確認,惟若本集團有能力控制臨時差額之沖回及臨時差額不會於可預見之未來沖回之情況除外。與有關投資及權益相關之可扣稅臨時差額產生之遞延稅項資產,僅在可能有足夠應課稅溢利以動用臨時差額利益及預期於可見將來撥回時確認。

遞延税項資產之賬面值於報告期末作檢 討,並在不再有可能會有足夠應課稅溢利 收回全部或部份資產價值時作調減。

遞延稅項資產及負債乃按預期於償還負債 或變現資產之期間按報告期末已頒佈或實 際頒佈之稅率(及稅法)計算。遞延稅項負 債及資產之計算結果反映本集團於報告期 末預期就收回或償付資產及負債賬面值可 能引致之稅務後果。遞延稅項於損益賬中 確認,惟與於其他全面收益或直接於權益 確認之項目相關者除外,於該情況下,遞 延稅項亦分別於其他全面收益或權益中確 認。

4. SIGNIFICANT ACCOUNTING POLICIES (CONT'D)

Investment properties

Investment property, which is property held to earn rentals and/or for capital appreciation, is stated at its fair value at the end of the reporting period. Gains or losses arising from changes in the fair value of investment property are credited or charged to the consolidated income statement in the year in which they arise.

An investment property is derecognised upon disposal or when the investment property is permanently withdrawn from use or no future economic benefits are expected from its disposals. Any gain or loss arising on derecognition of the asset (calculated as the difference between the net disposal proceeds and the carrying amount of the asset) is included in the consolidated income statement in the year in which the item is derecognised.

Transfers to, or from, investment property are made in the following circumstances:

- commencement of owner-occupation, for a transfer from investment property to owner-occupied property;
- end of owner-occupation, for a transfer from owneroccupied property to investment property; and
- commencement of an operating lease to another party, for a transfer from inventories to investment properties.

For a transfer from investment property carried at fair value to owner-occupied property or inventories, the property's deemed cost for subsequent accounting shall be its fair value at the date of change in use.

綜合財務報表附註(續)

截至二零一零年十二月三十一日止年度

4. 主要會計政策(續)

投資物業

投資物業為持作用以賺取租金及/或資本增值之物業,按其於報告期末之公平價值列賬。因投資物業公平價值變動產生之盈虧計入產生年度之綜合收益賬內或從綜合收益賬扣減。

投資物業於出售時或當投資物業被永久撤銷使用時或出售該資產預期不會產生任何 日後經濟利益時終止確認。資產終止確認 時產生之任何收益或虧損按該資產之出售 所得款項淨額與資產賬面值間之差額計 算,並於該項目終止確認之年度計入綜合 收益賬。

投資物業在下列情況下轉入或轉出:

- 對於投資物業轉入業主佔用物業,為 業主佔用開始時;
- 對於業主佔用物業轉入投資物業,為 業主佔用結束時;及
- 對於存貨轉入投資物業,為與另外一方之經營租約開始時。

對於按公平價值計值之投資物業轉入業主 佔用物業或存貨,對物業進行會計處理之 視作成本乃使用之變動日期之公平價值。

4. SIGNIFICANT ACCOUNTING POLICIES (CONT'D)

Investment properties (Cont'd)

For a transfer from owner-occupied property to investment property, the entity shall treat any difference at that date between the carrying amount of the property and its fair value in the same way as a revaluation surplus. The excess of the fair value of the property at the date of transfer over the carrying amount of the property is credited to other comprehensive income and accumulated in revaluation reserve, except to the extent that it reverses a revaluation decrease of the same asset previously recognised as an expense, in which case the increase is credited to the consolidated income statement to the extent of the decrease previously charged to consolidated income statement. The excess of the carrying amount of the property at the date of transfer over the fair value of the property is recognised in consolidated income statement to the extent it exceeds the balance, if any, on the revaluation reserve relating to a previously revaluation of the same asset. On subsequent disposal of the investment property, the revaluation surplus included in equity may be transferred to accumulated profits. The transfer from revaluation surplus to accumulated profits is not made through profit or loss.

For a transfer from inventories to investment property that will be carried at fair value, any difference between the fair value of the property at that date and its previous carrying amount shall be recognised in profit or loss.

Property, plant and equipment

Property, plant and equipment including land and buildings held for use in the production or supply of goods or services, or for administrative purpose are stated at cost less subsequent accumulated depreciation and accumulated impairment losses.

Depreciation is recognised so as to write off the cost of items of property, plant and equipment over their estimated useful lives and after taking into account of their estimated residual value, using the straight-line method, at the following rates per annum:

Hotel property 2% or over the remaining term of the lease or useful lives,

whichever is shorter

Leasehold land and buildings

2% to 3% or over the remaining terms of the leases or useful lives, whichever is

shorter

Leasehold improvements 20%

Furniture, fixtures 10% to 50%

and equipment

Motor vehicles and 16²/₃% to 20% vessels

截至二零一零年十二月三十一日止年度

4. 主要會計政策(續)

投資物業(續)

對於存貨轉入按公平價值列賬之投資物業,該日期物業公平價值與其之前賬面值 的任何差額將於損益賬中確認。

物業、廠房及設備

物業、廠房及設備(包括持作用於生產或 供應貨品及服務或作行政用途的土地及樓 宇)乃按成本減之後累計折舊及累計減值 虧損列賬。

物業、廠房及設備項目之折舊經計及估計 剩餘價值後按其估計可使用年期以直線法 按下列年率確認,以撤銷其成本:

酒店物業 2%或於租約之剩餘

期限或可使用年期

中之較短者

租賃土地及樓宇 2%至3%或於租約之 剩餘期限或可使用

年期中之較短者

租賃樓宇裝修 20%

傢具、裝置及設備 10%至50%

汽車及汽船 162/3%至20%

4. SIGNIFICANT ACCOUNTING POLICIES (CONT'D)

Property, plant and equipment (Cont'd)

An item of property, plant and equipment is derecognised upon disposal or when no future economic benefits are expected to arise from the continued use of the asset. Any gain or loss arising on derecognition of the asset (calculated as the difference between the net disposal proceeds and the carrying amount of the item) is included in the profit or loss in the period in which the item is derecognised.

When the nature of the lessee property interest changes from investment property to property, plant and equipment, the lessee shall continue to account for the lease as a finance lease.

Prepaid land lease payments

The up-front prepayments made for the leasehold land and land use rights that are classified as operating leases are amortised in the consolidated income statement on a straight-line basis over the period of the lease or when there is impairment, the impairment is expensed in the consolidated income statement.

Intangible assets

On initial recognition, intangible assets acquired separately and from business combinations are recognised at cost and at fair value respectively.

Gains or losses arising from derecognition of an intangible asset are measured at the difference between the net disposal proceeds and the carrying amount of the asset and are recognised in the profit or loss when the asset is derecognised.

Intangible assets acquired in a business combination Intangible assets acquired in a business combination are identified and recognised separately from goodwill where they satisfy the definition of an intangible asset and their fair values can be measured reliably. The cost of such intangible assets is their fair value at the acquisition date.

Subsequent to initial recognition, intangible assets with finite useful lives are carried at costs less accumulated amortisation and any accumulated impairment losses. Amortisation for intangible assets with finite useful lives is provided on a straight-line basis over their estimated useful lives. Alternatively, intangible assets with indefinite lives are carried at cost less any accumulated impairment losses and are tested for impairment annually by comparing their recoverable amount with their carrying amount.

綜合財務報表附註(續)

截至二零一零年十二月三十一日止年度

主要會計政策(續)

物業、廠房及設備(續)

物業、廠房及設備項目於出售或預計持續 使用該資產無經濟利益產生時終止確認。 終止確認該資產所產生的盈虧(以項目出 售所得款項淨額及賬面值之差額計算)於 項目終止期間計入損益。

當承租人之物業權益性質由投資物業轉變 為物業、廠房及設備時,承租人將繼續將 租約列為融資租約。

預繳地價

分類為經營租約之租賃土地及土地使用權 之前期預付款按直線法於租約期間在綜合 收益賬內攤銷,如有任何減值,則會在綜 合收益賬扣除。

無形資產

於初始確認時,獨立收購及來自業務合併之無形資產分別按成本及公平價值確認。

終止確認無形資產之損益以出售所得款項 淨額與資產之賬面值的差額計量,並在終 止確認資產時在損益賬中確認。

於業務合併中收購的無形資產

於業務合併中收購的無形資產若符合無形 資產定義及其公平價值能可靠計量之情況 下乃與商譽分開識別及確認。該等無形資 產之成本為其於收購日期的公平價值。

初始確認後,有固定使用年期的無形資產 按成本減累計攤銷及任何累計減值虧損列 賬。有固定使用年期的無形資產攤銷乃於 預計可使用年期內按直線法撥備。相反, 無固定使用年期的無形資產按成本減任何 累計減值虧損列賬,並每年對可收回金額 與賬面值進行比較以測試減值。

4. SIGNIFICANT ACCOUNTING POLICIES (CONT'D)

Intangible assets (Cont'd)

Intangible assets acquired separately

Exchange participation rights and club memberships They comprise:

- the eligibility right to trade through The Stock Exchange, Hong Kong Futures Exchange Limited and other exchanges; and
- the eligibility right to use the facilities of various clubs.

The exchange participation rights are considered by the management of the Group as having an indefinite useful life because they are expected to contribute to net cash flows indefinitely. The management also considers that the club membership does not have a finite useful life. They are both carried at cost less any impairment losses and are tested for impairment annually by comparing their recoverable amount with their carrying amounts. Useful lives are also examined on an annual basis and adjustments where applicable are made on a prospective basis.

Computer software

Acquired computer software licenses are capitalised on the basis of the costs incurred to acquire and bring into use the specific software. These costs are amortised using the straight-line method.

Costs associated with developing or maintaining computer software are recognised as an expense as incurred. Costs that are directly associated with the production of identifiable and unique software controlled by the Group, and that will probably generate economic benefits exceeding costs beyond one year, are recognised as intangible assets. Direct costs include software development employee costs and an appropriate portion of relevant overheads.

Computer software development costs recognised as assets are amortised from the dates when the software becomes available for use using the straight-line method.

綜合財務報表附註(續)

截至二零一零年十二月三十一日止年度

主要會計政策(續)

無形資產(續)

獨立收購無形資產

交易所參與權及會所會籍包括:

- 透過聯交所、香港期貨交易所有限公司及其他交易所交易之權利資格;及
- 使用不同會所設施之權利資格。

本集團管理層認為交易所參與權乃為無固定使用年期,因為預計該等權利將無限期帶來淨現金流。管理層亦認為,會所會籍並不具有固定使用年期。該等會籍按成本減任何減值虧損列賬,並每年進行減值測試,透過將其賬面值與其可收回金額進行比較。可使用年期亦會每年審閱及按預期基準作出調整(如適用)。

電腦軟件

購入之電腦軟件許可權按購入軟件及使其 投入使用所涉及之成本進行資本化,並以 直線法攤銷。

開發或保養電腦軟件之成本於產生開支時確認。對於可認定為本集團所控制,且有可能帶來高於成本之經濟利益超過一年之獨特軟件,將直接與其製造有關之成本入 賬列為無形資產。直接成本包括軟件開發僱員費用及適當之部份相關費用。

電腦軟件開發成本確認為資產,並由軟件可供使用之日起以直線法攤銷。

4. SIGNIFICANT ACCOUNTING POLICIES (CONT'D)

Impairment of tangible and intangible assets excluding financial assets

For the purposes of impairment testing, goodwill arising from an acquisition is allocated to each of the relevant cash-generating units, or groups of cash-generating units, that are expected to benefit from the synergies of the acquisition. A cash-generating unit to which goodwill has been allocated is tested for impairment annually, and whenever there is an indication that the unit may be impaired. For goodwill arising on an acquisition in a financial year, the cash-generating unit to which goodwill has been allocated is tested for impairment before the end of that financial year. When the recoverable amount of the cash-generating unit is less than the carrying amount of the unit, the impairment loss is allocated to reduce the carrying amount of any goodwill allocated to the unit first, and then to the other assets of the unit pro rata on the basis of the carrying amount of each asset in the unit. Any impairment loss for goodwill is recognised directly in the consolidated income statement. An impairment loss for goodwill is not reversed in subsequent periods.

Intangible assets (other than goodwill) that have indefinite useful lives are not subject to amortisation, and are tested at least annually for impairment and reviewed for impairment whenever events or changes in circumstances indicate that the carrying amount may not be recoverable. Tangible and intangible assets that are subject to depreciation and amortisation are reviewed for impairment whenever events or changes in circumstances indicate that the carrying amount may not be recoverable. Impairment loss is recognised for the amount by which the asset's carrying amount exceeds its recoverable amount. The recoverable amount is the higher of an asset's fair value less cost to sell and value in use. An impairment loss is recognised immediately as an expenses. Where an impairment loss subsequently reverses, the carrying amount of the asset is increased to the revised estimate of its recoverable amount, but so that the increased carrying amount does not exceed the carrying amount that would have been determined had no impairment loss been recognised for the asset in prior years. A reversal of an impairment loss is recognised immediately in profit or loss.

For the purpose of assessing impairment, assets are grouped at the lowest level for which there is separately identifiable cash flows (cash-generating units) if an impairment test cannot be performed for an individual asset.

綜合財務報表附註(續)

截至二零一零年十二月三十一日止年度

主要會計政策(續)

有形及無形資產(不包括金融資產)減值

就評估減值而言,倘若無法對個別資產檢查有否資產減值,則於存在可分開識別現金流(產生現金單位)之最低水平上將資產集合。

截至二零一零年十二月三十一日止年度

for the year ended 31st December, 2010

4. SIGNIFICANT ACCOUNTING POLICIES (CONT'D)

Financial instruments

Financial assets and financial liabilities are recognised in the statement of financial position when a group entity becomes a party to the contractual provisions of the instrument. Financial assets and financial liabilities are initially measured at fair value. Transaction costs that are directly attributable to the acquisition or issue of financial assets and financial liabilities (other than financial assets or financial liabilities at fair value through profit or loss) are added to or deducted from the fair value of the financial assets or financial liabilities, as appropriate, on initial recognition. Transaction costs directly attributable to the acquisition of financial assets or financial liabilities at fair value through profit or loss are recognised immediately in profit or loss.

Financial assets

The Group's financial assets are classified into one of the four categories, including financial assets at fair value through profit or loss ("FVTPL"), loans and receivables, held-to-maturity investments and available-for-sale financial assets. All regular way purchases or sales of financial assets are recognised and derecognised on a trade date basis. Regular way purchases or sales are purchases or sales of financial assets that require delivery of assets within the time frame established by regulation or convention in the marketplace.

Effective interest method

The effective interest method is a method of calculating the amortised cost of a financial asset and of allocating interest income over the relevant period. The effective interest rate is the rate that exactly discounts estimated future cash receipts (including all fees paid or received that form an integral part of the effective interest rate, transaction costs and other premiums or discounts) through the expected life of the financial asset, or, where appropriate, a shorter period to the net carrying amount on initial recognition. Interest income is recognised on an effective interest basis for debt instruments.

Financial assets at fair value through profit or loss Financial assets at FVTPL has two subcategories, including financial assets held for trading and those designated as at FVTPL on initial recognition.

A financial asset is classified as held for trading if:

- it has been acquired principally for the purpose of selling in the near future; or
- it is a part of an identified portfolio of financial instruments that the Group manages together and has a recent actual pattern of short-term profit-taking; or
- it is a derivative that is not designated and effective as a hedging instrument.

4. 主要會計政策(續)

具工癌金

當集團公司成為文據之合約條文之訂約方時,則於財務狀況表確認金融資產及金融負債初始按公平價值前算。金融資產及金融負債初始按立金融資產或金融負債(透過損益賬按公平價值處理之金融資產或金融負債除外)而直接應佔之交易成本的對透過損益賬按公平價值處理之金則對透過損益賬按公平價值處理之金則時產或金融負債而直接應佔之交易成本即時損益賬確認。

金融資產

本集團金融資產歸類為四個類別之一,即透過損益賬按公平價值處理(「透過損益賬按公平價值處理(「透過損益賬按公平價值處理」)之金融資產、貸款及應收款項、持有至到期之投資及可供出售金融資產。所有透過正常方式買賣金融資產按交易日期基準確認及終止確認。按正常方式買賣為按照市場規則或慣例所制定之時限內須交付資產之金融資產買賣。

實際利息法

實際利息法為計算金融資產的攤銷成本以及於有關期間分配利息收入的方法。實際利率為於金融資產的預計可使用年期或(如適用)較短期間內可準確折現估計未來現金收入(包括所支付或收取能構成整體實際利率的所有費用、交易成本及其他溢價或折讓)至初始確認賬面淨值的利率。債務工具按實際利率基準確認利息收入。

透過損益賬按公平價值處理之金融資產 透過損益賬按公平價值處理之金融資產分 兩個類別,包括持作交易用途之金融資產 及於初始確認時指定為透過損益賬按公平 價值處理之金融資產。

倘發生下列情況,則將金融資產歸類為持 作交易:

- 所收購的該金融資產主要用於在不久 將來出售;或
- 該金融資產是作為本集團整合管理的 已識別金融工具組合的一部份,且近 期實現短線套利模式;或
- 該金融資產為衍生工具,但非指定為 有效對沖工具。

4. SIGNIFICANT ACCOUNTING POLICIES (CONT'D)

Financial instruments (Cont'd)

Financial assets (Cont'd)

Financial assets at fair value through profit or loss (Cont'd) A financial asset other than a financial asset held for trading may be designated as at FVTPL upon initial recognition if:

- such designation eliminates or significantly reduces a measurement or recognition inconsistency that would otherwise arise; or
- the financial asset forms part of a group of financial assets or financial liabilities or both, which is managed and its performance is evaluated on a fair value basis, in accordance with the Group's documented risk management or investment strategy, and information about the grouping is provided internally on that basis; or
- it forms part of a contract containing one or more embedded derivatives, and HKAS 39 permits the entire combined contract (asset or liability) to be designated as at FVTPL.

Financial assets at FVTPL are measured at fair value, with changes in fair value arising from remeasurement recognised directly in profit or loss in the period in which they arise. The net gain or loss recognised in profit or loss includes any dividend or interest earned on the financial assets.

Loans and receivables

Loans and receivables are non-derivative financial assets with fixed or determinable payments that are not quoted in an active market. Subsequent to initial recognition at fair value, loans and receivables (including trade and other receivables, amounts due from associates, amount due from a jointly controlled entity, short term pledged bank deposits, bank deposits, bank balances, loan receivables and loans and advances) are carried at amortised cost using the effective interest method, less any identified impairment losses (see accounting policy on impairment loss on financial assets below).

綜合財務報表附註(續)

截至二零一零年十二月三十一日止年度

4. 主要會計政策(續)

金融工具(續)

金融資產(續)

透過損益賬按公平價值處理之金融資產(續) 倘發生下列情況,則持作交易用途之金融 資產除外之金融資產可於初始確認時指定 為透過損益賬按公平價值處理之金融資 產:

- 該指定取消或大幅減少可能另外產生 之計量或確認不一致;或
- 金融資產構成金融資產或金融負債或 兩者之組別之一部份,並根據本集團 之已定風險管理或投資策略按公平價 值基準管理及評估其業績,該組別之 資料按該基準內部提供;或
- 其構成包括一個或以上嵌入式衍生工 具之合約之一部份,香港會計準則第 39號允許全部合併合約(資產或負債) 指定為透過損益賬按公平價值處理。

透過損益賬按公平價值處理之金融資產按公平價值計量,有關公平價值變動於變動產生期間透過損益賬直接確認。於損益賬確認之盈虧淨額包括通過金融資產所賺取的股息或利息。

貸款及應收款項

貸款及應收款項為並非於活躍市場報價而 具有固定或可釐定付款之非衍生金融於 產。於初始以公平價值作確認後,項永 應收款項(包括貿易及其他應收款項、 營公司欠款、一間共同控制企業欠款、短 期銀行抵押存款、銀行存款、銀行結餘、 應收貸款與貸款及墊款)乃利用實際利息 法按攤銷成本扣除任何已確定減值虧損 列賬(見下文金融資產減值虧損之會計政 策)。

綜合財務報表附註(續)

for the year ended 31st December, 2010 截至二零一零年十二月三十一日止年度

4. SIGNIFICANT ACCOUNTING POLICIES (CONT'D)

Financial instruments (Cont'd)

Financial assets (Cont'd)

Available-for-sale-financial assets

Available-for-sale financial assets are non-derivatives that are either designated or not classified as financial assets at FVTPL, loans and receivables or held-to-maturity investments.

Available-for-sale financial assets are measured at fair value at the end of each reporting period. Changes in fair value are recognised in other comprehensive income and accumulated in investment revaluation reserve, until the financial asset is disposed of or is determined to be impaired, at which time, the cumulative gain or loss previously accumulated in the investment revaluation reserve is reclassified to profit or loss (see accounting policy on impairment loss on financial assets below).

For available-for-sale equity investments that do not have a quoted market price in an active market and whose fair value cannot be reliably measured and derivatives that are linked to and must be settled by delivery of such unquoted equity instruments, they are measured at cost less any identified impairment losses at the end of the reporting period (see accounting policy on impairment loss on financial assets below).

Impairment of financial assets

The Group assesses at the end of the reporting period whether there is objective evidence that a financial asset or a group of financial assets is impaired. In the case of equity securities classified as available-for-sale, a significant or prolonged decline in the fair value of the securities below their cost is considered in determining whether the securities are impaired. If any such evidence exists for available-for-sale financial assets, the cumulative loss (measured as the difference between the acquisition cost and the current fair value, less any impairment loss on that financial asset previously recognised in the consolidated income statement) is removed from equity and recognised in the consolidated income statement. Impairment losses recognised in the consolidated income statement on equity investments are not reversed through the consolidated income statement.

Each receivable that is individually significant is reviewed for indication of impairment at the end of each reporting period. Loans and receivables that are individually not significant and are assessed not to be impaired individually are reviewed at the end of each reporting period on a collective portfolio basis.

主要會計政策(續)

金融工具(續)

金融資產(續)

可供出售金融資產

可供出售金融資產為指定為或非歸類為透 過損益賬按公平價值處理之金融資產、貸 款及應收款項或持有至到期之投資之非衍 生工具。

於各報告期末,可供出售金融資產按公平 價值計量。公平價值之變動於其他全面收 益確認,並於投資重估儲備累計,直至金 融資產被出售或釐定為減值,此時,先前 於投資重估儲備確認之累積盈虧重新分至 損益賬(見下文金融資產減值虧損之會計 政策)。

對沒有活躍市場所報之市價及公平價值不 能可靠計量之可供出售股權投資及與該等 權益工具關連且必須透過交付該類無報價 權益工具作結算之衍生工具,於報告期 末,按成本減已確定減值虧損計量(見下 文金融資產減值虧損之會計政策)。

金融資產減值

本集團於報告期末評估是否有任何客觀證據證明一項或一組金融資產有減值。對於歸類於可供出售的證券權益,公平價值之審觀證據。倘可供出售金融資產出減值證據。倘可供出售金融資產出現滿值證據,則累計虧損(按收購成本與當期公平價值間之差額減去之前於綜合收益販確認之金融資產的任何減值計算)將合收益販確認之權益投資的減值虧損不會在綜合收益賬撥回。

於各報告期末評估各個別計算時屬重大的 應收款項有否減值。個別計算時不屬重大 且不會作個別減值的貸款及應收款項會於 各報告期末集體評估。

截至二零一零年十二月三十一日止年度

綜合財務報表附註(續)

4. SIGNIFICANT ACCOUNTING POLICIES (CONT'D)

Financial instruments (Cont'd)

Financial assets (Cont'd)

Impairment of financial assets (Cont'd)

Individual impairment allowance applies to securities margin financing and secured term loans which are individually significant or have objective evidence of impairment. In assessing the individual impairment, management estimates the present value of future cash flows which are expected to be received, taking into account the borrower's financial situation and the net realisable value of the underlying collateral or guarantees in favour of the Group. Each impaired asset is assessed on its merits and the impairment allowance is measured as the difference between the loan's carrying amount and the present value of the estimated future cash flows discounted at the loan's original effective interest rate.

Collective impairment allowances cover credit losses inherent in portfolios of loans receivable and other accounts with similar economic and credit risk characteristics where objective evidence for individual impaired items cannot be identified. In assessing the collective impairment, management makes assumptions both to define the way the Group assesses inherent losses and to determine the required input parameters, based on historical loss experience and current economic conditions. Changes in the carrying amount of the allowance account are recognised in the consolidated income statement.

Financial liabilities and equity instruments

Debt and equity instruments issued by a group entity are classified as either financial liabilities or as equity in accordance with the substance of the contractual arrangements and the definitions of a financial liability and an equity instrument.

Financial liabilities at fair value through profit or loss Financial liabilities at FVTPL has two subcategories, including financial liabilities held for trading and those designated at FVTPL on initial recognition.

A financial liability is classified as held for trading if:

- it has been incurred principally for the purpose of repurchasing in the near future; or
- it is a part of an identified portfolio of financial instruments that the Group manages together and has a recent actual pattern of short-term profit-taking; or
- it is a derivative that is not designated and effective as a hedging instrument.

主要會計政策(續)

金融工具(續)

金融資產(續)

金融資產減值(續)

個別減值撥備適用於個別為重大或有客觀減值證據的證券保證金融資及有抵押有期貸款。評估個別減值時,管理層會考慮借款人的財務狀況、相關抵押品或給予集團擔保的可變現淨值,估計預期可收回的未來現金流量現值。各項減值資產根據其存在價值估計,減值撥備按貸款賬面值及以原有實際利率折現的估計未來現金流量現值間之差額計算。

集體減值準備涵蓋具有相若經濟及信貸風險特性的應收貸款組合和其他賬戶的內在信貸虧損,而且並不能以客觀憑據識別個別項目的減值。評估集體減值時,管理層根據過往虧損紀錄和現時經濟狀況作出假設,以釐定本集團評估內在風險的方式及所需輸入參數。撥備賬賬面值之變動於綜合收益賬內確認。

金融負債及權益工具

由集團實體發行之債務及權益工具乃根據 合同安排之性質以及金融負債及權益工具 之定義分類為金融負債或權益。

透過損益賬按公平價值處理之金融負債 透過損益賬按公平價值處理之金融負債分 為兩類,包括持作交易用途之金融負債及 於初始確認時指定為透過損益賬按公平價 值處理之金融負債。

倘發生下列情況,則將金融負債歸類為持 作交易:

- 該金融負債主要用於在不久將來購回;或
- 該金融負債是作為本集團整合管理的 已識別金融工具組合的一部份,且近 期實現短線套利模式;或
- 該金融負債為衍生工具,但非指定為 有效對沖工具。

綜合財務報表附註(續) 截至二零年十二月三十一日止年度

4. SIGNIFICANT ACCOUNTING POLICIES (CONT'D)

Financial instruments (Cont'd)

Financial liabilities and equity instruments (Cont'd)
Financial liabilities at fair value through profit or loss
(Cont'd)

A financial liability other than a financial liability held for trading may be designated as at FVTPL upon initial recognition if:

- such designation eliminates or significantly reduces a measurement or recognition inconsistency that would otherwise arise; or
- the financial liability forms part of a group of financial assets or financial liabilities or both, which is managed and its performance is evaluated on a fair value basis, in accordance with the Group's documented risk management or investment strategy, and information about the grouping is provided internally on that basis; or
- it forms part of a contract containing one or more embedded derivatives, and HKAS 39 permits the entire combined contract (asset or liability) to be designated as at FVTPL.

Financial liabilities at FVTPL are measured at fair value, with changes in fair value arising on remeasurement recognised directly in profit or loss in the period in which they arise.

Other financial liabilities

Other financial liabilities including bank and other borrowings, trade and other payables, amount due to a holding company, amounts due to fellow subsidiaries, amounts due to associates, amounts due to jointly controlled entities and other liabilities, which are recognised initially at fair value, are subsequently measured at amortised cost, using the effective interest method.

Equity instruments

Equity instruments issued by the Company are recorded at the proceeds received, net of direct issue costs.

Repurchase of the Company's own equity instruments is recognised and deducted from equity. No gain or loss is recognised in profit or loss on the purchase, sale, issue or cancellation of the Company's own equity instruments.

主要會計政策(續)

金融工具(續)

金融負債及權益工具(續) 透過損益賬按公平價值處理之金融負債 (續)

倘發生下列情況,則持作交易用途之金融 負債除外之金融負債可於初始確認時指定 為透過損益賬按公平價值處理之金融負 債:

- 該指定取消或大幅減少可能另外產生 之計量或確認不一致;或
- 一金融負債構成金融資產或金融負債或 兩者之組別之一部份,並根據本集團 之已定風險管理或投資策略按公平價 值基準管理及評估其業績,該組別之 資料按該基準內部提供;或
- 其構成包括一個或以上嵌入式衍生工 具之合約之一部份,香港會計準則第 39號允許全部合併合約(資產或負債) 指定為透過損益賬按公平價值處理。

透過損益賬按公平價值處理之金融負債按 公平價值計量,重新計算產生之公平價值 之變動於變動期間在損益賬直接確認。

其他金融負債

其他金融負債包括初始按公平價值確認之 銀行及其他借貸、貿易及其他應付款項、 欠一間控股公司款項、欠同系附屬公司款 項、欠聯營公司款項、欠共同控制企業款 項及其他負債,其後採用實際利息法按攤 銷成本計量。

權益丁且

本公司發行之權益工具按已收所得款項減 直接發行成本而列賬。

購回本公司權益工具於權益確認及扣除。 於購回、銷售、發行或註銷本公司權益工 具時並無於損益確認盈虧。

4. SIGNIFICANT ACCOUNTING POLICIES (CONT'D)

Financial instruments (Cont'd)

Fair value measurement principles

Fair values of quoted investments are based on bid prices. For unlisted securities or financial assets without an active market, the Group establishes the fair value by using valuation techniques including the use of recent arm's length transactions, reference to other investments that are substantially the same, discounted cash flow analysis and option pricing models.

Convertible notes

Convertible notes issued by the Group are classified separately as financial liabilities and equity in accordance with the substance of the contractual arrangements and the definitions of a financial liability and an equity instrument. Conversion option that will be settled by the exchange of a fixed amount of cash or another financial asset for a fixed number of the Group's own equity instruments is an equity instrument.

At the date of issue, the fair value of the liability component regarding the fixed interest payment during the life of the convertible notes is estimated using the discounted cash flow method. This amount is recorded as a liability and measured at amortised cost basis using the effective interest method until extinguished upon conversion or at the instrument's maturity date.

The equity portion of the convertible notes is determined by deducting the amount of the liability component from the fair value of the compound instrument as a whole. The equity portion, is not subsequently remeasured at subsequent reporting dates.

綜合財務報表附註(續)

截至二零一零年十二月三十一日止年度

主要會計政策(續)

金融工具(續)

公平價值計算原則

報價投資之公平價值乃基於競標價格。就 非上市證券或無活躍市場之金融資產而 言,本集團使用估值技術建立公平價值, 此等方法包括使用新近之公平交易、參考 其他大致相同之投資和折現現金流分析及 期權定價模式等。

可換股票據

本集團發行之可換股票據乃根據合約安排 及金融負債以及權益工具之定義,分別分 類為金融負債及權益。將以固定金額之現 金或其他金融資產換取本集團固定數目之 權益工具之方式結算之換股權,列為權益 工具。

於發行日期,可換股票據年期內定息付款 負債部份之公平價值按折現現金流量法估 計。該金額按攤銷成本基準計量並以實際 利息法記入負債,直至於轉換當日或該工 具到期日註銷為止。

可換股票據之權益部分乃透過從整體複合 工具之公平價值中扣減負債部份金額而釐 定。權益部分不會於其後報告日期重新計 量。

綜合財務報表附註(續)

for the year ended 31st December, 2010

截至二零一零年十二月三十一日止年度

4. SIGNIFICANT ACCOUNTING POLICIES (CONT'D)

Financial instruments (Cont'd)

Embedded derivatives

Derivatives embedded in non-derivative host contracts are treated as separate derivatives when their risks and characteristics are not closely related to those of the host contracts and the host contracts are not measured at fair value with changes in fair value recognised in profit or loss.

Financial guarantee contracts

A financial guarantee contract is a contract that requires the issuer to make specified payments to reimburse the holder for a loss it incurs because a specified debtor fails to make payment when due in accordance with the original or modified terms of a debt instrument. A financial guarantee contract issued by the Group and not designated as at fair value through profit or loss is recognised initially at its fair value less transaction costs that are directly attributable to the issue of the financial guarantee contract. Subsequent to initial recognition, the Group measures the financial guarantee contract at the higher of: (i) the amount determined in accordance with HKAS 37 Provisions, Contingent Liabilities and Contingent Assets; and (ii) the amount initially recognised less, when appropriate, cumulative amortisation recognised in accordance with HKAS 18 Revenue.

Derecognition

Financial assets are derecognised when the rights to receive cash flows from the assets expire or, the financial assets are transferred and the Group has transferred substantially all the risks and rewards of ownership of the financial assets. On derecognition of a financial asset, the difference between the asset's carrying amount and the sum of the consideration received and receivable and the cumulative gain or loss that had been recognised in other comprehensive income is recognised in profit or loss.

Financial liabilities are derecognised when the obligation specified in the relevant contract is discharged, cancelled or expires. The difference between the carrying amount of the financial liability derecognised and the consideration paid and payable is recognised in profit or loss.

Provisions and contingent liabilities

Provisions are recognised when the Group has a present legal or constructive obligation as a result of a past event, if it is probable that an outflow of resources will be required to settle the obligation and a reliable estimate can be made of the amount of the obligation. Where the Group expects some or all of a provision to be reimbursed, the reimbursement is recognised as a separate asset but only when the reimbursement is virtually certain. The expense relating to any provision is presented in the consolidated income statement net of any reimbursement.

主要會計政策(續)

金融工具(續)

嵌入式衍生工具

倘非衍生工具主合約之嵌入式衍生工具之 風險及性質與主合約之風險及性質並無密 切相關,且主合約不以透過損益賬按公平 價值計量,則該嵌入式衍生工具作獨立之 衍生工具處理。

財務擔保合約

財務擔保合約乃規定發行人須支付特定款項以補償持有人因特定債務人未能按照債務工具原定或經修訂條款於到期時支付款項所蒙受損失之合約。本集團發行且並非透過損益賬按公平價值處理之財務擔保合約直接相關之交易成本確認。於初始按其公平價值扣除與發行財務擔保合約直接相關之交易成本確認。於初始確認後,本集團按(i)根據香港會計準則第37號撥備、或然負債及或然資產釐定之根據發備、或然負債及或然資產釐定之根據等大及(ii)初始確認之金額減(如適用)根據香港會計準則第18號收入確認之累計攤銷兩者中之較高者計量財務擔保合約。

終止確認

於資產收取現金流量之權利到期或金融資產已轉讓或本集團已轉讓金融資產所有權之絕大部份風險及回報時,即終止確認該資產。於終止確認金融資產時,資產賬面值與已收及應收代價金額之差額以及已於其他全面收益確認之累計盈虧於損益賬確認。

金融負債於相關合約指定之責任獲解除、 取消或到期時終止確認。已終止確認之金 融負債之賬面值與已付或應付代價之差額 於損益賬確認。

撥備及或然負債

倘本集團因過往事件現在須承擔法定或推 定責任,而解除有關責任將導致資源流 出,並能夠可靠估算責任金額,則會確認 撥備。倘本集團預期撥備將部份或全部償 付,而實際肯定可獲償付,則有關償付確 認為獨立資產。撥備相關開支於綜合收益 賬扣除償付金額早列。

4. SIGNIFICANT ACCOUNTING POLICIES (CONT'D)

Provisions and contingent liabilities (Cont'd)

A contingent liability is a possible obligation that arises from past events and whose existence will only be confirmed by the occurrence or non-occurrence of one or more uncertain future events not wholly within the control of the Group. It can also be a present obligation arising from past events that is not recognised because it is not probable that outflow of economic resources will be required or the amount of obligation cannot be measured reliably.

A contingent liability is not recognised but is disclosed in the notes to the consolidated financial statements. When a change in the probability of an outflow occurs so that the outflow is probable, it will then be recognised as a provision.

Properties held for sale

Properties held for sale are stated at the lower of cost and net realisable value. Cost includes freehold and leasehold land cost, development cost, borrowing costs and other direct costs attributable to such properties, until the relevant properties reach a marketable state. Net realisable value is determined by reference to management estimates of the selling price based on prevailing market conditions, less all estimated costs to completion and costs to be incurred in marketing and selling.

Inventories

Inventories are stated at the lower of cost and net realisable value. Cost is calculated using the weighted average method.

Cash and cash equivalents

Cash and cash equivalents comprise cash on hand, bank balances, short term time deposits and treasury bills. Bank overdrafts that are repayable on demand and form an integral part of the Group's cash management are included as a component of cash and cash equivalents for the purpose of the consolidated statement of cash flows.

綜合財務報表附註(續)

截至二零一零年十二月三十一日止年度

主要會計政策(續)

撥備及或然負債(續)

或然負債指因過往事件而可能引起之責任,該等責任須視乎日後有否發生或不發生一項或多項並非本集團所能完全控制之事件方可確實。或然負債亦包括因過去事件引起,惟因未必有需要流出經濟資源或無法可靠計算該責任之數額而不予確認之現有責任。

或然負債不會確認,惟會於綜合財務報表 附註披露。倘資源流出之可能性有變而很 可能導致資源流出,則或然負債將確認為 撥備。

待出售物業

待出售物業按成本與可變現淨值兩者中較低者入賬。成本包括永久持有及租賃土地成本、發展成本、借貸成本及其他該等物業應佔之直接成本,直至相關物業達到可供出售狀態。可變現淨值參考管理層根據現行市場條件估計之售價減所有估計完成成本以及市場推廣及銷售時產生之成本而釐定。

存貨

存貨按成本與可變現淨值兩者中較低者入 賬。成本乃採用加權平均法計算。

現金及現金等價物

現金及現金等價物包括手頭現金、銀行結餘、短期定期存款及國庫券。就編製綜合現金流量表而言,現金及現金等價物包括須於要求時償還並構成本集團現金管理一部份之銀行透支。

綜合財務報表附註(續)

截至二零一零年十二月三十一日止年度

for the year ended 31st December, 2010

for the year ended 513t Beechiber, 2010

5. KEY SOURCES OF ESTIMATION UNCERTAINTY

The key assumptions concerning the future, and other key sources of estimation uncertainty at the end of the reporting period that have a significant risk of causing a material adjustment to the carrying amounts of assets and liabilities within the next financial year, are set out as follows.

Estimate of fair value of investment properties

At the end of the reporting period, investment properties are stated at fair value based on the valuation performed by an independent professional valuer. In determining the fair value, the valuer has based on a method of valuation which involves certain estimates. In relying on the valuation report, the management has exercised their judgement and is satisfied that the assumption used in valuation is reflective of the current market conditions.

Impairment allowances on loans and receivables other than loans and advances to consumer finance customers

In determining individual impairment allowances, the Group periodically reviews its trade receivables, secured term loans and margin loans to assess whether impairment allowances exist. In determining whether impairment allowances should be recorded in the consolidated income statement, management estimates the present value of future cash flows which are expected to be received, taking into account the borrower's financial situation and the net realisable value of the underlying collateral or guarantees in favour of the Group.

Impairment allowances on loans and advances to consumer finance customers

The policy for collective impairment allowances for loans and advances to consumer finance customers of the Group is based on the evaluation of collectibility and aging analysis of accounts and on management's judgement. A considerable amount of judgement is required in assessing the ultimate realisation of these loans and advances, including the current creditworthiness, and the past collection history of each loan.

Impairment of available-for-sale financial assets

For listed available-for-sale equity investments, a significant or prolonged decline in fair value below cost is considered to be objective evidence of impairment. Judgement is required when determining whether a decline in fair value has been significant or prolonged. In making this judgement, the historical data on market volatility as well as the price of the specific investment are taken into account.

For those unlisted equity investments that are carried at fair values, the Group determines their fair values by using appropriate valuation techniques and making assumptions that are based on market conditions existing at the end of each reporting period. The Group also takes into account other factors, such as industry and sector performance and financial information regarding the investee.

5. 估計不確定因素之主要來源

於報告期末,就有關日後及其他估計不明 朗因素主要來源作出的主要假設存在重大 風險,導致下個財政年度內資產及負債的 賬面值出現重大調整,於下文有所述及。

投資物業之公平價值估計

於報告期末,投資物業按獨立專業估值師 所評估的公平價值列賬。估值師決定公平 價值時乃根據包含若干估計的估值方法進 行,管理層倚賴估值報告時已作出判斷及 信納估值所用的假設乃反映市場現況。

貸款及應收款項(不包括私人財務客戶貸款及墊款)之減值撥備

於釐定個別減值撥備時,本集團定期審核 其應收貿易賬款、有抵押有期貸款及證券 放款,以評估是否存在減值撥備。於釐定 是否應於綜合收益賬記錄減值撥備時,管 理層在考慮借款人之財務狀況及向本集團 作出的相關抵押或擔保之可變現淨值後, 以估計預期收取未來現金流值之現值。

私人財務客戶貸款及墊款之減值撥備

本集團私人財務客戶貸款及墊款之集體減值撥備政策以可收回性評估、賬齡分析及管理層判斷為基礎。評估該等貸款及墊款之最終變現能力需要進行大量判斷,包括現時信譽及各個貸款之過往收款歷史記錄。

可供出售金融資產之減值

對於上市可供出售股本投資,公平價值之 重大或長期下降至低於成本被視為減值之 客觀證據。於釐定公平價值之下降是否重 大或為長期時需要作出判斷。在作出該等 判斷時,市場波動之歷史資料以及專項投 資之價格亦被考慮在內。

對於以公平價值列賬之非上市股本投資, 本集團透過採用適當估值方法及根據於每 個報告期末之現有市場條件作出之假設釐 定其公平價值。本集團亦考慮其他因素, 例如行業及業界表現及所投資公司之財務 資料。

KEY SOURCES OF ESTIMATION UNCERTAINTY (CONT'D)

Estimated impairment of goodwill and intangible assets with indefinite useful lives

The Group conducts tests for impairment of goodwill and intangible assets with indefinite useful lives annually in accordance with the relevant accounting standards. Determining whether the goodwill and the intangible assets are impaired requires an estimation of the fair value less cost to sell or value in use on the basis of data available to the Group. Where future cash flows are less than expected, an impairment loss may arise.

Deferred tax

Estimating the amount for deferred tax assets arising from tax losses requires a process that involves forecasting future years' taxable income and assessing the Group's ability to utilise tax benefits through future earnings. Where the actual future profits generated are more or less than expected, a recognition or reversal of the deferred tax assets may arise, which would be recognised in the consolidated income statement for the period in which such a reversal takes place. While the current financial models indicate that the recognised tax losses can be utilised in the future, any changes in assumptions, estimates and tax regulations can affect the recoverability of this deferred tax assets.

Fair value of derivative and financial instruments

The Group selects appropriate valuation techniques for financial instruments not quoted in an active market. Valuation techniques commonly used by market practitioners are applied (note 47b).

The Group's unlisted equity instruments that are classified as available-for-sale financial assets and carried at fair value with a carrying amount of HK\$70.8 million (2009: HK\$66.6 million) as set out in note 28 are valued using generally accepted pricing models such as discounted cash flows.

For the valuation of unquoted bonds and unlisted derivative financial instruments as set out in notes 32 and 41, appropriate assumptions are used based on quoted market data as adjusted for specific features of the instrument. The carrying amounts of these financial assets and liabilities are HK\$81.3 million (2009: HK\$24.8 million) and HK\$1.5 million (2009: HK\$0.1 million) respectively.

Carrying amount of a listed associate

In determining the carrying amount of a listed associate included in note 26, management used appropriate assumptions to estimate the value in use based on discounted future cash flows of the associate. Where those assumptions and/or future cash flows are different from expected, impairment may arise.

綜合財務報表附註(續)

截至二零一零年十二月三十一日止年度

估計不確定因素之主要來源(續)

商譽及無固定使用年期之無形資產之估計 減值

本集團根據相關會計準則,每年對商譽及 無固定使用年期之無形資產進行減值測 試。在釐定商譽及無形資產是否減值時, 要求根據本集團可得到之資料對公平價值 減出售成本或使用價值作出估計。倘未來 現金流量低於預期,則可能產生減值虧 指。

搋延税項

估計因税項虧損產生之遞延税項資產金額需要經過涉及預測未來數年之應課稅收入及評估本集團透過未來盈利利用稅項利益之能力之過程。倘產生之實際未來溢利資產確認或撥回,而撥回將於撥回發生之期間在綜合收益賬確認。倘現有財務模式顯示已確認稅項虧損可於未來動用,則任何假設、估計及稅務規例之變動可能影響該遞延稅項資產之可收回性。

衍生工具及金融工具之公平價值

本集團對於活躍市場無報價的金融工具選 用適當的估值技巧。市場從業員廣泛採用 之估值技巧被應用(附註47b)。

本集團賬面值70.8百萬港元(二零零九年:66.6百萬港元)的分類為可供出售金融資產並以公平價值列賬之非上市權益工具(見附註28)使用公認定價模式(如貼現現金流)估值。

附註32和41所載之無報價債券及非上市 衍生金融工具乃採用合適假設以所報市場 數據(按工具特點調整)為基準估值。該等 金融資產及負債之賬面值分別為81.3百萬 港元(二零零九年:24.8百萬港元)及1.5 百萬港元(二零零九年:0.1百萬港元)。

一間上市聯營公司之賬面值

在釐定附註26所包括之上市聯營公司之賬面值時,管理層利用恰當的假設以估計聯營公司之貼現未來現金流量的使用價值。該等假設及/或未來現金流量與預期有所出入時,減值可能產生。

,

6. REVENUE

Revenue represents the amounts received and receivable that are derived from the provision of medical services, nursing agencies, physiotherapy and dental services, elderly care services, consumer finance, sale of properties. property rental, hotel operations and property management services, provision of consultancy and other services, interest and dividend income, income from corporate finance and advisory services, profit from securities margin financing and term loan financing and insurance broking services, net profit from trading in securities and funds, income from bullion transactions and differences on leveraged foreign exchange transactions. As described in more detail in note 15, subsidiaries engaged in medical, nursing agency, physiotherapy, dental and other services ("Discontinued Medical Service Business") was disposed during the year. An analysis of the Group's revenue for the year is as follows:

綜合財務報表附註(續)

截至二零一零年十二月三十一日止年度

6. 收入

收入指來自提供醫療服務、護理介紹所、物理治療及牙科服務、護老服務、私人財務、進老服務、私人財務、進老服務、地售物業、物業租賃、酒店業務已收入。 應收之款項、利息及股息收入。來自證券內人 應收之款項、利息及股息收入。來自證券內 實及顧問服務收入、來自證券為之 資及顧問服務收入、來自證券為之 資及顧問服務收入。來自證券為之 資及有期貸款融資及保險經紀服務並受 實政及槓桿式外匯交易差額。。從事內 實理介紹所、物理治療、牙科及止醫 服務之附屬公司已於年內出售(「已終止醫療服務業務」),詳情見附註15。以下為本 集團年度收入之分析:

2010

2009

		二零一零年 HK\$ Million 百萬港元	二零零九年 HK\$ Million 百萬港元
Continuing operations	持續經營業務		
Interest income on loans and advances	私人財務客戶貸款及墊款之		
to consumer finance customers	利息收入	1,645.0	1,494.1
Other interest income	其他利息收入	521.7	371.7
Securities broking	證券經紀	513.8	588.4
Property rental, hotel operations	物業租賃、酒店業務及		
and management services	管理服務	291.0	252.9
Income from corporate finance	企業融資及		
and others	其他收入	281.7	205.7
Net trading profit from forex,	外匯、黄金、商品及期貨之	207 -	0.64.4
bullion, commodities and futures	交易溢利淨額	207.7	261.1
Elderly care services	護老服務	100.9	98.3
Net trading profit from securities Dividend income	證券交易溢利淨額	49.6	184.0
Dividend income	股息收入	10.4	14.8
		3,621.8	3,471.0
B	一 1.5 1 1777 中央 314 75		
	已終止經營業務		
Discontinued Medical Service	已終止醫療服務 業務	067.4	1 002 7
Business	未份	967.4	1,002.7
		4 #00 0	4 472 7
		4,589.2	4,473.7

7. SEGMENTAL INFORMATION

The operating business organised and managed in each segment represents a strategic business unit that offers different products and services for the purpose of resource allocation and assessment of segment performance. The Group has the following reportable operating segments:

- Investment, broking and finance trading in securities, provision of securities broking and related services, provision of broking services in forex, bullion and commodities, provision of securities margin financing and insurance broking services, provision of related financing and advisory products, and provision of term loan financing.
- Consumer finance providing consumer loan finance products.
- Elderly care services.
- Property rental, hotel operations and management services – property rental, hotel operations managed by third parties and provision of property management services.
- Sales of properties and property based investments
 development and sale of properties and property based investments.

During the year, the operations of provision of Discontinued Medical Service Business which represented a substantial portion of the operations under the segment of "Healthcare" in previous year were discontinued due to the disposal of a group of subsidiaries engaged in provision of medical service business as described in note 15. The operation remained in the healthcare segment is the provision of elderly care services. Accordingly, the segment is redesignated as "Elderly care services" for the purpose of segmental information.

Inter-segment transactions have been entered into on terms agreed by the parties concerned.

綜合財務報表附註(續)

截至二零一零年十二月三十一日止年度

7. 分部資料

各分部所組織及管理的業務營運,乃代表 提供不同產品及服務以供分配資源及評估 分部表現的策略性業務單位。本集團之可 報告營運分部如下:

- 投資、經紀及金融 買賣證券、提供發券經紀及相關服務、提供外匯、 黄金及商品之經紀服務、提供證券孖 展融資及保險經紀服務、提供有關融 資及顧問產品以及提供有期貸款融 資。
- 私人財務 提供私人貸款財務產品。
- 護老服務。
- 物業租賃、酒店業務及管理服務 -物業租賃、由第三方管理之酒店業務 及提供物業管理服務。
- 出售物業及與物業有關之投資 發展及出售物業以及與物業有關之投資。

於年內,由於出售一組從事提供醫療服務業務的附屬公司,而其佔過往年度「保健」分部大部分營運的提供已終止醫療服務業務之營運已終止(見附註15)。保健分部現時尚保留提供護老服務業務,因此該分部已就分部資料重新指定為「護老服務」。

分部間之交易乃按有關訂約各方所議定之 條款訂立。

截至二零一零年十二月三十一日止年度

7. SEGMENTAL INFORMATION (CONT'D)

(i) Segment revenue and results

Analysis of the Group's revenue and results from continuing operations is as follows:

7. 分部資料(續)

(i) 分部收入和業績

本集團來自持續經營業務之收入及業 績分析如下:

2010 二零一零年

		Investment, broking and finance 投資、經紀 及金融 HK\$ Million 百萬港元	Consumer finance 私人財務 HK\$ Million 百萬港元	Elderly care services 護老服務 HK\$ Million 百萬港元	Property rental, hotel operations and management services 物業租賃、 酒店業務 及管理服務 HK\$ Million 百萬港元	Sale of properties and property based investments 出售物業及 與物業有關 之投資 HK\$ Million 百萬港元	Total 總額 HK\$ Million 百萬港元
Segment revenue Less: inter-segment revenue	分部收入 減:分部間之收入	1,578.4 (9.5)	1,659.5 -	109.6	297.0 (13.2)	-	3,644.5 (22.7)
Segment revenue from external customers from continuing operations	來自持續經營業務 之外部客戶之 分部收入	1,568.9	1,659.5	109.6	283.8	-	3,621.8
Segment results Finance costs Share of results of associates	分部業績 融資成本 應佔聯營公司業績	820.3	776.6	12.5	969.6	67.1	2,646.1 (72.1) 612.4
Share of results of jointly controlled entities	應佔共同控制企業 業績	5.0	-	-	130.9	-	135.9
Profit before taxation Taxation	除税前溢利 税項						3,322.3 (312.7)
Profit for the year from continuing operations	來自持續經營業務 之年度溢利						3,009.6

綜合財務報表附註(續)

截至二零一零年十二月三十一日止年度

7. SEGMENTAL INFORMATION (CONT'D)

(i) Segment revenue and results (Cont'd)

7. 分部資料(續)

(i) 分部收入和業績(續)

2009 二零零九年

				二零	零 几 年		
		Investment, broking and finance 投資、經紀 及金融 HK\$ Million 百萬港元	Consumer finance 私人財務 HK\$ Million 百萬港元	Elderly care services 護老服務 HK\$ Million 百萬港元	Property rental, hotel operations and management services 物業租賃、 酒店業務 及管理服務 HK\$ Million 百萬港元	Sale of properties and property based investments 出售物業及 與物業有關 之投資 HK\$ Million 百萬港元	Total 總額 HK\$ Million 百萬港元
Segment revenue	分部收入	1,625.0	1,511.7	106.4	253.8	_	3,496.9
Less: inter-segment revenue		(18.0)	-	-	(7.9)	-	(25.9)
Segment revenue from external customers from continuing operations	來自持續經營業務 之外部客戶之 分部收入	1,607.0	1,511.7	106.4	245.9	-	3,471.0
Sogment recults	分部業績	781.0	A16.2	13.0	1 105 1	19.8	2 225 2
Segment results Discount on acquisition of additional interest in a subsidiary Profit on deemed acquisition of additional interests in subsidiaries Net loss on deemed disposal of partial interest in a	收購一間附屬公司 額外權益之 折讓 視為收購附屬公司 額外權益之 溢利	781.0	416.3	13.0	1,105.1	19.6	2,335.2 4.0 13.2
subsidiary Loss on warrants of a listed	虧損淨額 一間上市聯營公司						(31.0)
associate Impairment loss for interests	認股權證之虧損於聯營公司之權益						(1.2)
in associates	之減值虧損						(27.9)
Finance costs Share of results of associates	融資成本						(86.1) 445.1
Share of results of jointly	應佔共同控制企業						443.1
controlled entities	業績	1.3	-	-	101.2	-	102.5
Profit before taxation Taxation	除税前溢利 税項						2,753.8 (320.9)
Profit for the year from	來自持續經營業務						
continuing operations	之年度溢利						2,432.9

綜合財務報表附註(續)

for the year ended 31st December, 2010

截至二零一零年十二月三十一日止年度

7. SEGMENTAL INFORMATION (CONT'D)

(ii) Segment assets and liabilities

7. 分部資料(續)

(ii) 分部資產及負債

31/12/2010 二零一零年十二月三十一日

		Investment, broking and finance 投資、經紀 及金融 HK\$ Million 百萬港元	Consumer finance 私人財務 HK\$ Million 百萬港元	Elderly care services 護老服務 HK\$ Million 百萬港元	Property rental, hotel operations and management services 物業租賃、 酒店業務 及管理服務 HK\$ Million 百萬港元	Sale of properties and property based investments 出售物業及 與物業有關 之投資 HK\$ Million 百萬港元	Total 總額 HK\$ Million 百萬港元
Segment assets Interests in associates Interests in jointly controlled	分部資產於聯營公司之權益於此同均割企業之	9,475.6	10,590.1	1,741.2	5,319.6	415.0	27,541.5 5,274.9
entities Deferred tax assets Amounts due from associate	權益 遞延税項資產 s 聯營公司欠款	116.4	-	-	1,105.2	-	1,221.6 94.1 114.6
Amount due from a jointly controlled entity Tax recoverable	一間共同控制企業 欠款 可收回税項	-	-	-	7.7	-	7.7 1.5
Total segment assets	分部資產總額						34,255.9
Segment liabilities Amounts due to associates Amounts due to jointly	分部負債 欠聯營公司款項 欠共同控制企業	1,450.2	4,229.5	37.7	56.9	-	5,774.3 61.2
controlled entities Tax payable Bank and other borrowings Deferred tax liabilities Bonds	款項 應付稅項 銀行及其他借貸 遞延稅項負債 債券	-	-	-	0.1	-	0.1 106.7 2,206.2 610.9 500.0
Total segment liabilities	分部負債總額						9,259.4

截至二零一零年十二月三十一日止年度

綜合財務報表附註(續)

for the year ended 31st December, 2010

7. SEGMENTAL INFORMATION (CONT'D)

(ii) Segment assets and liabilities (Cont'd)

7. 分部資料(續)

(ii) 分部資產及負債(續)

31/12/2009 二零零九年十二月三十一日

				一令令儿干	「一月二丁一日		
		Investment, broking and finance 投資、經紀 及金融 HK\$ Million 百萬港元	Consumer finance 私人財務 HK\$ Million 百萬港元	Elderly care services 護老服務 HK\$ Million 百萬港元 (Restated) (重列)	Property rental, hotel operations and management services 物業租賃、 酒店業務 及管理服務 HK\$ Million 百萬港元	Sale of properties and property based investments 出售物業及 與物業有關 之投資 HK\$ Million 百萬港元	Total 總額 HK\$ Million 百萬港元 (Restated) (重列)
Segment assets Interests in associates Interests in jointly controlled	分部資產 於聯營公司之權益 於共同控制企業之	7,929.7	8,808.0	220.6	4,545.1	360.3	21,863.7 4,326.9
entities Deferred tax assets Amounts due from associates Amount due from a jointly	權益 遞延税項資產	72.0	-	-	970.6	-	1,042.6 100.5 123.4
controlled entity Tax recoverable	欠款 可收回税項	-	-	-	3.9	-	3.9 5.9
Total segment assets Assets relating to discontinued operations	分部資產總額 有關已終止經營 業務之資產						27,466.9
Consolidated assets	綜合資產						28,213.0
Segment liabilities Amounts due to associates Amounts due to jointly	分部負債 欠聯營公司款項 欠共同控制企業	1,546.4	3,587.4	18.5	55.6	-	5,207.9 13.7
controlled entities Tax payable Bank and other borrowings Deferred tax liabilities Bonds	款項 應付税項 銀行及其他借款 遞延税項負債 債券	-	-	-	0.1	-	0.1 75.9 2,289.1 539.6 500.0
Total segment liabilities Liabilities relating to discontinued operations	分部負債總額 有關已終止經營 業務之負債						8,626.3 231.0
Consolidated liabilities	綜合負債						8,857.3

截至二零一零年十二月三十一日止年度

7. SEGMENTAL INFORMATION (CONT'D)

(ii) Segment assets and liabilities (Cont'd)

7. 分部資料(續)

(ii) 分部資產及負債(續)

1/1/2009 二零零九年一月一日

				一やそ ル	十 刀 日		
		Investment, broking and finance 投資、經紀 及金融 HK\$ Million 百萬港元	Consumer finance 私人財務 HK\$ Million 百萬港元	Elderly care services 護老服務 HK\$ Million 百萬港元 (Restated) (重列)	Property rental, hotel operations and management services 物業租賃、酒店業務及管理服務HK\$ Million 百萬港元	Sale of properties and property based investments 出售物業及 與物業有關 之投資 HK\$ Million 百萬港元	Total 總額 HK\$ Million 百萬港元 (Restated) (重列)
Segment assets Interests in associates Interests in jointly controlled	分部資產 於聯營公司之權益 於共同控制企業之	7,103.8	8,664.3	138.3	3,491.3	394.9	19,792.6 3,839.5
entities Deferred tax assets Amounts due from associate Amount due from a jointly	權益 遞延税項資產	16.8	-	-	917.3	-	934.1 122.5 101.8
controlled entity Tax recoverable	欠款 可收回税項	-	-	-	3.4	-	3.4
Total segment assets Assets relating to discontinued operations	分部資產總額 有關已終止經營 業務之資產						24,826.7
Consolidated assets	綜合資產						25,620.6
Segment liabilities Amounts due to associates Amounts due to jointly	分部負債 欠聯營公司款項 欠共同控制企業	2,034.7	3,573.0	17.3	57.5	-	5,682.5 13.8
controlled entities Tax payable Bank and other borrowings Deferred tax liabilities Bonds	款項 應付稅項 銀行及其他借款 遞延稅項負債 債券	-	-	-	14.1	-	14.1 73.8 1,964.1 449.2 900.0
Total segment liabilities Liabilities relating to	分部負債總額 有關已終止經營						9,097.5
discontinued operations	業務之負債						213.9
Consolidated liabilities	綜合負債						9,311.4

Notes to the Consolidated Financial Statements (Cont'd)

for the year ended 31st December, 2010

114

綜合財務報表附註(續)

截至二零一零年十二月三十一日止年度

7. SEGMENTAL INFORMATION (CONT'D)

NT'D) 7. 分部資料(續)

(iii) The geographical information of revenue and noncurrent assets are disclosed as follows:

(iii) 收入及非流動資產之地域資料披露如 下:

	2010 二零一零年 HK\$ Million 百萬港元	2009 二零零九年 HK\$ Million 百萬港元
Revenue from external customers by 按營運地 location of operations 客戶收 Hong Kong 香港 Others 其他	點劃分的外部 入 3,375.3 246.5	3,343.2 127.8
7,1 <u>2</u>	3,621.8	3,471.0
	31/12/2010 二零一零年 十二月三十一日 HK\$ Million 百萬港元	31/12/2009 二零零九年 十二月三十一日 HK\$ Million 百萬港元
instruments and deferred tax assets by 及遞延和 location of assets 非流動	置劃分的金融工具 说項資產以外之 資產	
Hong Kong 香港 Others 其他	15,678.4 377.3	13,840.0 226.0
	16,055.7	14,066.0

截至二零一零年十二月三十一日止年度

7. SEGMENTAL INFORMATION (CONT'D)

(iv) Other segment information

7. 分部資料(續)

(iv) 其他分部資料

2010 二零一零年

		Investment, broking and finance 投資、經紀 及金融 HK\$ Million 百萬港元	Consumer finance 私人財務 HK\$ Million 百萬港元	Elderly care services 護老服務 HK\$ Million 百萬港元	Property rental, hotel operations and management services 物業租賃、 酒店業務 及管理服務 HK\$ Million 百萬港元	Sale of properties and property based investments 出售物業及 與物業有關 之投資 HK\$ Million 百萬港元	Total 總額 HK\$ Million 百萬港元
Included in segment results/ segment assets	計入於分部業績/ 分部資產						
Depreciation and	折舊及						
amortisation	攤銷	40.4	187.3	0.7	8.7	_	237.1
Impairment losses recognised	已確認(撥回)						
(reversed)	減值虧損	(2.0)	1.0	-	(5.7)	(70.7)	(77.4)
Increase in fair value of	投資物業公平價	0.0			W00.6		- 040
investment properties	值增加	0.8	4.5	-	789.6	-	794.9
Bad and doubtful debts	呆壞賬	1.0	108.6	0.1	0.1	-	109.8
Capital expenditure	資本開支	75.3	20.9	0.3	12.0		108.5

2009

				一令	令几十		
	-				Property		
					rental, hotel	Sale of	
					operations and	properties and	
		Investment,			management	property based	
		broking and			services	investments	
		finance	Consumer	Elderly care	物業租賃、	出售物業及	
		投資、經紀	finance	services	酒店業務	與物業有關	Total
		及金融	私人財務	護老服務	及管理服務	之投資	總額
		HK\$ Million	HK\$ Million	HK\$ Million	HK\$ Million	HK\$ Million	HK\$ Million
	_	百萬港元	百萬港元	百萬港元	百萬港元	百萬港元	百萬港元
Included in segment results/	計入於分部業績/						
segment assets	分部資產						
Depreciation and	折舊及						
amortisation	攤銷	38.8	191.0	1.2	7.9	-	238.9
Impairment losses recognised	已確認(撥回)						
(reversed)	減值虧損	-	24.0	-	5.2	(25.6)	3.6
Increase in fair value of	投資物業公平價						
investment properties	值增加	6.6	7.7	-	959.3	-	973.6
Bad and doubtful debts	呆壞賬						
(reversed)	(撥回)	(34.2)	459.3	0.1	(0.7)	-	424.5
Capital expenditure	資本開支	76.1	13.9	0.5	5.2	-	95.7

8. DISPOSAL OF A SUBSIDIARY

In April 2010, SHK disposed of 49% ownership interest in a wholly-owned subsidiary engaging in leveraged foreign exchange trading business. The control of the subsidiary after the disposal is shared by SHK and the other shareholder according to the relevant shareholders' agreement. As a result, the retained interest of 51% is classified as interest in a jointly controlled entity. The gain of the disposal is calculated as follows:

綜合財務報表附註(續)

截至二零一零年十二月三十一日止年度

8. 出售一間附屬公司

於二零一零年四月,新鴻基出售其從事槓桿式外匯交易業務之全資附屬公司之49%擁有權權益。根據相關股東協議,附屬公司之控制權於出售後由新鴻基及其他股東分佔。因此,51%之保留權益分類為於一間共同控制企業之權益。出售所得收益計算如下:

1 117¢ A 4°11°

		HK\$ Million 百萬港元
Net assets disposed of: Cash and cash equivalents Trade and other receivables Amount due from the Group Trade and other payables Tax payable	出售下列各項淨資產: 現金及現金等價物 貿易及其他應收款項 本集團欠款 貿易及其他應付款項 應付税項	95.2 5.4 53.5 (0.2) (2.2)
Consideration Retained interest in a jointly controlled entity	代價 一間共同控制企業之保留權益	151.7 (141.1) (39.9)
Gain on disposal of 49% ownership interest in a subsidiary	出售一間附屬公司之49%擁有權權益之 收益	(29.3)
Net cash inflow on disposal: Consideration Consideration receivable Cash and cash equivalents disposal of	出售之淨現金流入: 代價 應收代價 已出售之現金及現金等價物	141.1 (6.3) (95.2)
		39.6

9. CHANGES IN VALUES OF PROPERTIES

9. 物業價值變動

		2010 二零一零年 HK\$ Million 百萬港元	2009 二零零九年 HK\$ Million 百萬港元
ontinuing operations hanges in values of properties comprise:	持續經營業務 物業價值變動包括:		
Net increase in fair value of investment properties Impairment loss reversed for properties	投資物業之公平價值 增加淨額 撥回待出售物業之	794.9	973.6
held for sale Impairment loss reversed for properties held for sale	滅值虧損 撥回(確認)酒店物業之	70.7	25.6
for hotel property	減值虧損	5.7	(5.2)
		871.3	994.0

Co Ch

綜合財務報表附註(續) 截至二零一零年十二月三十一日止年度

9. CHANGES IN VALUES OF PROPERTIES (CONT'D)

The recognition and reversal of impairment losses was based on the lower of cost and value in use for hotel property and, the lower of cost and net realisable value for properties held for sale. The value in use and net realisable values were determined with reference to the respective fair values of the properties based on independent professional valuations at 31st December, 2010.

9. 物業價值變動(續)

確認及撥回之減值虧損乃基於酒店物業之成本及使用價值兩者中之較低者,以及待出售物業之成本及可變現淨值兩者中之較低者計算。使用價值及可變現淨值乃參考各物業根據二零一零年十二月三十一日之獨立專業估值之相關公平價值而釐定。

10. BAD AND DOUBTFUL DEBTS

10. 呆壞賬

		2010 二零一零年 HK\$ Million 百萬港元	2009 二零零九年 HK\$ Million 百萬港元
Loans and advances to consumer finance 私	續經營業務 人財務客戶貸款及 墊款		
Reversal of impairment loss	撥回減值虧損	(109.5)	(0.3)
	減值虧損 收回已撇消壞賬	274.6	505.5
Bad debts recovery after written off	权 <u>国</u> 口赋	(56.5)	(43.0)
		108.6	462.2
Trade and other receivables 貿	易及其他應收款項		
	撥回減值虧損	(2.0)	(39.8)
•	減值虧損	3.2	3.9
Bad debts recovery after written off	收回已撇消壞賬	_	(1.8)
		1.2	(37.7)
		109.8	424.5

綜合財務報表附註(續)

截至二零一零年十二月三十一日止年度

11. INFORMATION REGARDING DIRECTORS' AND EMPLOYEES' EMOLUMENTS

11. 董事及僱員酬金資料

- (a) The emoluments paid or payable to each of the seven (2009: eight) directors were as follows:
- (a) 已付或應付七名(二零零九年:八名) 董事之酬金如下:

	2	01	0	
Ξ	零	_	零	年

		Directors' fees 董事袍金 HK\$ Million 百萬港元	Salaries and other benefits 薪金及 其他福利 HK\$ Million 百萬港元	Bonus payments 花紅 HK\$ Million 百萬港元 (Note) (附註)	Retirement benefits scheme contributions 退休福利 計劃供款 HK\$ Million 百萬港元	Total emoluments 酬金總額 HK\$ Million 百萬港元
Arthur George Dew	狄亞法	_	0.80	0.53	_	1.33
Patrick Lee Seng Wei	* 李成偉	_	0.76	2.20	0.04	3.00
Li Chi Kong	李志剛	-	0.66	0.22	0.03	0.91
Henry Lai Hin Wing	* 賴顯榮	-	0.03	-	-	0.03
Steven Lee Siu Chung	* 李兆忠	-	0.23	-	0.01	0.24
John Douglas Mackie	麥尊德	-	0.05	-	-	0.05
Steven Samuel Zoellner	Steven Samuel Zoellner	-	0.04	-	-	0.04
Alan Stephen Jones	Alan Stephen Jones	0.01	0.42	-	-	0.43
Lee Seng Hui	* 李成輝	-	1.28	-	0.02	1.30
Mark Wong Tai Chun	* 王大鈞	-	0.69	_	0.03	0.72
		0.01	4.96	2.95	0.13	8.05

Remarks:

- * From 1st January to 17th June, 2010.
- # From 18th June to 31st December, 2010.

附註:

- * 由二零一零年一月一日至六月十七日。
- # 由二零一零年六月十八日至十二月三十一日。

Arthur George Patrick Lee Sen Li Chi Kong Henry Lai Hin N Steven Lee Siu John Douglas N Steven Samuel Alan Stephen Jo

截至二零一零年十二月三十一日止年度

11. INFORMATION REGARDING DIRECTORS' AND EMPLOYEES' EMOLUMENTS (CONT'D)

(a) The emoluments paid or payable to each of the seven (2009: eight) directors were as follows: (Cont'd)

11. 董事及僱員酬金資料(續)

(a) 已付或應付七名(二零零九年:八名) 董事之酬金如下:(續)

2009 二零零九年

		Directors' fees 董事袍金 HK\$ Million 百萬港元	Salaries and other benefits 薪金及 其他福利 HK\$ Million 百萬港元	Bonus payments 花紅 HK\$ Million 百萬港元 (Note) (附註)	Retirement benefits scheme contributions 退休福利 計劃供款 HK\$ Million 百萬港元	Total emoluments 酬金總額 HK\$ Million 百萬港元
Dew	狄亞法	0.04	0.80	0.13	0.02	0.99
ng Wei	李成偉	0.01	1.70	1.10	0.07	2.88
Ü	李志剛	_	0.62	0.20	0.03	0.85
Wing	賴顯榮	_	0.08	_	_	0.08
Chung	李兆忠	-	0.54	_	0.03	0.57
Mackie	麥尊德	-	0.05	-	-	0.05
Zoellner	Steven Samuel Zoellner	-	0.04	-	-	0.04
ones	Alan Stephen Jones	0.01	0.40	-		0.41
		0.06	4.23	1.43	0.15	5.87

Note: The amounts represented the actual bonus of the preceding year paid to respective directors during the year. The bonus of the year 2010 has yet to be decided.

Certain Directors of the Company received remuneration from the Company's holding company or its wholly owned subsidiaries. The holding company provided management services to the Group and charged the Group a fee, which is included in share of management service expenses as disclosed in note 54(a), for services provided by those Directors as well as other management personnel who were not Directors of the Company.

The management service fee is calculated by reference to the time devoted by the management personnel on the affairs of the Group and therefore can be apportioned to the directors mentioned above. The total of such apportioned amounts, which has been included in the above table, is HK\$4.49 million (2009: HK\$2.4 million).

附註:有關款項乃年內已付相關董事去年的實際花紅金額。二零一零年的花紅尚待釐 定。

本公司若干董事收取本公司控股公司 或其全資附屬公司之酬金。控股公司 向本集團提供管理服務,並向本集團 收取費用,該等費用在附註54(a)披 露為應佔管理服務費用,乃就該等董 事及並非本公司董事之其他管理層人 員提供之服務而支付。

管理服務費乃參考管理層人員為本集團事務投入之時間計算,並可按比例分配至上述董事。上表載列之該等按比例之總額為4.49百萬港元(二零零九年:2.4百萬港元)。

11. INFORMATION REGARDING DIRECTORS' AND EMPLOYEES' EMOLUMENTS (CONT'D)

(a) The emoluments paid or payable to each of the seven (2009: eight) directors were as follows: (Cont'd)

There was a change in the aggregate amount of emolument for the year ended 31st December, 2010 for each of the following director/former director mentioned below for their provision of management services to the Group:

The aggregate amount of emolument for the year ended 31st December, 2010 of the Chairman, namely Mr. Arthur George Dew, was increased from HK\$990,000 to HK\$1,325,000.

The aggregate amount of emolument for the year ended 31st December, 2010 of a former Non-Executive Director, namely Mr. Henry Lai Hin Wing, was decreased from HK\$80,000 to HK\$34,792*.

The aggregate amount of emolument for the year ended 31st December, 2010 of a former Non-Executive Director, namely Mr. Steven Lee Siu Chung, was decreased from HK\$570,000 to HK\$245,490*.

Subsequent to the year end date, the term of appointment of the Non-Executive Directors (including the Independent Non-Executive Directors) was changed from one year to two years commencing from 1st January, 2011.

The consultancy fee of each of the Independent Non-Executive Directors, namely Messrs. Alan Stephen Jones, John Douglas Mackie and Steven Samuel Zoellner, was increased by 10% with effect from 1st January, 2011 as compared with 2010.

Remark:

* Emolument from 1st January, 2010 to 17th June, 2010.

(b) Employees' emoluments

The five highest paid individuals included none (2009: none) of the directors, details of whose emoluments are set out in note 11(a) above. The combined emoluments of the remaining five (2009: five) individuals are as follows:

薪金及其他福利 花紅 退休福利計劃供款 獎金/佣金

綜合財務報表附註(續)

截至二零一零年十二月三十一日止年度

11. 董事及僱員酬金資料(續)

(a) 已付或應付七名(二零零九年:八名) 董事之酬金如下:(續)

以下所述各名董事/前任董事就彼等 向本集團提供之管理服務而於截至 二零一零年十二月三十一日止年度之 酬金總額出現變動:

主席狄亞法先生於截至二零一零年十二月三十一日止年度之酬金總額已由990,000港元上調至1,325,000港元。

前任非執行董事賴顯榮先生於截至 二零一零年十二月三十一日止年度 之酬金總額已由80,000港元下調至 34,792港元*。

前任非執行董事李兆忠先生於截至 二零一零年十二月三十一日止年度 之酬金總額已由570,000港元下調至 245,490港元*。

於年底後,非執行董事(包括獨立非執行董事)之任期由二零一一年一月 一日開始由一年改為兩年。

從二零一一年一月一日起,每位獨立非執行董事(即Alan Stephen Jones先生、麥尊德先生及Steven Samuel Zoellner先生)之顧問費較二零一零年上調10%。

附註:

* 於二零一零年一月一日至二零一零年六 月十七日之酬金。

(b) 僱員酬金

五名最高薪酬之人士並無董事(二零 零九年:無),其酬金詳情載於上文 附註11(a)。其餘五名(二零零九年: 五名)人士之合併酬金如下:

2010	2009
二零一零年	二零零九年
HK\$ Million	HK\$ Million
百萬港元	百萬港元
17.3	9.9
48.8	39.3
0.4	0.4
11.7	8.9
78.2	58.5

截至二零一零年十二月三十一日止年度

11. INFORMATION REGARDING DIRECTORS' AND EMPLOYEES' EMOLUMENTS (CONT'D)

(b) Employees' emoluments (Cont'd)

The emoluments of the above employees, who were not directors of the Company, were within the following bands:

11. 董事及僱員酬金資料(續)

(b) 僱員酬金(續)

上述非本公司董事之僱員酬金之金額 範圍如下:

Number of employees

		僱員	人數
		2010	2009
		二零一零年	二零零九年
HK\$7,500,001 – HK\$8,000,000	7,500,001港元 – 8,000,000港元	_	1
HK\$8,000,001 – HK\$8,500,000	8,000,001港元 - 8,500,000港元	_	_
HK\$9,000,001 – HK\$9,500,000	9,000,001港元 – 9,500,000港元	_	1
HK\$10,000,001 - HK\$10,500,000	10,000,001港元 – 10,500,000港元	1	_
HK\$11,500,001 - HK\$12,000,000	11,500,001港元 – 12,000,000港元	_	1
HK\$12,000,001 - HK\$12,500,000	12,000,001港元 – 12,500,000港元	1	_
HK\$12,500,001 – HK\$13,000,000	12,500,001港元 – 13,000,000港元	_	1
HK\$13,500,001 – HK\$14,000,000	13,500,001港元 – 14,000,000港元	1	-
HK\$16,500,001 – HK\$17,000,000	16,500,001港元 – 17,000,000港元	1	-
HK\$17,000,001 – HK\$17,500,000	17,000,001港元 – 17,500,000港元	_	1
HK\$25,000,001 – HK\$25,500,000	25,000,001港元 – 25,500,000港元	1	_
		5	5

12. FINANCE COSTS

12. 融資成本

		2010 二零一零年 HK\$ Million 百萬港元	2009 二零零九年 HK\$ Million 百萬港元
Continuing operations	持續經營業務		
Interest on:	利息:		
Bank borrowings wholly repayable within five years Short term loan included in amounts	須於五年內全數償還之 銀行借貸 已計入須於五年內全數償還	70.0	67.5
due to fellow subsidiaries wholly	同系附屬公司之款項之	24.0	
repayable within five years	短期貸款	24.0	28.7
Bonds wholly repayable within five years	須於五年內全數償還之債券	6.6	14.9
Mandatory convertible notes wholly repayable within five years (note 44) Other borrowings wholly repayable	須於五年內全數償還之強制 性可換股票據(附註44) 須於五年內全數償還之	3.0	-
within five years	其他借貸	20.5	14.9
		124.1	126.0
Total finance costs included in:	計入下列項目內之融資 成本總額:		
Cost of sales and other direct costs	銷售成本及其他直接成本	52.0	39.9
Finance costs	融資成本	72.1	86.1
		124.1	126.0

截至二零一零年十二月三十一日止年度

for the year ended 31st December, 2010

13. PROFIT BEFORE TAXATION

13. 除税前溢利

綜合財務報表附註(續)

		2010 二零一零年 HK\$ Million 百萬港元	2009 二零零九年 HK\$ Million 百萬港元 (Restated) (重列)
Profit before taxation from continuing operations has been arrived at after charging:	來自持續經營業務之 除税前溢利 已扣除:		
Auditors' remuneration Amortisation of intangible assets Computer software (included in	核數師酬金 無形資產攤銷 電腦軟件(計入行政	5.9	5.7
administrative expenses)	費用) 其他無形資產(計入其他	11.4	11.3
Other intangible assets (included in other operating expenses) Amortisation of prepaid land lease payments Commission expenses and sales incentives to account executives and	經營費用) 預繳地價攤銷 應付業務代表及若干僱員 之佣金支出及銷售表現	174.7 0.4	181.1 0.5
certain staff Depreciation	獎金 折舊	168.3 50.6	175.1 45.9
Expenses recognised for employee	就新鴻基之僱員股份擁有		
ownership scheme of SHK Impairment loss for amounts due from associates (included in other	計劃確認之費用 聯營公司欠款之 減值虧損(計入其他	9.2	7.1
operating expenses) Impairment loss for interests in associates	經營費用) 於聯營公司之權益減值虧損	0.3	_
(included in other operating expenses) Impairment loss for intangible assets	(計入其他經營費用) 無形資產減值虧損(計入	-	27.9
(included in other operating expenses) Net loss on dealing in leveraged	其他經營費用) 槓桿外匯交易之	1.0	24.0
foreign currencies	虧損淨額	-	5.8
Net loss on disposal of property, plant and equipment	出售物業、廠房及設備之 虧損淨額	3.6	1.9
Net unrealised loss on Lehman Brothers Minibonds (included in revenue)	雷曼兄弟迷你債券之未變 現虧損淨額(計入收入)	_	42.7
Retirement benefit scheme contributions, net of forfeited contributions of HK\$0.9 million (2009: HK\$0.9 million) (note 52) Staff costs (including directors' emoluments but excluding contributions to retirement benefit scheme and employee ownership scheme of SHK)	退休福利計劃供款,扣除 為數0.9百萬港元之沒收 供款(二零零九年: 0.9百萬港元)(附註52) 員工成本(包括董事酬金 但不包括退休福利計劃及 新鴻基僱員股份擁有計劃 供款)	31.5 579.2	26.9 544.9
Scheme of Strik)	<u> </u>	3/3.2	344.9

截至二零一零年十二月三十一日止年度

13. PROFIT BEFORE TAXATION (CONT'D)

13. 除税前溢利(續)

		2010 二零一零年 HK\$ Million 百萬港元	2009 二零零九年 HK\$ Million 百萬港元 (Restated) (重列)
and after crediting:	並已計入:		
Dividend income from listed equity securities Dividend income from unlisted equity	上市股本證券之股息收入 非上市股本證券之股息	6.6	8.6
securities Discount on acquisition of additional interest	收入 於收購一間聯營公司額外	3.8	6.2
in an associate (included in share of results of associates)	權益時之折讓(計入應佔 聯營公司業績)	52.2	22.6
Net exchange gain	匯兑收益淨額	0.3	13.4
Net profit on dealing in leveraged foreign currencies	槓杆外匯交易溢利 淨額	0.5	_
Net profit on other dealing activities Net realised and unrealised profit on financial assets at fair value through profit or loss – derivatives (included	其他買賣活動之溢利淨額 透過損益賬按公平價值 處理之金融資產之已變現 及未變現溢利淨額-衍生	4.4	6.6
in revenue) Net realised and unrealised profit on financial assets at fair value through profit or loss – securities (included	工具(計入收入) 透過損益賬按公平價值 處理之金融資產之已變現 及未變現溢利淨額-證券	80.6	42.1
in revenue) Net realised and unrealised profit on unlisted investment funds	(計入收入) 非上市投資基金之已變現 及未變現溢利淨額	34.2	208.1
(included in revenue) Net realised profit on disposal of	(計入收入) 出售一間附屬公司之	8.5	14.2
a subsidiary (included in other income) (note 8) Net realised profit on disposal of available-for-sale financial assets	已變現溢利淨額(計入 其他收入)(附註8) 出售可供出售金融 資產之已變現溢利淨額	29.3	-
(included in other income) Net realised profit on liquidation of	(計入其他收入) 附屬公司清盤之已變現	2.1	16.6
subsidiaries (included in other income) Profit on deemed disposal of associates	溢利淨額(計入其他收入) 視為出售聯營公司之溢利	3.7	-
(included in share of results of associates)	(計入應佔聯營公司業績) 出售投資物業之溢利	8.1	-
Profit on disposal of investment properties (included in other income)	(計入其他收入)	9.4	2.1
Rental income from investment properties under operating leases, net of outgoings of HK\$19.2 million	經營租約投資物業之租金 收入,扣除支出19.2百萬 港元(二零零九年:		
(2009: HK\$23.0 million)	23.0百萬港元)	132.3	126.0
Reversal of impairment loss on interest in associates (included in other income)	撥回於聯營公司之權益之 減值虧損(計入其他收入)	2.3	_

截至二零一零年十二月三十一日止年度

綜合財務報表附註(續)

for the year ended 31st December, 2010

14. TAXATION

14. 税項

		2010 二零一零年 HK\$ Million 百萬港元	2009 二零零九年 HK\$ Million 百萬港元
The income tax charged (credited) from continuing operations comprises:	來自持續經營業務之所得 税支出(抵免)包括:		
Current tax Hong Kong Other jurisdictions	本期税項 香港 其他司法地區	238.3 27.9	193.7 13.4
		266.2	207.1
(Over) under provision in prior years Hong Kong	過往年度(超額撥備) 撥備不足 香港	(9.4)	0.5
Other jurisdictions	其他司法地區	0.5	0.1
Deferred toy (note 20)	遞延税項(附註30)	(8.9)	0.6
Deferred tax (note 30) Current year (Over) under provision in	本年度 過往年度(超額撥備)	62.6	112.3
prior years	撥備不足	55.4	113.2
		312.7	320.9

Hong Kong Profits Tax is calculated at the rate of 16.5% of the estimated assessable profit for both years.

Taxation arising in other jurisdictions is calculated on the estimated assessable profits for the year at the rates of taxation prevailing in the countries in the relevant jurisdictions. 香港利得税於兩個年度均按估計應課税溢 利及税率16.5%計算。

來自其他司法地區之税項按年內估計應課 税溢利以有關司法地區內各國之現行稅率 計算。

綜合財務報表附註(續)

for the year ended 31st December, 2010

截至二零一零年十二月三十一日止年度

14. TAXATION (CONT'D)

The charge for the year can be reconciled to the profit before taxation per the consolidated income statement as follows:

14. 税項(續)

本年度税項支出與綜合收益賬列示之除税 前溢利之對賬如下:

		2010 二零一零年 HK\$ Million 百萬港元	2009 二零零九年 HK\$ Million 百萬港元
Profit before taxation (from continuing operations) Less: Share of results of associates Share of results of jointly	除税前溢利(來自 持續經營業務) 減:應佔聯營公司業績 應佔共同控制	3,322.3 (612.4)	2,753.8 (445.1)
controlled entities	企業業績	(135.9)	(102.5)
Profit attributable to the Company and subsidiaries	本公司及附屬公司 應佔溢利	2,574.0	2,206.2
Tax at Hong Kong Profits Tax rate of 16.5% Items/countries subject to different	以香港利得税税率16.5% 計算之税項 面對不同税率之	424.7	364.0
tax rates	項目/國家	3.0	3.8
Tax effect of expenses that are not deductible for tax purposes Tax effect of income that is not taxable	不可用作扣税支出之 税項影響	29.8	42.3
for tax purposes	毋須課税收入之税項 影響	(43.8)	(59.6)
Tax effect of tax losses not recognised	未確認税務虧損之税項 影響	3.4	36.8
Tax effect of utilisation of tax losses previously not recognised	動用之前未確認税務虧損 之税項影響 動用之前未確認可扣税	(52.4)	(18.0)
Tax effect of utilisation of previously not recognised deductible temporary differences (Over) under provision in prior	臨時差額之税項影響 過往年度(超額撥備)撥備	(43.0)	(48.8)
years Others	不足其他	(8.9) (0.1)	0.6 (0.2)
Taxation for the year	本年度税項	312.7	320.9
The deferred tax (charged) credited to other comprehensive income is as follows:	於其他全面收益(支出) 抵免之遞延税項如下:		
Deferred tax for fair value changes in available-for-sale financial assets Deferred tax for revaluation gains	可供出售金融資產之 公平價值變動之遞延税項 物業重估收益之	-	0.2
on properties	遞延税項	(22.2)	
		(22.2)	0.2

15. DISCONTINUED OPERATIONS

On 8th October, 2010, Allied Overseas Limited ("AOL", formerly known as Quality HealthCare Asia Limited), an indirect non wholly-owned subsidiary of the Company, and Cautious Base Limited ("Holdco", formerly known as Quality HealthCare Holdings Limited), a direct wholly-owned subsidiary of AOL, entered into a share sale agreement ("Share Sale Agreement") with Altai Investments Limited and RHC Holding Private Limited (collectively "Purchaser").

According to the Share Sale Agreement, AOL and Holdco have agreed to sell 100% of the issued share capital of the companies ("Disposal Group") engaged in Discontinued Medical Service Business under the healthcare segment to the Purchaser for the consideration of transaction, payable on the closing date for an amount in cash equal to aggregate sum of (i) HK\$1,521.0 million; (ii) the Base Working Capital* (i.e. HK\$20.0 million) and (iii) the estimated Working Capital Adjustment* (i.e. a deduction of HK\$559,000 from the Base Working Capital*) (collectively being the "Consideration Amount"), subject to the Working Capital Adjustment*. Further details are set out in the AOL's circular dated 2nd November, 2010. Up to the reporting date, the Working Capital Adjustment has not been finalised.

* As defined in the AOL's circular dated 2nd November, 2010.

Profit for the year from discontinued operations is analysed as follows:

綜合財務報表附註(續)

截至二零一零年十二月三十一日止年度

15. 已終止經營業務

於二零一零年十月八日,本公司之一間間接非全資附屬公司Allied Overseas Limited (「AOL」,前稱卓健亞洲有限公司)及AOL之一間直接全資附屬公司 Cautious Base Limited(「Holdco」,前稱Quality HealthCare Holdings Limited)與Altai Investments Limited 及RHC Holding Private Limited(統稱「買方」)訂立股份銷售協議(「股份銷售協議」)。

根據股份銷售協議,AOL及Holdco已同意按交易代價,出售保健分部中從事已終止醫療服務業務的公司(「已售出集團」)之100%已發行股本予買方。交易代價預於完成日期以現金支付,總額相當於(i)1,521.0百萬港元;(ii)基礎營運資金*(即20.0百萬港元)及(iii)估計營運資金調整*(即自基礎營運資金*扣除559,000港元)(統稱為「代價金額」),惟可因應營運資金調整*而改變。更多詳情載於AOL二零一零年十一月二日刊發之通函內。截至報告日期,尚未確定營運資金調整之金額。

* 定義見AOL二零一零年十一月二日之通函。

來自已終止經營業務之年度溢利分析如下:

		2010 二零一零年 HK\$ Million 百萬港元	2009 二零零九年 HK\$ Million 百萬港元
Profit of Discontinued Medical Service Business Expenses incurred on disposal of	已終止醫療服務業務之 溢利 出售已售出集團	31.1	50.6
the Disposal Group Gain on disposal of Disposal Group	產生之開支 出售已售出集團之收益	(22.8) 1,093.9	
Profit for the year from discontinued operations	來自已終止經營業務之 年度溢利	1,102.2	50.6
Attributable to: Owners of the Company Non-controlling interests	應佔方: 本公司股東 非控股權益	736.3 365.9	32.4 18.2
		1,102.2	50.6

截至二零一零年十二月三十一日止年度

15. DISCONTINUED OPERATIONS (CONT'D)

An analysis of the results of the Discontinued Medical Service Business for the year ended 31st December, 2010, with the comparatives for illustrative purpose, is as follows:

15. 已終止經營業務(續)

已終止醫療服務業務於截至二零一零年 十二月三十一日止年度之業績分析,連同 用作説明用途之比較數字載列如下:

		2010	2009
		二零一零年	二零零九年
		HK\$ Million	HK\$ Million
		百萬港元	百萬港元
Revenue	收入	967.4	1,002.7
Other income	其他收入	13.7	16.5
Total income	總收入	981.1	1,019.2
Cost of sales	銷售成本	(419.9)	(424.4)
Administrative expenses	行政費用	(504.6)	(515.5)
Bad and doubtful debts	呆壞賬	0.2	(0.6)
Other operating expenses	其他經營費用	(21.7)	(17.9)
Profit before taxation	除税前溢利	35.1	60.8
Taxation	税項	(4.0)	(10.2)
Profit for the year	本年度溢利	31.1	50.6
Operating cash flows	經營現金流量	58.3	88.5
Investing cash flows	投資現金流量	(45.1)	(13.8)
Financing cash flows	融資現金流量	_	_
Total cash inflows	現金流入總額	13.2	74.7
Profit for the year from discontinued operations	本白口牧山领燃张致力		
include the following:	年度溢利包括下列各項:		
metade the following.	十及血内已扣1为有次:		
Auditors' remuneration	核數師酬金	0.4	0.4
Amortisation of intangible assets	無形資產攤銷	15.3	16.7
Cost of inventories expensed	存貨開支成本	64.2	63.9
Depreciation	折舊	17.9	18.9
Staff costs	員工成本		
Wages and salaries	工資及薪金	365.8	370.2
Retirement benefit scheme contribution	退休福利計劃供款	7.2	7.5

15. DISCONTINUED OPERATIONS (CONT'D)

Particulars of the disposal transaction are as follows:

綜合財務報表附註(續)

截至二零一零年十二月三十一日止年度

15. 已終止經營業務(續)

出售交易之詳情如下:

		HK\$ Million 百萬港元
Net assets disposed of: Property, plant and equipment Goodwill Intangible assets Prepaid deposits for acquisition of property, plant and equipment Inventories Trade and other receivables Tax recoverable Cash and cash equivalents Trade and other payables	出售之資產淨值: 物業、廠房及設備 商譽 無形資產 收購物業、廠房及設備之 預付按金 有貨 貿易及其他應收款項 可收回税項 現金及現金等價物 貿易及其他應付款項	55.8 152.3 286.8 11.2 18.0 186.7 1.3 30.9 (186.6)
Deferred tax liabilities Provisions	近近税項負債 撥備	(47.5) (15.4)
Release of investment revaluation reserve and non-controlling interests	撥回投資重估儲備及 非控股權益	493.5 (31.4)
Gain on disposal of Disposal Group	出售已售出集團之收益	462.1
Total consideration	總代價	1,556.0
Satisfied by: Cash Consideration receivable	以下列方式支付: 現金 應收代價	1,540.5 15.5 1,556.0
An analysis of net inflow of cash and cash equivalents in respect of the disposal of Disposal Group is as follows: Cash consideration received Cash and cash equivalents disposed of	出售已售出集團之現金及 現金等價物流入淨額 分析如下: 已收現金代價 已出售現金及現金等價物	1,540.5 (30.9) 1,509.6

16. EARNINGS PER SHARE

From continuing and discontinued operations

The calculation of basic and diluted earnings per share from continuing and discontinued operations attributable to owners of the Company is based on the following data:

綜合財務報表附註(續)

截至二零一零年十二月三十一日止年度

16. 每股盈利

來自持續及已終止經營業務

本公司股東應佔來自持續及已終止經營業 務之每股基本及攤薄盈利,乃根據以下數 據計算:

		2010 二零一零年 HK\$ Million	2009 二零零九年 HK\$ Million
		百萬港元	百萬港元
Earnings Profit attributable to owners of the Company Adjustments to profit in respect of ordinary shares that will be issued upon the conversion of the mandatory	盈利 本公司股東應佔溢利 就一間附屬公司之強制性 可換股票據兑換時 將會發行之普通股	3,003.1	1,840.3
convertible notes of a subsidiary	而對溢利作出之調整	(56.6)	-
Earnings for the purpose of basic and diluted earnings per share	用以計算每股基本及 攤薄盈利之盈利	2,946.5	1,840.3
		Million shares 百萬股	Million shares 百萬股
Number of shares Weighted average number of shares in issue for the purpose of basic and	股份數目 就計算每股基本及 攤薄盈利之已發行		
diluted earnings per share	股份之加權平均數	6,531.6	5,897.6

16. EARNINGS PER SHARE (CONT'D)

From continuing operations

The calculation of the basic and diluted earnings per share from continuing operations attributable to owners of the Company is based on the following data:

綜合財務報表附註(續)

截至二零一零年十二月三十一日止年度

16. 每股盈利(續)

來自持續經營業務

本公司股東應佔來自持續經營業務之每股 基本及攤薄盈利乃根據下列數據計算:

2010	2009
二零一零年	二零零九年
HK\$ Million	HK\$ Million
百萬港元	百萬港元
Earnings盈利Profit attribute to owners of the Company本公司股東應佔溢利Adjustments to profit in respect of ordinary shares that will be issued upon the conversion of the mandatory就一間附屬公司之強制性可換股票據兑換時將會發行之普通股	1,807.9
convertible notes of a subsidiary	_
Costo)	
Earnings for the purpose of basic and diluted 用以計算每股基本及	
earnings per share	1,807.9
Million shares 百萬股	Million shares 百萬股
Number of shares股份數目Weighted average number of shares in issue for the purpose of basic and diluted earnings就計算每股基本及攤薄盈利之已發行股份	
per share	5,897.6

From discontinued operations

Basic earnings per share for the discontinued operations is HK11.27 cents per share (2009: HK0.55 cents per share) is calculated based on the profit attributable to owners of the Company from the discontinued operations of HK\$736.3 million (2009: HK\$32.4 million) and the weighted average number of 6,531.6 million (2009: 5,897.6 million) shares in issue during the year. Diluted earnings per share from discontinued operations for both years were the same as the basic earnings per share as these were no dilutive potential ordinary shares outstanding.

來自已終止經營業務

已終止經營業務每股基本盈利為每股 11.27港仙(二零零九年:每股0.55港 仙),乃根據來自已終止經營業務之本公 司股東應佔溢利736.3百萬港元(二零零 九年:32.4百萬港元),以及年內已發行 股份加權平均數6,531.6百萬股(二零零九 年:5,897.6百萬股)計算。由於兩個年度 內並無具潛在攤薄影響之普通股,故來自 已終止經營業務之每股攤薄盈利與每股基 本盈利相同。

截至二零一零年十二月三十一日止年度

17. 股息

17. DIVIDEND

2010 2009 二零一零年 二零零九年 **HK\$ Million** HK\$ Million 百萬港元 百萬港元 擬派末期股息每股3港仙 (二零零九年: 208.6 91.3

Dividend attributable to the year Proposed final dividend of HK3 cents per share (2009 : HK1.5 cents per share)

Dividend recognised as distribution during the year 2009 Final – HK1.5 cents per share (2009: nil)

年內確認分派之 股息 二零零九年末期 -每股1.5港仙 (二零零九年:無)

每股1.5港仙)

本年度應佔股息

董事會已建議派發末期股息每股3港仙(二 零零九年:每股1.5港仙),惟須經本公司 股東在本公司應屆股東週年大會上批准。

91.3

The amount of the proposed final dividend for the year ended 31st December, 2010 has been calculated by reference to 6,953,116,585 shares in issue at 30th March, 2011.

A final dividend of HK3 cents (2009: HK1.5 cents) per share has been recommended by the Board and is subject

to approval by the shareholders of the Company at the forthcoming annual general meeting of the Company.

> 截至二零一零年十二月三十一日止年度擬 派末期股息之數額,乃參照於二零一一年 三月三十日已發行之 6,953,116,585 股股 份計算。

18. INVESTMENT PROPERTIES

18. 投資物業

		The Group 本集團		
		2010	2009	
		二零一零年	二零零九年	
		HK\$ Million		
		百萬港元	百萬港元	
Fair value	公平價值			
At 1st January	於一月一日	4,203.7	3,189.2	
	ルーパーパー	5.3		
Exchange adjustment		3.3	0.1	
Transferred from prepaid land lease payments	轉撥自預繳地價及物業、	460.0		
and property, plant and equipment	廠房及設備	169.8	_	
Transferred from properties held for sale	轉撥自待出售物業	16.1	62.3	
Additions	增加	1.4	3.0	
Transferred to property, plant and equipment	轉撥至物業、廠房及設備			
(note 19)	(附註19)	(22.1)	(14.0)	
Disposals	出售	(12.7)	(10.5)	
Increase in fair value recognised	於綜合收益賬確認之	` ′	(/	
in the consolidated income statement	公平價值增加	794.9	973.6	
are consortance means statement	A LOCATE DAN	731.3	373.0	
At 31st December	於十二月三十一日	5,156.4	4.203.7	
AC TO TO DOCCHING	7,1 —/1 — H	3,130.1	1,203.7	

132

for the year ended 31st December, 2010

N

18. INVESTMENT PROPERTIES (CONT'D)

The carrying amount of investment properties shown above comprises:

綜合財務報表附註(續)

截至二零一零年十二月三十一日止年度

18. 投資物業(續)

上述投資物業之賬面值如下:

21/12/2010

		二零一零年	二零零九年
		三十一日 HK\$ Million 百萬港元	三十一日 HK\$ Million 百萬港元
Properties in Hong Kong Long-term Medium-term Medium-term properties outside Hong Kong	於香港之物業 長期 中期 香港境外之中期物業	4,347.4 679.9 129.1	3,460.8 612.8 130.1
		5,156.4	4,203.7

The fair value of the Group's investment properties on the date of the transfer and at 31st December, 2010 and 2009 have been arrived at on the basis of a valuation carried out at that date by Norton Appraisals Limited, a firm of independent and qualified professional valuers not connected with the Group. The valuation was principally based on investment approach by taking into account the current rents passing and the reversionary income potential of tenancies. For the properties which are currently vacant, the valuation was based on capitalisation of the hypothetical and reasonable market rents with a typical lease term or direct comparison approach.

At 31st December, 2010, the carrying value of investment properties pledged as security of the Group's bank and other borrowings amounted to HK\$4,895.4 million (2009: HK\$3,977.3 million).

Details of the Group's investment properties and other assets being pledged to secure loans and general banking facilities are set out in note 53.

本集團投資物業於轉讓日期以及於二零一零年及二零零九年十二月三十一日之公平價值已根據與本集團概無關連的獨立合資格專業估值師普敦國際評估有限公司於當日進行之估值釐定。該估值主要根據投資法考慮現行租金及可能獲得的租金收入而定。目前仍然空置之物業估值乃根據一般租期內的估計合理市場租金的市值或直接比較法釐定。

於二零一零年十二月三十一日,本集團就銀行及其他借貸而抵押之投資物業之 賬面值為4,895.4百萬港元(二零零九年: 3,977.3百萬港元)。

本集團就貸款及一般銀行信貸而抵押之投 資物業及其他資產之詳情載於附註53。

截至二零一零年十二月三十一日止年度

19. PROPERTY, PLANT AND EQUIPMENT

19. 物業、廠房及設備

		Hotel property 酒店物業 HK\$ Million 百萬港元	Leasehold land and buildings 租賃土地 及樓宇 HK\$ Million 百萬港元	Leasehold improvements 租賃樓宇 裝修 HK\$ Million 百萬港元	Furniture, fixtures and equipment 像俱、 裝置及設備 HK\$ Million 百萬港元	Motor vehicles and vessels 汽車 及汽船 HK\$ Million 百萬港元	Total 總計 HK\$ Million 百萬港元
The Group Cost At 1st January, 2009,	本集團 成本 於二零零九年一月一日,						
as restated Exchange and other adjustments Additions	重列 匯兑及其他調整 増加	608.5 - -	201.6 - -	90.0 (0.7) 20.4	217.4 - 23.1	29.5 - 0.4	1,147.0 (0.7) 43.9
Transferred from investment properties (note 18) Transfer Disposals	轉撥自投資物業 (附註18) 轉撥 出售	- - -	14.0 - -	(0.6) (2.4)	- 0.6 (5.7)	- - (0.8)	14.0
At 31st December, 2009 Exchange and other adjustments Additions	於二零零九年 十二月三十一日 匯兑及其他調整 增加	608.5	215.6 0.7 -	106.7 0.5 62.1	235.4 0.3 59.5	29.1 - 2.7	1,195.3 1.5 124.3
Transferred from investment properties (note 18) Transferred to investment properties Disposals Disposal of subsidiaries	轉撥自投資物業 (附註18) 轉撥至投資物業 出售 出售附屬公司	-	22.1 (34.1) -	- (5.5) (83.8)	- (11.7) (92.8)	- (1.3) (0.7)	22.1 (34.1) (18.5) (177.3)
At 31st December, 2010	於二零一零年 十二月三十一日	608.5	204.3	80.0	190.7	29.8	1,113.3
Accumulated depreciation and impairment At 1st January, 2009, as restated Provided for the year Transfer Impairment loss recognised Eliminated on disposals	累計折舊 及減值 於二乘列 车甲度 撥備 轉撥 已確認減值虧損 出售時撇銷	279.4 5.7 - 5.2	23.6 4.2 - -	44.1 23.1 (0.4) - (1.6)	127.4 30.1 0.4 - (4.2)	24.7 1.7 - (0.8)	499.2 64.8 - 5.2 (6.6)
At 31st December, 2009 Exchange and other adjustments Provided for the year Transferred to investment properties Impairment loss reversed Eliminated on disposals Disposal of subsidiaries	於二零二月上十一日 正學學學學 一一日 一一一日 一一一一日 一一一日 一一一日 一一一日 一	290.3 - 5.6 - (5.7) -	27.8 - 4.6 (4.8) - -	65.2 0.4 24.2 - (5.0) (55.0)	153.7 0.1 32.2 - (8.4) (66.0)	25.6 - 1.9 - (0.8) (0.5)	562.6 0.5 68.5 (4.8) (5.7) (14.2) (121.5)
At 31st December, 2010	於二零一零年 十二月三十一日	290.2	27.6	29.8	111.6	26.2	485.4
Carrying amounts At 31st December, 2010	賬面值 於二零一零年 十二月三十一日	318.3	176.7	50.2	79.1	3.6	627.9
At 31st December, 2009, as restated	於二零零九年十二月 三十一日,重列	318.2	187.8	41.5	81.7	3.5	632.7
At 1st January, 2009, as restated	於二零零九年一月一日, 重列	329.1	178.0	45.9	90.0	4.8	647.8

Notes to the Consolidated Financial Statements 134

for the year ended 31st December, 2010

19. PROPERTY, PLANT AND EQUIPMENT (CONT'D)

The carrying amounts of hotel property and leasehold land and buildings shown above comprises:

綜合財務報表附註

截至二零一零年十二月三十一日止年度

19. 物業、廠房及設備(續)

上述酒店物業及租賃土地及樓宇之賬面值 包括:

The Group 本集團					
31/12/2010	31/12/2009				
二零一零年	二零零九年				
十二月三十一日	十二月三十一日				
HK\$ Million	HK\$ Million				

Long-term properties in Hong Kong Properties outside Hong Kong Medium-term Short-term

於香港之長期物業 香港境外之物業 中期 短期

HK\$ Million	HK\$ Million
百萬港元	百萬港元
454.1	485.1
40.5	20.3
0.4	0.6
495.0	506.0

At 31st December, 2010, hotel property with carrying value of HK\$318.3 million (2009: HK\$318.2 million) and leasehold land and buildings with carrying value of HK\$125.4 million (2009: HK\$116.3 million) were pledged as security of the Group's bank and other borrowings.

The Company did not have any property, plant and equipment at 31st December, 2010 and 2009 and 1st January, 2009.

於二零一零年十二月三十一日,本集團就 銀行及其他借貸抵押賬面值為318.3百萬 港元(二零零九年:318.2百萬港元)之酒 店物業及賬面值為125.4百萬港元(二零零 九年:116.3百萬港元)租賃土地及樓宇。

本公司於二零一零年及二零零九年十二月 三十一日以及二零零九年一月一日並無任 何物業、廠房及設備。

20. PREPAID LAND LEASE PAYMENTS

The Group's prepaid land lease payments comprise:

截至二零一零年十二月三十一日止年度

20. 預繳地價

本集團之預繳地價包括:

		31/12/2010 二零一零年 十二月三十一日 HK\$ Million 百萬港元	The Group 本集團 31/12/2009 二零零九年 十二月三十一日 HK\$ Million 百萬港元 (Restated) (重列)	1/1/2009 二零零九年 一月一日 HK\$ Million 百萬港元 (Restated) (重列)
Leasehold land outside Hong Kong Medium-term lease Short-term lease	香港境外之 租賃土地 中期租約 短期租約	10.1 0.3	13.0 0.4	13.4 0.5
		10.4	13.4	13.9
Analysed for reporting purposes as: Non-current assets Current assets	為呈報目的所作之 分析: 非流動資產 流動資產	10.0 0.4	13.0 0.4	13.4 0.5
		10.4	13.4	13.9

21. GOODWILL

21. 商譽

		The Group 本集團	
		2010 二零一零年 HK\$ Million 百萬港元	2009 二零零九年 HK\$ Million 百萬港元
Cost At 1st January Arising on deemed acquisition of partial interests in a subsidiary	成本 於一月一日 因視為收購一間附屬公司 部份權益產生	2,642.6	2,642.4
Released on disposal of subsidiaries (note 15) Released on deemed disposal of partial interests in a subsidiary	於出售附屬公司時撥回 (附註15) 視為出售一間附屬公司 部份權益時撥回	(152.3)	(1.9)
At 31st December	於十二月三十一日	2,490.3	2,642.6

綜合財務報表附註(續)

截至二零一零年十二月三十一日止年度

22. INTANGIBLE ASSETS

22. 無形資產

			er software 衡軟件	Exchange participation						
		Acquired 購入 HK\$ Million 百萬港元	Internally developed 內部開發 HK\$ Million 百萬港元	rights 交易所 參與權 HK\$ Million 百萬港元	Trade mark 商標 HK\$ Million 百萬港元	Sales network 銷售網絡 HK\$ Million 百萬港元	Customer relationship 客戶關係 HK\$ Million 百萬港元	Web-domain 網域 HK\$ Million 百萬港元	Club membership 會所會籍 HK\$ Million 百萬港元	Total 總計 HK\$ Million 百萬港元
The Group Cost	本集團成本									
At 1st January, 2009 Exchange and other adjustments Additions	於二零零九年一月一日 匯兑及其他調整 增加	44.5 0.1 52.6	22.1 - 8.1	2.3	1,063.9 - -	167.7 - -	1,154.0 - -	78.0 - -	6.9 - 1.9	2,539.4 0.1 62.6
At 31st December, 2009	於二零零九年 十二月三十一日	97.2	30.2	2.3	1,063.9	167.7	1,154.0	78.0	8.8	2,602.1
Additions Disposal of subsidiaries	増加 出售附屬公司	14.6	5.0	-	(188.9)	(167.7)	-	-	-	(356.6)
At 31st December, 2010	於二零一零年 十二月三十一日	111.8	35.2	2.3	875.0	-	1,154.0	78.0	8.8	2,265.1
Amortisation and impairment At 1st January, 2009 Amortisation charged for the year	攤銷及減值 於二零零九年一月一日 本年度已扣除之攤銷	22.7 10.1	1.7 1.2	1.0	7.0	37.8 16.7	619.2 173.4	18.4 7.8	1.1	708.9 209.2
Impairment loss recognised	已確認減值虧損	-	-		-	-	17.0	7.0	-	24.0
At 31st December, 2009 Amortisation changed for the year	於二零零九年 十二月三十一日 本年度已扣除之攤銷	32.8 10.3	2.9 1.1	1.0	7.0 -	54.5 15.3	809.6 168.0	33.2 6.7	1.1	942.1 201.4
Impairment loss recognised Released on disposal of subsidiaries	已確認減值虧損 出售附屬公司時撥回		-	-	-	(69.8)	1.0	-	-	1.0 (69.8)
At 31st December, 2010	於二零一零年 十二月三十一日	43.1	4.0	1.0	7.0	-	978.6	39.9	1.1	1,074.7
Carrying amounts At 31st December, 2010	賬面值 於二零一零年 十二月三十一日	68.7	31.2	1.3	868.0	-	175.4	38.1	7.7	1,190.4
At 31st December, 2009	於二零零九年 十二月三十一日	64.4	27.3	1.3	1,056.9	113.2	344.4	44.8	7.7	1,660.0

Club membership 會所會籍 HK\$ Million 百萬港元

The Company Cost

At 31st December, 2009 and 31st December, 2010

本公司 成本

於二零零九年十二月三十一日及 二零一零年十二月三十一日

0.5

綜合財務報表附註(續)

截至二零一零年十二月三十一日止年度

for the year ended 31st December, 2010

22. INTANGIBLE ASSETS (CONT'D)

Other than the club membership, exchange participation rights and the trade mark, which have indefinite useful

lives, the intangible assets are amortised on a straight-line basis over the following periods:

Acquired computer software 3 – 5 years Internally developed computer software 10 years Sales network 10 years

Sales network10 yearsCustomer relationship5.4 yearsWeb domain10 years

22. 無形資產(續)

除會所會籍、交易所參與權及商標無固定 使用年期外,無形資產於下列期間按直線 法攤銷:

購入電腦軟件	3至5年
內部開發電腦軟件	10年
銷售網絡	10年
客戶關係	5.4年
網域	10年

23. IMPAIRMENT TESTING ON GOODWILL AND INTANGIBLE ASSETS WITH INDEFINITE USEFUL LIVES

For impairment testing, goodwill and intangible assets with indefinite useful lives at 31st December, 2010 were allocated to the following cash generating units.

23. 商譽及無固定使用年期的無形資產之減值測試

為進行減值測試,於二零一零年十二月 三十一日之商譽及無固定使用年期的無形 資產乃分配至以下現金產生單位。

	Goodwill 商譽		Trade Mark 商標	
	31/12/2010 二零一零年	31/12/2009 二零零九年 十二月三十一日 HK\$ Million	31/12/2010 二零一零年	31/12/2009 二零零九年
	百萬港元	百萬港元	百萬港元	百萬港元
Consumer finance segment— 私人財務分部-亞洲 United Asia Finance 聯合財務有限公司 Limited ("UAF") (「亞洲聯合財務」) Healthcare segment—AOL Elderly care services segment—護老服務分部- Tuen Mun Elderly Care 屯門護老中心	2,384.0 -	2,384.0 152.3	868.0 -	868.0 188.9
Home CGU 現金產生單位	1.4	1.4	-	-
Investment, broking and finance segment-SHK 投資、經紀及 金融分部-新鴻基	104.9	104.9	_	
	2,490.3	2,642.6	868.0	1,056.9

The recoverable amount of UAF, a cash-generating unit, represents the value in use at 31st December, 2010 based on a business valuation report on the UAF group prepared by an independent qualified professional valuer, Norton Appraisals Limited. It is based on a five-year performance projection and certain key assumptions including an average growth rate of 12.7% from 2011 to 2015, a sustainable growth rate of 4.5% beyond 2015, and a discount rate of 11.0% to determine the value in use. The recoverable amount of UAF was determined to be in excess of its net carrying amount.

現金產生單位亞洲聯合財務的可收回金額 指於二零一零年十二月三十一日之使用 價值,乃根據獨立合資格專業估值師普 敦國際評估有限公司編製亞洲聯合財務集 團業務估值報告所釐定。可收回金額乃根 據五年業績預測以及若干主要假設(包括 二零一一年至二零一五年的平均增長率 12.7%及二零一五年後的可持續增長率為 4.5%,而折現率為11.0%),以釐定使用 價值。亞洲聯合財務的可收回金額經確定 為超過其賬面淨值。

23. IMPAIRMENT TESTING ON GOODWILL AND INTANGIBLE ASSETS WITH INDEFINITE USEFUL LIVES (CONT'D)

Goodwill for the previously healthcare segment other than the elderly care services was disposed of during the year (note 15). The recoverable amount of Tuen Mun Elderly Care Home CGU, a cash-generating unit, was determined based on value in use calculations covering detailed fiveyear cash flow projections followed by extrapolation of expected cash flows at certain key assumptions including an growth rate of 2.0% and a discount rate of 14.0%. The recoverable amount of Tuen Mun Elderly Care Home CGU was determined to be in excess of its net carrying amount.

The recoverable amount of SHK has been determined based on a value-in-use calculation. The calculation uses cash flow projection based on the financial budget approved by SHK management covering a 1-year period at a discount rate of 11.0%. The recoverable amount was determined to be in excess of its net carrying amount.

Management believes that possible changes in any of the above assumptions would not cause the carrying amounts to exceed their recoverable amounts.

24. INVESTMENTS IN SUBSIDIARIES

Deemed capital contribution (note)

Investment, at cost

Less: impairment

綜合財務報表附註(續)

截至二零一零年十二月三十一日止年度

23. 商譽及無固定使用年期的無形資產之 減值測試(續)

有關原先保健分部(護老服務除外)之商譽 已於年內出售(附註15)。現金產生單位屯 門護老中心現金產生單位的可收回金額乃 根據使用價值釐定,當中包括詳盡之五年 現金流預測及根據若干主要假設(包括增 長率2.0%及折現率14.0%) 進行預期現金 流量推斷。屯門護老中心現金產生單位之 可收回金額經確定為超過其賬面值。

新鴻基之可收回金額按使用價值釐定。計 量使用基於新鴻基管理層批准之一年期 財務預算作出之現金流量預測,折現率 11.0%。得出之可收回金額經確定為超過 其賬面淨值。

管理層相信,上述任何假設可能出現的改 變不會使賬面值超出可收回金額。

24. 於附屬公司之投資

投資,按成本

減:減值

視為資本出資(附註)

The Company 本公司 31/12/2010 31/12/2009 二零一零年 二零零九年 十二月三十一日 十二月三十一日 **HK\$** Million HK\$ Million 百萬港元 百萬港元 380.3 268.5 (65.9)

(80.4)299.9

Note: Deemed capital contribution represented the imputed interest on the interest-free loans.

附註: 視為資本出資指免息貸款之推算利息。

202.6

截至二零一零年十二月三十一日止年度

25. 附屬公司欠款

25. AMOUNTS DUE FROM SUBSIDIARIES

The Company 本公司

		31/12/2010 二零一零年 十二月三十一日 HK\$ Million 百萬港元	十二月三十一日
Amounts due from subsidiaries Unsecured and bear interest at Prime-3.75%	附屬公司欠款 無抵押及按最優惠利率減 3.75厘(二零零九年:	247.0	
(2009: 2.75%) per annum Unsecured and at imputed interest of 1.25% (2009: 2.75%) per annum Unsecured and non-interest bearing	2.75厘)之年利率計息 無抵押及按1.25厘 (二零零九年:2.75厘) 之推算年利率計息 無抵押及不計息	9,082.4 672.0	213.5 4,948.1 566.1
Less: Allowance for impairment	減:減值撥備	9,972.3 (287.3)	5,727.7 (544.0)
		9,685.0	5,183.7
Analysed as: Non-current (Note) Current	分析為: 非即期(附註) 即期	9,221.8 463.2	4,862.4 321.3
		9,685.0	5,183.7

Note: The amounts of HK\$9,221.8 million (2009: HK\$4,862.4 million) due from subsidiaries are not repayable within twelve months from the end of the reporting period and the balance is therefore shown as non-current. Other amount of HK\$463.2 million (2009: HK\$321.3 million) is repayable on demand and therefore shown as current assets.

附註:附屬公司欠款9,221.8百萬港元(二零零九年: 4,862.4百萬港元)毋須於報告期末起計十二個 月內償還,因此結餘列作非即期。其他欠款 463.2百萬港元(二零零九年:321.3百萬港元) 須於要求時償還,故列為流動資產。

25. AMOUNTS DUE FROM SUBSIDIARIES (CONT'D)

Other than the bonds and mandatory convertible notes issued by SHK, terms of which are shown in notes 43 and 44, none of the subsidiaries had any debt securities outstanding at the end of the reporting period or at any time during the reporting period. The Company assesses at the end of each reporting period whether there is objective evidence that the amounts due from subsidiaries are impaired. An impairment allowance is recognised when there is objective evidence of impairment as a result of one or more loss events having occurred that has an impact on the estimated future cash flows of subsidiaries that can be reliably estimated.

綜合財務報表附註(續)

截至二零一零年十二月三十一日止年度

25. 附屬公司欠款(續)

除新鴻基發行的債券及強制性可換股票據(其條款載於附註43及44)外,概無附屬公司於報告期末或報告期內任何時間擁有任何未償還之債務證券。本公司於各報告期末時評估有否客觀證據證實附屬公司欠款已減值。本公司會於有客觀證據證實滿值乃由已發生的一項或以上的虧損事會影響附屬公司日後的現金流量時確認減值撥備。

31/12/2010

二零一零年

31/12/2009

二零零九年

		十二月三十一日 HK\$ Million 百萬港元	十二月三十一日 HK\$ Million 百萬港元
Gross amount of impaired amounts due from subsidiaries ess: Allowance for impairment	附屬公司欠款之 已減值總額 減:減值撥備	1,538.7 (287.3)	1,620.1 (544.0)
Net carrying amount of impaired amounts due from subsidiaries	附屬公司欠款之 已減值賬面淨值	1,251.4	1,076.1

Particulars of the Company's principal subsidiaries at 31st December, 2010 are set out in note 56.

有關本公司於二零一零年十二月三十一日 的主要附屬公司詳情載於附註56。

26. INTERESTS IN ASSOCIATES

G

Le

Ν

Listed Unlist

26. 於聯營公司之權益

		3	
		The C 本集	•
		31/12/2010	31/12/2009
			二零零九年
		十二月三十一日	
		HK\$ Million	HK\$ Million
		百萬港元	百萬港元
d securities (note 26 (i))	上市證券(附註26(i))	5,212.6	4,263.8
sted shares (note 26 (ii))	非上市股份(附註26(ii))	62.3	63.1
		5,274.9	4,326.9

Not (i)

截至二零一零年十二月三十一日止年度

26. INTERESTS IN ASSOCIATES (CONT'D)

26. 於聯營公司之權益(續)

		The C 本集	iroup
		31/12/2010 二零一零年 十二月三十一日 HK\$ Million 百萬港元	31/12/2009 二零零九年 十二月三十一日 HK\$ Million 百萬港元
otes: Listed securities Cost of investment Share of post-acquisition reserves Less: Impairment allowance recognised	附註: (i) 上市證券 投資成本 應估收購後儲備 減:減值虧損	2,706.3 2,529.5 (23.2)	2,483.0 1,806.1 (25.3)
		5,212.6	4,263.8
Fair value of listed securities, at quoted price	上市證券公平價值,按報價	4,175.1	3,250.0

Management has reviewed the shortfall between the carrying amount of a listed associate and the fair value of the associate at the end of the reporting period. The management considers that the value in use based on a discounted future cash flow of the associate is higher than the carrying amount and the fair value of the associate. Hence, no impairment is required for the carrying amount of the associate.

管理層已審閱一間上市聯營公司的賬面值與其 於報告期末的公平價值之間的差額。管理層認 為,按照聯營公司之貼現現金流計算的使用價 值較該聯營公司之賬面值及公平價值為高。因 此,毋須對聯營公司之賬面值作出減值。

31/12/2010

The Group 本集團

31/12/2009

		十二月三十一日 HK\$ Million 百萬港元	一令令儿午 十二月三十一日 HK\$ Million 百萬港元
(ii) Unlisted shares Cost of investment Share of post-acquisition reserves	(ii) 非上市股份 投資成本 應佔收購後儲備	43.4 22.1	43.4 23.1
Less: Impairment allowance recognised	減:已確認減值撥備	65.5 (3.2)	66.5 (3.4)
		62.3	63.1

(iii) Goodwill on acquisition of associates

The goodwill after impairment as included in the cost of investment of associates is stated below.

(iii) 收購聯營公司所產生之商譽

計入投資聯營公司之成本內之減值後商譽載列 如下。

		The (本 2010 二零一零年 HK\$ Million 百萬港元	Group 集團 2009 二零零九年 HK\$ Million 百萬港元
Cost At 1st January and 31st December	成本 於一月一日及十二月三十一日	19.4	19.4
Impairment At 1st January and 31st December	減值 於一月一日及十二月三十一日	(17.6)	(17.6)
		1.8	1.8

Notes to the Consolidated Financial Statements (Cont'd)

for the year ended 31st December, 2010

142

綜合財務報表附註(續)

截至二零一零年十二月三十一日止年度

26. INTERESTS IN ASSOCIATES (CONT'D)

26. 於聯營公司之權益(續)

The summarised financial information in respect of the Group's associates is set out below:

本集團聯營公司之財務資料概述如下:

		31/12/2010 二零一零年 十二月三十一日 HK\$ Million 百萬港元	31/12/2009 二零零九年 十二月三十一日 HK\$ Million 百萬港元
Total assets	資產總額	23,137.8	20,489.2
Total liabilities	負債總額	(8,669.2)	(8,548.1)
Net assets	資產淨值	14,468.6	11,941.1
Group's share of net assets of associates	本集團應佔聯營公司資產淨值	5,273.1	4,325.1
		2010 二零一零年 HK\$ Million 百萬港元	2009 二零零九年 HK\$ Million 百萬港元
Revenue	收入	二零一零年 HK\$ Million	二零零九年 HK\$ Million
Revenue Profit for the year	收入本年度溢利	二零一零年 HK\$ Million 百萬港元	二零零九年 HK\$ Million 百萬港元

Particulars of the Group's principal associates at 31st December, 2010 are set out in note 57.

本集團於二零一零年十二月三十一日之主 要聯營公司詳情載於附註57。

27. INTERESTS IN JOINTLY CONTROLLED ENTITIES

27. 於共同控制企業之權益

			Group 集團
		31/12/2010 二零一零年 十二月三十一日 HK\$ Million 百萬港元	十二月三十一日
Unlisted shares Cost of investment Share of post-acquisition reserves	非上市股份 投資成本 應佔收購後儲備	109.5 1,129.7	71.4 989.4
Elimination of unrealised profit	撤銷未變現溢利	1,239.2 (17.6)	1,060.8 (17.6)
Elimination of unrealised profit	撤銷未變現溢利	1,221.6	

截至二零一零年十二月三十一日止年度

27. 於共同控制企業之權益(續)

27. INTERESTS IN JOINTLY CONTROLLED ENTITIES (CONT'D)

accounted for using the equity method is set out below:

The summarised financial information in respect of the Group's interests in the jointly controlled entities which are 販ジ

本集團於共同控制企業權益(以權益法入 賬)之財務資料概述如下:

31/12/2010

31/12/2000

		31/12/2010	31/12/2009
		二零一零年十二月三十一日	二零零九年
		HK\$ Million	T 月 三 T 一 日 HK\$ Million
		百萬港元	百萬港元
		日梅尼儿	- 日内他儿
Non-current assets	非流動資產	1,468.2	1,366.9
Current assets	流動資產	352.4	193.6
Non-current liabilities	非流動負債	(200.9)	(367.7)
Current liabilities	流動負債	(380.5)	(132.0)
Group's share of net assets of jointly	本集團應佔共同控制		
controlled entities	企業資產淨值	1,239.2	1,060.8
		2010	2009
		二零一零年	二零零九年
		二零一零年 HK\$ Million	二零零九年 HK\$ Million
		二零一零年	二零零九年
Revenue	收入	二零一零年 HK\$ Million	二零零九年 HK\$ Million
Revenue Expenses	收入開支	二零一零年 HK\$ Million 百萬港元	二零零九年 HK\$ Million 百萬港元
	開支	二零一零年 HK\$ Million 百萬港元 304.2	二零零九年 HK\$ Million 百萬港元 262.8
Expenses		二零一零年 HK\$ Million 百萬港元 304.2	二零零九年 HK\$ Million 百萬港元 262.8
Expenses Increase in fair value of investment properties	開支 投資物業公平價值 增加	二零一零年 HK\$ Million 百萬港元 304.2 (251.8)	二零零九年 HK\$ Million 百萬港元 262.8 (223.1)
Expenses Increase in fair value of	開支投資物業公平價值	二零一零年 HK\$ Million 百萬港元 304.2 (251.8)	二零零九年 HK\$ Million 百萬港元 262.8 (223.1)
Expenses Increase in fair value of investment properties Taxation	開支 投資物業公平價值 增加 税項	二零一零年 HK\$ Million 百萬港元 304.2 (251.8)	二零零九年 HK\$ Million 百萬港元 262.8 (223.1)
Expenses Increase in fair value of investment properties	開支 投資物業公平價值 增加	二零一零年 HK\$ Million 百萬港元 304.2 (251.8)	二零零九年 HK\$ Million 百萬港元 262.8 (223.1)

Particulars of the Group's jointly controlled entities at 31st December, 2010 are set out in note 58.

本集團於二零一零年十二月三十一日之共 同控制企業詳情載於附註58。

Notes to the Consolidated Financial Statements (Cont'd)

for the year ended 31st December, 2010

Lis

Ur

144

28. AVAILABLE-FOR-SALE FINANCIAL ASSETS

綜合財務報表附註(續)

截至二零一零年十二月三十一日止年度

28. 可供出售金融資產

The Group					
本集團					
31/12/2010					

二零零九年

二零一零年

		十二月三十一日 HK\$ Million 百萬港元	十二月三十一日 HK\$ Million 百萬港元
sted equity investments issued by corporate entities, at quoted price	由企業實體發行之 上市股本投資,按報價		
Listed in Hong Kong	香港上市	0.9	1.4
Listed outside Hong Kong	香港以外地區上市	45.8	45.8
nlisted equity investments issued by corporate entities	由企業實體發行之 非上市股本投資	46.7	47.2
Hong Kong shares, at cost less impairment	按成本扣除減值之香港股份	0.4	0.4
Overseas shares, at cost less impairment	按成本扣除減值之海外股份	174.2	172.0
Overseas shares, at fair value	按公平價值之海外股份	70.8	66.6
		292.1	286.2

Available-for-sale financial assets are intended to be held for a continuing strategic or long-term purpose.

As there are no sufficient market comparables as input to measure the fair value reliably, some of the unlisted equity investments are measured at cost less impairment.

Further details on fair values and financial risk management of available-for-sale financial assets are disclosed in note 47.

可供出售金融資產擬就持續策略或長期目 標持有。

由於並無足夠市場可比較資料作為可靠計量公平價值的輸入數據,某些非上市股本 投資按成本扣除減值計量。

可供出售金融資產公平價值及金融風險管理之進一步詳情載於附註47。

截至二零一零年十二月三十一日止年度

29. LOANS AND ADVANCES TO CONSUMER FINANCE CUSTOMERS

29. 私人財務客戶貸款及墊款

		31/12/2010 二零一零年 十二月三十一日 HK\$ Million 百萬港元	The Group 本集團 31/12/2009 二零零九年 十二月三十一日 HK\$ Million 百萬港元 (Restated) (重列)	1/1/2009 二零零九年 一月一日 HK\$ Million 百萬港元 (Restated) (重列)
Loans and advances to consumer finance customers Less: Allowance for impairment Individually assessed Collectively assessed	私人財務客戶貸款及 墊款 減:減值撥備 個別評估 集體評估	5,923.2 (0.3) (458.4)	4,961.9 (0.6) (566.9)	4,811.2 (0.9) (405.8)
		5,464.5	4,394.4	4,404.5
Analysed for reporting purposes as: Non-current assets Current assets	就呈報目的所作之 分析: 非流動資產 流動資產	2,291.9 3,172.6	1,870.2 2,524.2	1,743.5 2,661.0
		5,464.5	4,394.4	4,404.5

Movements of allowance for impairment during the year were as follows:

本年度減值撥備變動如下:

The Group 本集團

		2010		2009	
		二零一	零年	二零零九年	
		Individually	Collectively	Individually	Collectively
		assessed	assessed	assessed	assessed
		個別評估	集體評估	個別評估	集體評估
		HK\$ Million	HK\$ Million	HK\$ Million	HK\$ Million
		百萬港元	百萬港元	百萬港元	百萬港元
At 1st January	於一月一日	(0.6)	(566.9)	(0.9)	(405.8)
Exchange adjustments	匯兑調整	_	(0.7)	-	(0.1)
Amounts written off	已撇銷款項	_	274.6	-	344.5
Amounts credited (charged) to consolidated income	於綜合收益賬 計入(扣除)				
statement	之款項	0.3	(165.4)	0.3	(505.5)
At 31st December	於十二月三十一日	(0.3)	(458.4)	(0.6)	(566.9)

Certain loans and advances are secured by properties. All the loans and advances bear interest at market interest rates.

若干貸款及墊款以物業抵押。所有貸款及 墊款均按市場利率計息。

綜合財務報表附註(續)

截至二零一零年十二月三十一日止年度

29. LOANS AND ADVANCES TO CONSUMER FINANCE CUSTOMERS (CONT'D)

The loans and advances to consumer finance customers have been reviewed by the Consumer Finance division to assess impairment allowances which are based on the evaluation of collectibility, aging analysis of accounts and on management's judgement, including the current creditworthiness and the past collection statistics of individually significant accounts or a portfolio of accounts on a collective basis.

29. 私人財務客戶貸款及墊款(續)

私人財務客戶貸款及墊款由私人財務部審 核,按可收回性評估、賬齡分析及管理層 判斷(包括個別大額賬戶或集體賬戶組合 之現時信譽及過往收款數據)以估計減值 撥備。

31/12/2010

The Group 本集團

31/12/2009

		一零一零年 十二月三十一日 HK\$ Million 百萬港元	HK\$ Million
Gross amount of impaired loans under individual assessment Less: Loans impairment allowance under	個別評估之已減值 貸款總額 減:個別評估	2.0	2.7
individual assessment	之貸款減值	(0.3)	(0.6)
Net carrying amount of impaired loans under individual assessment	個別評估之已減值貸款 賬面淨值	1.7	2.1

The following is an aged analysis for the loans and advances to consumer finance customers that were past due at the end of the reporting period but not impaired:

以下為於報告期末已到期但未減值之私人 財務客戶貸款及墊款之賬齡分析:

Less than 31 days past due	到期少於31日
31 to 60 days	31至60日
61 to 90 days	61至90日
Over 90 days	90日以上

	IC
31/12/2010	31/12/2009
二零一零年	二零零九年
十二月三十一日	十二月三十一日
HK\$ Million	HK\$ Million
百萬港元	百萬港元
261.5	298.4
39.0	36.5
19.6	32.0
81.0	115.0
401.1	481.9

The Group 本集團

The amount and type of collateral required depend on an assessment of the credit risk of the customer or counterparty. Guidelines are implemented regarding the acceptability of types of collateral and valuation parameters.

所需擔保款項及類別視乎客戶或交易對手 之信貸風險評估情況而定。已就接納抵押 的類別及估值參數實施指引。

截至二零一零年十二月三十一日止年度

29. LOANS AND ADVANCES TO CONSUMER FINANCE CUSTOMERS (CONT'D)

The main types of collateral obtained are as follows:

- for personal lending, mortgages over residential properties; and
- for commercial lending, corporate guarantees, charges over real estate properties, pledge of shares or debentures over the borrower's assets.

Management requests additional collateral where appropriate in accordance with the underlying agreement, and monitors the market value of collateral obtained during its review of the adequacy of the allowance for impairment losses.

It is the Group's policy to dispose of repossessed properties in an orderly fashion. The proceeds are used to reduce or repay the outstanding claim. In general, the Group does not occupy repossessed properties for business use.

30. DEFERRED TAX

The following is the major deferred tax assets and liabilities of the Group recognised and movements thereon during the current and prior years:

29. 私人財務客戶貸款及墊款(續)

所獲抵押的主要類別如下:

- 對於個人貸款,以住宅物業按揭;及
- 對於商業借貸,以企業擔保、房地產物業抵押、股份抵押或借款人資產債券抵押。

管理層會於適當時要求根據相關協議作出 額外抵押,並於檢討減值虧損撥備是否足 夠時監察所獲抵押品的市值。

本集團政策為按序出售所收回的物業。所 得款項用於調減或償還尚未了結的索償。 一般而言,本集團不會佔用收回物業作業 務用途。

30. 遞延税項

本集團於本年度及過往年度中確認的主要 遞延稅項資產及負債以及相關變動如下:

Undistributed

		Accelerated tax depreciation 加速税務折舊 HK\$ Million 百萬港元	Revaluation of properties and other assets 物業及其他 資產重估 HK\$ Million 百萬港元	Provision and impairment 撥備及減值 HK\$ Million 百萬港元	Unrealised profit 未變現溢利 HK\$ Million 百萬港元	Undistributed earnings and others 未分配溢利 及其他 HK\$ Million 百萬港元	Tax losses 税項虧損 HK\$ Million 百萬港元	Total 總計 HK\$ Million 百萬港元
The Group	本集團							
At 1st January, 2009 Recognised in consolidated	於二零零九年一月一日 於綜合收益賬確認	213.1	386.5	(75.0)	1.4	7.9	(154.6)	379.3
income statement (note 14)	(附註14)	20.2	74.4	(29.0)	2.9	0.4	41.3	110.2
Credited to other comprehensive			(0.2)					(0.2)
income	收益		(0.2)		-			(0.2)
At 31st December,	於二零零九年							
2009	十二月三十一日	233.3	460.7	(104.0)	4.3	8.3	(113.3)	489.3
Exchange adjustments	滙兑調整	0.1	0.2	(0.4)	0.3	-	(0.1)	0.1
Recognised in consolidated income statement (note 14)	於綜合收益賬確認 (附註14)	6.0	72.4	4.4	1.9	(1.5)	(30.5)	52.7
Changed to other comprehensive		0.0	/ 2.4	4.4	1.9	(1.3)	(30.3)	32./
income	收益	-	22.2	-	-	-	-	22.2
Released on disposal of	於出售附屬公司時							
subsidiaries	撥回	(0.2)	(47.3)					(47.5)
At 31st December,	於二零一零年							
2010	十二月三十一日	239.2	508.2	(100.0)	6.5	6.8	(143.9)	516.8

valuation of

30. DEFERRED TAX (CONT'D)

For the purpose of presentation in the consolidated statement of financial position, certain deferred tax assets and liabilities have been offset. The following is the analysis of the deferred tax balances of the Group for financial reporting purposes:

Deferred tax liabilities
Deferred tax assets

遞延税項負債 遞延税項資產

At 31st December, 2010, the Group had unrecognised deductible temporary differences of HK\$365.6 million (2009: HK\$581.1 million) and estimated unused tax losses of HK\$2,249.9 million (2009: HK\$2,392.5 million) available for offset against future assessable profits. A deferred tax asset has been recognised in respect of HK\$872.4 million (2009: HK\$686.6 million) of such losses. No deferred tax asset has been recognised in respect of the remaining HK\$1,377.5 million (2009: HK\$1,705.9 million) of losses due to the unpredictability of future assessable profit streams. The unrecognised tax losses included a sum of HK\$3.2 million (2009: HK\$2.7 million) that will expire from 2012 to 2015.

The Group also had unrecognised taxable temporary differences arising from investment in PRC subsidiaries of HK\$111.5 million at the end of the reporting period (2009: HK\$35.0 million). The taxable temporary differences have not been recognised as the Group is able to control the timing of the reversal of the temporary differences and it is probable that the temporary differences will not reverse in the foreseeable future.

There were no other significant temporary differences that are not recognised arising during the year or at the end of the reporting period.

At 31st December, 2010 the Company had estimated unused tax losses of HK\$3.4 million (2009: HK\$2.8 million) available for offset against future assessable profits. No deferred tax asset has been recognised in respect of such losses due to the unpredictability of future assessable profit streams. Tax losses may be carried forward indefinitely.

綜合財務報表附註(續)

截至二零一零年十二月三十一日止年度

30. 遞延税項(續)

呈列綜合財務狀況表時,若干遞延税項資 產及負債已抵銷。有關本集團財務報告的 遞延税項結餘分析如下:

The Group 本集團

49	長
31/12/2010	31/12/2009
二零一零年	二零零九年
十二月三十一日	十二月三十一日
HK\$ Million	HK\$ Million
百萬港元	百萬港元
610.9	589.8
(94.1)	(100.5)
516.8	489.3

於二零一零年十二月三十一日,本集團之未確認可扣稅臨時差額為365.6百萬港元(二零零九年:581.1百萬港元)及可抵銷未來應課稅溢利之估計未動用稅項虧損2,249.9百萬港元(二零零九年:2,392.5百萬港元)。其中就872.4百萬港元(二零零九年:686.6百萬港元)之上述虧損確認遞延稅項資產。因未能確定未來應課稅溢利流,故並無確認餘下1,377.5百萬港元(二零零九年:1,705.9百萬港元)虧損之遞延稅項資產。未確認稅項虧損包括將於二零一二年至二零一五年到期之款項3.2百萬港元(二零零九年:2.7百萬港元)。

於報告期末,本集團有來自於中國附屬公司之投資所產生之未確認應課稅臨時差額111.5百萬港元(二零零九年:35.0百萬港元)。由於本集團可控制撥回臨時差額之時間,而臨時差額可能將不會在可見將來撥回,因此並無確認應課稅臨時差額。

年內或於報告期末,並無其他未確認之重 大臨時差額。

於二零一零年十二月三十一日,本公司可抵銷未來應課税溢利之估計未動用税項虧損3.4百萬港元(二零零九年:2.8百萬港元)。因未能確定未來應課税溢利流,故並無確認有關虧損之遞延税項資產。稅項虧損可無限期結轉。

截至二零一零年十二月三十一日止年度

31. PROPERTIES HELD FOR SALE AND OTHER INVENTORIES

31. 待出售物業及其他存貨

ı	he	Gi	Όι	ap
	本	集	靊	

31/12/2010 31/12/2009 二零一零年 二零零九年 十二月三十一日 十二月三十一日 **HK\$** Million HK\$ Million 百萬港元 百萬港元 277.2 222.6 135.5 135.2 16.5 0.1 0.2 412.8 374.5

Properties in Hong Kong, at net realisable value Freehold property outside Hong Kong, at cost Medicine, dispensary supplies and other consumables Other inventories 於香港之物業, 按可變現淨值 香港境外之永久業權物業, 按成本 藥物、醫療用品及 其他耗用品 其他存貨

Certain of the Group's properties previously held for sale with a net realisable value of HK\$16.1 million (2009: HK\$62.3 million) were rented out under operating leases during the year and were therefore reclassified as investment properties.

The freehold property outside Hong Kong represents a property in the United States of America. The Group has the intention to sell this asset. The freehold property is included in the Group's sale of properties and property based investments for segment reporting purposes (note 7).

At 31st December, 2010, the carrying value of property pledged as security of the Group's bank and other borrowings amounted to HK\$412.7 million (2009: HK\$357.8 million).

本集團之前所持有可變現淨值為16.1百萬港元(二零零九年:62.3百萬港元)之若干待出售物業已於年內按經營租約租出,並因此已重列為投資物業。

香港境外之永久業權物業指一項位於美利 堅合眾國之物業。本集團擬將此資產變 現。永久業權物業就分部呈報目的計入 本集團之出售物業及與物業有關之投資內 (附註7)。

於二零一零年十二月三十一日,賬面值 412.7百萬港元(二零零九年:357.8百萬 港元)之物業已抵押,作為本集團銀行及 其他借貸之抵押品。

綜合財務報表附註(續)

for the year ended 31st December, 2010 截至二零一零年十二月三十一日止年度

32. FINANCIAL ASSETS AT FAIR VALUE THROUGH PROFIT OR LOSS

32. 透過損益賬按公平價值處理之金融資產

		The Group 本集團		
		31/12/2010 二零一零年 十二月三十一日 HK\$ Million 百萬港元	31/12/2009 二零零九年	
Held-for-trading investments, at fair value Equity securities listed in Hong Kong, at quoted price	持作交易投資,按公平價值 香港上市股本證券, 按報價			
issued by corporate entities issued by banks issued by public utility entities Equity securities listed outside Hong Kong,	由企業實體發行 由銀行發行 由公營機構發行 香港以外地區上市股本證券,	157.8 176.9 0.2	216.6 181.1 1.1	
at quoted price issued by corporate entities issued by banks	按報價 由企業實體發行 由銀行發行	88.0	123.6 23.7	
Warrants, futures and options listed in Hong Kong, at quoted price Futures listed outside Hong Kong, at quoted price	香港上市之認股權證、 期貨及期權,按報價 香港以外地區上市之期貨, 按報價	6.0	5.1	
Unlisted Hong Kong options Unlisted overseas warrants and options Listed bonds	非上市香港期權 非上市海外認股權證及期貨 上市債券	3.2 0.9 44.3	4.2 52.4	
Unlisted bonds, at quoted price Unquoted unlisted bonds Others	非上市債券,按報價 無報價非上市債券 其他	7.4 77.2 20.2	6.6 20.6 1.0	
Equity securities in unlisted investment	非上市投資基金中之	582.1	636.2	
funds, at fair value Issued by corporate entities outside Hong Kong	股本證券,按公平價值 香港以外地區企業實體發行	138.6	104.8	
		720.7	741.0	

Further details of the financial assets at fair value through profit or loss are disclosed in note 47.

透過損益賬按公平價值處理之金融資產之 進一步詳情載於附註47。

截至二零一零年十二月三十一日止年度

33. TRADE AND OTHER RECEIVABLES

33. 貿易及其他應收款項

		31/12/2010 二零一零年 十二月三十一日 HK\$ Million 百萬港元	The Group 本集團 31/12/2009 二零零九年 十二月三十一日 HK\$ Million 百萬港元 (Restated) (重列)	1/1/2009 二零零九年 一月一日 HK\$ Million 百萬港元 (Restated) (重列)
Trade receivables – accounts receivable from exchanges, brokers and clients Secured term loans Unsecured term loans Margin loans Consideration receivable for the disposal of held for trading	應收貿易賬款一來自交易所、經紀及客戶之應與假款有抵押有期貸款無抵押有期貸款。	1,165.2 648.6 - 4,436.5	1,422.5 545.5 - 3,343.6	1,044.9 738.1 20.0 2,246.5
investments secured by listed shares repayable by instalment Other receivables and deposits Less: non-current portion of other receivables	投資之應收代價 (須分期償還) 其他應收款項及按金 減:其他應收款項之 非即期部份	123.7 332.0 (3.1)	241.2 206.5	117.5 269.5 (0.2)
Prepayments	預付款項	6,702.9 34.4	5,759.3 41.0	4,436.3 114.5
		6,737.3	5,800.3	4,550.8

The carrying amount of the trade and other receivables is after netting off the following impairment allowances:

貿易及其他應收款項扣除下列減值撥備後 之賬面值:

		Trade receivables 應收 貿易賬款 HK\$ Million 百萬港元	Secured term loans 有抵押 有期貸款 HK\$ Million 百萬港元	Margin loans 證券放款 HK\$ Million 百萬港元	Other receivables 其他 應收款項 HK\$ Million 百萬港元	Total 總計 HK\$ Million 百萬港元
At 1st January, 2009 Transfer from loans and	於二零零九年一月一日 轉撥自貸款及	(26.5)	(64.5)	(120.4)	-	(211.4)
receivables	應收款項				(25.7)	(25.7)
Amounts written off Amounts credited to consolidated	已撇銷款項 計入綜合收益賬之	4.1	7.9	20.7	-	32.7
income statement	款項	0.4		11.9	23.0	35.3
At 31st December, 2009	於二零零九年 十二月三十一日	(22.0)	(56.6)	(87.8)	(2.7)	(169.1)
Exchange adjustments Amounts written off	匯兑調整 已撤銷款項	2.0	- -	- -	1.1	1.1 2.0
Amounts credited (charged) to consolidated income statement Release on disposal of	於綜合收益賬計入 (扣除)之款項 出售附屬公司時	(1.3)	-	-	0.3	(1.0)
subsidiaries	接回	3.6		_		3.6
At 31st December, 2010	於二零一零年 十二月三十一日	(17.7)	(56.6)	(87.8)	(1.3)	(163.4)
2010	十一月二十一日	(1/./)	(56.6)	(8/.8)	(1.3)	(163.4

33. TRADE AND OTHER RECEIVABLES (CONT'D)

Impairments loss on trade receivables, margin loans, term loans and other receivables is recognised in the consolidated income statement after proper review by the relevant credit control department or credit and executive committees of the Group, based on the latest status of trade receivables, margin loans, term loans and other receivables, and the latest announced or available information about the underlying collateral held.

綜合財務報表附註(續)

截至二零一零年十二月三十一日止年度

33. 貿易及其他應收款項(續)

經本集團有關信貸監控部門或信貸委員會 及執行委員會適當地審視應收貿易賬款、 證券放款、有期貸款及其他應收款項的情 況後(根據應收貿易賬款、證券放款、有 期貸款及其他應收款項的最新情況及最新 公布或得到的有關抵押品的資料),如有 任何減值虧損,便於綜合收益賬中確認。

				The Gro
				本集團
	31/12/	2010		
_			_	

31/12/2009 二零零九年十二月三十一日 二零一零年十二月三十一日 Gross Net carrying Gross Net carrying amount of Individually amount of amount of Individually amount of impaired assessed impaired impaired assessed impaired advances allowances advances advances allowances advances 已減值墊款 個別評估 已減值墊款 已減值墊款 個別評估 已減值墊款 總額 撥備 賬面淨值 總額 撥備 賬面淨值 **HK\$ Million HK\$** Million **HK\$** Million HK\$ Million HK\$ Million HK\$ Million 百萬港元 百萬港元 百萬港元 百萬港元 百萬港元 百萬港元 18.7 (17.7)24.0 (22.0)2.0 1.0 58.1 (56.6)1.5 58.1 (56.6)1.5 184.5 (87.8)96.7 151.7 (87.8)63.9 (1.3)12.8 (2.7)10.1 1.3 262.6 99.2 246.6 (169.1)(163.4)77.5

The following is an aged analysis of the trade and other receivables that were past due at the end of the reporting

其他應收款項

- 證券放款

- 應收貿易賬款

-其他應收款項

-有抵押有期貸款

Impaired trade and other receivables 個別評估之已減值貿易及

under individual assessment

- Trade receivables

- Secured term loans

- Other receivables

- Margin loans

以下為於報告期末已逾期但並無減值之貿 易及其他應收款項之賬齡分析:

period but not impaired:

少於31日
31至60日
61至90日
90目以上

本集團 31/12/2010 31/12/2009 二零零九年 二零一零年 十二月三十一日 十二月三十一日 **HK\$ Million** HK\$ Million 百萬港元 百萬港元 181.4 214.7 8.2 13.7 111.5 9.9 43.6 235.2

344.7

The Group

473.5

綜合財務報表附註(續)

for the year ended 31st December, 2010

date:

截至二零一零年十二月三十一日止年度

33. TRADE AND OTHER RECEIVABLES (CONT'D)

The following is an aged analysis of the trade and other receivables based on date of the invoice at the reporting

33. 貿易及其他應收款項(續)

以下為於報告日之貿易及其他應收款項根 據發票日期作出之賬齡分析:

The Group 本集團

31/12/2010 二零一零年 十二月三十一日 HK\$ Million 百萬港元	三 二零零九年 日 十二月三十一日 n HK\$ Million 百萬港元
	(Restated) (重列)
1,128.4	1,359.9
17.	35.2
5.8	B 19.7
158.	332.6
1,310.0	1,747.4
5,590.	4,222.0
(163.4	(169.1)
6,737.3	3 5,800.3
0,7 37	3,000.3

Less than 31 days	少於31日
31 to 60 days	31至60日
61 to 90 days	61至90日
Over 90 days	90日以上
Margin loans and other receivables Allowance for impairment	證券放款及其他應收款項減值撥備

Listed securities, unlisted securities and properties of clients are held as collateral against secured margin loans and term loans. The fair value of the listed securities at 31st December, 2010 held as collateral was HK\$19,601.5 million (2009: HK\$12,533.5 million).

Further details on financial risk management of trade and other receivables are disclosed in note 47.

客戶之上市證券、非上市證券與物業作為 有抵押證券放款及有期貸款之抵押品。上 述作為抵押品之上市證券於二零一零年 十二月三十一日之公平價值為19,601.5百 萬港元(二零零九年:12,533.5百萬港元)。

貿易及其他應收款項之金融風險管理進一 步詳情載於附註47。

34. AMOUNTS DUE FROM ASSOCIATES

34. 聯營公司欠款

The Group				
本負	[團			
31/12/2010	31/12/2009			
二零一零年	二零零九年			
十二月三十一日	十二月三十一日			
HK\$ Million	HK\$ Million			
百萬港元	百萬港元			
123.3	131.8			
(8.7)	(8.4)			
114.6	123.4			
(58.5)	(67.3)			
56.1	56.1			

The Group

墊款

Less: Allowance for impairment 減:減值撥備

Less: Current portion 減:即期部份

Advances

154

34. AMOUNTS DUE FROM ASSOCIATES (CONT'D)

The impairment is recognised when there is objective evidence of impairment (such as unsustainable operating loss) after the Group's evaluation of the collectibility of amounts due from associates. Movements of the impairment during the year are as follows:

綜合財務報表附註(續)

截至二零一零年十二月三十一日止年度

34. 聯營公司欠款(續)

本集團僅會在評估聯營公司欠款之可收回 度並發現有客觀證據(例如持續經營虧損) 顯示有減值時方會確認減值。年內減值變 動如下:

> The Group 本集團

		2010	2009
		二零一零年	二零零九年
		HK\$ Million	HK\$ Million
		百萬港元	百萬港元
At 1st January	於一月一日	(8.4)	(8.4)
Amounts charged	已撥備金額	(0.3)	_
At 31st December	於十二月三十一日	(8.7)	(8.4)
		The C	Group
		本组	· 集團
		31/12/2010	31/12/2009
		二零一零年	二零零九年
		十二月三十一日	十二月三十一日
		HK\$ Million	HK\$ Million
		百萬港元	百萬港元
Gross amount of impaired amounts	聯營公司欠款已減值		

總額

減:減值撥備

賬面淨值

聯營公司欠款已減值

Further details of amounts due from associates are disclosed in note 47.

聯營公司欠款之進一步詳情載於附註47。

64.8

(8.7)

56.1

64.8

(8.4)

56.4

due from associates

due from associates

Less: Allowance for impairment

Net carrying amount of impaired amounts

截至二零一零年十二月三十一日止年度

35. CASH, DEPOSITS AND CASH EQUIVALENTS

35. 現金、存款及現金等價物

		The C	Group	The Company		
		本負	美 團	本公司		
		31/12/2010	31/12/2009	31/12/2010	31/12/2009	
		二零一零年	二零零九年	二零一零年	二零零九年	
		十二月三十一日	十二月三十一日	十二月三十一日	十二月三十一日	
		HK\$ Million	HK\$ Million	HK\$ Million	HK\$ Million	
		百萬港元	百萬港元	百萬港元	百萬港元	
Bank balances and cash	銀行結餘及現金	2,197.3	1,431.5	6.5	3.6	
Fixed deposits with banks matured within 3 months	於三個月內到期之 銀行定期存款	1,767.5	247.5	_	_	
Treasury bills	國庫券	7.8	7.8	_	-	
		3,972.6	1,686.8	6.5	3.6	
Fixed deposits with banks matured between	於四至十二個月 內到期之					
4 to 12 months	銀行定期存款	282.4	_	_	_	
	-,,,,,,,,,,,,,,,,,,,,,,,,,,,,,,,,,,,,,,					
		4,255.0	1,686.8	6.5	3.6	

The Group maintains trust and segregated accounts with licensed banks to hold clients' deposits arising from normal business transactions. At 31st December, 2010, trust and segregated accounts not dealt with in these financial statements totalled HK\$5,398.4 million (2009: HK\$5,965.8 million).

Further details on financial risk management of cash, deposits and cash equivalents are disclosed in note 47.

本集團於持牌銀行開設信託及獨立賬戶, 以持有於日常業務交易所產生之客戶存款。於二零一零年十二月三十一日,信託 及獨立賬戶並未包括於本財務報表下之金額合計為5,398.4百萬港元(二零零九年: 5,965.8百萬港元)。

現金、存款及現金等價物之金融風險管理 進一步詳情載於附註47。

36. TRADE AND OTHER PAYABLES

36. 貿易及其他應付款項

The Group				
本集團				
31/12/2010	31/12/2009			
二零一零年	二零零九年			
十二月三十一日	十二月三十一日			
HK\$ Million	HK\$ Millior			
百萬港元	百萬港元			
1,333.9	1,540.8			
127.0	242.4			
1,460.9	1,783.2			

The Group

Trade and other payables Accruals

貿易及其他應付款項 應計費用

36. TRADE AND OTHER PAYABLES (CONT'D)

The following is an aged analysis of the trade and other payables:

少於31日

31至60日

61至90日

90日以上

應計費用及於要求時償還的

其他應付款項

綜合財務報表附註(續)

截至二零一零年十二月三十一日止年度

36. 貿易及其他應付款項(續)

以下為貿易及其他應付款項內之賬齡分 析:

The Group				
本鎮	美 團			
31/12/2010	31/12/2009			
二零一零年	二零零九年			
十二月三十一日	十二月三十一日			
HK\$ Million	HK\$ Million			
百萬港元	百萬港元			
1,165.7	1,301.7			
14.9	14.0			
7.6	10.7			
22.0	46.6			
1,210.2	1,373.0			
250.7	410.2			

1,460.9

1,783.2

37. SHARE CAPITAL

Less than 31 days

31 to 60 days

61 to 90 days

Over 90 days

Accruals and

other payables on demand

37. 股本

		Number of shares 股份數目	Value 價值 HK\$ Million 百萬港元
Authorised: Ordinary shares of HK\$0.20 each at 1st January, 2009, 31st December, 2009 and	法定: 於二零零九年一月一日、 二零零九年十二月三十一日 及二零一零年十二月三十一日		
31st December, 2010	每股面值0.20港元之普通股	30,000,000,000	6,000.0
Issued and fully paid: Ordinary shares of HK\$0.20 each at 1st January, 2009 Exercise of warrant subscription rights	已發行及繳足: 於二零零九年一月一日 每股面值0.20港元之普通股 行使認股權證認股權	5,651,435,520 437,396,910	1,130.3 87.5
Ordinary shares of HK\$0.20 each at 31st December, 2009 Shares issued upon exercise of a share entitlement note ranks pari passu in all respects with	於二零零九年十二月三十一日 每股面值0.20港元之普通股 行使股份權益票據時發行之 股份,在所有方面與其他 已發行股份相同	6,088,832,430	1,217.8
other shares in issue (Note 48(a))	(附註48(a))	864,284,155	172.8
Ordinary shares of HK\$0.20 each at 31st December, 2010	於二零一零年十二月三十一日 每股面值0.20港元之普通股	6,953,116,585	1,390.6

截至二零一零年十二月三十一日止年度

38. ANALYSIS OF OTHER COMPREHENSIVE INCOME

38. 其他全面收益分析

		Property revaluation reserve 物業重估儲備 HK\$ Million 百萬港元	Investment revaluation reserve 投資重估儲備 HK\$ Million 百萬港元	Translation reserve 匯兑儲備 HK\$ Million 百萬港元	Capital reserve 資本儲備 HK\$ Million 百萬港元	Accumulated profits 累計溢利 HK\$ Million 百萬港元	Employee share-based compensation reserve 以股份支付之 僱員酬金儲備 HK\$ Million 百萬港元	Share of net assets of subsidiaries 應佔附屬 公司淨資產 HK\$ Million 百萬港元	Total 總計 HK\$ Million 百萬港元
The Group For the year ended 31st December, 2010 Available-for-sale	本集團 截至二零一零年 十二月三十一日 止年度 可供出售金融								
financial assets Exchange differences arising	資產 折算海外業務賬項	-	6.4	-	-	-	-	3.7	10.1
on translation of foreign operations Reclassification adjustment to profit or loss on disposal/	而產生之 匯兑差額 於附屬公司出售/ 清盤時重新分類	-	-	47.0	-	-	-	29.2	76.2
liquidation of subsidiaries Revaluation gain on properties transferred from property,	調整至損益賬 於物業由物業、廠房 及設備轉撥至	-	(58.0)	(4.2)	-	-	-	24.2	(38.0)
plant and equipment to investment properties Deferred tax arising from revaluation gain on properties transferred from property, plant and	投資物業時之 重估收益 於物業人 廠房及設備轉轉 至投資物業時之 重估收益	86.3	-	-	-	-	-	51.2	137.5
equipment to investment properties	產生之遞延 税項	(14.0)	_	_	-	-	_	(8.2)	(22.2)
Share of other comprehensive income of associates Share of other comprehensive	應佔聯營公司 其他全面收益 應佔共同控制	-	(8.1)	143.7	0.3	8.6	(0.8)	(0.8)	142.9
income of jointly controlled entities	企業其他全面 收益	_	-	3.7	_	-	_	_	3.7
		72.3	(59.7)	190.2	0.3	8.6	(0.8)	99.3	310.2
For the year ended 31st December, 2009 Available-for-sale financial	截至二零零九年 十二月三十一日止 年度 可供出售金融								
assets Deferred tax relating to available-for-sale financial	資產 與可供出售金融資產 有關之遞延	-	26.7	-	-	-	-	15.8	42.5
assets Exchange differences arising on translation of foreign	税項 税項 折算海外業務賬項 而產生之	-	0.1	-	-	-	-	0.1	0.2
operations Share of other comprehensive	匯兑差額 應佔聯營公司	-	-	2.6	-	-	-	0.4	3.0
income of associates Share of other comprehensive income of jointly controlled	其他全面收益 應佔共同控制 企業其他全面	-	17.5	12.3	0.1	10.3	-	2.1	42.3
entities	收益		0.1	1.9	-	-	-	-	2.0
		-	44.4	16.8	0.1	10.3	_	18.4	90.0

Share premium

Translation reserve

Accumulated profits Dividend reserve

Capital reserve

Property revaluation reserve

Capital redemption reserve

Investment revaluation reserve

39. SHARE PREMIUM AND RESERVES

綜合財務報表附註(續)

截至二零一零年十二月三十一日止年度

39. 股份溢價及儲備

Capital

The	Group
本	集團

45	天団
31/12/2010	31/12/2009
二零一零年	二零零九年
十二月三十一日	十二月三十一日
HK\$ Million	HK\$ Million
百萬港元	百萬港元
2,353.0	1,091.2
129.2	56.9
327.5	387.2
72.2	72.2
328.0	137.8
(11.3)	(11.6)
12,561.7	9,598.5
208.6	91.3
15,968.9	11,423.5

		Share premium 股份溢價 HK\$ Million 百萬港元	redemption reserve 資本贖回 儲備 HK\$ Million 百萬港元	Accumulated profits 累計溢利 HK\$ Million 百萬港元	Dividend Reserve 股息儲備 HK\$ Million 百萬港元	Total 總計 HK\$ Million 百萬港元
The Company At 1st January, 2009	本公司 於二零零九年 一月一日	741.3	72.2	2,428.1	-	3,241.6
Exercise of warrants	行使認股權證	349.9	-	-	-	349.9
Proposed final dividend	擬派末期股息	-	-	(91.3)	91.3	-
Profit attributable to owners of the Company	本公司股東應佔 溢利			586.4	-	586.4
At 31st December, 2009	於二零零九年 十二月三十一日	1,091.2	72.2	2,923.2	91.3	4,177.9
Issue of shares	發行股份	1,261.8	-	-	-	1,261.8
Dividend paid	已付股息	-	-	-	(91.3)	(91.3)
Proposed final dividend	擬派末期股息	-	-	(208.6)	208.6	-
Profit attributable to owners of the Company	本公司股東應佔 溢利			2,888.7		2,888.7
At 31st December, 2010	於二零一零年 十二月三十一日	2,353.0	72.2	5,603.3	208.6	8,237.1

The Company's reserves available for distribution to owners at 31st December, 2010 are represented by accumulated profits and dividend reserve totalling HK\$5,811.9 million (2009: HK\$3,014.5 million).

於二零一零年十二月三十一日,本公司可供分派予股東之儲備以合共5,811.9百萬港元(二零零九年:3,014.5百萬港元)的累計溢利及股息儲備呈列。

Notes to the Consolidated Financial Statements

for the year ended 31st December, 2010

40. AMOUNTS DUE TO SUBSIDIARIES

The amounts due to subsidiaries are unsecured. At 31st December, 2010, except an amount of HK\$416.6 million (2009: HK\$78.5 million) which bears interest at Hong Kong Prime Rate less 4.25% (2009: Hong Kong Prime Rate less 3.85%) per annum and not repayable within one year, the remaining balances are non-interest bearing and repayable on demand and hence shown as current.

綜合財務報表附註

截至二零一零年十二月三十一日止年度

40. 欠附屬公司款項

欠附屬公司款項為無抵押。於二零一零年十二月三十一日,除416.6百萬港元(二零零九年:78.5百萬港元)之金額按香港最優惠貸款利率減4.25厘(二零零九年:香港最優惠利率減3.85厘)之年利率計息且毋須於一年內償還外,剩下結餘為免息及須於要求時償還,故入賬列為流動負債。

41. FINANCIAL LIABILITIES AT FAIR VALUE THROUGH PROFIT OR LOSS

41. 透過損益賬按公平價值處理之金融負債

31/12/2010

Futures and options, at quoted price
Listed in Hong Kong
Listed outside Hong Kong
Stock borrowings, at quoted price
Equity and currency over the counter
derivatives

期貨及期權,按報價
香港上市
香港以外地區上市
股票借貸,按報價
股本及貨幣
場外衍生工具

二零一零年 十二月三十一日 HK\$ Million 百萬港元	二零零九年 十二月三十一日 HK\$ Million 百萬港元
4.8	4.7
_	0.3
-	31.0
1.5	0.1
6.3	36.1

The Group 本集團

31/12/2009

Further information of the financial liabilities at fair value through profit or loss is disclosed in note 47.

透過損益賬按公平價值處理之金融負債之 進一步資料披露於附註47。

+h ---- ---

截至二零一零年十二月三十一日止年度

綜合財務報表附註(續)

for the year ended 31st December, 2010

42. BANK AND OTHER BORROWINGS

42. 銀行及其他借貸

		31/12/2010 二零一零年 十二月三十一日 HK\$ Million 百萬港元	The Group 本集團 31/12/2009 二零零九年 十二月三十一日 HK\$ Million 百萬港元 (Restated) (重列)	1/1/2009 二零零九年 一月一日 HK\$ Million 百萬港元 (Restated) (重列)
Bank borrowings Bank loans Bank overdrafts	銀行借貸 銀行貸款 銀行透支	5,339.4 50.0	4,024.5 18.0	3,776.7
Other borrowings	其他借貸	5,389.4 175.8	4,042.5 197.8	3,776.7 106.4
		5,565.2	4,240.3	3,883.1
Analysed as: Secured Unsecured	列為: 有抵押 無抵押	2,141.2 3,424.0	2,188.7 2,051.6	1,964.2 1,918.9
		5,565.2	4,240.3	3,883.1
Bank loans and overdrafts are repayable as follows: On demand or within	銀行貸款及透支償還 期限如下: 要求時償還或			
one year More than one year but not	一年內 一年以上但不超過	1,625.4	2,153.0	335.0
exceeding two years	兩年 兩年以上但不超過	522.6	252.6	10.0
More than two years but not exceeding five years Bank loans with a repayment on demand clause are repayable as follows:	五年 具有按要求償還條文 之銀行貸款償還 期限如下:	2,167.8	155.0	1,907.5
Within one year More than one year but not	一年內 一年以上但不超過	851.3	780.9	970.3
exceeding two years	兩年	41.8	253.2	228.0
More than two years but not exceeding five years More than five years	兩年以上但不超過 五年 五年以上	180.5 -	447.8	286.6 39.3
		5,389.4	4,042.5	3,776.7
Other borrowings repayable on demand or within one year Other borrowings with a repayment on demand clause are repayable as		8.3	8.5	-
follows: Within one year	期限如下: 一年內	143.9	156.3	98.5
More than one year but not exceeding two years	一年以上但不超過 兩年	23.6	10.2	-
More than two years but not exceeding five years	兩年以上但不超過 五年	-	22.8	7.9
		175.8	197.8	106.4
		5,565.2	4,240.3	3,883.1
Less: Amount repayable within one year and shown under current	減:須於一年內償還 及列於流動負			
liabilities	債之款項	(2,874.8)	(3,832.7)	(1,965.6)
Amount due after one year	一年後到期之款項	2,690.4	407.6	1,917.5

42. BANK AND OTHER BORROWINGS (CONT'D)

The Group has bank loans of HK\$91.8 million and HK\$1.4 million (2009: HK\$117.1 million and HK\$1.5 million) which are denominated in Australian Dollars and United States Dollars respectively. Further details on financial risk management of bank and other borrowings are disclosed in note 47.

Details of the assets of the Group pledged to secure bank borrowings are set out in note 53.

43. BONDS

The bonds are due to a fellow subsidiary bearing interest at the rate of 1% above Hong Kong Interbank Offered Rate ("HIBOR") per annum and payable half-yearly in arrears. The interest rate is repriced on the first day of every sixmonth period. They are due for repayment on 23rd August, 2012. The bonds are secured by a share mortgage over the shares in a subsidiary, UAF Holdings Limited. The net carrying value of assets and liabilities of UAF Holdings Limited attributable to the Group was HK\$4,507.5 million at the end of the reporting period (2009: HK\$4,525.2 million).

44. MANDATORY CONVERTIBLE NOTES AND WARRANTS

On 13th July, 2010, SHK issued mandatory convertible notes ("MCN") in an aggregate principal amount of HK\$1,708.0 million and warrants in an aggregate face value of HK\$427.0 million.

The MCN bear interest of 2% per annum payable semiannually and will mature on 13th July, 2013 (the "Maturity Date"). The holders of the MCN have the right to convert their MCN into shares of SHK at a conversion price of HK\$5.0 per share at any time during the issue date to the Maturity Date. Any outstanding MCN at the Maturity Date will automatically convert to shares of SHK.

The holders of the warrants have the right to subscribe for the shares of SHK by paying a subscription price of HK\$6.25 per share at any time during the issue date to the Maturity Date. No warrants were exercised during the year.

Details regarding the principal terms and conditions of the MCN and warrants are contained in the circular of SHK dated 24th May, 2010.

綜合財務報表附註(續)

截至二零一零年十二月三十一日止年度

42. 銀行及其他借貸(續)

本集團有銀行貸款91.8百萬港元及1.4百萬港元(二零零九年:117.1百萬港元及1.5百萬港元)分別以澳元及美元列賬。銀行及其他借貸之金融風險管理之其他詳情載於附註47。

本集團作為銀行借貸抵押之資產詳情載於 附註53。

43. 債券

該等債券為結欠一間同系附屬公司,其年息為香港銀行同業拆息(「香港銀行同業拆息」)加1厘及須每半年支付前期利息。息率於每六個月期間之首日重新釐定。該等債券須於二零一二年八月二十三日償還。該等債券由附屬公司UAF Holdings Limited的股份作股份按揭抵押。於報告期末,本集團應佔UAF Holdings Limited資產及負債之賬面淨值為4,507.5百萬港元(二零零九年:4,525.2百萬港元)。

44. 強制性可換股票據及認股權證

於二零一零年七月十三日,新鴻基發行本金總額為1,708.0百萬港元之強制性可換股票據(「強制性可換股票據」)及總面值為427.0百萬港元之認股權證。

強制性可換股票據按年息率2厘計息,每半年付息一次,且將於二零一三年七月十三日到期(「到期日」)。強制性可換股票據之持有人有權於發行日期至到期日期間隨時按每股5.0港元之兑換價將彼等之強制性可換股票據兑換為新鴻基股份。任何於到期日尚未行使之強制性可換股票據將自動兑換為新鴻基股份。

認股權證之持有人有權於發行日期至到期 日期間隨時按每股6.25港元之認購價認購 新鴻基股份。於年內並無認股權證獲行 使。

有關強制性可換股票據及認股權證之主要 條款及條件之詳情載於新鴻基日期為二零 一零年五月二十四日之通函內。

綜合財務報表附註(續)

for the year ended 31st December, 2010

截至二零一零年十二月三十一日止年度

44. MANDATORY CONVERTIBLE NOTES AND WARRANTS (CONT'D)

The MCN and warrants are classified as equity attributable to non-controlling interests except for the financial liability element of the MCN which represents the present value of the fixed interest payment during the life of the MCN. The effective interest for the financial liability element ranges from 6% to 7% per annum.

44. 強制性可換股票據及認股權證(續)

強制性可換股票據及認股權證分類為非控股權益應佔權益,惟強制性可換股票據之金融負債部份除外,金融負債部份為強制性可換股票據年期內定額利息付款之現值。金融負債部份之實際年利率介乎6厘至7厘。

HK\$ Million

-	百萬港元
Proceeds for issue of MCN and 發行強制性可換股票據及認股權證之 warrants 所得款項	1,708.0
Less: Equity element of the MCN and 減:強制性可換股票據及認股權證之warrants 權益部份	(1,616.5)
Financial liability element of the MCN at 於發行日期之強制性可換股票據金融 the date of issue 於發行日期之強制性可換股票據金融 負債部份	91.5
Interest charged at the effective interest rate 按實際利率計算之利息 (附註12)	3.0
Coupon interest paid 已付票面利息	(16.0)
Financial liability element of the MCN at 於二零一零年十二月三十一日之 強制性可換股票據金融負債部份	78.5
Less: current portion 減:即期部份	(32.6)
_	45.9

45. PROVISIONS

45. 撥備

		Employee	The Group 本集團	
		benefits 僱員福利 HK\$ Million 百萬港元	Others 其他 HK\$ Million 百萬港元	Total 總計 HK\$ Million 百萬港元
Provisions: At 1st January,	撥備: 於二零一零年			
2010 Additional provisions for the year	一月一日年內額外撥備	20.4 54.6	18.1 25.5	38.5 80.1
Amount written back	撥回金額	(8.2)	(1.0)	(9.2)
Amount utilised during the year	年內已動用金額 年內已付款項	(4.7)	(0.3)	(5.0)
Amount paid during the year Transfer from trade and other	自貿易及其他應付	(39.1)	(1.4)	(40.5)
payables	款項轉讓	39.1	_	39.1
Released on disposal of subsidiaries	出售附屬公司時 撥回	(9.1)	(6.3)	(15.4)
At 31st December,	於二零一零年			
2010	十二月三十一日	53.0	34.6	87.6
Less: Current portion	減:即期部份	(52.2)	(22.5)	(74.7)
Non-current portion	非即期部份	0.8	12.1	12.9

綜合財務報表附註(續)

截至二零一零年十二月三十一日止年度

for the year ended 31st December, 2010

46. CAPITAL RISK MANAGEMENT

The Group manages its capital to ensure that entities in the Group will be able to continue as a going concern while maximising the return to stakeholders through the optimisation of the debt and equity balance. The Group's overall strategy remains unchanged from prior year.

The capital structure of the Group consists of debt (which includes bank and other borrowings, financial liabilities portion of mandatory convertible notes and bonds) and equity attributable to owners of the Company comprising issued share capital, share premium and reserves.

Gearing ratio

Ba Ai Fi

В

Le

Ec

G

The Group's management reviews the capital structure on an ongoing basis using gearing ratio, which is the net debt divided by equity. Net debt includes the Group's bank and other borrowings, financial liabilities portion of mandatory convertible notes, bonds and amounts due to fellow subsidiaries less short term pledged bank deposits and cash, deposits and cash equivalents. The equity comprises all components of equity attributable to the owners of the Company.

The gearing ratio at the end of the reporting period was as follows:

46. 資本風險管理

本集團管理資本旨在透過優化債權平衡, 確保本集團屬下各公司能持續經營並給予 股東最高回報。本集團的整體策略與上年 度保持不變。

本集團的資本架構包括債務(包括銀行及 其他借貸、強制性可換股票據之金融負債 部分以及債券)與本公司股東應佔權益(包 括已發行股本、股份溢價及儲備)。

資本負債比率

本集團管理層運用資本負債比率(即債務 淨額除以權益)持續檢討資本架構。債務 淨額包括本集團的銀行及其他借貸、強制 性可換股票據之金融負債部分、債券及欠 同系附屬公司款項減短期銀行抵押存款與 現金、存款及現金等價物。權益包括本公 司股東應佔權益之各個組成部份。

於報告期末的資本負債比率如下:

The Group 本集團

		31/12/2010 二零一零年 十二月三十一日 HK\$ Million 百萬港元	31/12/2009 二零零九年 十二月三十一日 HK\$ Million 百萬港元
Bank and other borrowings Amounts due to fellow subsidiaries Inancial liabilities portion of mandatory	銀行及其他借貸 欠同系附屬公司款項 強制性可換股票據之	5,565.2 757.1	4,240.3 1,560.2
convertible notes Bonds	金融負債部份 債券	78.5 500.0	500.0
ess: Short-term pledged bank deposits Cash, deposits and cash equivalents	減:短期銀行抵押存款 現金、存款及 現金等價物	6,900.8 (99.5) (4,255.0)	6,300.5 (137.6) (1,686.8)
Net debt	債務淨額	2,546.3	4,476.1
quity attributable to owners of the Company	本公司股東應佔權益	17,359.5	12,641.3
Gearing ratio	資本負債比率	14.7%	35.4%

47. FINANCIAL INSTRUMENTS

47a. Financial Assets and Liabilities

The carrying amounts of the Group's and the Company's financial assets at the end of the reporting period were as follows:

綜合財務報表附註(續)

截至二零一零年十二月三十一日止年度

47. 金融工具

47a. 金融資產及負債

本集團及本公司金融資產於報告期末 之賬面值如下:

		Group 集團	The Company 本公司		
	31/12/2010 二零一零年	31/12/2009 二零零九年	31/12/2010 二零一零年 十二月三十一日 HK\$ Million 百萬港元	31/12/2009 二零零九年	
Financial assets at fair value 透過損益賬按公平 through profit or loss 價值處理之金融 (note 32) 資產(附註32)					
Held for trading investments 一持作交易投資Equity securities in unlisted 一非上市投資基金中	582.1	636.2	-	-	
investment funds 的股本證券	138.6	104.8	_		
	720.7	741.0	_		
Loans and receivables under non-current assets - Loans and advances to consumer finance 歸類為非流動資產的 貸款及應收款項 - 私人財務客戶 貸款及整款					
customers (note 29) (附註29) – Amounts due from 一聯營公司欠款	2,291.9	1,870.2	_	-	
associates (note 34) (附註34) – Amounts due from 一附屬公司欠款	56.1	56.1	_	-	
subsidiaries (note 25) (附註25)	-	-	9,221.8	4,862.4	
Loans and receivables under 歸類為流動資產的 current assets 貸款及應收款項 - Short-term pledged bank - 短期銀行					
deposits	99.5	137.6	98.0	136.0	
equivalents (note 35) - Amounts due from equivalents (note 35) - M屬公司欠款	4,255.0	1,686.8	6.5	3.6	
subsidiaries (note 25) (附註25) - Trade and other receivables —貿易及其他應收	-	-	463.2	321.3	
(note 33)	6,702.9	5,759.3	0.1	0.1	
to consumer finance 貸款及墊款 (附註29)	3,172.6	2,524.2	_	-	
- Amounts due from - 聯營公司欠款 associates (note 34) (附註34)	58.5	67.3	_	-	
- Amount due from a jointly間共同控制企業 controlled entity 欠款	7.7	3.9	-	_	
	16,644.2	12,105.4	9,789.6	5,323.4	
Available-for-sale financial 可供出售金融資產 assets (note 28) (附註28)	292.1	286.2	-	-	
	17,657.0	13,132.6	9,789.6	5,323.4	

47. FINANCIAL INSTRUMENTS (CONT'D)

47a. Financial Assets and Liabilities (Cont'd)

The carrying amounts of the Group's and the Company's financial liabilities at the end of reporting period were as follows:

綜合財務報表附註(續)

截至二零一零年十二月三十一日止年度

47. 金融工具(續)

47a. 金融資產及負債(續)

本集團及本公司金融負債於報告期末 之賬面值如下:

		Group ≠ ==	The Company 本公司		
	平3 31/12/2010	集團 31/12/2009	47 31/12/2010	公司 31/12/2009	
	二零一零年	二零零九年	二零一零年	二零零九年	
		十二月三十一日		十二月三十一日	
	HK\$ Million	HK\$ Million	HK\$ Million	HK\$ Million	
	百萬港元	百萬港元	百萬港元	百萬港元	
Financial liabilities measured 按攤銷成本計算的金					
at amortised cost 融負債					
- Bank and other borrowings -銀行及其他借貸					
(note 42) (附註42)	5,565.2	4,240.3	-	_	
- Trade and other payables 一貿易及其他應付款 (note 36) 項(附註36)	1 222 0	1 540 0	0.8	0.4	
(note 36) 項(附註36) – Amount due to a holding 一欠一間控股公司	1,333.9	1,540.8	0.0	0.4	
company 款項	24.9	16.5	22.1	14.2	
- Amounts due to subsidiaries - 欠附屬公司款項		. 0.0			
(note 40) (附註40)	-	_	439.9	116.7	
- Amounts due to fellow - 欠同系附屬公司款					
subsidiaries 項	757.1	1,560.2	-	-	
- Amounts due to associates 一欠聯營公司款項	61.2	13.7	-	_	
- Amounts due to jointly	0.1	0.2			
- Financial liabilities portion 一強制性可換股票據	0.1	0.3	_	_	
of mandatory convertible 之金融負債部份					
notes (note 44) (附註44)	78.5	_	_	_	
- Bonds (note 43) −債券(附註43)	500.0	500.0	_	_	
	8,320.9	7,871.8	462.8	131.3	
Financial liabilities at fair 透過損益賬按公平價					
value through profit or 值處理之金融負債					
loss (note 41) (附註41)	6.3	36.1	-	_	
	2 22 -				
	8,327.2	7,907.9	462.8	131.3	

The following table provides an analysis of financial instruments that are measured subsequent to initial recognition at fair value, grouped from Level 1 to 3 based on the degree to which the fair value is observable.

Level 1 fair value measurements are those derived from guoted price (unadjusted) in active markets for identical assets or liabilities.

下表載列金融工具之分析,以公平價 值初步確認後計量,並分別按公平價 值之可觀察度分類為一至三級。

第一級公平價值計量按相同的資產及 負債於活躍市場的報價(未調整)計 算。

47. FINANCIAL INSTRUMENTS (CONT'D)

47a. Financial Assets and Liabilities (Cont'd)

Level 2 fair value measurements are those derived from input other than quoted prices included within Level 1 that are observable for the assets or liabilities, either directly (i.e. as prices) or indirectly (i.e. derived from prices).

Level 3 fair value measurements are those derived from valuation techniques that include input for the assets or liabilities that are not based on observable market data (unobservable input).

綜合財務報表附註(續)

截至二零一零年十二月三十一日止年度

47. 金融工具(續)

47a. 金融資產及負債(續)

第二級公平價值計量乃除第一級計入 之報價外,就資產或負債可直接(即 價格)或間接(自價格衍生)觀察輸入 數據得出。

第三級公平價值計量乃計入並非根據 可觀察市場數據(無法觀察輸入數據) 之資產或負債之估值方法得出。

			2/2 010 ·二月三十一日	
	Level 1	Level 2	Level 3	Total
	第一級 HK\$ Million	第二級 HK\$ Million	第三級 HK\$ Million	合計 HK\$ Million
	百萬港元	百萬港元	百萬港元	百萬港元
Financial assets at fair value through profit or loss (note 32) 透過損益賬按公平價 值處理之金融資產 (附註32)				
– Held for trading investments – 持作交易投資	436.3	64.5	81.3	582.1
- Equity securities in unlisted 一非上市投資基金中 investment funds 的股本證券	_	-	138.6	138.6
Available-for-sale financial 可供出售金融資產 assets (note 28) (附註28)	46.7	_	70.8	117.5
	483.0	64.5	290.7	838.2
Financial liabilities at fair 透過損益賬按公平價				
value through profit or loss (note 41) Loss (note 41) Loss (note 41) Loss (note 41)	4.8	_	1.5	6.3
		31/12	2/2009	
	1 14	二零零九年十	二月三十一日	т. Г
	Level 1 第一級	Level 2 第二級	Level 3 第三級	Total 合計
	HK\$ Million 百萬港元	HK\$ Million 百萬港元	HK\$ Million 百萬港元	HK\$ Million 百萬港元
L				
Financial assets at fair value 透過損益賬按公平價 through profit or loss 值處理之金融資產				
(note 32) (附註32) – Held for trading investments - 持作交易投資	559.0	52.4	24.8	636.2
- Equity securities in unlisted 一非上市投資基金中 investment funds 的股本證券	_	_	104.8	104.8
Available-for-sale financial 可供出售金融資產 assets (note 28) (附註28)	47.2	_	66.6	113.8
discit (liste 26)				
	606.2	52.4	196.2	854.8
Financial liabilities at fair 透過損益賬按公平價				
Financial liabilities at fair 透過損益賬按公平價 value through profit or loss (向te 41) (附註41)	36.0	-	0.1	36.1

47. FINANCIAL INSTRUMENTS (CONT'D)

47a. Financial Assets and Liabilities (Cont'd)

There were no transfers between level 1 and 2 during the year (2009: Nil). The fair value of level 3 financial assets and liabilities are mainly derived from unobservable range of data.

The reconciliation of financial assets and liabilities under level 3 fair value measurements is as follows:

截至二零一零年十二月三十一日止年度

47. 金融工具(續)

47a. 金融資產及負債(續)

年內第一級及第二級之間概無進行轉 撥(二零零九年:無)。第三級金融資 產及負債之公平價值主要以所牽涉無 法觀察之數據系列計算。

第三級公平價值計量下之金融資產及 負債對賬如下:

		Held for trading investments 持作交易投資 HK\$ Million 百萬港元	Equity securities in unlisted investment funds 非上市投資 基金中的 股本證券 HK\$ Million 百萬港元	Available- for-sale financial assets 可供出售 金融資產 HK\$ Million 百萬港元	Financial liabilities at fair value through profit or loss 透過損益賬 按公平價值 處理之 金融負債 HK\$ Million 百萬港元
Balance at 1st January, 2009	於二零零九年 一月一日之結餘	3.1	90.7	42.0	(19.0)
Total gains or losses – In consolidated income statement – In other comprehensive	收益或虧損總額 一於綜合 收益賬 一於其他全面	1.3	14.1	4.6	18.9
income	ー 次 兵 他 至 面	_	_	24.6	_
Purchase	購買	50.3	89.0	_	_
Disposal	出售	(29.9)	(89.0)	(4.6)	_
Balance at 31st December, 2009 Total gains or losses	於二零零九年 十二月三十一日 之結餘 收益或虧損總額	24.8	104.8	66.6	(0.1)
In consolidated income statementIn other comprehensive	一於綜合 收益賬 一於其他全面	0.9	8.5	(2.1)	(1.4)
income	收益	-	_	12.2	-
Purchase	購買	65.9	56.2	_	-
Disposal	出售	(10.3)	(30.9)	(5.9)	
Balance at 31st December,	於二零一零年 十二月三十一日	01.2	120.6	70.0	(4.7)
2010	之結餘	81.3	138.6	70.8	(1.5)

47. FINANCIAL INSTRUMENTS (CONT'D)

47b. Fair Value of Financial Assets and Liabilities

The fair values of financial assets and financial liabilities are determined as follows:

The fair value of financial assets and financial liabilities (including derivative instruments and stock borrowings) with standard terms and conditions and traded on active markets are determined with reference to quoted market bid prices and ask prices respectively or the quoted market ask prices of the underlying financial assets for stock borrowings.

Included in financial assets at fair value through profit or loss and available-for-sale financial assets, there are unlisted investment funds, unlisted equity securities and unlisted bonds without an active market. The fair value of unlisted investment funds are established by reference to the prices quoted by respective fund administrators whereas the fair value of unlisted equity securities and unlisted bonds are established by using valuation techniques including the use of recent arm's length transactions, reference to other investments that are substantially the same or generally accepted pricing models such as Binominal Option Pricing model or discounted cash flows method.

The fair values of unlisted warrants included in financial assets at fair value through profit or loss are estimated using the Black-Scholes Option Pricing model. Due to the non-availability of quoted prices of the equity and currency OTC derivatives (included in financial liabilities at fair value through profit or loss) and the lack of market transactions in such derivatives in recent months as a consequence of current market conditions, the Group estimated their fair values by reference to the prices provided by respective counterparties at year-end.

The Directors consider that the carrying amounts of financial assets and financial liabilities recorded at amortised cost in the consolidated financial statements approximate their fair values.

47c. Financial Risk Management

Risk is inherent in the financial service business and sound risk management is a cornerstone of prudent and successful financial practice. The Group acknowledges that a balance must be achieved between risks control and business growth. The principal financial risks inherent in the Group's business are market risk (includes equity risk, interest rate risk and foreign exchange risk), credit risk and liquidity risk. The Group's risk management objective is to enhance shareholders' values while retaining exposure within acceptable thresholds.

綜合財務報表附註(續)

截至二零一零年十二月三十一日止年度

47. 金融工具(續)

47b. 金融資產及負債之公平價值

金融資產及金融負債之公平價值釐定 如下:

具標準條款及條件並在活躍市場買賣的金融資產及金融負債(包括衍生工具及股票借貸)的公平價值分別參照市場的買盤價與賣盤價或有關股票借貸之相關金融資產的所報市場賣盤價釐定。

透過損益賬按公平價值處理之金融資產及可供出售金融資產包括無活躍市場之非上市投資基金、非上市股本證券及非上市債券。非上市資基金經營理人之報價釐定公平價值,而非上市股本證券及非上市債券之公平價值以估值技術(包括使用最近期公平磋商交易)及參考其他類似投資或一般認可定價模式(如二項期權定價模式或折現現金流法)釐定。

計入透過損益賬按公平價值處理之金融資產之非上市認股權證的公平價值使用畢蘇期權定價模式估計。由於缺乏股本及貨幣場外衍生工具(計入透過損益賬按公平價值處理之金融負債)的報價,加上現行市況致使近月並無有關衍生工具的市場交易,故此本集團參考各交易方於年末日提供的價格估計有關公平價值。

董事認為,於綜合財務報表按攤銷成 本列賬的金融資產及金融負債的賬面 值與其公平價值相若。

47c. 金融風險管理

金融服務業本身存在風險,因此訂立一個妥善的風險管理制度,是企業審慎而成功的做法。本集團深信風險管理與業務增長兩者同樣重要。本集團的業務存在的主要金融風險為市場風險(包括股票風險、利率風險及外匯風險)、信貸風險及流動資金風險的風險同限於可接受水平內之餘,同時致力提高股東價值。

綜合財務報表附註(續)

截至二零一零年十二月三十一日止年度

for the year ended 31st December, 2010

47. FINANCIAL INSTRUMENTS (CONT'D)

47c. Financial Risk Management (Cont'd)

The Group's risk management governance structure is designed to cover all business activities and to ensure all relevant risk classes are properly managed and controlled. The Group has adopted a sound risk management and organisational structure equipped with comprehensive policies and procedures which are reviewed regularly and enhanced when necessary in response to changes in markets, the Group's operating environment and business strategies. The Group's relevant independent control divisions, namely Internal Audit and Compliance, play an important role in the provision of assurance to the relevant board of directors and senior management that a sound internal risk mechanism is implemented, maintained and adhered to.

(a) Market Risk

(i) Equity Risk

There are many asset classes available for investment in the marketplace. One of the Group's key business undertakings is investing in equity. Market risk arising from any equity investments is driven by the daily fluctuations in market prices or fair values. The ability to mitigate such risk depends on the availability of any hedging instruments and the diversification level of the investment portfolios undertaken by the Group. More importantly, the knowledge and experience of the trading staff managing the risk are also vital to ensure exposure is being properly hedged and rebalanced in the most timely manner. Trading activities, including market-making and proprietary trading, across the Group are subject to limits approved by the relevant risk management committee ("RMC"). Valuation of these instruments is measured on a "mark-to-market" and "mark-to-fair" basis depending on whether they are listed or unlisted. Value at Risk ("VaR") and stress tests are employed in the assessment of risk. Meanwhile other non-VaR limits such as "maximum loss" and "position" limits are also set out to restrict excessive risk undertakings. VaR and stress tests are approaches which are widely used in the financial industry as tools to quantify risk by combining the size of a position and the extent of a potential market movement into a potential financial impact.

47. 金融工具(續)

47c. 金融風險管理(續)

集團的風險管治架構旨在涵蓋所有業務活動,以確保所有有關風險類別已妥為管理及監控。集團已採納一個有等的風險管理與組織架構,並附有房管理與組織架構,並附有房。 善的政策及程序,有關政策及程序會定期進行檢討,並在有需要時因應等場及本集團經營環境之變動或整務的時間,因內部審核及規章)擔任重要保務,向相關董事會及管理層確保機制。

(a) 市場風險

(i) 股票風險

市場內有不少可供投資的 資產類別,而本集團所進 行之主要業務之一為股票 投資。任何股票投資所產 生之市場風險皆因每日市 價或公平價值波動而起, 緩和該等風險的能力視乎 有否預備任何對沖工具及 本集團所擁有投資組合的 分散程度。更重要的是, 進行交易之員工必須擁有 管理風險的知識及經驗, 確保風險在最適當的時機 下獲妥善對沖及重整。本 集團之買賣活動包括營造 市場活動及自營買賣活動 須受有關風險管理委員會 (「風險管理委員會」) 審批 之限額限制,並視乎該等 工具為上市或非上市按[市 場價格」及「公平價格」計算 價值。評估風險時會使用 風險值(「風險值」)及壓力 測試。同時,亦設定其他 非風險值限額如「虧蝕上 限」及「持倉」以限制所面 對的超限風險。風險值及 壓力測試獲金融業廣泛使 用,透過結合持倉之規模 及潛在市場變化對損益產 生之潛在影響,作為量化 風險的工具。

47. FINANCIAL INSTRUMENTS (CONT'D)

47c. Financial Risk Management (Cont'd)

- (a) Market Risk (Cont'd)
 - (i) Equity Risk (Cont'd)

The Group's market-making and proprietary trading positions and their financial performance are reported daily to senior management for review. Internal Audit also performs sanity checks to ensure there is adequate compliance in accordance with the established market risk limits and guidelines.

The table below summaries the overall financial impact on the Group arising from market movements in global equity indices. The analysis is based on the assumption that equity indices move ±20% with all other variables being held constant and all equity instruments undertaken by the Group moving simultaneously. Declines in the indices are expressed as negatives.

綜合財務報表附註(續)

截至二零一零年十二月三十一日止年度

47. 金融工具(續)

47c. 金融風險管理(續)

- (a) 市場風險(續)
 - (i) 股票風險(續)

下表概述環球股市指數變制本集團的整體財務市所發數上下波幅為20%,所有其他變數保持不變數保持不差型具數,所有其數。指數下於與保持不差型,所有本之數,所有一次。

At 31st December, 2010

At 31st December, 2009 以一季季九年上一日二上二日

於二零一零年十二月三十一日					於二零零九年	十二月三十一日	<u> </u>
Potential impact on					Potentia	l impact on	
		other co	omponents			other co	omponents
Potenti	al impact	of e	equity	Potenti	ial impact	of e	equity
for the year 對權:		對權益	其他組成	for t	he year	對權益	其他組成
年度潛在影響		部分之	潛在影響	年度潛在影響		響部分之潛在影響	
20%	-20%	20%	-20%	20%	-20%	20%	-20%
HK\$ Million	HK\$ Million	HK\$ Million	HK\$ Million	HK\$ Million	HK\$ Million	HK\$ Million	HK\$ Million
百萬港元	百萬港元	百萬港元	百萬港元	百萬港元	百萬港元	百萬港元	百萬港元
54.3	(114.9)	58.4	(58.4)	78.5	(84.3)	57.2	(57.2)
56.6	(56.6)	-	-	56.9	(56.9)	-	

Local Index 本地指數 Overseas Index 海外指數

There is no material financial impact in the form of profit after tax for the year for the Group arising from market movements in the global equity indices. Futures, options and knock-out options are hedged by other derivatives in view of the volatile markets and wide trading ranges.

環球股市指數變動對本集 團本年度的除税後溢納利 無重大財務影響。鑒於市 場波動及交易範圍廣泛, 期貨、期權及限價期權以 其他衍生工具對沖。

47. FINANCIAL INSTRUMENTS (CONT'D)

47c. Financial Risk Management (Cont'd)

- (a) Market Risk (Cont'd)
 - (ii) Interest Rate Risk

Interest rate risk is the risk of loss due to changes in interest rates. The Group's interest rate risk exposure arises predominantly from margin financing, term financing and loans and advances to consumer finance customers. The financial assets and liabilities that may have exposures to interest rates could be referred to note 47a. The Group possesses the legal capacity to initiate recalls efficiently which enables the timely re-pricing of margin loans to appropriate levels, in which those particularly large sensitive positions can readily be identified. Interest spreads are managed with the objective of maximising spreads to ensure consistency with liquidity and funding obligations.

At 31st December, 2010, assuming that Hong Kong market interest rates moved by ±50 basis points (2009: ±100 basis points), the profit after tax for the year for the Group would have been HK\$17.7 million higher or HK\$12.8 million lower respectively (2009: HK\$1.4 million lower or HK\$5.7 million higher respectively).

綜合財務報表附註(續)

截至二零一零年十二月三十一日止年度

47. 金融工具(續)

47c. 金融風險管理(續)

- (a) 市場風險(續)
 - (ii) 利率風險

利率風險為利率變動導致 虧損之風險。本集團的利 率風險主要來自證券放 款、有期放款及向私人財 務客戶貸款及墊款。可能 面對利率風險的金融資產 及負債載於附註47a。本 集團有法律能力要求借款 人即時償還貸款,或重訂 證券放款之息率至適當水 平。本集團亦可容易地確 定其在提供貸款時所承受 之利率風險水平。管理本 集團之息差旨在盡量令息 差符合資金之流動性及需 求。

於二零一零年十二月三十一日,倘香港市場利三十一日,倘香港市場利率之變動為加減50個點子(二零零九年:加減100個點子),則本集團於本年度的除稅後溢利將分別上升17.7百萬港元(二零零九年:分別下降1.4百萬港元或上升5.7百萬港元)。

47. FINANCIAL INSTRUMENTS (CONT'D)

47c. Financial Risk Management (Cont'd)

- (a) Market Risk (Cont'd)
 - (iii) Foreign Exchange Risk Foreign exchange risk is the risk to earnings or capital arising from movements in foreign exchange rates.

The Group's foreign exchange risk primarily arises from currency exposures originating from proprietary trading positions, and loan and advances denominated in foreign currencies, mainly in Australian dollars and Renminbi. Foreign exchange risk is managed and monitored by the respective businesses in accordance with the limits approved by the board of directors of the relevant group companies and RMC. The risk arises from the open currency positions are subject to management approved limits and are monitored and reported daily. The other source of foreign exchange risk arises from clients' inability to meet margin calls following a period of substantial currency turbulence.

At 31st December, 2010, assuming that the foreign exchange rates moved ±10% with all other variables held constant, the profit after tax for the year for the Group would have been HK\$10.1 million (2009: HK\$1.2 million) lower/higher. The Group's exposure to foreign exchange risk is immaterial.

(b) Credit Risk

Credit risk arises from the failure of a customer or counterparty to meet settlement obligations. As long as the Group lends, trades and deals with third parties, there will always be credit risk exposure.

The credit policy, governed by the relevant credit committee ("CM"), sets out the credit approval processes and monitoring procedures, which are established in accordance with sound business practices, the requirements and provisions of the relevant ordinances, and where applicable, the codes or guidelines issued by the Securities and Futures Commission.

綜合財務報表附註(續)

截至二零一零年十二月三十一日止年度

47. 金融工具(續)

47c. 金融風險管理(續)

- (a) 市場風險(續)
 - (iii) 外匯風險

外匯風險乃外幣匯率變動 對盈利或資本造成之風險。

集團之外雁風險主要來自 自營買賣活動持倉狀況及 以外幣(主要為澳元及人民 幣)列值之貸款及墊款。 外匯風險由業務部門各自 根據有關集團公司董事會 及風險管理委員會所批准 之限額作出管理及監察。 就外幣未平倉合約產生之 外匯風險須受由管理層審 批之限額限制,並須每日 受其監控及向其匯報。另 外,倘客戶在經歷重大匯 率波動後未能填補保證金 額,亦可能對本集團造成 外匯風險。

於二零一零年十二月三十一日,假設外幣匯率上下波幅為10%,所有其他變數保持不變,則本集團於本年度之除稅後溢利將下降/上升10.1百萬港元(二零零九年:1.2百萬港元)。本集團承受的外匯風險並不重大。

(b) 信貸風險

客戶或交易對手未能履行交收責任,將導致信貸風險。一旦本集團借款予第三方,並與之交易及買賣,即會有信貸風險。

信貸政策(受有關信貸委員會 (「信貸委員會」)規管)詳列批准 信貸及監管程序。該等程序乃按 照專業守則、有關條例之規定以 及證券及期貨事務監察委員會發 出之有關守則或指引而訂定。

·, 2010 截至二零一零年十二月三十一日止年度

47. FINANCIAL INSTRUMENTS (CONT'D)

47c. Financial Risk Management (Cont'd)

(b) Credit Risk (Cont'd)

Day-to-day credit management is performed by the relevant credit division with reference to the aforementioned criteria including creditworthiness, type and amount of collateral pledged, and risk concentration of the counterparties. Decisions are made daily by relevant credit division and are reported to and reviewed by the senior management of the Group and CM at its regular meetings.

The table below shows the maximum exposure to and concentration of credit risk. The maximum exposure is shown in gross value before the effect of mitigation through the use of collateral agreements. The percentage figure next to the gross value reflects its concentration.

47. 金融工具(續)

47c. 金融風險管理(續)

(b) 信貸風險(續)

日常信貸管理由有關信貸部負責。信貸部會就交易對手之信譽、抵押品之種類及數額及風險分布作出批核。有關信貸部門日常所作之決定是向本集團之高級管理層與信貸委員會所召開的定期例會上作出匯報及檢討。

下表載列財務狀況表組成部分面對最高信貸風險及集中程度。最高風險以總值顯示,並未計及使用抵押協議減少風險的影響。總值旁的百分比數字反映其集中程度。

The Group 本集團

		31/12/2010		31/12/2009	
		二零一零年		二零零九年	
		十二月三十一日	%	十二月三十一日	%
		HK\$ Million	%	HK\$ Million	%
		百萬港元 		百萬港元	
Maximum avadit avasauva	且古片岱田哈				
Maximum credit exposure	最高信貸風險				
Short-term pledged bank	短期銀行抵押	00 =	40/	427.6	40/
deposits	存款	99.5	1%	137.6	1%
Cash, deposits and cash	現金、存款及現金等				
equivalents	價物	4,255.0	22%	1,686.8	14%
Trade and other receivables	貿易及其他應收款項	6,702.9	35%	5,759.3	46%
Loans and advances to	私人財務				
consumer finance	客戶貸款及				
customers	墊款	5,464.5	29%	4,394.4	35%
Guarantees	擔保	1,668.5	8%	7.5	0%
Loans commitments	貸款承擔	782.0	4%	352.8	3%
Amounts due from associates	聯營公司欠款	114.6	1%	123.4	1%
Amount due from a jointly	一間共同控制企業				
controlled entity	欠款	7.7	0%	3.9	0%
condition of thirty	7 5475	. "	- 70	3.3	
		10.004.7	1000/	10.465.7	1000/
		19,094.7	100%	12,465.7	100%

47. FINANCIAL INSTRUMENTS (CONT'D)

47c. Financial Risk Management (Cont'd)

(b) Credit Risk (Cont'd)

綜合財務報表附註(續)

截至二零一零年十二月三十一日止年度

47. 金融工具(續)

31/12/2010

47c. 金融風險管理(續)

(b) 信貸風險(續) The Company

本公司

31/12/2009

二零一零年		二零零九年	
	%		%
百萬港元		百萬港元	
98.0	1%	136.0	2%
6.5	0%	3.6	0%
0.1	0%	0.1	0%
1,833.6	16%	1,787.2	25%
,			
9,685.0	83%	5,183.7	73%
11.623.2	100%	7.110.6	100%
	十二月三十一日 HK\$ Million 百萬港元 98.0 6.5 0.1	十二月三十一日 HK\$ Million 百萬港元 98.0 1% 6.5 0% 0.1 0% 1,833.6 16% 9,685.0 83%	十二月三十一日 十二月三十一日 HK\$ Million % HK\$ Million 百萬港元 1% 136.0 6.5 0% 3.6 0.1 0% 0.1 1,833.6 16% 1,787.2 9,685.0 83% 5,183.7

The maximum credit exposure at Group level is spread evenly between "trade and other receivables" and "loans and advances to consumer finance customers", which represented more than 60% of the total exposure. "Trade and other receivables" consist of amount receivables from exchanges, brokers and clients, secured term loans, margin loans and other interest and receivables items. The breakdown and its aging analysis are disclosed in note 33 to the consolidated financial statements. There are no major concerns on margin loans as margin calls for equity trading have been tightened and most clients have cut off their positions. The margin loan book of the Group remains at a low gearing level.

綜合財務報表附註(續)

for the year ended 31st December, 2010

47c. Financial Risk Management (Cont'd)

47. FINANCIAL INSTRUMENTS (CONT'D)

(b) Credit Risk (Cont'd)

"Loans and advances to consumer finance customers" (note 29) are granted by the Company's principal subsidiary, UAF, which consists of HK\$4,873.3 million (2009: HK\$4,076.3 million) unsecured and HK\$591.2 million (2009: HK\$318.1 million) secured before taking into account any collateral held or other credit enhancements. The table below summarises its credit quality based on the internal credit rating system employed:

Credit quality

Neither past due nor impaired Past due or individually impaired

Loans with strategic clients are all properly authorised by the CM and with other controls in place to monitor their performance. As at 31st December, 2010, any default of an individual loan will not be greater than 8% of the total loan portfolio and management considers that controls are adequate to monitor the performance of these loans.

信貸質素

未過期或未減值

已過期或個別減值

(c) Liquidity Risk

The goal of liquidity management is to enable the Group, even under adverse market conditions, to actively manage and match funds inflow against all maturing repayment obligations to achieve maximum harmony on cash flow management.

The Group manages its liquidity position to ensure a prudent and adequate liquidity ratio, in strict accordance with statutory requirements. This is achieved by a transparent and collective monitoring approach across the Group involving the management and other relevant senior managers on a daily basis to ensure the availability of sufficient liquid funds to meet all obligations while in compliance with statutory requirements such as the Hong Kong Financial Resources Rules.

料云→彦 | 彦伝 | . → □ → | . □ → | 左座

截至二零一零年十二月三十一日止年度

47. 金融工具(續)

47c. 金融風險管理(續)

(b) 信貸風險(續)

本公司主要附屬公司亞洲聯合財務授出的「私人財務客戶貸款及墊款」(附註29),包括無抵押部份4,873.3百萬港元(二零零九年:4,076.3百萬港元)及有抵押部份591.2百萬港元(二零表計有的抵押品或其他信貸增強措施。下表概述以採用內部信貸評級系統為基準的信貸質素:

The Group 本集團

31/12/2010	31/12/2009
二零一零年	二零零九年
十二月三十一日	十二月三十一日
HK\$ Million	HK\$ Million
百萬港元	百萬港元
5,061.7	3,910.3
402.8	484.0
5,464.5	4,394.3

借予策略性客戶之貸款均獲信貸委員會正式批核,並設立其他管制措施以監察其履約情況。於二零一零年十二月三十一日,任何一筆個別貸款如發生拖欠,佔總體貸款組合之比重亦不會高於8%,管理層認為,管制措施足以監控貸款之履約情況。

(c) 流動資金風險

流動資金管理旨在使本集團即使 在不利的市場條件下亦可就所有 到期償還責任靈活管理及配合資 金流入,並達到現金流量管理之 高度和諧性。

本集團監管其流動資金狀況,確保有審慎而充裕之流動資金比率,以遵守有關法定要求。本集團各管理層及其他相關高級經理每日以高透明度及統一的方法進行監察,以確保有足夠流動資金應付全部責任,並符合法定要求(如香港財務資源條例)。

47. FINANCIAL INSTRUMENTS (CONT'D)

47c. Financial Risk Management (Cont'd)

(c) Liquidity Risk (Cont'd)

The exposure of the Group's contractual undiscounted cash flow for the financial liabilities and their contractual maturity dates are as follows:

綜合財務報表附註(續)

截至二零一零年十二月三十一日止年度

47. 金融工具(續)

47c. 金融風險管理(續)

(c) 流動資金風險(續)

本集團金融負債面對的約定未折 現現金流量及其約定到期日如 下:

		On demand or less than					
		31 days	31 days to	91 days to	1 year to	Over	
		按要求或	90 days	1 year	5 years	5 years	Total
		少於31日	31日至90日	91日至1年	1年至5年	5年以上	總計
		HK\$ Million	HK\$ Million	HK\$ Million	HK\$ Million	HK\$ Million	HK\$ Million
		百萬港元	百萬港元	百萬港元	百萬港元	百萬港元	百萬港元
At 31st December, 2010	於二零一零年十二月三十一日						
Bank and other borrowings+	銀行及其他借貸+	1,753.4	668.4	476.2	2,812.5		5,710.5
Trade and other payables	貿易及其他應付款項	1,333.9	000.4	4/0.2	4,012.3	_	1,333.9
Amount due to a holding company	欠一間控股公司款項	24.9	-	_	-	-	24.9
Amounts due to fellow subsidiaries	欠同系附屬公司款項	761.3	-	-	-	-	761.3
Amounts due to associates	欠聯營公司款項	14.1	_	_	51.0	_	65.1
Amounts due to jointly controlled	欠共同控制企業	14.1	-	-	31.0	-	03.1
entities	款項	0.1				_	0.1
Bonds	債券	0.1	1.0	3.4	506.8	_	511.2
Guarantees*	擔保*	1,668.5	-	J.T	500.0		1,668.5
Financial liabilities at fair value	透過損益賬按公平價值處理之	1,000.3					1,000.5
through profit or loss	金融負債	6.3					6.3
Mandatory convertible notes	強制性可換股票據	UiJ	_	34.2	52.3	_	86.5
Mandatory conventible notes	医順压引跃灰赤脉			J7,2	32.3		00.3
At 31st December, 2009	於二零零九年十二月三十一日						
Bank and other borrowings+	銀行及其他借貸+	2,060.5	64.1	1,720.9	412.9	_	4,258.4
Trade and other payables	貿易及其他應付款項	1,540.8	_	_	_	_	1,540.8
Amount due to a holding company	欠一間控股公司款項	16.5	_	_	_	_	16.5
Amounts due to fellow subsidiaries	欠同系附屬公司款項	1,564.9	-	_	_	_	1,564.9
Amounts due to associates	欠聯營公司款項	13.7	-	_	_	_	13.7
Amounts due to jointly controlled	欠共同控制企業						
entities	款項	0.3	-	_	_	_	0.3
Bonds	債券	1.8	3.1	1.6	510.2	-	516.7
Guarantees*	擔保*	7.5	-	-	-	-	7.5
Financial liabilities at fair value	透過損益賬按公平價值處理之						
through profit or loss	金融負債	36.1	-	-	-	-	36.1

- Bank and other borrowings with repayment on demand clause are classified as on demand in the above analysis although the demand clause has not been exercised.
- * The amounts included above for guarantees are the maximum amounts the Group could be required to settle under the arrangement for the full guaranteed amount if that amount is claimed by the counterparty to the guarantees. None of the banking facilities related to the guarantees has been drawn down at the end of the reporting period. Based on expectations at the end of the reporting period, the Group considers that the amount will not be payable under the arrangement.
- + 具有按要求償還條文之銀行及其他 借貸於上述分析中分類為按要求償 還,然而該條文尚未被行使。
- * 以上擔保之數額為根據合約下合約 另一方可能向本集團索取全數擔保 之最大金額。與擔保有關之銀行信 貸於報告期末並未動用。基於報告 期末之預期,本集團認為並不需為 該等合約付出任何款項。

47. FINANCIAL INSTRUMENTS (CONT'D)

47c. Financial Risk Management (Cont'd)

(c) Liquidity Risk (Cont'd)

At the end of the reporting period, the Group had outstanding loan commitments of HK\$782.0 million (2009: HK\$352.8 million) which fall due within one year.

The Company's exposure to financial risks at the end of the reporting period is immaterial. Financial risk exposure at the Company level is mainly contributed by the amount due from its subsidiaries and is managed by assessing the recoverability of the repayment from those subsidiaries. The management monitors on a regular basis the availability of funds among the Group and the assets held by subsidiaries are considered sufficient to cover the amount due from them. Hence, the Company's exposure to financial risks at the end of the reporting period is considered immaterial.

48. MAJOR NON-CASH TRANSACTION

(a) On 28th June, 2010, China Elite Holdings Limited ("China Elite"), a wholly-owned subsidiary of the Company completed the acquisition of SHK's entire interest in a listed associate, Tian An China Investments Company Limited ("TACI"), representing approximately 38.06% of the issued share capital of TACI. The consideration of the acquisition was a share entitlement note ("SEN") which conferred the right to call for the issue of 2,293,561,833 fully paid shares of the Company ("Shares"). Immediately upon receipt of the SEN, SHK distributed a special dividend by way of distribution in specie, 1.309 fully paid Shares under the SEN for each share of SHK. At the time of the distribution by SHK, the Company and its subsidiaries collectively held the right to a total entitlement to 1,429,277,678 of the 2,293,561,833 Shares which were immediately cancelled on distribution of the SEN. Accordingly, only 864,284,155 Shares were issued and allotted to shareholders of SHK other than the Company, China Elite or any other subsidiaries of the Company. Immediately upon completion of the acquisition of TACI by China Elite and issue of Shares under the SEN by the Company, the effective shareholding in TACI of the Group increased from approximately 23.72% to approximately 38.06%.

The fair value of the 864,284,155 Shares issued under the SEN was HK\$1,434.6 million. The difference of HK\$177.3 million between the fair value of the 864,284,155 Shares issued and the additional effective interest of approximately 14.34% in TACI acquired by the Group has been recognised directly in equity attributable to owners of the Company with a corresponding decrease of HK\$177.3 million in non-controlling interests.

綜合財務報表附註(續)

截至二零一零年十二月三十一日止年度

47. 金融工具(續)

47c. 金融風險管理(續)

(c) 流動資金風險(續)

於報告期末,本集團有尚未償還 貸款承擔782.0百萬港元(二零零 九年:352.8百萬港元),並將於 一年內到期。

48. 主要非現金交易

(a) 於二零一零年六月二十八日,本公司 之全資附屬公司China Elite Holdings Limited(「China Elite」)完成收購新鴻 基於一間上市聯營公司天安中國投資 有限公司(「天安」)之全部股權,相當 於天安已發行股本約38.06%。收購 事項之代價為股份權益票據(「股份權 益票據」),該票據賦予可要求發行 2,293,561,833股已繳足本公司股份 (「股份」)之權利。緊隨收到股份權 益票據後,新鴻基以實物分派之方 式分派特別股息,即每股新鴻基股 份獲分派股份權益票據項下之1.309 股已繳足股份。於新鴻基作出分派 時,本公司及其附屬公司共同擁有將 分派之2,293,561,833股股份中合共 1,429,277,678股股份之權利,而該 等股份於分派股份權益票據時即時註 銷。因此,只有864,284,155股股份 發行及分配予新鴻基股東(本公司、 China Elite或本公司任何其他附屬公 司除外)。緊接China Elite完成收購 天安及本公司根據股份權益票據發行 股份後,本集團於天安之實際股權由 約23.72%增加至約38.06%。

> 股份權益票據項下發行864,284,155 股股份之公平價值為1,434.6百萬 港元。864,284,155股已發行股份 之公平價值與本集團收購天安之約 14.34%額外實際權益之差額為177.3 百萬港元,已直接於本公司股東應佔 權益內確認,而非控股權益亦會相應 減少177.3百萬港元。

48. MAJOR NON-CASH TRANSACTION (CONT'D)

(b) In the year 2009, dividend income of HK\$50.0 million was declared by a jointly controlled entity, out of which HK\$49.0 million was recorded by setting off the amount against the current account of the jointly controlled entity.

49. CONTINGENT LIABILITIES

(a) At the end of the reporting period, the Group had guarantees as follows:

綜合財務報表附註(續)

截至二零一零年十二月三十一日止年度

48. 主要非現金交易(續)

(b) 於二零零九年,共同控制企業宣派股 息收入50.0百萬港元,其中49.0百萬 港元乃透過與共同控制企業之往來賬 目抵銷記錄。

49. 或然負債

(a) 於報告期末,本集團作出之擔保如下:

31/12/2010

	二零一零年 十二月三十一日 HK\$ Million 百萬港元	二零零九年 十二月三十一日 HK\$ Million 百萬港元
艮	1,661.0	-
•	4.5 3.0	4.5 3.0

31/12/2009

Guarantees for banking facilities granted to a jointly controlled entity Indemnities on banking guarantees made available to a clearing house and regulatory body

Other guarantees

授予一間共同控制企業銀 行信貸之擔保 就一間結算所及監管機構 所獲銀行擔保作出賠償 擔保 其他擔保

The amounts included above for guarantees are the maximum amounts the Group could be required to settle under the arrangement for the full guaranteed amount if that amount is claimed by the counterparty to the guarantees. None of the banking facilities related to the guarantees has been drawn down at the end of the reporting period. Based on expectations at the end of the reporting period, the Group considers that the amount will not be payable under the arrangement.

(b) In 2001, an order was made by the Hubei Province Higher People's Court in China ("2001 Order") enforcing a CIETAC award of 19th July, 2000 ("Award") by which Sun Hung Kai Securities Limited ("SHKS"), a wholly-owned subsidiary of SHK, was required to pay US\$3 million to Chang Zhou Power Development Company Limited ("JV"), a mainland PRC joint venture. SHKS had disposed of all of its beneficial interest in the JV to SHK's then listed associate, TACI, in 1998 and disposed of any and all interest it might hold in the registered capital of the JV ("Interest") to Long Prosperity Industrial Limited ("LPI") in October 2001. Subsequent to those disposals, SHKS' registered interest in the JV in the amount of US\$3 million was frozen further to the 2001 Order. SHKS is party to the following litigation relating to the JV:

以上擔保之數額為根據合約下合約另一方可能向本集團索取全數擔保之最大金額。與擔保有關之銀行信貸於報告期末並未動用。基於報告期末之預期,本集團認為並不需為該等合約付出任何款項。

1.668.5

(b) 於二零零一年,中國湖北省高級人民 法院作出判令(「二零零一年判令」)強 制執行於二零零零年七月十九日之 CIETAC判决(「判決」),要求新鴻基 之全資附屬公司新鴻基証券有限公司 (「新鴻基証券」) 向中國內地合營公 司長州電力發展有限公司(「合營公 司」)支付3百萬美元。新鴻基証券已 在一九九八年將其於合營公司之所有 實益權益出售予新鴻基當時之上市聯 營公司天安,及於二零零一年十月, 新鴻基証券已將其於合營公司之註冊 資本可能持有之任何及所有權益(「權 益」)出售予Long Prosperity Industrial Limited(「LPI」)。於該等出售後,新 鴻基証券在合營公司之註冊權益(價 值3百萬美元)按二零零一年判令進一 步遭受凍結。新鴻基証券乃以下關於 合營公司之訴訟之一方:

49. CONTINGENT LIABILITIES (CONT'D)

(b) (Cont'd)

- (i) On 29th February, 2008, a writ of summons with general indorsement of claim was issued by Global Bridge Assets Limited ("GBA"), LPI and Walton Enterprises Limited ("Walton") ("2008 Writ") in the High Court of Hong Kong against SHKS ("HCA 317/2008"). In the 2008 Writ,
 - (a) GBA claims against SHKS for damages for alleged breaches of a guarantee, alleged breaches of a collateral contract, for an alleged collateral warranty, and for alleged negligent and/or reckless and/or fraudulent misrepresentation;
 - (b) LPI claims against SHKS damages for alleged breaches of a contract dated 12th October, 2001; and
 - (c) Walton claims against SHKS for the sum of US\$3 million under a shareholders agreement and/or pursuant to the Award and damages for alleged wrongful breach of a shareholders agreement. GBA, LPI and Walton also claim against SHKS interest on any sums or damages payable, costs, and such other relief as the court may think fit.

綜合財務報表附註(續)

截至二零一零年十二月三十一日止年度

49. 或然負債(續)

(b) (續)

- (i) 於二零零八年二月二十九日,Global Bridge Assets Limited (「GBA」)、LPI及Walton Enterprises Limited (「Walton」)向新鴻基証券發出香港高等法院一般申索註明之傳訊令狀(「二零零八年令狀」)(「高等法院民事訴訟二零零八年第317宗」)。於二零零八年令狀中,
 - (a) GBA就其聲稱一項擔保之 違反、聲稱一份附屬合屬 之違反、一項聲稱附屬屬 證及聲稱疏忽及/或含數詐成份之 失實陳述而向新鴻基証券 申索賠償;
 - (b) LPI聲稱就新鴻基証券違 反日期為二零零一年十月 十二日之合約而索償;及
 - (c) Walton根據一項股東協議 及/或根據判決東協議 及/或根據判萬美元 就其聲稱錯百之 股東協議 時素時價。GBA、LPI 學 Walton亦 素應付之任何 素應付之利息 院認為合適之其他補償。

49. CONTINGENT LIABILITIES (CONT'D)

(b) (Cont'd)

(i) (Cont'd)

The 2008 Writ was served on SHKS on 29th May, 2008. It is being vigorously defended. Among other things, pursuant to a 2001 deed of waiver and indemnification, LPI (being the nominee of GBA) waived and released SHKS from any claims including any claims relating to or arising from the Interest, the IV or any transaction related thereto, covenanted not to sue, and assumed liability for and agreed to indemnify SHKS from any and all damages, losses and expenses arising from any claims by any entity or party arising in connection with the Interest, the JV or any transaction related thereto. On 24th February, 2010 the Court of Appeal struck out the claims of GBA and LPI, and awarded costs of the appeal and the strike out application as against GBA and LPI to SHKS. Subsequently, GBA, LPI and Walton sought to amend their claims which was opposed by SHKS and is pending a determination by the court. While a provision has been made for legal costs, SHK does not consider it presently appropriate to make any other provision with respect to HCA 317/2008.

(ii) On 20th December, 2007, a writ ("Mainland Writ") was issued by Cheung Lai Na (張麗娜) ("Ms. Cheung") against TACI and SHKS and was accepted by the Intermediate People's Court of Wuhan City, Hubei Province ("IPC") (湖北省武 漢市中級人民法院) [(2008) 武民商外初字第8號], claiming the transfer of a 28% shareholding in the JV, and RMB19,040,000 plus interest thereon for the period from January 1999 to the end of 2007, together with related costs and expenses. Judgement was awarded by the IPC in the favour of TACI and SHKS on 16th July, 2009 which judgement was being appealed against by Ms. Cheung. On 24th November, 2010, the Higher People's Court of Hubei Province (湖北省高級人 民法院) ordered that the case be remitted back to the IPC for retrial. While a provision has been made for legal costs, SHK does not consider it presently appropriate to make any other provision with respect to this writ.

綜合財務報表附註(續)

截至二零一零年十二月三十一日止年度

49. 或然負債(續)

(b) (續)

(i) (續)

二零零八年令狀於二零零八年五 月二十九日送達新鴻基証券。該 令狀正受強力抗辯。當中,根據 一份二零零一年豁免及彌償契 約,LPI(為GBA之代名人)已豁 免及免除新鴻基証券遭受任何申 索,包括與權益、合營公司或任 何相關交易有關或因此而引致之 任何申索,據此,LPI承諾不會 作出起訴,並承擔因與權益、合 營公司或任何相關交易有關之任 何實體或一方之任何申索而產生 之任何及所有損害賠償、損失及 費用,及同意向新鴻基証券彌償 這些損害賠償、損失及費用。於 二零一零年二月二十四日,上訴 法庭剔除GBA及LPI之申索,並 向新鴻基証券頒回上訴費用及讓 新鴻基証券取得針對GBA及LPI 的剔除申請。隨後,GBA、LPI 及Walton尋求修訂其申索,而 遭新鴻基証券所反對及等待法院 裁定。由於已為法律費用作出撥 備,故新鴻基認為現時並不適宜 就高等法院民事訴訟二零零八 年第317宗訴訟作出任何其他撥 備。

(ii) 於二零零七年十二月二十日, 張麗娜(「張女士」)已向天安及 新鴻基証券發出一項令狀(「國內 令狀」) 並已獲湖北省武漢市中 級人民法院(「中級人民法院」) 受理[(二零零八)武民商外初 字第8號],內容是申索轉讓合 營公司之28%股權,及人民幣 19.040.000 元連同由一九九九 年一月起計至二零零七年底之利 息以及相關費用及開支。中級人 民法院於二零零九年七月十六日 判决天安及新鴻基証券勝訴,張 女士已提出上訴,反對該判決。 於二零一零年十一月二十四日, 湖北省高級人民法院裁定該案發 回中級人民法院重審。由於已為 法律費用作出撥備,故新鴻基認 為現時並不適宜就此令狀作出任 何其他撥備。

49. CONTINGENT LIABILITIES (CONT'D)

(b) (Cont'd)

- (iii) On 4th June, 2008, a writ of summons was issued by TACI and SHKS in the High Court of Hong Kong against Ms. Cheung ("HK Writ"), seeking declarations that (a) Ms. Cheung is not entitled to receive or obtain the transfer of 28% or any of the shareholding in the JV from TACI and SHKS; (b) Ms. Cheung is not entitled to damages or compensation; (c) Hong Kong is the proper and/or the most convenient forum to determine the issue of Ms. Cheung's entitlement to any shareholding in the JV; (d) further and alternatively, that Ms. Cheung's claim against TACI and SHKS in respect of her entitlement to the shareholding in the JV is scandalous, vexatious and/or frivolous; and (e) damages, interest and costs as well as further or other relief (together with related costs and expenses). The HK Writ was not served on Ms. Cheung and lapsed on 3rd June, 2009. A further writ of summons was issued by TACI and SHKS in the High Court of Hong Kong against Ms. Cheung on 4th June, 2009 ("2nd HK Writ") seeking the same relief as the HK Writ. The 2nd HK Writ expired on 3rd June, 2010, and a further writ of summons was issued by TACI and SHKS in the High Court of Hong Kong against Ms. Cheung on 4th June, 2010. SHK does not consider it presently appropriate to make any provision with respect to this action.
- (c) Pursuant to the Share Sale Agreement, pending the release of any securities, guarantees or indemnities given by or binding upon AOL in respect of any liability of the Disposal Group, the Purchaser shall indemnify AOL against all amounts paid by them after completion pursuant to any such securities, guarantees and indemnities. The following guarantees and performance bonds have not been released as at 31st December, 2010:

Corporate guarantees were given by AOL to a bank in connection with banking facilities granted to the Disposal Group with an aggregate amount of HK\$20.0 million at 31st December, 2010 (2009: HK\$20.0 million). As at 31st December, 2010, the banking facilities granted to the Disposal Group subject to the corporate guarantees given to the bank by AOL were utilised to the extent of approximately HK\$4.9 million for the issuance of bank guarantees and performance bonds (2009: HK\$4.0 million).

綜合財務報表附註(續)

截至二零一零年十二月三十一日止年度

49. 或然負債(續)

(b) (續)

- (iii) 於二零零八年六月四日,天安及 新鴻基証券於香港高等法院向張 女士發出傳訊令狀(「香港令狀」) 以尋求以下聲明:(a)張女士沒 有權利取得或獲取由天安及新鴻 基証券轉讓之28%或任何合營公 司之股份持有權;(b)張女士沒 有權利獲得損害賠償或賠償;(c) 香港乃合適及/或最適宜之訴訟 地以決定張女士對合營公司之任 何股份持有之享有權之爭論;(d) 再者及交替地,就張女士對合營 公司之股份持有之享有權,其對 天安及新鴻基証券所提出之申索 乃屬惡意中傷、琑屑無聊及/或 無理纏擾;及(e)損害賠償、利 息及開支以及進一步或其他補償 (包括相關開支及費用)。香港令 狀未曾送達張女士及於二零零九 年六月三日失去時效。於二零零 九年六月四日,天安及新鴻基証 券於香港高等法院向張女士再發 出傳訊令狀(「第二香港令狀」)以 尋求與香港令狀相同的補償。第 二香港令狀於二零一零年六月三 日到期。於二零一零年六月四 日,天安及新鴻基証券於香港高 等法院向張女士再發出傳訊令 狀。新鴻基並不認為現在乃適當 時候就此訴訟作出任何撥備。
- (c) 根據股份銷售協議,待AOL就已售出 集團之任何責任給予或受約束之任何 保證、擔保或彌償保證獲解除後,買 方須向AOL給予彌償保證,使其於完 成後根據任何該等保證、擔保及彌償 保證所支付之所有款項均可獲彌償。 下列擔保及履約保證金於二零一零年 十二月三十一日尚未解除:

於二零一零年十二月三十一日,AOL 就已售出集團獲提供銀行信貸而向一間銀行提供公司擔保,其總金額為20.0百萬港元(二零零九年:20.0百萬港元)。於二零一零年十二月三十一日,由AOL向銀行提供公司擔保而授予已售出集團之銀行信貸已被動用約4.9百萬港元(二零零九年:4.0百萬港元),作為出具銀行擔保函及提供履約保證金。

49. CONTINGENT LIABILITIES (CONT'D)

(c) (Cont'd)

As at 31st December, 2010, AOL has an outstanding guarantee in favour of a third party in connection with a medical contract entered into by a company within the Disposal Group. The annual value of this medical contract amounts to approximately HK\$42.2 million in 2010.

(d) Pursuant to the Share Sale Agreement, AOL has given certain warranties and indemnities to the Purchaser which the Purchaser may rely on for any breaches. AOL has signed a tax deed to indemnify the Purchaser for tax liabilities of the Disposal Group prior to completion which have not been provided for in the closing account of the Disposal Group as at 30th November, 2010. The time claim for claims under the tax deed shall be 7 years from completion and in respect of most other claims, effectively within 12 months from completion.

The Company charged guarantee fees to subsidiaries at market related rates on an annual basis for the guarantees given on banking facilities. Facilities amounting to HK\$1,833.6 million (2009: HK\$1,791.7 million) were utilised at the end of the reporting period.

50. CAPITAL COMMITMENTS

Capital expenditure contracted but not provided for in the consolidated

financial statements

Capital expenditure authorised but not contracted for

已簽約但未在綜合財務 報表撥備的 資本開支

已授權但未訂約的 資本開支

綜合財務報表附註(續)

截至二零一零年十二月三十一日止年度

49. 或然負債(續)


(c) (續)

於二零一零年十二月三十一日,AOL 有一項提供予第三方的未到期擔保, 涉及已售出集團內一間公司所訂立的 醫療合同。該醫療合同於二零一零年 之年度價值約為42.2百萬港元。

(d) 根據股份銷售協議,AOL已向買方作出若干保證及彌償保證,買方可據此在出現違約時獲得保障。AOL已簽訂稅項契約,以就並未於二零一零年十一月三十日的已售出集團完成前稅項負債,向買方作出彌償保證。根據稅項契約索償的有期索償權為完成起計七年,至於大部分其他索償則為完成起計12個月內有效。

本公司就所作出之銀行信貸擔保按照有關市場比率每年向該等附屬公司收取擔保費。於報告期末,信貸擔保1,833.6百萬港元(二零零九年:1,791.7百萬港元)已獲動用。

50. 資本承擔



The Company did not have any significant capital commitments at 31st December, 2010 and 2009.

於二零一零年及二零零九年十二月三十一 日,本公司並無任何重大資本承擔。

51. OPERATING LEASE ARRANGEMENTS

The Group as lessee

綜合財務報表附註(續)

截至二零一零年十二月三十一日止年度

51. 經營租約安排

本集團作為承租人

The Group 本集團 2010 2009 二零一零年 二零零九年 **HK\$ Million** HK\$ Million 百萬港元 百萬港元 216.7 199.7 8.6 7.2 225.3 206.9

Minimum lease payments under operating leases recognised for the year Land and buildings
Others

於本年度確認有關經營 租約之最低租約款項 土地及樓宇 其他

At the end of the reporting period, the Group had commitments for future minimum lease payments under non-cancellable operating leases which fall due as follows:

於報告期末,本集團根據不可撤銷經營租 約而於下列期間到期支付之日後承擔最低 租約款項如下:

1 /1 2 /2 0 0 0

The Group 本集團

31/12/	2010	31/12	/2009
二零一零年十二	二月三十一日	二零零九年十	二月三十一日
Land and		Land and	
Buildings	Others	Buildings	Others
土地及樓宇	其他	土地及樓宇	其他
HK\$ Million	HK\$ Million	HK\$ Million	HK\$ Million
百萬港元	百萬港元	百萬港元	百萬港元
138.6	7.9	174.1	3.8
209.3	2.2	148.6	1.3
155.1	-	9.0	-
503.0	10.1	331.7	5.1

Within one year — 年內
In the second to fifth year inclusive (包括首尾兩年)
Over five years — 五年以上

Operating lease payments represent rental payable by the Group for its office premises, elderly care homes, medical centres and office equipment. Leases are generally negotiated for terms ranging from one to ten years.

The Group as lessor

Property rental income earned during the year was HK\$151.5 million (2009: HK\$149.0 million). The property held has committed tenants whose tenancy agreements expire or are terminable over the next three years.

經營租約付款指本集團就其辦公室物業、 長者護理中心、醫療中心及辦公室設備應 付之租金。租約之年期一般議定為一至十 年不等。

本集團作為出和人

年內賺取之物業租金收入為151.5百萬港元(二零零九年:149.0百萬港元)。所持有之物業已有租戶承諾租用,該等租戶之租約協議將於未來三年內屆滿或可於未來三年內終止。

184

for the year ended 31st December, 2010

51. OPERATING LEASE ARRANGEMENTS (CONT'D)

At 31st December, 2010, the Group had contracted with tenants for the following future minimum lease payments:

綜合財務報表附註(續)

截至二零一零年十二月三十一日止年度

51. 經營租約安排(續)

於二零一零年十二月三十一日,本集團已 就下列未來最低租約款項與租戶訂立合 約:

The	Group
本	集團

	31/12/2010 二零一零年 十二月三十一日 HK\$ Million 百萬港元	31/12/2009 二零零九年 十二月三十一日 HK\$ Million 百萬港元
	114.1 65.2	125.6 67.5
Ì		

Within one year In the second to fifth year inclusive 一年內 第二至第五年 (包括首尾兩年)

The Company did not have any significant lease commitments as a lessee or lessor under non-cancellable operating leases at 31st December, 2010 and 2009.

52. RETIREMENT BENEFIT SCHEMES

The Group operates defined contribution retirement benefit schemes for all qualifying employees in Hong Kong. The assets of the schemes are held separately from those of the Group under provident funds managed by independent trustees.

The retirement benefit cost charged to the consolidated income statement represents contributions paid and payable to the fund by the Group at rates specified in the rules of the schemes. Where there are employees who leave the schemes prior to vesting fully in the contributions, in accordance with the terms of the schemes, the contributions payable by the Group are reduced by the amount of forfeited employer's contributions.

At 31st December, 2010 and 2009, there were no material forfeited contributions which arose when employees left the retirement benefit schemes before they were fully vested in the contributions and which were available to reduce the contributions payable by the Group in the future years.

於二零一零年及二零零九年十二月三十一 日,本公司概無因作為承租人或出租人而 於不可撤銷經營租約項下擁有任何重大租 賃承擔。

179.3

193.1

52. 退休福利計劃

本集團為所有香港合資格僱員提供定額供 款退休福利計劃。該等計劃之資產與本集 團資產分開持有,獨立存於獨立信託公司 所管理之公積金。

自綜合收益賬扣除之退休福利開支為本集 團按計劃規則所指定比率而已付及應付供 款。倘僱員於完全達到享用退休福利前退 出計劃,則根據計劃之條款,本集團應付 的供款將扣除僱主應繳之金額。

於二零一零年及二零零九年十二月三十一日,並無僱員由於在達到可全數享用退休福利前退出該計劃以致有重大部份之僱主供款得以退回,並可將該退回款項用以減低本集團往後年度之應付供款。

52. RETIREMENT BENEFIT SCHEMES (CONT'D)

The schemes have been closed in 2000 to new employees as a consequence of the Mandatory Provident Fund Schemes Ordinance introduced by the Hong Kong Government.

From 1st December, 2000 onwards, new staff in Hong Kong joining the Group are required to join the Mandatory Provident Fund Scheme ("MPF Scheme"). The Group is required to contribute 5% of the employees' salaries, while the employees are required to contribute 5% of their salaries to the MPF Scheme.

During the year, 1.2 million shares (2009: 0.9 million shares) of SHK were awarded to selected employees or directors of the SHK group ("Selected Grantees") under the employee ownership scheme of SHK ("EOS"). The fair value of the services rendered as consideration of the shares awarded during the year was HK\$8.3 million (2009: HK\$3.8 million) which will be amortised to the consolidated income statement during the vesting period. The amount expensed during the year was HK\$9.2 million (2009: HK\$7.1 million).

綜合財務報表附註(續)

截至二零一零年十二月三十一日止年度

52. 退休福利計劃(續)

由於香港政府推行強制性公積金計劃條例,故此本集團於二零零零年起不再為新 僱員提供上述計劃。

自二零零年十二月一日起,凡於香港新加盟本集團之員工按規定均須加入強制性公積金計劃(「強積金計劃」)。本集團及僱員各自須向強積金計劃作出相當於僱員薪金5%之供款。

於本年度,根據新鴻基僱員股份擁有計劃 (「僱員股份擁有計劃」)分別向新鴻基集團 特定僱員或董事(「特定承授人」)獎授1.2 百萬股(二零零九年:0.9百萬股)新鴻基 股份。本年度作為獎授股份代價之所提供 服務之公平價值為8.3百萬港元(二零零九年:3.8百萬港元),將於歸屬期內於綜合 收益賬攤銷。年內支銷之金額為9.2百萬 港元(二零零九年:7.1百萬港元)。

53. PLEDGE OF ASSETS

At the end of the reporting period, certain of the Group's investment properties, hotel property, land and buildings and properties held for sale with an aggregate carrying value of HK\$5,751.8 million (2009: HK\$4,769.6 million). bank deposit of HK\$98.0 million (2009: HK\$136.0 million), listed investments belonging to the Group with fair values of HK\$1.4 million (2009: HK\$2,977.6 million*) and listed investments belonging to margin clients with fair values of HK\$1,941.5 million** (2009: HK\$1,277.2 million) together with certain securities in respect of a listed subsidiary with a carrying value of HK\$1,506.5 million (2009: HK\$1,448.3 million), were pledged to secure loans and general banking facilities to the extent of HK\$3,438.4 million (2009: HK\$3,841.7 million) granted to the Group. Facilities amounting to HK\$2,141.2 million (2009: HK\$2.188.7 million) were utilised at the end of the reporting period.

At the end of the reporting period, a bank deposit of HK\$1.5 million (2009: HK\$1.6 million) was pledged to secure a guarantee facilities issued to third parties by a bank to extent of HK\$2.0 million (2009: HK\$2.0 million).

The share of a subsidiary was also pledged for the bonds issued by the Group (note 43).

At the end of the reporting period, the Company had a bank deposit of HK\$98.0 million (2009: HK\$136.0 million) to secure a loan of HK\$91.8 million (2009: HK\$117.1 million) granted by a bank to a subsidiary.

- * The amount at 31st December, 2009 mainly representing a portion of shares in a listed associate owned by the Group with a carrying value of HK\$3,927.3 million. The pledge of the shares of the listed associate had been released during the year.
- ** Based on the agreement terms, the Group is able to repledge clients' securities for margin financing arrangement with other financial institutions under governance of the Securities and Future Ordinance.

綜合財務報表附註(續)

截至二零一零年十二月三十一日止年度

53. 資產抵押

於報告期末,本集團賬面總值5,751.8百 萬港元(二零零九年:4,769.6百萬港元) 之若干投資物業、酒店物業、土地與樓宇 及待出售物業、98.0百萬港元(二零零九 年:136.0百萬港元)之銀行存款、公平 價值1.4百萬港元(二零零九年:2,977.6 百萬港元*)之屬於本集團之上市投資及 公平價值為1.941.5百萬港元**(二零零九 年:1,277.2百萬港元)之屬於孖展客戶之 上市投資連同一間上市附屬公司賬面值 1.506.5百萬港元(二零零九年:1.448.3百 萬港元)之若干證券,已用作本集團所獲 3,438.4百萬港元(二零零九年: 3,841.7百 萬港元)之貸款及授予本集團之一般銀行 信貸之抵押。於報告期末,已提用信貸額 2,141.2百萬港元(二零零九年:2,188.7百 萬港元)。

於報告期末,一項1.5百萬港元(二零零九年:1.6百萬港元)之銀行存款已用作抵押一項2.0百萬港元(二零零九年:2.0百萬港元)額度之銀行向第三者所作出之擔保。

一間附屬公司之股份亦用作本集團所發行 債券之抵押品(附註43)。

於報告期末,本公司之銀行存款98.0百萬港元(二零零九年:136.0百萬港元)已作為銀行向一間附屬公司所授出91.8百萬港元(二零零九年:117.1百萬港元)貸款之擔保。

- * 於二零零九年十二月三十一日之金額主要指本 集團所擁有之一間上市聯營公司之部份股份, 其賬面值為3,927.3百萬港元。上市聯營公司之 股份抵押已於年內解除。
- ** 根據協議條款,本集團可以在證券及期貨條例 監管下,以就證券放款安排下之客戶證券再次 抵押予其他財務機構。

截至二零一零年十二月三十一日止年度

54. RELATED PARTY TRANSACTIONS AND BALANCES

During the year, the Group entered into following significant transactions with related parties.

(a) Summary of transactions

54. 關連人士交易及結餘

年內,本集團與關連人士訂立以下重大交易:

(Income)/Expense

(a) 交易概要

		(Income)/Expense (收入)/支出		
			2010	2009
			二零一零年	二零零九年
		Note	HK\$ Million	HK\$ Million
		附註	百萬港元	百萬港元
A holding company	一間控股公司			
Share of management service	應佔管理服務費用			
expenses (note)	(附註)		17.0	15.4
Share of administrative expenses (note)	應佔行政費用 (附註)		0.9	0.8
Rent, property management and	租金、物業管理及		0.9	0.0
air-conditioning fees (note)	空調費(附註)		(4.7)	(3.8)
Insurance premium	保險費		(0.6)	(0.7)
·				
Fellow subsidiaries	同系附屬公司			
Consultancy fee income	顧問費收入		(1.2)	(1.2)
Bond and short-term loan interest expense	债券及短期貸款利息 開支	(;)	30.6	43.6
Brokerage income	三	(i)	(1.2)	(1.5)
Facility arrangement fee	融資安排手續費		2.0	0.4
	1902/2/1/1/4/2/2/			0
Jointly controlled entities	共同控制企業			
Administration, management	行政、管理及			
and consultancy fees	顧問費		(11.1)	(6.7)
Property management and air-conditioning fees and other	物業管理及空調費 以及其他物業相關			
property related service fee	服務費		(14.0)	(13.9)
Administration and staff support	行政及員工		(11.0)	(13.3)
fees	支援費用		0.6	0.6
Rental expenses	租金開支		10.8	12.2
A * . 6	144 火 八 二			
Associates Loan arrangement fee, placement	聯營公司 貸款安排手續費、			
fee and underwriting fee	配售費及包銷費		(39.7)	(2.5)
Interest income	利息收入		(18.4)	(6.1)
Insurance premium	保險費		(1.3)	_
Rent, property management,	租金、物業管理及			
air-conditioning fees and other	空調費以及其他		(0.0)	(2)
related service fees	相關服務費		(0.4)	(0.4)
Facility arrangement fee Rent paid	融資安排手續費 已付租金		0.9 1.0	1.2
Kent palu	口门但玉		1.0	1.2

Note: Apart from the tenancy agreement entered into by a subsidiary of the Company and the Sharing of Administrative Services and Management Services Agreement entered into by the Company with the holding company, none of the above related party transactions constitutes a discloseable connected transaction as defined in the Rules Governing the Listing of Securities on The Stock Exchange of Hong Kong Limited.

附註:除本公司一間附屬公司訂立之租賃協議 以及本公司與控股公司訂立之行政服務 及管理服務分攤協議外,以上關連人士 交易並不屬於香港聯合交易所有限公司 證券上市規則所界定之須予披露關連交 易。

綜合財務報表附註(續)

截至二零一零年十二月三十一日止年度

for the year ended 31st December, 2010

54. RELATED PARTY TRANSACTIONS AND BALANCES (CONT'D)

(b) Key management personnel compensation

(b) 主要管理層人員酬金

54. 關連人士交易及結餘(續)

2010	2009
二零一零年	二零零九年
HK\$ Million	HK\$ Million
百萬港元	百萬港元
34.1	24.5
0.4	0.4
34.5	24.9

Short term benefits	短期福利
Post-employment benefits	退休福利

Certain key management personnel of the Group received remuneration from the Company's holding company or its wholly-owned subsidiary. The holding company provided management services to the Group and charged the Group a fee, which has been included in the share of management service expenses as disclosed above in part (a) of this note, for services provided by those personnel as well as others who are not key management personnel of the Group.

The management service fee is calculated by reference to the time devoted by the management personnel on the affairs of the Group and can be apportioned to the above key management personnel. The total of such apportioned amounts, which has been included in the key management personnel compensation above for 2010, is HK\$11.5 million (2009: HK\$7.0 million).

(c) At the end of the reporting period, the Group and the Company had the following material balances with related parties:

本集團若干主要管理人員從本公司控 股公司或其全資附屬公司收取酬金。 控股公司向本集團提供收取費用的管 理服務,該費用已披露在此附註(a)部 份之應佔管理服務費用中,此管理服 務由該等主要管理人員及其他非本集 團主要管理人員所提供。

計算管理費用以管理人員於本集團事 務上所使用的時間作為參考,及可以 分配至該等主要管理人員。該等分 配總額於二零一零年共11.5百萬港元 (二零零九年:7.0百萬港元),已包 括於以上主要管理人員報酬內。

(c) 於報告期末,本集團及本公司與關連 人士有以下重大結餘:

The Company

rne Group			ine Co	mpany
	本缜	集團	本位	2 亩
	31/12/2010	31/12/2009	31/12/2010	31/12/2009
	二零一零年	二零零九年	二零一零年	二零零九年
	十二月三十一日	十二月三十一日	十二月三十一日	十二月三十一日
	HK\$ Million	HK\$ Million	HK\$ Million	HK\$ Million
	百萬港元	百萬港元	百萬港元	百萬港元
	(24.9)	(16.5)	(22.1)	(14.2)
	53.9	109.7	_	_
	7.6	3.6	_	_
	(1,255.7)	(2,059.0)	_	-
	(1,219.1)	(1,962.2)	(22.1)	(14.2)

一間控股公司 A holding company 聯營公司 Associates lointly controlled entities 共同控制企業 同系附屬公司 Fellow subsidiaries

截至二零一零年十二月三十一日止年度

54. RELATED PARTY TRANSACTIONS AND BALANCES (CONT'D)

54. 關連人士交易及結餘(續)

(c) (Cont'd)

(c) (續)

The above amounts are included in the statement of financial position of the Group and the Company in the following ways:

上述金額乃以下列方式於本集團及本 公司之財務狀況表內入賬:

				iroup 集團	The Company 本公司	
			31/12/2010	31/12/2009	31/12/2010	31/12/2009
			二零一零年	二零零九年	二零一零年	二零零九年
		Notes	十二月三十一日 HK\$ Million	十二月三十一日 HK\$ Million	十二月三十一日 HK\$ Million	十二月三十一日 HK\$ Million
		附註	百萬港元	百萬港元	百萬港元	百萬港元
Trade and other receivables	貿易及其他應收款項		2.0	1.3	-	-
Amounts due from associates	聯營公司欠款	(ii)	114.6	123.4	-	-
Amount due from a jointly	一間共同控制企業	()		2.0		
controlled entity	欠款 貿易及其他應付款項	(v)	7.7	3.9	-	_
Trade and other payables Amount due to a holding	大一間控股公司		(0.1)	(0.1)	_	_
company	款項	(v)	(24.9)	(16.5)	(22.1)	(14.2)
Amounts due to associates	欠聯營公司款項	(iii)	(61.2)	(13.7)	_	-
Amounts due to jointly	欠共同控制企業					
controlled entities	款項	(v)	(0.1)	(0.3)	-	-
Amounts due to fellow	欠同系附屬公司					
subsidiaries	款項	(iv)	(757.1)	(1,560.2)	-	-
Bonds held by a fellow	一間同系附屬公司持有 之債券	(;)	(E00.0)	(500.0)		
subsidiary	と 限分	(i)	(500.0)	(500.0)		
			(1,219.1)	(1,962.2)	(22.1)	(14.2)
			(1,21311)	(1,302.2)	(2211)	(17.2)

- (d) During the year, a short-term loan of HK\$800.0 million was repaid to a fellow subsidiary.
- (e) During the year, a short-term loan of HK\$332.0 million was repaid by an associate and a short-term loan of HK\$310.4 million was advanced to an associate. The loan advanced of HK\$269.4 million, which was unsecured and carried interest at 12% per annum, was fully repaid during the year. The remaining loan advanced of HK\$41.0 million, which was unsecured and carried interest at 8% per annum, is repayable on 30th November, 2011.
- (f) At 31st December, 2010, guarantees for banking facilities of HK\$1,661.0 million (2009: Nil) was granted to a jointly controlled entity.

- (d) 年內,已向一間同系附屬公司償還 800.0百萬港元之短期貸款。
- (e) 年內,一間聯營公司已償還332.0百萬港元之短期貸款,並向一間聯營公司墊支310.4百萬港元之短期貸款。所墊支貸款269.4百萬港元為無抵押及按年利率12厘計息,並已於年內全數償還。所墊支貸款餘額41.0百萬港元為無抵押及按年利率8厘計息,並須於二零一一年十一月三十日償還。
- (f) 於二零一零年十二月三十一日,銀行信貸擔保1,661.0百萬港元(二零零九年:無)已授予一間共同控制企業。

ND BALANCES 54. 關連人士交易及結餘(續)

54. RELATED PARTY TRANSACTIONS AND BALANCES (CONT'D)

Notes:

- Details of the bonds are disclosed in note 43 to the consolidated financial statements.
- (ii) These amounts due from associates are unsecured, non-interest bearing and repayable on demand, except for an unsecured shortterm loan to an associate of HK\$41.0 million which bears interest at 8% per annum and is due for repayment on 30th November, 2011.
- (iii) The amounts due to associates are unsecured, non-interest bearing and repayable on demand, except for an unsecured loan due to an associate of HK\$47.1 million, which bears interest at 4.25% per annum and is repayable in November 2012.
- (iv) The amounts due to fellow subsidiaries included loans of HK\$750.0 million drawn under a revolving loan facility of HK\$1,750.0 million granted by a fellow subsidiary to the Group. The facility will expire on 2nd March, 2012. The loans drawn under the facility carries interest at 2% above HIBOR per annum.
- The amounts due from (to) jointly controlled entities and a holding company are unsecured, non-interest bearing and repayable on demand

附註:

(i) 債券詳情於綜合財務報表附註43披露。

綜合財務報表附註(續)

截至二零一零年十二月三十一日止年度

- (ii) 該等聯營公司欠款為無抵押、免息及須於要求 時償還,惟授予一間聯營公司之41.0百萬港元 無抵押短期貸款按每年8厘計息除外,此筆貸 款須於二零一一年十一月三十日償還。
- (iii) 欠聯營公司款項為無抵押、免息及須於要求時 償還,惟欠一間聯營公司之47.1百萬港元無抵 押貸款按每年4.25厘計息除外,此筆貸款須於 二零一二年十一月償還。
- (iv) 欠同系附屬公司款項,包括有總值750.0百萬港元的貸款,是提取自一間同系附屬公司授予本集團為數1,750.0百萬港元的循環貸款信貸,該信貸將於二零一二年三月二日到期。於此信貸下提取之貸款按年利率香港銀行同業拆息加2厘計息。
- (v) 該等欠自(欠)共同控制企業及一間控股公司款 項為無抵押、免息及於要求時償付。

55. MATURITY PROFILE OF TERM ASSETS AND 55. 有期資產及負債到期分析 LIABILITIES

31/12/2010 二零一零年十二月三十一日 Within After 3 months 1 year to On demand Total 3 months to 1 year 5 years 5 years 三個月內 三個月至一年 一年至五年 五年後 按要求償還 總計 **HK\$ Million HK\$ Million HK\$ Million HK\$ Million HK\$ Million HK\$ Million** 百萬港元 百萬港元 百萬港元 百萬港元 百萬港元 百萬港元 **Assets** 資產 銀行定期存款 Fixed deposits with banks 1,767.5 282.4 2.049.9 私人財務客戶貸款及 Loans and advances to consumer finance customers 墊款 452.6 787.3 2,176.5 2,246.5 260.3 5,923.2 Bonds included in financial 計入透過損益賬按 assets at fair value through 公平價值處理之 金融資產之債券 128.9 profit or loss 103.4 25.5 Treasury bills 國庫券 7.8 7.8 Term loans 有期貸款 317.6 43.7 341.4 702.7 Liabilities 負債 Bank and other borrowings 銀行及其他借貸 246.4 1,727.3 678.8 2,912.7 5,565.2 Mandatory convertible notes 強制性可換股票據 32.6 45.9 78.5 債券 500.0 500.0 Bonds Short-term loan due to a fellow 欠一間同系附屬公司之 短期貸款 750.0 subsidiary 750.0

截至二零一零年十二月三十一日止年度

55. MATURITY PROFILE OF TERM ASSETS AND LIABILITIES (CONT'D)

55. 有期資產及負債到期分析(續)

		31/12/2009 二零零九年十二月三十一日						
		On demand 按要求償還 HK\$ Million 百萬港元	Within 3 months 三個月內 HK\$ Million 百萬港元	3 months to 1 year 三個月至一年 HK\$ Million 百萬港元	1 year to 5 years 一年至五年 HK\$ Million 百萬港元	After 5 years 五年後 HK\$ Million 百萬港元	Total 總計 HK\$ Million 百萬港元	
Assets	資產							
Fixed deposits with banks Loans and advances to consumer	銀行定期存款	-	247.5	-	-	-	247.5	
finance customers	私人財務客戶貸款及 墊款	550.6	741.6	1,546.9	1,923.4	199.4	4,961.9	
Bonds included in financial assets at fair value through	計入透過損益賬按 公平價值處理之							
profit or loss	金融資產之債券	-	- 7.0	-	27.2	52.4	79.6	
Treasury bills Term loans	國庫券 有期貸款	260.7	7.8 144.7	210.6	_	_	7.8 616.0	
Liabilities	負債							
Bank and other borrowings	銀行及其他借貸	11.0	1,012.8	2,074.5	1,141.5	-	4,239.8	
Bonds Short-term loan due to a fellow	债券 欠一間同系附屬公司之	_	_	_	500.0	_	500.0	
subsidiary	短期貸款	-	1,550.0	-	-	-	1,550.0	

The above tables list out assets and liabilities based on the contractual maturity and the assumption that the repayment on demand clause will not be exercised. Loans and receivables are stated before impairment allowances. Overdue assets are reported as on demand. 上表載列之資產及負債僅按合約期限及假 設按要求償還條款不會獲行使而列出。所 列載之貸款及應收款項金額尚未扣除減值 撥備。逾期資產呈報為「按要求償還」。

綜合財務報表附註(續)

截至二零一零年十二月三十一日止年度

56. PARTICULARS OF PRINCIPAL SUBSIDIARIES

Particulars of the Company's principal subsidiaries at 31st December, 2010 which have their principal place of operations in Hong Kong are set out below:

56. 主要附屬公司資料

於二零一零年十二月三十一日,本公司主 要業務所在地位於香港之主要附屬公司資 料如下:

	Paid up issued	h	tion of nominal 佔已發行股 ^z eld by					
Subsidiaries 附屬公司	ordinary share capital 繳足已發行 普通股本	Sub 本	Company/ sidiaries 公司/ 公司持有 2009 二零零九年	to th	ributable ne Group 集團應佔 2009 二零零九年	Principal activity 主要業務		
	HK\$ 港元	%	%	%	%			
Alaston Development Limited	US\$1 1美元	100	100	100	100	Property holding 持有物業		
Allied Overseas Limited (formerly known as Quality HealthCare Asia Limited)** Allied Overseas Limited (前稱卓健亞洲有限公司)**	20,696,260	70	64	70	64	Investment holding 投資控股		
Allied Real Estate Agency Limited 聯合地產代理有限公司	2	100	100	100	100	Real estate agency 地產代理		
AP Administration Limited	2	100	100	100	100	Provision of management and consultancy services 提供管理及顧問服務		
AP Corporate Services Limited	2	100	100	100	100	Provision of corporate services 提供公司服務		
AP Development Limited 聯合地產發展有限公司	2	100*	100*	100	100	Investment holding 投資控股		
AP Diamond Limited	US\$1 1美元	100	100	100	100	Property trading and holding 物業買賣及持有物業		
AP Emerald Limited	US\$1 1美元	100	100	100	100	Investment holding 投資控股		
AP Finance Limited	2	100	100	100	100	Money lending 借貸		
AP Property Management Limited	2	100	100	100	100	Building management 樓宇管理		

截至二零一零年十二月三十一日止年度

Subsidiaries 附屬公司	Paid up issued ordinary share capital 繳足已發行 普通股本	h the C Sub 本	tion of nominal 佔已發行股本 eld by Company/ sidiaries 公司/ 公司持有	本面值之比例 attr to tl	capital ibutable ne Group 長團應佔 2009	Principal activity 主要業務	
	HK\$ 港元	二零一零年	二零零九年	二零一零年	二零零九年%		
Attractive Gain Limited (formerly known as Quality HealthCare Pro-Health Limited) Attractive Gain Limited (前稱卓健保康有限公司)	100	100	100	70	64	Investment holding 投資控股	
Best Melody Development Limited 高韻發展有限公司	5,000	100	100	100	100	Property holding 持有物業	
Conrad Services Limited	1	100	100	100	100	Building maintenance and cleaning services 樓宇保養及清潔服務	
First Asian Holdings Limited 亞洲第一集團有限公司	2	100	100	36	36	Asset holding 持有資產	
Florich Development Limited 景資發展有限公司	10,000	100	100	100	100	Investment holding 投資控股	
Front Sail Limited 拓航有限公司	5,000	100	100	100	100	Property holding 持有物業	
Gilmore Limited	2	100	100	100	100	Property holding 持有物業	
Gloxin Limited	2	100	100	63	62	Investment holding 投資控股	
Hillcrest Development Limited	20	100	100	100	100	Property holding 持有物業	
Hi-Link Limited	200	100	100	100	100	Investment holding 投資控股	
Hong Kong Dementia Services Limited 香港老年癡呆症服務有限公司	US\$1 1美元	100	100	70	64	Provision of elderly care services 提供護老服務	
Integrated Custodian Limited	2	100	100	100	100	Property holding 持有物業	

截至二零一零年十二月三十一日止年度

Subsidiaries	Paid up issued ordinary share capital 繳足已發行	h the C Sub	tion of nominal 佔已發行股 ² eld by Company/ sidiaries 公司/	本面值之比例 attr	capital ibutable ne Group	Principal activity	
附屬公司	普通股本 HK\$ 港元		公司持有 2009 二零零九年 %		製應佔 2009 二零零九年 %	主要業務	
Itso Limited	2	100	100	63	62	Securities trading 證券買賣	
Jaffe Development Limited	US\$1 1美元	100	100	100	100	Property holding 持有物業	
Kalix Investment Limited	2	100	100	100	100	Property holding 持有物業	
King Policy Development Limited 勁鵬發展有限公司	2	100	100	100	100	Property holding 持有物業	
Lexshan Nominees Limited 歷山代理人有限公司	2	100	100	63	62	Nominee services 代理人服務	
Macdonnell (Nominees) Limited	10,000	100	100	63	62	Investment holding 投資控股	
Mainford Investment Limited 銘福投資有限公司	1	100	100	100	100	Property holding 持有物業	
Maxplan Investment Limited 鋭騰投資有限公司	2	100	100	100	100	Securities trading 證券買賣	
Mightyton Limited	10,000	100	100	100		Property holding 持有物業	
Oakfame Investment Limited 幹美投資有限公司	2	100	100	63		Investment holding 投資控股	
Ontone Limited 安通建業有限公司	2	100	100	100	100	Hotel operations and property holding 酒店業務及持有物業	
Plentiwind Limited	2	100	100	63	62	Futures trading 期貨買賣	
Polyking Services Limited 栢麗服務有限公司	2	100	100	65	65	Building maintenance and cleaning services 樓字保養及清潔服務	
Protech Property Management Limited 保得物業管理有限公司	5,000	100	100	65	65	Building management 樓宇管理	

截至二零一零年十二月三十一日止年度

Subsidiaries 附屬公司	Paid up issued ordinary share capital 繳足已發行 普通股本 HK\$ 港元	h the C Sub 本	tion of nominal 佔已發行股 ² eld by Company/ sidiaries 公司/ 公司持有 2009 二零零九年 %	attr to th	capital ibutable ne Group 集團應佔 2009 二零零九年 %	Principal activity 主要業務
Quick Art Limited	3,540,000	100	100	63	62	Share trading 證券買賣
San Pack Properties Limited 山栢置業有限公司	10	100	100	100	100	Property holding 持有物業
Scienter Investments Limited	20	100	100	63	62	Share trading 證券買賣
Senior Care Limited (formerly known as Quality HealthCare Man Kee Elderly Limited) 善頤護理有限公司(前稱卓健 者安萬基有限公司)	1,000	100	100	70	64	Provision of elderly care services 提供護老服務
Senior Care Elderly Limited (formerly known as QHES Limited) Senior Care Elderly Limited (前稱卓健者安有限公司)	US\$1 1美元	100	100	70	64	Provision of elderly care services 提供護老服務
Senior Care Nursing Home Limited (formerly known as Quality HealthCare Nursing Home Limited) 善頤護老有限公司(前稱卓健 者安護老有限公司)	1,000	100	100	70	64	Provision of elderly care services 提供護老服務
SHK Finance Limited 新鴻基財務有限公司	150,000,000	100	100	36	36	Money lending 借貸
SHK Financial Data Limited 新鴻基財經資訊有限公司	100	51	51	32	32	Financial information services 財經資訊服務
SHK Fund Management Limited 新鴻基投資管理有限公司	62,000,000	100	100	63	62	Funds marketing and investment advising 基金市場策劃及投資顧問
SHK Investment Services Limited	1,000,000	100	100	63	62	Asset holding and leasing 資產投資及租賃
SHK Online (Securities) Limited 新鴻基科網(証券)有限公司	40,000,000	100	100	63	62	Online securities broking and margin financing 網上證券經紀及證券放款

截至二零一零年十二月三十一日止年度

	Proportion of nominal value of issued capital Paid up 佔已發行股本面值之比例 issued held by									
Subsidiaries 附屬公司	ordinary share capital 繳足已發行 普通股本 HK\$	the Company/ Subsidiaries 本公司/ 附屬公司持有 2010 2009 二零一零年 二零零九年 % %		to th	ributable ne Group 集團應佔 2009 二零零九年	Principal activity 主要業務				
	港元									
SHK Online Limited 新鴻基科網有限公司	20,000,000	100	100	63	62	Investment holding 投資控股				
SHK Pearl River Delta Investment Company Limited 新鴻基珠江三角洲投資 有限公司	75,000,000	100	100	63	62	Investment holding 投資控股				
Shun Loong Forex Company Limited 順隆外滙有限公司	32,000,000	100	100	63	62	Leveraged foreign exchange dealing and broking 槓桿外匯買賣及經紀				
Shun Loong Futures Limited 順隆期貨有限公司	15,000,000	100	100	63	62	Futures and options dealing 期貨及期權買賣				
Shun Loong Holdings Limited 順隆集團有限公司	200,000,000	100	100	63	62	Investment holding 投資控股				
Shun Loong Securities Company Limited 順隆證券行有限公司	50,000,000	100	100	63	62	Securities broking and share margin financing 證券經紀及證券放款				
Sierra Joy Limited	2	100	100	100	100	Property holding 持有物業				
Splendid Gain Limited	2	100	100	63	62	Investment holding 投資控股				
Sun Hing Bullion Company Limited 新興金業有限公司	5,000,000	100	100	63	62	Bullion trading 黃金買賣				
Sun Hung Kai & Co. Limited** 新鴻基有限公司**	355,079,347	63	62	63	62	Investment holding 投資控股				
Sun Hung Kai (Nominees) Limited 新鴻基 (代理人) 有限公司	200	100	100	63	62	Nominee services 代理人服務				
Sun Hung Kai Bullion Company Limited 新鴻基金業有限公司	30,000,000	100	100	63	62	Bullion trading and investment holding 黄金買賣及投資控股				

截至二零一零年十二月三十一日止年度

Subsidiaries 附屬公司	Paid up issued ordinary share capital 繳足已發行 普通股本	h the C Sub 本 附屬	佔已發行股 ² eld by Company/ sidiaries 公司/ 公司持有	attr to tl 本隻	ibutable ne Group 長團應佔	Principal activity 主要業務		
		2010 二零一零年	2009 二零零九年	2010 二零一零年	2009 二零零九年			
	HK\$ 港元	%	%	%	%			
Sun Hung Kai Commodities Limited 新鴻基期貨有限公司	80,000,600	100	100	63	62	Commodities broking 商品期貨經紀		
Sun Hung Kai Forex Limited 新鴻基外滙有限公司	150,000,000	-	100	-	62	Foreign exchange dealing 外匯買賣		
Sun Hung Kai Insurance Consultants Limited 新鴻基保險顧問有限公司	1,000,000	100	100	63	62	Insurance broking and consultancy services 保險經紀及顧問服務		
Sun Hung Kai International Limited 新鴻基國際有限公司	10,000,000	100	100	63	62	Corporate finance services 企業融資服務		
Sun Hung Kai International Commodities Limited	25,000,000	100	100	63	62	Securities, futures and options trading 證券、期貨及股票期權 買賣		
Sun Hung Kai Investment Services Limited 新鴻基投資服務有限公司	450,000,000	100	100	63	62	Investment holding, share broking and margin financing 投資控股、證券經紀及 證券放款		
Sun Hung Kai Securities (Overseas) Limited 新鴻基證券(海外)有限公司	60,000	100	100	63	62	Investment holding 投資控股		
Sun Hung Kai Securities (Trustees) Limited 新鴻基證券(信託)有限公司	3,000,000	100	100	63	62	Provision of trustee services 信託服務		
Sun Hung Kai Securities Limited 新鴻基証券有限公司	124,898,589	100	100	63	62	Investment holding 投資控股		
Sun Hung Kai Strategic Capital Limited 新鴻基策略資本有限公司	2	100	100	63	62	Investment holding and securities trading 投資控股及證券買賣		

截至二零一零年十二月三十一日止年度

Subsidiaries 附屬公司	Paid up issued ordinary share capital 繳足已發行 普通股本	h the C Sub 本	tion of nominal 佔已發行股本 eld by Company/ sidiaries 公司/ 公司持有	本面值之比例 attr to tl	capital ibutable ne Group 長團應佔	Principal activity 主要業務	
門屬公司	日世収平	2010	2009	2010	2009	土安未份	
	HK\$ 港元	二零一零年	二零零九年 %	二零一零年	二零零九年 %		
Sun Hung Kai Structured Finance Limited 新鴻基結構融資有限公司	137,500,000	100	100	63	62	Provision of loan finance 提供貸款融資	
Sun Hung Kai Venture Capital Limited	2	100	100	63	62	Investment holding 投資控股	
Sun Hung Kai Wealth Management Limited 新鴻基優越理財有限公司	5,000,000	100	100	63	62	Financial planning and wealth management 財務策劃及資產管理	
Sun Tai Cheung Finance Company Limited 新泰昌財務有限公司	25,000,000	100	100	63	62	Financial services 金融服務	
Sun Yi Company Limited 新而有限公司	15,000,000	100	100	63	62	Futures trading 期貨買賣	
Texgulf Limited	20	100	100	63	62	Property holding 持有物業	
To Wan Development Company Limited 杜雲發展有限公司	10,000	100	100	63	62	Investment holding 投資控股	
Tung Wo Investment Company, Limited 同和投資有限公司	10,000	100	100	63	62	Investment holding 投資控股	
United Asia Finance Limited 亞洲聯合財務有限公司	137,500,000	58	58	36	36	Consumer financing 私人財務	
Wah Cheong Development Company, Limited 華昌建業有限公司	25,100,000	100	100	63	62	Investment holding 投資控股	
Wineur Secretaries Limited 偉略秘書有限公司	2	100	100	63	62	Secretarial services 秘書服務	
Yee Li Ko Investment Limited 億利高投資有限公司	58,330,000	100	100	63	62	Property holding 持有物業	

subsidiaries were incorporated in Hong Kong.

for the year ended 31st December, 2010

截至二零一零年十二月三十一日止年度

56. PARTICULARS OF PRINCIPAL SUBSIDIARIES (CONT'D)

With the exception of Alaston Development Limited, AP Diamond Limited, AP Emerald Limited, Hong Kong Dementia Services Limited, Jaffe Development Limited and Senior Care Elderly Limited, which were incorporated in the British Virgin Islands, and Allied Overseas Limited, which was incorporated in Bermuda, all the above

Particulars of the Company's principal subsidiaries at 31st December, 2010 which were incorporated and have their principal place of operations outside Hong Kong are set out below:

56. 主要附屬公司資料(續)

於二零一零年十二月三十一日,本公司在 香港以外地點註冊成立及其主要業務所在 地亦在香港以外地區之主要附屬公司資料 如下:

Subsidiaries 附屬公司	Place of incorporation/operation 註冊成立/業務所在地	Paid up issued ordinary share capital 繳足已發行 普通股本	held by the Com 本公司/附 2010 二零一零年 %	value of iss 佔已發行股 ² pany/subsidiaries	attributable	to the Group 團應佔 2009 二零零九年 %	Principal activity 主要業務
Allied Properties China Limited	Cayman Islands 開曼群島	US\$1,000 1,000美元	100*	100*	100	100	Investment holding 投資控股
Boneast Assets Limited	British Virgin Islands 英屬處女群島	US\$1 1美元	100	100	63	62	Investment holding 投資控股
Cautious Base Limited (formerly known as Quality HealthCare Holdings Limited) Cautious Base Limited (前稱Quality HealthCare Holdings Limited)	British Virgin Islands 英屬處女群島	HK\$10,000 10,000港元	100	100	70	64	Investment holding 投資控股
Constable Development S.A.	Panama 巴拿馬	US\$5 5美元	100	100	63	62	Investment holding 投資控股
Dynamic Force Investments Limited	British Virgin Islands 英屬處女群島	US\$1 1美元	100	100	63	62	Investment holding 投資控股
Hing Yip Holdings Limited 興業控股有限公司	British Virgin Islands 英屬處女群島	US\$1 1美元	100	100	63	62	Property holding 持有物業
I-Market Limited	British Virgin Islands 英屬處女群島	US\$1 1美元	100	100	63	62	Investment holding 投資控股
Kenworld Corporation	Republic of Liberia 利比里亞共和國	US\$1 1美元	100	100	100	100	Investment holding 投資控股

截至二零一零年十二月三十一日止年度

	Place of incorporation/ operation	Paid up issued ordinary share capital					
Subsidiaries 附屬公司	註冊成立/ 業務所在地	繳足已發行 普通股本	held by the Comp 本公司/附			to the Group 團應佔	Principal activity 主要業務
			2010 二零一零年	2009 二零零九年	2010 二零一零年	2009 二零零九年	
			%	%	%	%	
Lakewood Development Corporation	United States of America 美國	U\$\$1,000 1,000美元	100	100	100	100	Property held for sale 持有待出售物業
LHY Limited (formerly known as Quality HealthCare Pro-Health (BVI) Limited LHY Limited (前稱Quality HealthCare Pro-Health (BVI) Limited)		US\$1 1美元	100	100	70	64	Investment holding 投資控股
Onspeed Investments Limited	British Virgin Islands 英屬處女群島	US\$1 1美元	100	100	36	36	Investment holding 投資控股
Senior Care Holdings Limited (formerly known as Quality HealthCare Elderly Services Limited) Senior Care Holdings Limited (前稱 Quality HealthCare Elderly Services Limited)	British Virgin Islands 英屬處女群島	US\$1 1美元	100	100	70	64	Investment holding 投資控股
Shipshape Investments Limited	British Virgin Islands 英屬處女群島	US \$1 1美元	100	100	63	62	Investment holding 投資控股
SHK Absolute Return Managers Ltd	Cayman Islands 開曼群島	US\$10 10美元	100	100	63	62	Investment holding 投資控股
SHK Alternative Managers Limited	Cayman Islands 開曼群島	US\$1 1美元	100	100	63	62	Funds management 基金管理
SHK Capital Management Limited	Cayman Islands 開曼群島	US\$10 10美元	100	100	63	62	Investment holding 投資控股
SHK Dynamic Managers Ltd.	Cayman Islands 開曼群島	US\$10 10美元	100	100	63	62	Funds management 基金管理
SHK Global Managers Limited	British Virgin Islands 英屬處女群島	US\$5,000 5,000美元	100	100	63	62	Funds management 基金管理
SHK Private Equity Managers Ltd.	Cayman Islands 開曼群島	US\$10 10美元	100	100	63	62	Funds management 基金管理
SHK Quant Managers Ltd	Cayman Islands 開曼群島	US\$10 10美元	100	100	63	62	Funds management 基金管理
Sing Hing Investment Limited 誠興投資有限公司	British Virgin Islands 英屬處女群島	US\$1 1美元	100	100	63	62	Property holding 持有物業

截至二零一零年十二月三十一日止年度

	Place of incorporation/ operation	Paid up issued ordinary share capital					
Subsidiaries 附屬公司	註冊成立/ 業務所在地	繳足已發行 普通股本	held by the Com 本公司/附	pany/subsidiaries 屬公司持有		to the Group 團應佔	Principal activity 主要業務
III)aj va - v	N.W.11 E-0	H ZEBX 1	2010	2009	2010	2009	
			二零一零年	二零零九年 %	二零一零年	二零零九年 %	
			/0	/0	70	/0	
Sun Hung Kai (China) Investment Management Company Limited 新鴻基(中國) 投資管理 有限公司	People's Republic of China 中華人民共和國	RMB50,000,000 人民幣 50,000,000元	100	100	63	62	Corporate marketing and investment consultancy 市場策劃及投資顧問
Sun Hung Kai International Bank Brunei Limited	Brunei Darussalam 汶萊	SGD10,000,000 10,000,000 新加坡元	100	100	63	62	International banking business 國際銀行事務
Sun Hung Kai International Investment Management Limited	British Virgin Islands 英屬處女群島	US\$50,000 50,000美元	100	100	63	62	Investment holding 投資控股
Sun Hung Kai Investment Services (Macau) Limited	Macau 澳門	MOP 48,900,000 48,900,000 澳門元	100	100	63	62	Property holding 持有物業
Sun Hung Kai Securities (Bermuda) Limited	Bermuda 百慕達	US\$12,000 12,000美元	100	100	63	62	Investment holding 投資控股
Swan Islands Limited	British Virgin Islands 英屬處女群島	U\$\$503,000,001 503,000,001美元	100	100	63	62	Investment holding 投資控股
UAF Holdings Limited	British Virgin Islands 英屬處女群島	US\$1 1美元	100	100	63	62	Investment holding 投資控股
Upper Selection Investments Limited	British Virgin Islands 英屬處女群島	US\$1 1美元	100	100	63	62	Investment holding 投資控股
Wah Cheong Development (B.V.I.) Limited	British Virgin Islands 英屬處女群島	U\$\$2,675,400 2,675,400美元	100	100	100	100	Investment holding 投資控股
Zeal Goal International Limited	British Virgin Islands 英屬處女群島	US \$ 1 1美元	100	100	63	62	Investment holding 投資控股
大連保稅區亞聯財小額貸款 有限公司	People's Republic of China 中華人民共和國	U\$\$20,000,000 20,000,000美元	100	-	36	-	Money lending 借貸
天津亞聯財小額貸款有限公司	People's Republic of China 中華人民共和國	HK\$100,000,000 100,000,000港元	100	-	36	-	Money lending 借貸

截至二零一零年十二月三十一日止年度

56. PARTICULARS OF PRINCIPAL SUBSIDIARIES 56. 主要附屬公司資料(續) (CONT'D)

	Place of incorporation/ operation	Paid up issued ordinary share capital					
Subsidiaries 附屬公司	註冊成立/ 繳足已發行 業務所在地 普通股本		held by the Company/subsidiaries attributable t 本公司/附屬公司持有 本集團				Principal activity 主要業務
			2010 二零一零年	2009 二零零九年	2010 二零一零年	2009 二零零九年	
			%	%	%	%	
成都亞聯財小額貸款有限公司	People's Republic of China 中華人民共和國	HK\$350,000,000 350,000,000港元	100	-	36	-	Money lending 借貸
亞聯財信息諮詢(深圳)有限公司	People's Republic of China 中華人民共和國	RMB25,000,000 人民幣 25,000,000元	100	100	36	36	Financial consultancy 財務顧問
重慶市渝中區亞聯財小額貸款有 限責任公司	People's Republic of China 中華人民共和國	US\$20,000,000 20,000,000美元	100	100	36	36	Money lending 借貸
深圳市亞聯財小額信貸有限公司	People's Republic of China 中華人民共和國	RMB200,000,000 人民幣 200,000,000元	100	100	36	36	Money lending 借貸
深圳亞聯財行銷顧問有限公司	People's Republic of China 中華人民共和國	RMB10,000,000 人民幣 10,000,000元	100	100	36	36	Money lending 借貸
雲南省亞聯財小額貸款有限公司	People's Republic of China 中華人民共和國	HK\$350,000,000 350,000,000港元	100	-	36	-	Money lending 借貸
新鴻基(上海)投資顧問有限公司	People's Republic of China 中華人民共和國	HK\$22,300,000 22,300,000港元	100	100	63	62	Investment advisory and consultancy 投資諮詢及顧問
新鴻基(天津)投資管理有限公司	People's Republic of China 中華人民共和國	RMB50,000,000 人民幣 50,000,000元	100	100	63	62	Asset management 資產管理
廣州市新鴻基投資顧問有限公司	People's Republic of China 中華人民共和國	HK\$6,000,000 6,000,000港元	100	100	63	62	Corporate marketing and investment consultancy 市場策劃及投資顧問
瀋陽金融商貿開發區亞聯財小額 貸款有限公司	People's Republic of China 中華人民共和國	RMB50,000,000 人民幣 50,000,000元	100	100	36	36	Money lending 借貸

^{*} These shareholdings represent the proportion of nominal value of issued share capital held directly by the Company.

The above tables list the subsidiaries of the Company which, in the opinion of the Directors, principally affected the results for the year or formed a substantial portion of the net assets of the Group. To give details of other subsidiaries would, in the opinion of the Directors, result in particulars of excessive length.

上表所列公司乃董事認為對本年度業績有 重大影響,或構成本集團淨資產主要部份 之本公司附屬公司。董事認為列出其他附 屬公司的詳情,會令資料過於冗長。

^{**} These subsidiaries are listed in Hong Kong and further details about them are available in their published accounts.

^{*} 該等持股權即本公司直接持有已發行股本面值 之比例。

^{**} 該等附屬公司於香港上市,有關該等附屬公司 之其他詳情載於其公佈之賬目內。

截至二零一零年十二月三十一日止年度

57. PARTICULARS OF PRINCIPAL ASSOCIATES

57. 主要聯營公司資料

Particulars of the Group's principal associates at 31st December, 2010 are set out below:

於二零一零年十二月三十一日之本集團主 要聯營公司資料如下:

Associates 聯營公司	Place of incorporation/operation 註冊成立/ 業務所在地	held subsid	tion of nominal 佔已發行股 ² I by liaries 司持有 2009 二零零九年 %	value of issued 本面值之比例 attribe to the 本集團 2010 二零一零年 %	utable Group	Principal activity 主要業務
China Xin Yongan Futures Company Limited 中國新永安期貨有限公司	Hong Kong 香港	25	25	16	16	Futures dealing 期貨經紀
Chronicle Gain Limited 確勁有限公司	Hong Kong 香港	45	45	28	28	Property holding 持有物業
Drinkwater Investment Limited 精威置業有限公司	Hong Kong 香港	22	22	14	14	Property holding 持有物業
Eurogold Limited*	Australia 澳洲	36	49	36	49	Investment holding 投資控股
Omicron International Limited	British Virgin Islands 英屬處女群島	44	44	28	28	Investment holding 投資控股
Real Estate Investments (N.T.) Limited	Hong Kong 香港	40	40	25	25	Property development 物業發展
Silver York Development Limited 兆勇發展有限公司	Hong Kong 香港	42	42	26	26	Investment holding 投資控股
Start Hold Limited 時達開有限公司	Hong Kong 香港	33	33	21	21	Investment holding 投資控股
Tanami Gold NL*	Australia 澳洲	24	21	24	21	Gold mining operations and mineral exploration 黄金採礦業務及礦產勘探
Tian An China Investments Company Limited** 天安中國投資有限公司 **	Hong Kong 香港	39	38	39	24	Investment holding 投資控股
Tribridge Capital Management (Cayman) Limited	Cayman Islands 開曼群島	31	31	19	19	Funds management 基金管理

57. PARTICULARS OF PRINCIPAL ASSOCIATES (CONT'D)

- These associates are listed in Australia and further details about them are available in their published accounts.
- ** This associate is listed in Hong Kong and further details are available in its published accounts.

The above table lists the associates of the Group which, in the opinion of the Directors, principally affected the results for the year or formed a substantial portion of the net assets of the Group. To give details of other associates would, in the opinion of the Directors, result in particulars of excessive length.

58. PARTICULARS OF JOINTLY CONTROLLED ENTITIES

Particulars of the Group's jointly controlled entities at 31st December, 2010 are set out below:

綜合財務報表附註(續)

截至二零一零年十二月三十一日止年度

57. 主要聯營公司資料(續)

- * 該等聯營公司在澳洲上市,有關該等公司之進 一步詳情載於其公佈之賬目內。
- ** 該聯營公司在香港上市,有關該公司之進一步 詳情載於其公佈之賬目內。

上表所列公司乃董事認為對本年度業績有 重大影響,或構成本集團淨資產主要部份 之本集團聯營公司。董事認為列出其他聯 營公司的詳情,會令資料過於冗長。

58. 共同控制企業資料

於二零一零年十二月三十一日之本集團共 同控制企業資料如下:

Jointly controlled entities 共同控制企業	Form of business structure 業務架構形式	Place of incorporation/ operation 註冊成立/ 業務所在地	ho by sub:	value of issued capi	直及投票權之比例 attrib	utable Group	Principal activity 主要業務
Allied Kajima Limited	Incorporated 註冊成立	Hong Kong 香港	50	50	50	50	Property and investment holding 地產及投資控股
Fast Track Holdings Ltd	Incorporated 註冊成立	Hong Kong 香港	49	49	31	31	Investment holding 投資控股
Look's Holding Limited	Incorporated 註冊成立	Cayman Islands 開曼群島	30	-	19	-	Investment holding 投資控股
Poltallock Limited	Incorporated 註冊成立	Hong Kong 香港	-	50	-	32	Under liquidation 清盤中
Shenzhen Oriental Venture Capital Management Co., Ltd 深圳市東方富海創業投資管理 有限公司	Incorporated 註冊成立	People's Republic of China 中華人民共和國	49	49	31	31	Venture capital investment management 創業投資管理
Sun Hung Kai Forex Limited* 新鴻基外滙有限公司*	Incorporated 註冊成立	Hong Kong 香港	51	-	32	-	Foreign exchange dealing 外匯買賣
中山市中基投資咨詢有限公司	Incorporated 註冊成立	People's Republic of China 中華人民共和國	34	34	21	21	Corporate investment, providing management and product marketing consultancy services 企業投資、提供管理及產品 推廣顧問服務

^{*} The proportion of the nominal value of issued capital and voting rights of Sun Hung Kai Forex Limited held by the Group are 51% and 81% respectively. As the Group and other shareholder jointly share the control of Sun Hung Kai Forex Limited in accordance with the Shareholders' Deed, it is classified as a jointly controlled entity.

^{*} 本集團持有新鴻基外滙有限公司之已發行股本 面值及投票權之比例分別為51%及81%。由於 新鴻基外滙有限公司之控制權根據股東協議下 是由本集團與另一股東共享,該公司是分類為 共同控制企業。

Financial year ended 31st December, 截至十二月三十一日止財政年度

	-	2006 二零零六年 HK\$ Million 百萬港元	2007 二零零七年 HK\$ Million 百萬港元	2008 二零零八年 HK\$ Million 百萬港元	2009 二零零九年 HK\$ Million 百萬港元	2010 二零一零年 HK\$ Million 百萬港元
Results Revenue*	業績 收入*	2,148.0	4,750.4	3,519.7	4,473.7	4,589.2
Operating profit (loss) Finance costs Share of results of associates	經營溢利(虧損) 融資成本 應佔聯營公司業績 應佔共同控制企業	1,401.2 (278.6) 9.0	3,405.8 (542.3) 264.2	(71.2) (203.1) 295.9	2,292.3 (86.1) 445.1	2,646.1 (72.1) 612.4
Share of results of jointly controlled entities	應怕共同任制任果 業績 -	160.1	131.1	(6.9)	102.5	135.9
Profit before taxation Taxation	除税前溢利 税項	1,291.7 (49.4)	3,258.8 (220.2)	14.7 25.2	2,753.8 (320.9)	3,322.3 (312.7)
Profit for the year from continuing operations Profit for the year from discontinued	來自持續經營業務 之年度溢利 來自己級此經營業	1,242.3	3,038.6	39.9	2,432.9	3,009.6
operations	務之年度溢利	6.4	20.2	46.1	50.6	1,102.2
Profit for the year	本年度溢利	1,248.7	3,058.8	86.0	2,483.5	4,111.8
Attributable to : Owners of the Company Non-controlling interests	應佔方: 本公司股東 非控股權益	1,047.8 200.9	2,253.7 805.1	(144.4) 230.4	1,840.3 643.2	3,003.1 1,108.7
		1,248.7	3,058.8	86.0	2,483.5	4,111.8
Basic earnings (loss) per share	每股基本盈利(虧損)	19.51港仙 HK cents	41.35港仙 HK cents	(2.56)港仙 HK cents	31.20港仙 HK cents	45.11港仙 HK cents
				.t 31st December, 於十二月三十一日		
		2006 二零零六年 HK\$ Million 百萬港元	2007 二零零七年 HK\$ Million 百萬港元	2008 二零零八年 HK\$ Million 百萬港元	2009 二零零九年 HK\$ Million 百萬港元	2010 二零一零年 HK\$ Million 百萬港元
Assets and liabilities Total assets	資產及負債 資產總額	22,368.4	27,740.9	25,620.6	28,213.0	34,255.9
Total liabilities	負債總額	(9,033.8)	(9,658.1)	(9,311.4)	(8,857.3)	(9,259.4)
		13,334.6	18,082.8	16,309.2	19,355.7	24,996.5

^{*} Included revenue from both continuing and discontinued operations



^{*} 包括來自持續及已終止經營業務之收入

Particulars of major properties held by the subsidiaries and jointly controlled entities of the Group at 31st December, 2010 are as set out below:

本集團之附屬公司及共同控制企業於二零一零 年十二月三十一日所持主要物業資料如下:

Name/location 名稱/地點	Lease expiry 約滿年期	Type 類別	Gross floor area (S.M.) 建築面積 (平方米)	Effective % held by the Group 本集團實益持有%	Stage of completion 完成階段
Hong Kong 香港					
Park Place 7 Tai Tam Reservoir Road Hong Kong 雅柏苑 香港 大潭水塘道7號	2056+	R	3,475	100.00	Existing 現有物業
Allied Cargo Centre 150-164 Texaco Road Tsuen Wan, New Territories 聯合貨運中心 新界荃灣 德士古道150 – 164號	2047	G	46,594	100.00	Existing 現有物業
60 Plantation Road The Peak, Hong Kong 香港山頂 種植道60號	2066	R	639	100.00	Existing 現有物業
Orchid Court 38 Tung On Street	2049	R	1,011	100.00	Existing 現有物業
Mongkok, Kowloon 安蘭閣 九龍旺角 東安街38號		С	201	100.00	Existing 現有物業
The Redhill Peninsula 18 Pak Pat Shan Road	2056+	R	596	100.00	Existing 現有物業
Tai Tam, Hong Kong 紅山半島 香港大潭 白筆山道18號		СР	79###	100.00	Existing (Phase IV) 現有物業 (第四期)
China Online Centre 333 Lockhart Road Wanchai, Hong Kong 中國網絡中心 香港灣仔 駱克道333號	2026++	С	15,680	100.00	Existing 現有物業
St. George Apartments No. 81 Waterloo Road	2081	R	9,365	100.00	Existing 現有物業
Ho Man Tin, Kowloon 聖佐治大廈 九龍何文田 窩打老道81號		СР	74###	100.00	Existing 現有物業

Name/location 名稱/地點	Lease expiry 約滿年期	Type 類別	Gross floor area (S.M.) 建築面積 (平方米)	Effective % held by the Group 本集團 實益持有%	Stage of completion 完成階段
Hong Kong (Cont'd) 香港(續)					
lbis North Point 138 Java Road North Point , Hong Kong 世紀軒 香港北角 渣華道138號	2083	Н	6,825	100.00	Existing 現有物業
Century Court	2027++	R	2,592	100.00	Existing 現有物業
239 Jaffe Road Wanchai, Hong Kong 世紀閣 香港灣仔 謝斐道239號		С	1,311	100.00	Existing 現有物業
No. 9 Queen's Road Central, Hong Kong 香港皇后大道中9號	2854	С	1,277	100.00	Existing 現有物業
Allied Kajima Building 138 Gloucester Road Wanchai, Hong Kong 聯合鹿島大廈 香港灣仔 告士打道138號	2047	С	20,442	50.00*	Existing 現有物業
Novotel Century Hong Kong 238 Jaffe Road Wanchai, Hong Kong 世紀香港酒店 香港灣仔 謝斐道238號	2047	Н	27,364	50.00*	Existing 現有物業
Tregunter Tower 3 14 Tregunter Path Hong Kong 地利根德閣第3座 香港 地利根德徑14號	2051	R	745	100.00	Existing 現有物業
Admiralty Centre 18 Harcourt Road Hong Kong 海富中心 香港夏慤道18號	2053+	С	3,042#	62.73	Existing 現有物業
J Residence 60 Johnston Road Hong Kong 嘉薈軒 香港 莊士敦道60號	2054	R	50	100.00	Existing 現有物業



Name/location 名稱/地點 Outside Hong Kong 香港以外	Lease expiry 約滿年期	Type 類別	Gross floor area (S.M.) 建築面積 (平方米)	Effective % held by the Group 本集團 實益持有%	Stage of completion 完成階段
FM 2100 Road and Diamond Head Boulevard Harris County Texas U.S.A. 美國德州	Freehold 永久業權	R	13,888,933##	100.00	Existing 現有物業
Sofitel Philippine Plaza Manila Cultural Centre of the Philippines Complex Roxas Boulevard Pasay City Manila, Philippines 菲律賓馬尼拉	2014+++	Н	73,866	50.00*	Existing 現有物業
Shop E on G/F, Macau Chamber of Commerce Building No. 165 Rua De Xangai Macau 澳門上海街165號 澳門中華總商會大廈 地下舖位E室	2013	С	195#	62.73	Existing 現有物業
Tian An Centre No. 338 Nanjing Road West Huangpu District Shanghai People's Republic of China 天安中心 中華人民共和國上海 黃浦區 南京西路338號	2044	С	1,873	62.73	Existing 現有物業
Tian An Cyber Park Futian District Shenzhen People's Republic of China 天安數碼城 中華人民共和國 深圳 福田區	2052	С	3,812	62.73	Existing 現有物業
Notes:		附	註:		
Types of properties: R-Residential, C-Comm H-Hotel, CP-Car Parkin		物		t宅,C-商業,C 西店,CP-車位	- 貨倉,

* Indicates properties held through a jointly controlled entity
+ With option to renew for a further term of 75 years
++ With option to renew for a further term of 99 years
++ With option to renew for a further term of 25 years

Saleable area

Site area

Number of car parking spaces

透過一間共同控制企業持有之物業


+ 可續期七十五年

+++ 可續期二十五年

銷售面積 ## 地盤面積

車位數目





ALLIED PROPERTIES (H.K.) LIMITED 聯合地產(香港)有限公司