

Results Review and Prospects






寶業集團股份有限公司 BAOYE GROUP COMPANY LIMITED

STOCK CODE: 2355.HK









IIIIIIII DIIIIII Die



寶業集團股份有限公司 BAOYE GROUP COMPANY LIMITED









Summary



Results Review



As at	31	December
RMB	mil	lion

	2010	2009	Change
Turnover	12,055	10,974	+10%
Profit attributable to equity holders	528	502	+5%
Earnings per share (RMB)	0.796	0.758	+5%







Turnover



Results Review

	RMB million				
	2010	2009	Change		
Construction	9,535	8,302	+15%		
Property Development	913	1,440	-37%		
Building Materials	1,489	1,152	+29%		
Others	119	79	+50%		
Total	12,055	10,974	+10%		





Operating Profit



Results Review



	RMB million			
	2010	2009	Change	
Construction	357	250	+43%	
Property Development	364	615	-41%	
Building Materials	77	53	+46%	
Others	13	-7	N/A	
Total	812	910	-11%	





Operating Profit Margin



Results Review





	2010	2009	Change
Construction	3.7%	3.0%	+23%
Property Development	39.9%	42.7%	-7%
Building Materials	5.2%	4.6%	+ 13%





Financial Ratio Analysis



	A	s at 31 December
	2010	2009
Return on equity	14.0%	14.9%
Net assets value per share (RMB)	5.69	5.09
Net cash ratio	39%	8%
Current ratio	1.32	1.33





Business Structure



Results Review



Revenue and profit breakdown by business segments As at 31 December

	Revenue	Profit
Construction	79 %	44%
Property Development	8 %	45%
Building Materials	12 %	9 %
Others	1 %	2 %



















Urbanization in China



- The acceleration of the process of urbanization not only directly provides significant impetus for the middle and low end segments of the construction industry, such as construction work and real estate development, but also contributes to a more significant and faster growth of high end segments like water conservancy, transportation, electricity and municipal etc.
- The acceleration of the process of urbanization brought enormous development opportunities for each of the three major businesses of Baoye.







Contributes to 2% growth in GDP


New residence demand of 320,000,000m²

Directly results in more than RMB 1 trillion of revenue to the construction industry





Urbanization in China





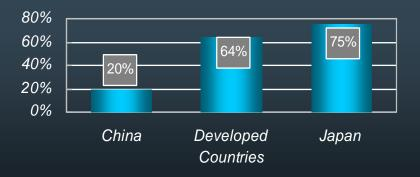




Prefabricated Building Materials



- Currently, the construction industrialization rate in China is just around 20%, which is far below the average of 70% in developed countries.
- With the implementation of the construction industrialization reform, the market capacity for new building materials in China will reach trillions of Renminbi in the coming years.







Prospects

寶業集團股份有限公司 BAOYE GROUP COMPANY LIMITED

Prefabricated Building Materials



To be the leading prefabricated building materials company in China

	Commencement of construction	Commencement of operation	Designed production capacity (RMB)
Shaoxing Building Materials Industrial Park	2002	2004	2 billion
Hefei Building Materials Industrial Park	2005	2007	2 billion
Wuhan Building Materials Industrial Park	2009	2010	2 billion
Total			6 billion







Construction-in-progress (by project nature)



Prospects



As at 31 December RMB million

	%	2010 6 of total		2009 % of total	Change
Government & Public Buildings	12,037	35%	11,486	39%	+5%
Urban Infrastructure	9,629	28%	8,836	30%	+9%
Residential Projects	7,566	22%	5,301	18%	+43%
Industrial Projects	5,159	15%	3,829	13%	+35%
Total	34,391	100%	29,452	100%	+17%





Construction-in-progress (by region)

at 31 Decembe



Prospects



RMB million					
		2010 % of total		2009 % of total	Change
Zhejiang Province	11,693	34%	10,897	37%	+7%
Shanghai	8,942	26%	8,541	29%	+5%
Other Eastern China Region	3,095	9%	2,356	8%	+ 31%
Central China Region	5,846	17%	4,418	15%	+32%
Northern China Region	3,095	9%	2,356	8%	+31%
Other Regions	757	2%	589	2%	+28%
Overseas*	963	3%	295	1%	+227%
Total	34,391	100%	29,452	100%	+17%

*Overseas construction business was principally carried out in three African countries namely Djibouti, Botswana and Seychelles.





Property Development

Property Development Schedule

Property Name	Location	Equity Interest held by Baoye	GFA (sqm)	Total Cost (Rmb/sqm)
Baoye Four Seasons Garden	Shaoxing	100%	525,000	14,000
Daban Fengqing	Shaoxing	100%	280,000	7,000
Yuyuan	Shaoxing	49%	89,000	24,000
Yangxun Commercial Center	Shaoxing	100%	36,000	4,300
Jiangwan Green Garden	Shaoxing	100%	49,000	6,000
City Green Garden Phase IV	Hefei	100%	100,000	4,000
Baoye Tongcheng Green Garden	Hefei	100%	173,000	3,900
Baoye Dongcheng Square	Hefei	100%	228,500	5,000
Baoye Xudong Yayuan	Wuhan	100%	31,000	4,200
Jiangwan Lvyuan	Hangzhou	100%	67,000	4,500









Property Development - Baoye Four Seasons Garden



Prospects



- Baoye Four Seasons Garden has a site area of approximately 1,050,000 square metres with 0.5 time plot ratio and a planned gross floor area of approximately 525,000 square metres for the development of deluxe villas, semi-detached villas, garden villas and town houses.
- It consists of a golf club and a five-star resort hotel, a country park and a central lakeside garden with full-fledged facilities.
- Approximately 68,000 square metres of Baoye Four Seasons
 Garden Phase I have all been pre-sold with encouraging results.





Property Development - Daban Fengqing



 The project will be positioned as a premier residential property in Keqiao, Shaoxing County and has been developed in two phases. Daban Fengqing Phase with an estimated gross floor area of 130,000 square metres has been sold out and is expected to be delivered to owners in 2011.

 Daban Fengqing Phase II with an estimated gross floor area of 150,000 square metres has been pre-sold in 2010 with satisfactory results.

Prospects



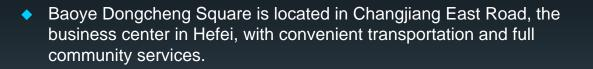




Prospects

寶業集團股份有限公司 BAOYE GROUP COMPANY LIMITED

Property Development - Baoye Dongcheng Square



The project has a site area of 63,500 square metres with a gross floor area of 228,500 square metres. It's a city complex, consisting of residential, commercial units and offices. It is aimed to be developed as the landmark in Dongmen, Hefei. The construction has been commenced in the second half of 2010 and is expected to be pre-sold in 2011.









- Construction business is the platform for the Group's business development, which brings in steady and stable cash inflow.
- Property Development business will contribute significant growth in terms of profitability to the Group.
- Building Materials business is an important strategy to sustain continuous growth for the Group.





Entering a High Growth Era



- Baoye will continue to enjoy a very strong growth in the coming years in all three business segments.
- Accelerating urbanization in PRC will sustain long-term growth for our businesses.
- Improving household income supports housing demand.
- Demand for intelligent architecture and energy-efficient and environmental-friendly construction services are bringing enormous industry opportunities for prefabricated building materials.
- Baoye is one of a few companies that have a very clear earnings visibility.









Corporate Profile







Corporate Profile



- We are the leading China's urbanization operator.
- With 36 years of industry experience, the Group has successfully developed into a conglomerate enterprise comprising of prefabricated building materials, construction and property development and growing up from a regional company to a national group.
- An H-share company listed on the main board of HKEx since June 2003. The first PRC vertically integrated construction enterprise listed in Hong Kong.







- Proven business track record with impressive earnings growth.
- Highly focused and specialized in our core businesses segments.
- Privately-owned enterprise managed by professionals with an aim to enhance shareholders' value through sound corporate governance.





Corporate Profile

寶業集團股份有限公司 BAOYE GROUP COMPANY LIMITED

Business Structure

Baoye Group



Prefabricated Building Materials	•	The pioneer of prefabricated building materials manufacturing in the PRC, aiming to become the industry standard setter
	•	Operates PRC's largest and Zhejiang's only national-class prefabricated building materials industrial park
Construction	•	No limit on tendering bids because of our top-class license
	•	Strong revenue growth supported by large order volume on hand
Property Development	•	Enjoys a higher than industry average profit margin due to synergistic effect resulting from excellent construction and quality building materials
	•	Quality land bank accumulated at low cost over the past years, sufficient for future development in the coming 5 years





Corporate

寶業集團股份有限公司 BAOYE GROUP COMPANY LIMITED

Shareholders Structure

	No. of shares	% of total		
Domestic Shares (non-listed)				
Chairman, Mr. Pang	198,753,054	29.98%		
Senior Management (30 persons)	151,988,999	22.93%		
	350,742,053	52.91%		
H Shares (listed)				
Atlantis	65,104,000	9.82%		
JPMorgan Chase & Co.	28,764,000	4.34%		
HSBC Global Asset (Hong Kong) Limited	28,000,000	4.22%		
Henderson Global Assets Investors Limited	24,948,000	3.76%		
Others	165,405,952	24.95%		
	312,221,952	47.09%		
Total	662,964,005	100%		









Corporate Profile



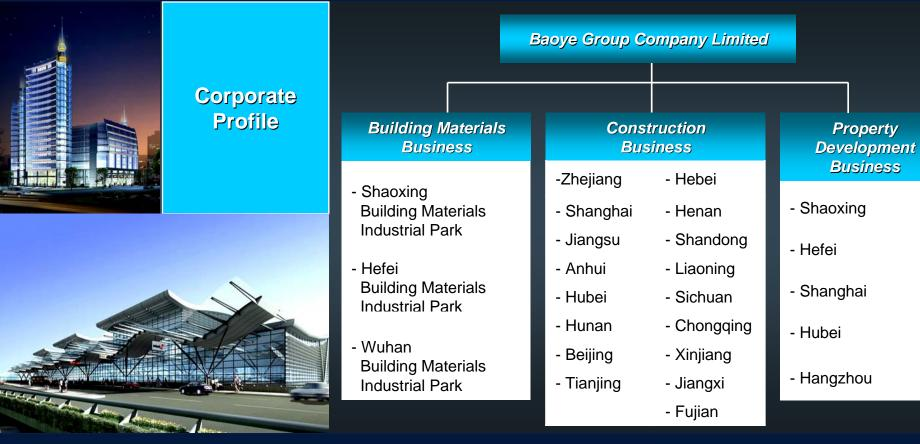
 Zhejiang Province, where our headquarters located, is in the Yangtze Delta, one of the richest regions in the PRC.

In addition to our home base, we have expanded our business footprint into neighboring areas including Shanghai, Central and Northern China.













Disclaimer

- This presentation includes forward-looking statements. All statements, other than statements of historical facts, that address activities, events or developments that Baoye expects or anticipates will or may occur in the future (including but not limited to projections, targets, estimates and business plans) are forward-looking statements.
- Baoye's actual results or developments may differ materially from those indicated by these forward-looking statements as a result of various factors and uncertainties, including but not limited to price fluctuations, actual demand, exchange rate fluctuations, market share, competition, environmental risks, changes in legal, financial and regulatory frameworks, government policies, international economic and financial market conditions, political risks, cost estimates and other risks and factors beyond our control.
- In addition, Baoye makes these forward-looking statements as of today and undertakes no obligation to update these statements.
- The information in the presentation is for informational purposes only. This is not an offer to subscribe shares in Baoye.







寶業集團股份有限公司 BAOYE GROUP COMPANY LIMITED

Stock Code: 2355HK

Investor Relations Department

Tel: +86 (575) 8413 5837 Fax: +86 (575) 8411 8792 E-mail: irbaoye@baoyegroup.com Website: www.baoyegroup.com