


### **BAOYE GROUP COMPANY LIMITED**

(A joint stock limited company incorporated in the People's Republic of China)

Stock Code : 2355





- 02 Corporate Profile
- 04 Financial Highlights

Condensed Consolidated Interim Financial Information

- 06 Interim Consolidated Balance Sheet
- **08** Interim Consolidated Income Statement
- 09 Interim Consolidated Statement of Comprehensive Income
- 10 Interim Consolidated Statement of Changes in Equity
- 12 Interim Consolidated Statement of Cash Flows
- 13 Selected Notes to the Interim Financial Information

#### Management Discussion and Analysis

- 29 Results Review
- **38** Business Prospect
- 40 Financial Review
- 44 Corporate Governance
- 47 Other Information
- 50 Definition
- 52 Information for Shareholders

## Corporate Profile

#### **Business Structure**

# Baoye Group Company Limited

## **Construction Business**

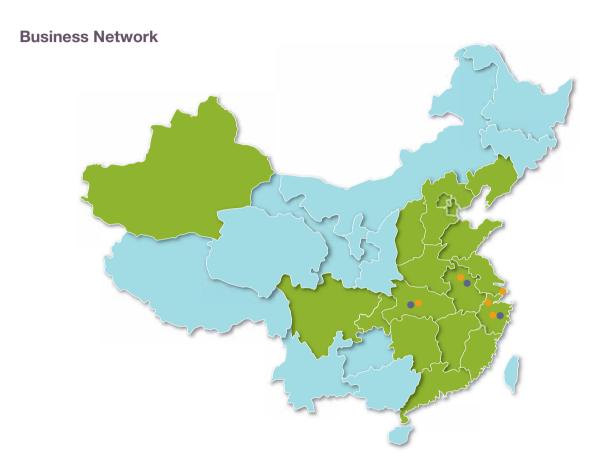
- Government and Public Buildings
- Urban Facilities and Infrastructure
- Commercial Buildings
- Residential Buildings
- Industrial Buildings
- Electrical and Electronic Installation
- Fireproof Facilities Installation
- Curtain Wall Installation
- Gardening and Landscaping

# Property Development Business

- Shaoxing "Baoye Four Seasons Garden"
- Shaoxing "Daban Fengqing"
- Shaoxing "Yuyuan"
- Shaoxing "Yangxun Commercial Centre"
- Shaoxing "Jiangwan Green Garden"
- Hefei "City Green Garden"
- Hefei "Baoye Tongcheng Green Garden"
- Hefei "Baoye Dongcheng Square"
- Wuhan "Baoye Xudong Yayuan"
- Wuhan "Miaoshan Project"
- Hangzhou "Jiangwan Luyuan"

#### Building Materials Business

- Curtain Wall
- Ready-mixed Concrete
- Furnishings and Interior Decorations
- Steel Structure
- Wooden Products and Fireproof Materials
- Concrete Pipes
- Others

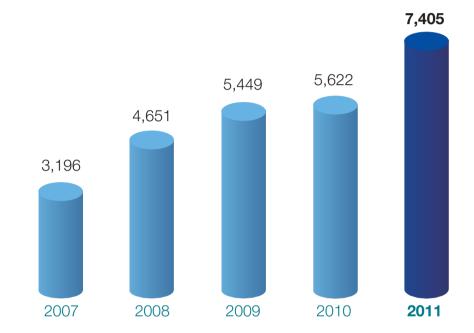


#### Property Development **Building Materials** Construction Business **Business Business** Zhejiang Shandong **Shaoxing Shaoxing Building** Shanghai Shanxi **Materials Industrial** Hefei Park Jiangsu Liaoning Wuhan Anhui Sichuan Hefei Building Hubei Chongqing Materials Industrial Hangzhou Xinjiang Park Hunan Shanghai Beijing Jiangxi Wuhan Building Tianjin Fujian **Materials Industrial** Park Hebei Guangdong Henan

# Financial Highlights

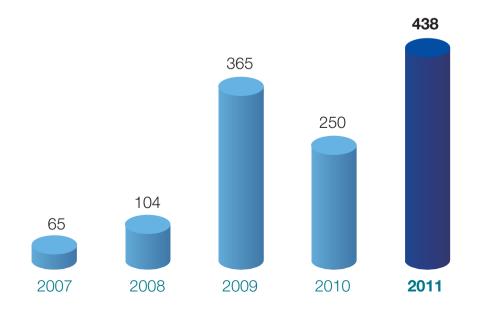
Revenue

(in RMB million)
(for the six months ended 30 June)



### **Profit Attributable to the Owners of the Company**

(in RMB million)



	For the six months ended 30 June					
	2011	2010	2009	2008	2007	
	RMB'000	RMB'000	RMB'000	RMB'000	RMB'000	
Results						
Revenue	7,405,059	5,622,448	5,448,916	4,650,875	3,196,367	
Profit Attributable to the Owners of						
the Company	437,797	250,309	364,899	103,634	65,015	
Earnings per Share (RMB)	0.66	0.38	0.55	0.16	0.10	
Assets and Liabilities						
Total Assets	11,616,740	10,949,164	9,591,586	8,731,041	6,847,775	
Total Liabilities	7,455,948	7,348,105	6,235,606	5,788,333	4,076,292	
Total Equity	4,160,792	3,601,059	3,355,980	2,942,708	2,771,483	

### **Key Financial Ratios**

	As at 30 June	
	2011	2010
Return on Equity of the Company	10.7%	7.1%
Net Assets Value per Share (RMB)	6.19	5.31
Net Cash Ratio	39.0%	7.9%
Current Ratio	1.36	1.31
Cash Inflow/(Outflow) from Operating Activities (RMB'000)	84,649	(223,480)

# Condensed Consolidated Interim Financial Information

#### **INTERIM CONSOLIDATED BALANCE SHEET**

As at 30 June 2011

		Unaudited	Audited
		30 June	31 December
	Mata	2011	2010
	Note	RMB'000	RMB'000
ASSETS			
Non-current assets			
Land use rights	7	549,452	556,193
Property, plant and equipment Goodwill	8	923,895	912,660
Investment in jointly controlled entity	8	16,534 35,428	16,534 36,735
Loans to jointly controlled entity		53,286	103,187
Investment in associates		2,048	2,555
Available-for-sale financial assets		12,931	12,849
Deferred income tax assets		32,782	29,353
		· · · · · · · · · · · · · · · · · · ·	· · ·
		1,626,356	1,670,066
Current assets			
Inventories		141,974	106,648
Properties under development		3,265,015	3,202,726
Completed properties held for sale		628,255	575,855
Due from customers on construction contracts	9	1,650,608	1,494,272
Trade receivables	10	791,849	700,404
Prepayments and other receivables	11	1,376,379	1,160,172
Restricted bank deposits		130,371	101,269
Cash and cash equivalents		2,005,933	1,947,888
		9,990,384	9,289,234
Total assets		11,616,740	10,959,300
EQUITY Equity attributable to the owners of the Company			
Share capital	12	662,964	662,964
Share premium	12	847,295	847,295
Reserves	13	99,043	100,871
Retained earnings			
- Proposed dividends		- 400.074	106,074
- Others		2,493,874	2,056,077
		4,103,176	3,773,281
Non-controlling interests		57,616	56,197
Total equity		4,160,792	3,829,478
Total oquity		7,100,132	0,020,470

		Unaudited 30 June 2011	Audited 31 December 2010
	Note	RMB'000	RMB'000
LIABILITIES			
Non-current liabilities			=
Borrowings	15	70,000	70,000
Deferred income tax liabilities		45,377	46,975
		115,377	116,975
Command linkilidian			
Current liabilities Trade payables	14	1 005 654	1 177 100
Other payables	14	1,285,654 1,038,982	1,177,108 1,095,548
Receipts in advance	16	2,829,753	2,706,300
Current income tax liabilities	70	485,999	463,368
Due to customers on construction contracts	9	1,127,659	1,065,192
Dividends payables	9	106,074	10,168
Borrowings	15	466,450	495,163
		7,340,571	7,012,847
Total liabilities		7,455,948	7,129,822
Total equity and liabilities		11,616,740	10,959,300
Net current assets		2,649,813	2,276,387
Total assets less current liabilities		4,276,169	3,946,453
		.,,	

### INTERIM CONSOLIDATED INCOME STATEMENT

		Unaudited		
		Six months end	ed 30 June	
		2011	2010	
	Note	RMB'000	RMB'000	
Revenue	6	7,405,059	5,622,448	
Cost of sales		(6,546,782)	(5,142,045)	
Gross profit		858,277	480,403	
Other income	17	23,421	31,037	
Other gains – net	18	4,538	40,732	
Selling and marketing costs		(17,720)	(10,379)	
Administrative expenses		(157,059)	(143,465)	
Operating profit	19	711,457	398,328	
Finance costs	20	(10,155)	(17,315)	
Share of losses of jointly controlled entity		(1,308)	(1,621)	
Share of losses of associates		(507)	(641)	
Profit before income tax		699,487	378,751	
Income tax expense	21	(258,321)	(113,643)	
Profit for the period		441,166	265,108	
Profit attributable to:				
- Owners of the Company		437,797	250,309	
- Non-controlling interests		3,369	14,799	
		441,166	265,108	
Earnings per share for profit attributable to the owners				
of the Company				
- basic and diluted (expressed in RMB per share)	22	RMB0.66	RMB0.38	
Dividends	23	_	_	

### INTERIM CONSOLIDATED STATEMENT OF COMPREHENSIVE INCOME

	Unaudit	ed
	Six months ende	ed 30 June
	2011	2010
	RMB'000	RMB'000
Profit for the period	441,166	265,108
Other comprehensive income:		
Transfer of reserves to income statement upon sale of revaluated properties, net of tax	(1,890)	(18,253)
Change in fair value of available-for-sale financial assets, net of tax	62	
Other comprehensive income for the period, net of tax	(1,828)	(18,253)
Total comprehensive income for the period	439,338	246,855
Total comprehensive income for the period attributable to:		
- Owners of the Company	435,969	232,056
- Non-controlling interests	3,369	14,799
	439,338	246,855

### INTERIM CONSOLIDATED STATEMENT OF CHANGES IN EQUITY

_				Unaudited			
	Attributable to the owners of the Company				_		
	Share capital RMB'000	Share premium RMB'000	Reserves RMB'000	Retained earnings RMB'000	<b>Total</b> RMB'000	Non- controlling interests RMB'000	Total equity RMB'000
Balance at 1 January 2010	662,964	847,295	122,527	1,741,861	3,374,647	104,542	3,479,189
Comprehensive income: Profit for the period Other comprehensive income Transfer of reserves to income	-	-	-	250,309	250,309	14,799	265,108
statement upon sale of revaluated properties			(18,253)		(18,253)		(18,253)
Total comprehensive income for the period		_	(18,253)	250,309	232,056	14,799	246,855
Transactions with owners: Transactions with non-controlling interests Dividends	- -	-	- -	- (86,185)	(86,185)	13,200 (52,000)	13,200 (138,185)
Total transactions with owners	_	_	_	(86,185)	(86,185)	(38,800)	(124,985)
Balance at 30 June 2010	662,964	847,295	104,274	1,905,985	3,520,518	80,541	3,601,059

	ıdite	

-							
_	Att	tributable to	_				
						Non-	
	Share	Share		Retained		controlling	Total
	capital	premium	Reserves	earnings	Total	interests	equity
	RMB'000	RMB'000	RMB'000	RMB'000	RMB'000	RMB'000	RMB'000
Balance at 1 January 2011	662,964	847,295	100,871	2,162,151	3,773,281	56,197	3,829,478
Comprehensive income:							
Profit for the period	-	_	_	437,797	437,797	3,369	441,166
Other comprehensive income							
Transfer of reserves to income							
statement upon sale of revaluated							
properties	-	-	(1,890)	-	(1,890)	-	(1,890)
Change in fair value of available-for-							
sale financial assets	_	_	62	_	62		62
Total comprehensive income for							
the period	_	_	(1,828)	437,797	435,969	3,369	439,338
Transactions with owners:							
Capital contribution by non-							
controlling interests	-	-	-	-	-	2,000	2,000
Dividends	-	-	_	(106,074)	(106,074)	(3,950)	(110,024)
Total transactions with owners	_	_	_	(106,074)	(106,074)	(1,950)	(108,024)
Balance at 30 June 2011	662,964	847,295	99,043	2,493,874	4,103,176	57,616	4,160,792

### **INTERIM CONSOLIDATED STATEMENT OF CASH FLOWS**

	Unaudit	ed	
	Six months ended 30 June		
	2011	2010	
	RMB'000	RMB'000	
Cash generated from/(used in) operations	344,767	(17,330)	
Interest paid	(19,381)	(45,575)	
Income tax paid	(240,737)	(160,575)	
Cash inflow/(outflow) from operating activities	84,649	(223,480)	
Cash inflow from investing activities	14,227	60,887	
Cash (outflow)/inflow from financing activities	(40,831)	326,751	
Net increase in cash and cash equivalents	58,045	164,158	
Cash and cash equivalents at beginning of period	1,947,888	1,677,452	
Cash and cash equivalents at end of period	2,005,933	1,841,610	

#### SELECTED NOTES TO THE INTERIM FINANCIAL INFORMATION

#### 1. General information

Baoye Group Company Limited (the "Company") was established as a limited liability company in the People's Republic of China (the "PRC") and the H shares of the Company were listed on the Main Board of The Stock Exchange of Hong Kong Limited on 30 June 2003.

The address of the Company's registered office is Yangxungiao Township, Shaoxing County, Zhejiang Province, the PRC.

The principal activities of the Company and its subsidiaries (collectively the "Group") are the provision of construction services, manufacturing and distribution of building materials and development and sale of properties in the PRC.

This condensed consolidated interim financial information for the six months ended 30 June 2011 ("Interim Financial Information") is presented in Renminbi ("RMB"), unless otherwise stated. The publishing of this Interim Financial Information has been approved by the Board of Directors on 22 August 2011.

This Interim Financial Information has not been audited.

#### 2. Basis of preparation

This Interim Financial Information has been prepared in accordance with the Hong Kong Accounting Standard ("HKAS") 34, 'Interim financial reporting'. The Interim Financial Information should be read in conjunction with the annual financial statements for the year ended 31 December 2010, which have been prepared in accordance with the Hong Kong Financial Reporting Standards ("HKFRSs") issued by Hong Kong Institute of Certified Public Accountants.

#### 3. Accounting policies

Except as described below, the accounting policies applied are consistent with those of the annual financial statements for the year ended 31 December 2010, as described in those annual financial statements.

Taxes on income in the interim period are accrued using the tax rate that would be applicable to expected total annual earnings.

#### 3.1 New and amended standards adopted by the Group

The following new standard and amendment to standard, which are mandatory for the financial year beginning on 1 January 2011, are relevant to the Group:

- HKAS 24 (Revised) "Related Party Disclosures" is effective for annual period beginning on or after 1 January 2011. Other than an introduction of an exemption from all of the disclosure requirements of HKAS 24 for transactions among government related entities and the government, this standard also clarifies and simplifies the definition of a related party. The changes have no material impact on the Group's Interim Financial Information.
- Amendment to HKAS 34 'Interim financial reporting' is effective for annual periods beginning on or after 1 January 2011. It emphasizes the existing disclosure principles in HKAS 34 and adds further guidance to illustrate how to apply these principles. Greater emphasis has been placed on the disclosure principles for significant events and transactions. Additional requirements cover disclosure of changes to fair value measurement (if significant), and the need to update relevant information from the most recent annual report. The change in accounting policy only results in additional disclosures. The Group has applied this amendment from 1 January 2011.

#### SELECTED NOTES TO THE INTERIM FINANCIAL INFORMATION (CONTINUED)

#### 3. Accounting policies (continued)

## 3.2 Amendments and interpretations to existing standards effective in 2011 but not relevant to the Group

The following amendments and interpretations to existing standards are mandatory for the financial year beginning 1 January 2011, but are not currently relevant for the Group.

- Amendment to HKAS 32 'Classification of rights issues' is effective for annual periods beginning on or after 1
   February 2010. This is not currently applicable to the Group, as it has not made any rights issue.
- Amendment to HK (IFRIC)-Int-14 'Prepayments of a minimum funding requirement' is effective for annual
  periods beginning on or after 1 January 2011. This is not currently relevant to the Group, as it does not have
  a minimum funding requirement.
- HK(IFRIC)-Int 19 'Extinguishing financial liabilities with equity instruments' is effective for annual periods beginning on or after 1 July 2010. This is not currently applicable to the Group, as it has no extinguishment of financial liabilities replaced with equity instruments currently.
- Third improvements to Hong Kong Financial Reporting Standards (2010) were issued in May 2010 by HKICPA, except for amendment to HKAS 34 'Interim financial reporting' as disclosed in note 3.1 and the clarification to allow the presentation of an analysis of the components of other comprehensive income by item within the notes, all are not currently relevant to the Group. All improvements are effective in the financial year of 2011.

#### 4. Estimates

The preparation of the Interim Financial Information requires management to make judgements, estimates and assumptions that affect the application of accounting policies and the reported amounts of assets and liabilities, income and expense. Actual results may differ from these estimates.

In preparing this Interim Financial Information, the significant judgements made by management in applying the Group's accounting policies and the key sources of estimation uncertainty were the same as those that applied to the consolidated financial statements for the year ended 31 December 2010.

#### 5. Financial risk management

#### Financial risk factors

The Group's activities expose it to a variety of financial risks: market risk (including currency risk, fair value interest rate risk and price risk), credit risk and liquidity risk.

The Interim Financial Information does not include all financial risk management information and disclosures required in the annual financial statements, and should be read in conjunction with the Group's annual financial statements as at 31 December 2010.

There were no changes in any risk management policies during the six months ended 30 June 2011.

#### 5.2 Foreign currency risk, interest rate risk and liquidity risk

Compared to 31 December 2010, there was no material change in the balance of monetary assets and liabilities denominated in foreign currencies such as U.S dollar ("USD"), Djibouti Franc ("DJF") and etc. as at 30 June 2011. For the interest rate of the bank borrowings as at 30 June 2011, there was no material change compared to those at the end of 2010.

In addition, compared to 31 December 2010, there was no material change in the contractual undiscounted cash out flows for financial liabilities as at 30 June 2011.

#### 5.3 Fair value estimation

The Group's main financial instruments carried at fair value are available-for-sale financial assets, and their valuation method is the same as that applied to the consolidated financial statements for the year ended 31 December 2010.

During the period, there were no significant changes in the business or economic circumstances that affect the fair value of the Group's financial assets and financial liabilities.

During the period, there were no reclassifications of financial assets.

#### **SELECTED NOTES TO THE INTERIM FINANCIAL INFORMATION** (CONTINUED)

#### 6. Segment information

The executive directors (chief operating decision-maker) assess the performance of the operating segments based on a measurement of operating profit. This measurement basis excludes financial costs and share of results of associates and jointly controlled entity from the operating segments. Other information provided, except as noted below, to the executive directors is measured in a manner consistent with that in the financial statements.

Sales between segments are carried out on terms agreed upon by the respective parties. The revenue from external parties reported to the executive directors is measured in a manner consistent with that in the condensed consolidated income statement and the condensed consolidated statement of comprehensive income.

The unaudited segment information provided to executive directors for the reportable segments for the six months ended 30 June 2011 is as follows:

		Six mont	hs ended 30 Jur	ne 2011	
		Property	Building		
	Construction	development	materials	Others	Group
	RMB'000	RMB'000	RMB'000	RMB'000	RMB'000
Total segment revenue	5,824,725	1,106,695	770,674	82,620	7,784,714
Inter-segment revenue	(271,481)	-	(101,558)	(6,616)	(379,655)
Revenue (from external customers)	5,553,244	1,106,695	669,116	76,004	7,405,059
Operating profit	170,713	500,642	34,415	5,687	711,457
Depreciation	17,223	1,450	22,873	6,907	48,453
Amortisation	3,138	_	2,566	1,037	6,741
Impairment of receivables	(626)	_	1,405	(268)	511
Share of losses of jointly controlled					
entity	_	1,308	_	_	1,308
Share of losses of associates	_	507	_	_	507
Income tax expense	39,418	205,036	11,102	2,765	258,321

#### Segment information (continued) 6.

The unaudited segment information provided to executive directors for the reportable segments for the six months ended 30 June 2010 is as follows:

	Six months ended 30 June 2010					
		Property	Building			
	Construction	development	materials	Others	Group	
	RMB'000	RMB'000	RMB'000	RMB'000	RMB'000	
Total segment revenue	4,821,757	462,922	731,198	47,235	6,063,112	
Inter-segment revenue	(355,801)	-	(84,581)	(282)	(440,664)	
Revenue (from external customers)	4,465,956	462,922	646,617	46,953	5,622,448	
Operating profit/(loss)	160,805	206,043	33,621	(2,141)	398,328	
Depreciation	17,744	1,616	19,038	5,883	44,281	
Amortisation	2,806	400	2,023	759	5,988	
Impairment of receivables	560	_	714	(151)	1,123	
Share of losses of jointly controlled						
entity	_	1,621	_	_	1,621	
Share of losses of associates	_	641	_	_	641	
Income tax expense	36,134	68,843	8,031	635	113,643	

The reconciliation of the operating profit to profit before income tax is shown in the consolidated income statement.

All revenue derived from a single external customer was less than 10% of the Group's total revenue for the six months ended 30 June 2011.

### **SELECTED NOTES TO THE INTERIM FINANCIAL INFORMATION** (CONTINUED)

#### 7. Land use rights

The Group's interests in land use rights for its own use represent the prepaid operating lease payments. The net book value of the land use rights is analysed as follows:

Six months ended 30 June

2010 RMB'000	2011
RMB'000	
	RMB'00
556,193	529,264
-	1,384
_	(6,648
(6,741)	(5,988
549,452	517,976
Property,	
plant and	
equipment	Goodwil
RMB'000	RMB'000
902,696	16,534
73,594	-
(5,154)	-
(44,281)	-
926,855	16,534
,	
912,660	16,534
64,514	
(4,826)	
(48,453)	
_	(4,826)

There was no indication of impairment for non-financial assets during the period.

8.

### 9. Due from/(to) customers on construction contracts

	30 June 2011	31 December 2010
	RMB'000	RMB'000
Contract costs incurred plus recognised profits (less recognised losses) to date	37,500,043	34,390,752
Less: progress billings to date	(36,977,094)	(33,961,672)
	522,949	429,080
Represented by:		
Due from customers on construction contracts	1,650,608	1,494,272
Due to customers on construction contracts	(1,127,659)	(1,065,192)
	522,949	429,080
Trade receivables		
	30 June	31 December
	2011	2010
	RMB'000	RMB'000
Trade receivables	817,025	725,069
Less: provision for doubtful debts	(25,176)	(24,665)
	791,849	700,404

### **SELECTED NOTES TO THE INTERIM FINANCIAL INFORMATION** (CONTINUED)

#### 10. Trade receivables (continued)

Customers, in general, are being granted credit terms of 1 to 3 months for construction business and 1 to 12 months for building materials business. No credit terms are granted to customers for property development business. The ageing analysis of the trade receivables is as follows:

	30 June	31 December
	2011	2010
	RMB'000	RMB'000
Within 3 months	304,525	373,206
3 months to 1 year	298,374	159,149
1 to 2 years	81,117	78,624
2 to 3 years	77,257	62,310
Over 3 years	55,752	51,780
	817,025	725,069

#### 11. Prepayments and other receivables

	30 June	31 December
	2011	2010
	RMB'000	RMB'000
Retention money receivables and project deposits	938,294	747,204
Prepayments	87,939	106,165
Others	350,146	306,803
	1,376,379	1,160,172

### 12. Share capital and premium

	Ordinary	Share	
	shares	premium	Total
	RMB'000	RMB'000	RMB'000
Balances as at 1 January 2010, 31 December 2010 and 30 June 2011	662,964	847,295	1,510,259

As at 30 June 2011 and 31 December 2010, the total authorised number of ordinary shares is 662,964,005 shares respectively with a par value of RMB1.00 per share. All issued shares are fully paid.

### 13. Reserves

		Available- for-sale			
	Assets	financial	Statutory		
	revaluation	assets	surplus		
	reserve	reserve	reserve	Others	Total
	RMB'000	RMB'000	RMB'000	RMB'000	RMB'000
Six months ended 30 June 2010					
Balance as at 1 January 2010	42,937	_	79,590	_	122,527
Transfer of reserves to income statement upon					
sale of revaluated properties	(18,253)	_	_	_	(18,253)
Balance as at 30 June 2010	24,684	_	79,590		104,274
Six months ended 30 June 2011					
Balance as at 1 January 2011	9,336	4,132	100,990	(13,587)	100,871
Transfer of reserves to income statement upon					
sale of revaluated properties	(1,890)	_	_	_	(1,890)
Revaluation of available-for-sale financial assets	_	82	_	_	82
Revaluation – tax	_	(20)	_	_	(20)
Balance as at 30 June 2011	7,446	4,194	100,990	(13,587)	99,043

### 14. Trade payables

The ageing analysis of the trade payables is as follows:

	30 June	31 December
	2011	2010
	RMB'000	RMB'000
Within 3 months	514,325	562,819
3 months to 1 year	474,223	361,712
1 to 2 years	127,478	96,539
2 to 3 years	61,291	56,550
Over 3 years	108,337	99,488
	1,285,654	1,177,108

### **SELECTED NOTES TO THE INTERIM FINANCIAL INFORMATION** (CONTINUED)

#### 15. Borrowings

	30 June	31 December
	2011	2010
	RMB'000	RMB'000
Non-current liabilities		
Long-term bank loans		
- Unsecured	70,000	70,000
Current liabilities		
Short-term bank loans		
- Secured (Note (a))	130,000	235,000
<ul><li>Unsecured with guarantee (Note (b))</li></ul>	155,370	160,000
- Other unsecured	181,080	100,163
	466,450	495,163
	•	<u> </u>
	536,450	565,163

Movement in borrowings is analysed as follows:

	Six months ended 30 June		
	2011	2010 RMB'000	
	RMB'000		
Opening amount as at 1 January	565,163	1,645,710	
Addition of borrowings	321,287	2,006,000	
Repayments of borrowings	(350,000)	(1,677,449)	
Closing amount as at 30 June	536,450	1,974,261	

#### Notes:

- (a) As at 30 June 2011, the secured bank loans were secured by the respective land use rights, building and properties under development of the Group with a total net book value amounted to RMB775,385,000 (as at 31 December 2010: RMB889,288,000).
- (b) These loans are jointly guaranteed by Mr. Pang Baogen and the Company.
  - Mr. Pang Baogen, the chairman of the Board of Directors, is a substantial shareholder of the Company.

All the carrying amounts of bank borrowings are denominated in RMB. The effective weighted average annual interest rate of bank borrowings at 30 June 2011 was 5.60% (as at 31 December 2010: 5.43%).

#### 16. Receipts in advance

The receipts in advance mainly represents the proceeds from the pre-sale of the properties.

#### 17. Other income

Other income represents interest income from bank deposits.

#### 18. Other gains – net

	Six months ended 30 June	
	<b>2011</b> 2010	
	RMB'000	RMB'000
Government compensation	325	33,778
Gains on disposals of raw materials	_	2,852
Gains on debts restructuring	3,521	510
Gains on disposals of property, plant and equipment	594	1,282
Others	98	2,310
	4,538	40,732

#### 19. Operating profit

The following items have been charged to the operating profit during the period.

	Six months ended 30 June		
	2011	2010	
	RMB'000	RMB'000	
Depreciation of property, plant and equipment	48,453	44,281	
Amortisation of land use rights charged into consolidated income statement	6,741	5,988	
Employee benefit expenses	1,282,605	751,799	
Cost of construction contracts	4,141,268	3,619,246	
Cost of properties sold	572,832	224,916	
Cost of inventories sold	542,347	539,813	
Operating leases of buildings	2,934	3,264	

#### **SELECTED NOTES TO THE INTERIM FINANCIAL INFORMATION** (CONTINUED)

#### 20. Finance costs

	Six months ended 30 June	
	2011	2010
	RMB'000	RMB'000
Interest on borrowings wholly repayable within five years	19,381	45,575
Less: interest capitalised in properties under development	(9,226)	(28,260)
	10,155	17,315

#### 21. Income tax expense

#### (i) Hong Kong Profits Tax

No provision for Hong Kong profits tax has been made as the Group has no assessable profit earned in or derived from Hong Kong for the six months ended 30 June 2011 (six months ended 30 June 2010: nil).

#### (ii) PRC Corporate Income Tax

PRC Corporate Income Tax ("CIT") is provided on the assessable income of the Group's entities incorporated in the PRC, calculated in accordance with the relevant regulations of the PRC.

The Company and its subsidiaries are subject to CIT at a rate of 25% (2010: 25%).

#### (iii) PRC land appreciation tax

PRC land appreciation tax is levied at progressive rates ranging from 30% to 60% on the appreciation of land value, being the proceeds of sales of properties less deductible expenditures including cost of land use rights and all property development expenditures.

The amount of income tax expense charged to the consolidated income statement represents:

	Six months ended 30 June		
	2011	2010	
	RMB'000	RMB'000	
Current income tax			
– PRC CIT	152,564	94,084	
- PRC land appreciation tax	110,804	29,511	
Deferred income taxes, net	(5,047)	(9,952)	
	258,321	113,643	

#### 22. Earnings per share

Basic earnings per share is calculated by dividing the profit attributable to the owners of the Company by the ordinary shares in issue during the period.

Six months ended 30 June		
2011	2010	
437,797	250,309	
662,964	662,964	
0.66	0.38	
	2011 437,797	

The Company had no potential dilutive shares in issue, thus the diluted earnings per share is the same as the basic earnings per share.

#### 23. Dividends

The Board does not recommend any payment of interim dividend for the six months ended 30 June 2011 (six months ended 30 June 2010: nil). A final dividend of RMB0.16 per ordinary share for 2010, amounting to a total dividend of RMB106,074,000, approved at the annual general meeting of the Company on 13 June 2011, was paid on 8 July 2011.

#### 24. Contingent liabilities

	30 June	31 December
	2011	2010
	RMB'000	RMB'000
Guarantees given to banks in respect of mortgage facilities granted to third parties	821,863	304,220

The Group had issued performance guarantees in respect of mortgage facilities granted by certain banks relating to the mortgage loans arranged for certain purchasers of property projects developed by the Group. The banks will release such guarantees upon delivery of the building ownership certificates of these properties to the banks as securities.

#### 25. Related-party transactions

Apart from the related party transaction disclosed in Note 15(b), the Group had no other significant related party transactions during the six months ended 30 June 2011.







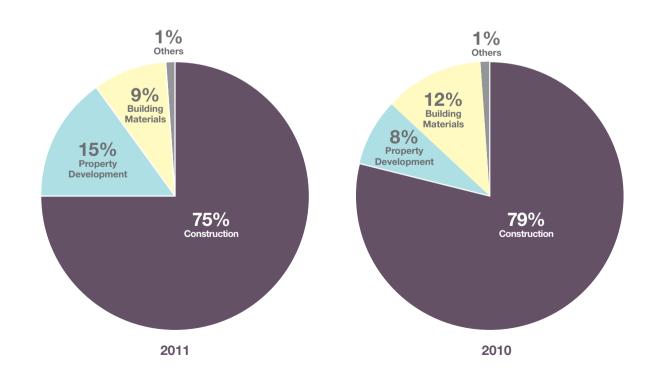
## Management Discussion and Analysis

#### **Results Review**

For the six months ended 30 June 2011, the Group achieved a consolidated revenue of RMB7,405,059,000, representing an increase of approximately 32% from the corresponding period last year; operating profit amounted to RMB711,457,000, representing a significant increase of approximately 79% from the corresponding period last year; profit attributable to the owners of the Company amounted to RMB437,797,000, representing a significant increase of approximately 75% compared to the same period last year; earnings per share was RMB0.66, representing an increase of approximately 74% compared to the same period last year. The significant increase in operating profit was largely attributable to the significant increase in revenue and operating profit from the property development business as compared to the same period last year.

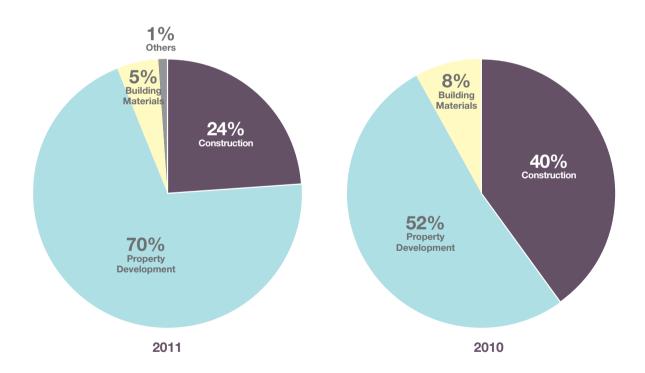
#### Revenue

	For the six months ended 30 June				
	2011		2010		Change
	RMB'000	% of total	RMB'000	% of total	
Construction	E EEO 044	750/	4 46E 0EC	700/	0.40/
Construction	5,553,244	75%	4,465,956	79%	24%
Property Development	1,106,695	15%	462,922	8%	139%
Building Materials	669,116	9%	646,617	12%	3%
Others	76,004	1%	46,953	1%	62%
Total	7,405,059	100%	5,622,448	100%	32%



### **Operating Profit**

	2011		2010		Change
	RMB'000	% of total	RMB'000	% of total	
Construction	170,713	24%	160,805	40%	6%
Property Development	500,642	70%	206,043	52%	143%
Building Materials	34,415	5%	33,621	8%	2%
Others	5,687	1%	(2,141)	0%	N/A
Total	711,457	100%	398,328	100%	79%



#### **Construction Business**

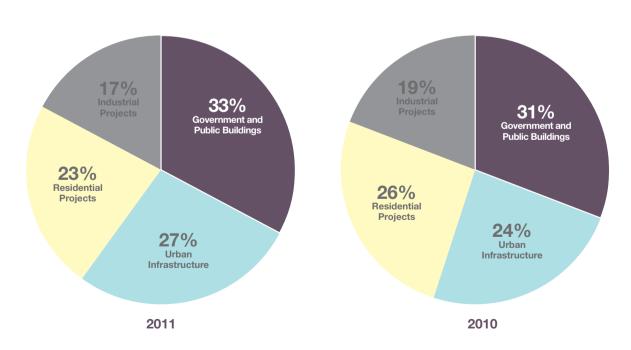
For the six months ended 30 June 2011, the Group's construction business achieved a revenue of RMB5,553,244,000, representing a growth of approximately 24% over the same period last year. Operating profit amounted to RMB170,713,000, representing an increase of approximately 6% over the same period last year.

As at 30 June 2011, the Group's total contract value under construction-in-progress amounted to RMB37,500,043,000, representing an increase of approximately 17% over the same period last year. The total contract value for the Group's construction-in-progress is analysed below:

#### By project nature:

As at 30 June

	As at 50 Julie					
	2011		2010		Change	
	RMB'000	% of total	RMB'000	% of total		
Government and Public Buildings	12,375,014	33%	9,900,167	31%	25%	
Urban Infrastructure	10,125,012	27%	7,664,645	24%	32%	
Residential Projects	8,625,010	23%	8,303,365	26%	4%	
Industrial Projects	6,375,007	17%	6,067,844	19%	5%	
Total	37,500,043	100%	31,936,021	100%	17%	

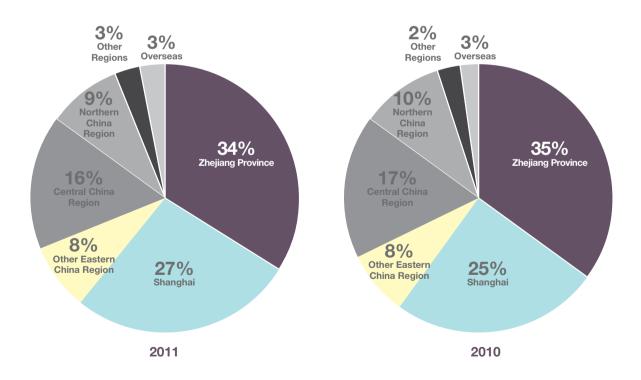


#### By region:

Δς	at	30	June	
MO	aι	JU	Julie	,

As at oo cane				
2011		2010		Change
RMB'000	% of total	RMB'000	% of total	
12,750,015	34%	11,177,607	35%	14%
10,125,012	27%	7,984,005	25%	27%
2,925,003	8%	2,554,882	8%	14%
6,000,007	16%	5,429,124	17%	11%
3,525,004	9%	3,193,602	10%	10%
1,125,001	3%	638,720	2%	76%
1,050,001	3%	958,081	3%	10%
37,500,043	100%	31,936,021	100%	17%
	RMB'000 12,750,015 10,125,012 2,925,003 6,000,007 3,525,004 1,125,001 1,050,001	RMB'000 % of total  12,750,015 34% 10,125,012 27% 2,925,003 8% 6,000,007 16% 3,525,004 9% 1,125,001 3% 1,050,001 3%	RMB'000       % of total       RMB'000         12,750,015       34%       11,177,607         10,125,012       27%       7,984,005         2,925,003       8%       2,554,882         6,000,007       16%       5,429,124         3,525,004       9%       3,193,602         1,125,001       3%       638,720         1,050,001       3%       958,081	RMB'000         % of total         RMB'000         % of total           12,750,015         34%         11,177,607         35%           10,125,012         27%         7,984,005         25%           2,925,003         8%         2,554,882         8%           6,000,007         16%         5,429,124         17%           3,525,004         9%         3,193,602         10%           1,125,001         3%         638,720         2%           1,050,001         3%         958,081         3%

<sup>\*</sup> Overseas construction business was principally carried out in three African countries, namely Djibouti, Botswana and Seychelles.



The Group's construction business has principally realised its strategic expansion plans on "going out of Zhejiang and Yangtze River Delta, and replicating the whole of nation", through expansion and development of new markets, with approximately 66% of the Group's construction business outside the Zhejiang Province today. The Chinese government has, once again, included in its "Twelfth Five-Year-Plan" in fostering deeper and substantial development in Western China after a rapid development in the same region in the past ten years. Simultaneously, riding on the cross-geographical development in Xinjiang Region, a large number of infrastructural and livelihood related construction projects have been underway, which offers tremendous growth opportunities for the development of construction enterprises. The Group has seized this opportunity and has entered into the construction market in Xinjiang Region as early as in 2010. During the period, the Group has entered into two new construction markets, namely, Shanxi and Guangdong Provinces.

The Group's construction reputation is well perceived by the market of its superior project management skills and capability, and excellent construction quality, with priority projects such as government and public buildings, urban infrastructure and high-end properties as its core clients. During the period, the Group had secured new construction contract value amounting to approximately RMB8,000,000,000 (corresponding period of 2010: RMB5,800,000,000), representing an increase of approximately 38% compared to the same period last year, which includes a large number of high-end projects such as Shangrao Stadium, Yinzhou Sewage Treatment Plant, Wenzhou Finance and Tax Office Building, and Forte Taiyuan Banshanjun. The Group's overseas construction business has maintained its steady growth by adopting proactive but prudent approach.

## Property Development Business Property Sales

For the six months ended 30 June 2011, the revenue of the Group's property development business amounted to RMB1,106,695,000 (revenue before deductions of sales tax and related levies was RMB1,275,590,000), representing an increase of approximately 139% from the same period last year. Operating profit amounted to RMB500,642,000, representing a significant increase of approximately 143% compared to the same period last year.

During the period, the substantial increase in revenue and operating profit of the Group's property development business was primarily attributable to significant increase in sold floor areas compared to the same period last year, details of which are tabulated below:

Project	Location	Average Selling Price (RMB/Sqm)	Floor Areas Sold (Sqm)	Revenue (RMB'000)
Baoye Tongcheng Green Garden	Hefei	5,558	105,134	584,348
Baoye Four Seasons Garden	Shaoxing	31,744	15,579	494,536





Baoye Four Seasons Garden Phase I, the Lian Garden, the Group's premier project, started the pre-sale in August 2010 and 15,579 square metres have been speedily sold out, which has been delivered and accounted for in revenue during the period, realising RMB494,536,000 in revenue.

#### **Projects under Development**

As at 30 June 2011, the projects under development of the Group are tabulated below:

		<b>Estimated Gross</b>	<b>Equity Interest</b>
Project Name	Location	Floor Areas	of the Group
		(Sqm)	
Baoye Four Seasons Garden	Shaoxing	510,000	100%
Daban Fengqing	Shaoxing	280,000	100%
Yuyuan	Shaoxing	89,000	49%
Yangxun Commercial Centre	Shaoxing	36,000	100%
Jiangwan Green Garden	Shaoxing	49,000	100%
City Green Garden Phase IV	Hefei	100,000	100%
Baoye Dongcheng Square	Hefei	228,500	100%
Baoye Xudong Yayuan	Wuhan	31,000	100%
Jiangwan Luyuan	Hangzhou	67,000	100%

Baoye Four Seasons Garden is located in Kuaijishan Tourist Resort Zone, a "province-rank" resort district in Zhejiang Province. With historical culture and spectacular scenery, the area is where ancient civilisation flourished. Other than its profound cultural tradition and being the origin of many myths and folklores, the area also has a large number of historical heritages. Being only 5 kilometres from downtown of Shaoxing City, it is known as the "natural treasure in the heart of a city". Baoye Four Seasons Garden has a site area of approximately 1,050,000 square metres with 0.5 time plot ratio and a planned gross floor area of approximately 525,000 square metres for the development of deluxe villas, semi-detached villas, garden villas and town houses. It also consists of a golf club and a five-star resort hotel, a country park and a central lakeside garden with full-fledged facilities. The Liu Garden of Baoye Four Seasons Garden Phase I have been completely sold out, and the Ming Garden and Xi Garden of Phase II will commence its pre-sale in the second half of 2011.





Daban Fengqing is located in Keqiao, Shaoxing County, having a total site area of approximately 100,000 square metres and an estimated gross floor area of 280,000 square metres. The land is in the development zone of the future central business district of Keqiao, alongside the "dual lake" district, east of Dabanhu, served by well-developed community facilities. The project is positioned as a premier residential property in Keqiao, Shaoxing County and has been developed in two phases. Daban Fengqing Phase I with an area of approximately 130,000 square metres has been completely sold out and will be delivered to purchasers in October 2011 while Daban Fengqing Phase II, with an area of approximately 150,000 square metres, is under pre-sale, and approximately 70% of which has been pre-sold. It is expected that the sale units will be delivered to purchasers in 2012.

Yuyuan, located at No.1 Yangming Road, Shaoxing City, having a total site area of approximately 180,000 square metres and an estimated gross floor area of 89,000 square metres. The Group and Greentown China Holdings Limited, a listed company on The Stock Exchange of Hong Kong Limited (stock code: 3900), jointly acquired the land and developed it into a high-end property project in which the Group is interested in 49%. The land area is within the resort district of Kuaijishan Tourist Resort Zone, a prime location in Shaoxing City and is of close proximity to the Group's golf club and Baoye Four Seasons Garden. Yuyuan has been developed as a low density deluxe villa project. It is expected that 27 sale-units of Phase I will be delivered to purchasers in September 2011 and the remaining four phases are currently under development.

Yangxun Commercial Centre, located in the centre of Yangxunqiao Township, Shaoxing County, has a site area of approximately 10,000 square metres with 3.68 times plot ratio and an estimated gross floor area of approximately 36,000 square metres. This project consists of residential, commercial units and agricultural products market complex. The project has been entirely sold out and is expected to be delivered to purchasers in 2012.

Jiangwan Green Garden is located in Yangxunqiao, Shaoxing County, with a total site area of approximately 37,870 square metres and an estimated gross floor area of approximately 49,000 square metres. The project consists of high-rise residential buildings, villas, town houses and some commercial units with beautiful scenery and convenient transportation. The project is currently under construction and is expected to be ready for pre-sale in the first half of 2012.

City Green Garden is located in Yaohai District, a prime developing zone in Hefei City, Anhui, with convenient transportation. It comprises high-end properties with a portion of commercial units and offices. City Green Garden has a total gross floor area of approximately 520,000 square metres, developed in four phases, of which Phase I, Phase II and Phase III have been completed and accounted for as revenue in the past few years. City Green Garden Phase IV, with an estimated gross floor area of approximately 100,000 square metres, is currently under development and is expected to be ready for pre-sale in the second half of 2011.





Baoye Dongcheng Square is located in Changjiang East Road, the business centre in Hefei, with convenient transportation and full community services. The project has a site area of approximately 63,500 square metres with an estimated gross floor area of approximately 228,500 square metres. It is a city complex development project comprising residential units, commercial units and offices. It is aimed to be developed as the landmark and commercial centre at Dongmen, east of Hefei. The project is expected to be ready for pre-sale in the second half of 2011.

Baoye Xudong Yayuan is located in Xudong Road, Wuchang District, Wuhan, with well-developed facilities and convenient transportation, having a total site area of approximately 21,000 square metres and 2.8 times plot ratio for development of small dwelling-size properties of approximately 31,000 square metres. This project is positioned as a low-density living community which is uncommon in downtown areas. As at the date of this report, the project has been entirely sold out and will be delivered to purchasers in September 2011.

Jiangwan Luyuan is located in Xiaoshan District, Hangzhou, having a total site area of approximately 50,000 square metres and a total gross floor area of approximately 67,000 square metres, facing the China Textile City with good location and convenient transportation and community facilities. The project will be developed into a low-carbon, green and environmental-friendly residential community with low-rise residential buildings and town houses. At present, the planning work is progressing on well and is expected to be ready for pre-sale in the first half of 2012.

#### **Newly Acquired Land Reserves**

On 30 June 2011, the Group had successfully bid for a parcel of residential land use rights, located at the East Lake High-tech Development Zone in Wuhan, at a total consideration of RMB602,000,000. The land has a total site area of approximately 100,000 square metres with 2.3 times plot ratio and an estimated gross floor area of approximately 230,000 square metres. The Group holds 100% interest of the project.





#### **Building Materials Business**

For the six months ended 30 June 2011, the revenue of the Group's building materials business was RMB669,116,000, representing an increase of approximately 3% over the same period last year; operating profit was RMB34,415,000, representing an increase of approximately 2% over the same period last year.

The revenue breakdown of the Group's building materials for the six months ended 30 June 2011 is analysed below:

	For the six months ended 30 June		
	2011	2010	Change
	RMB'000	RMB'000	
Curtain Wall	229,094	216,551	6%
Ready-mixed Concrete	171,682	145,355	18%
Furnishings and Interior Decorations	160,623	158,266	1%
Steel Structure	65,719	65,145	1%
Wooden Products and Fireproof Materials	26,889	25,020	7%
Concrete Pipes	9,654	30,951	-69%
Others	5,455	5,329	2%
Total	669,116	646,617	3%

During the period, the Group's building materials business continues to maintain stable growth and development, and has registered improvements in almost all sectors of business. The reduction in revenue for concrete pipes sector was due to the fact that a rental contract was signed between the Group and a third party in March 2011, pursuant to which the Group shall receive a sum of rental from the third party in exchange for the leased premises, plant and equipment, whilst the said rental income had not been accounted for as revenue of building materials business.

Revenue generated from the curtain wall sector has been increased steadily. The Group continues to maintain long-term business relationship with some major and renowned property developers, such as Greentown China, Vanke, Wanda, and China Merchant Property Development in China. During the period, the curtain wall contract value of the landmark building of Shenzhen China Merchant Square in Shekou, Shenzhen, amounted to approximately RMB117,000,000. Besides, the Group also solicited six curtain wall projects for Wanda Plazas located in Keqiao, Shijiazhuang, Fuzhou, Quanzhou, Daqing in Heilongjiang and Jiangqiao in Shanghai.





The Group has begun the research and development of industrialised building materials since 1992. In 1997, it became one of the national pilot companies of industrialised housing nominated by the Ministry of Housing and Urban-Rural Construction (the only one in Zhejiang Province). In March 2006, the Group started the research and development cooperation with Daiwa House on housing industrialisation towards to Chinese market. In 2009, the Construction and Housing Industrialisation Research Institute of National Engineering and Technological Research Centre was established in the Group. The Group was awarded the "National Housing Industrialisation Base" in the same year. At present, the Group has established three Building Materials Industrial Parks in Shaoxing, Hefei and Wuhan, and its businesses have been extended to cover the areas of Yangtze River Delta and central China. In June 2011, the industrialisation of housing research development project co-developed by Baoye and Daiwa House has received the award of the "Science and Technology Achievement in Construction Industry Appraisal Certificate" granted by the Ministry of Housing and Urban-Rural Construction, setting out the standards for industrialised housing that can be deployed in the nation wide market.

#### **Business Prospect**

During the period, China's overall economy remained strong, with GDP increased by 9.6% compared to the same period last year; per capita disposable income of urban residents has reached RMB11,041, representing an increase of 13.2% over the same period last year; and the fixed assets investment increased by 25.6% compared to the same period last year, in which property sector accounts for 32.9% compared to same period last year. It is expected that government austerity macroeconomic measures will be focused on controlling inflation and maintaining economic growth. In the situation where economic growth tends to slow down in the second half of the year, government control measures will be gradually eased or softened out, taking into consideration of the enhanced banks' credit tightening up measures that was regulated by the Chinese government in the beginning of the year which has shown positive effects against the property markets. However, the weakened property prices would call for an increase in demand for housing because of increase in urbanisation and investment in properties is still the preferred choice of investment for general investors and that general demand for housing remains strong in China. At the same time, followed by the speedy development in government affordable housing, fixed assets investment will increase steadily, all of which will preserve a good operating environment for the Group's businesses taken as a whole.

## Construction business is the platform for the Group's business development

The Group will continue to adopt the operating strategy of "going out of Zhejiang and Yangtze River Delta, and replicating the whole of nation" leveraged by the advantage and core competencies that are brought by the "three-in-one" business model. The Group will continue to strengthen its management capabilities and skills, and implement localisation of management in each of the regional operating centres in realising the economic benefits giving rise by the economies of scale and business expansion.





Infrastructural construction in China remains strong, with the humongous and sizable scale of affordable housing construction available in the market place, business opportunities for the construction business will be enormous. Sighting this opportunity, the Group will participate actively in infrastructural construction and affordable housing construction. As at the date of this report, the Group has contracted for affordable housing construction for approximately 800,000 square metres with a total contract value of RMB1,200,000,000.

Benefiting from the rapid economic development in central China, the two regional subsidiaries of the Company in Hubei and Anhui are able to capture this golden opportunity to speed up their developments. With the completion of restructuring and reorganisation after the acquisition, the operating profit of Hubei Baoye generated from the three core businesses in construction, property development and building materials have registered rapid growth. During the period, the construction business of Hubei Baoye accounts for approximately 19% of the total revenue of construction business of the Group. With this pace of rapid growth and steady development, Hubei Baoye and Anhui Baoye will continue to increase its market share in central China and will be able to contribute higher profit contribution to the Group's construction business.

#### Property development business contributes substantial profit for the Group

During the period, the government announced and executed a series of austerity macroeconomic control policies and measures by imposing restrictions on property purchase and bank credit lending. These policies and measures would have deepened and would have no doubts in creating obstacles aiming to softening the property market demand and land auction activities in the short run. However, the Group firmly believes that moderate regulatory restrictions can portray a more reasonable, healthy and steady market in building a sustainable and equitable operating environment for the property market.

With respect to property sales, under the government's tightening macroeconomic policies and measures, the Group will maintain its responsiveness to market demand and market conditions from time to time and will develop property projects within its own capability and capacity only. Balancing between the Group's profitability and healthier long-term development, the Group will endeavor and adopt flexible marketing and sales initiatives to withstand these austerity control policies and measures undertaken by the Chinese government.

With respect to property project development, based on changing market demand and prevailing property development conditions, the Group will adjust its development strategies to shorten the project development cycle and speed up the use and development of current land reserve.





With respect to land reserve, it is expected that the control policies and measures will be deepened in the second half of 2011. With an increase in land supply and increase in cash strain of property developers, land prices are expected to be lower in the second half of 2011. The Group will pay particular attention to the land supply market in securing additional land resources through public tender, public auction, and acquisition supported by the Group's healthy cash flow, strong financial position and sound bank credit records in the territories of Shanghai, Anhui, Hubei and Zhejiang.

#### Building materials business is an important strategy to sustain continuous growth for the Group

Under the policy of promoting green and environmental-friendly housing, it is most notably for the Group to rationalise and research for China's building and construction development in the past 100 years. Relying on the Group's competitive advantage in technology research and construction methodologies in the industrialisation of housing and combining technologies with land resources, it will emphasize on development of green and low-carbon residential housing. At the same time, the Group intends to provide full range of products lines and services as well as high quality products to sizeable corporate enterprises.

The Chinese government implements and pushes the construction of affordable housing in very large scale, calling for speedy construction and energy-saving. In this connection, the construction of affordable housing will offer a golden opportunity for the growth and development of industrialised housing. The Group's three building materials industrial parks in Shaoxing, Hefei and Wuhan will be able to benefit from this policy and the development in industrialization of housing.

The social, economic and family lifestyle in China including the requirements for residential housing have undergone radical changes in recent years. To cater for different varieties of individual preferences, the Group will therefore adopt customisation and standardisation of individual designs in different property development projects to improve the housing construction quality by industrialisation of housing.

## **Financial Review**

#### **Financial Policies**

The Group has adopted prudent financial policies and exercised tight risk management control over its investment, financing and cash as well as maintaining a sound capital structure. The Group will adjust its investment, financing and capital structure from time to time according to sustainable development and internal resources available, with a view to optimising the capital structure of the Group.

The Group has established a financial settlement centre, which centralises funding for the Company and all of its subsidiaries at the group level. The Board believes that such policy can achieve better control on the treasury operations, minimise financing risks and lower the average cost of funding.





#### Financial Resources and Liabilities

With the support of steady increase in cash flow, sound credit record and excellent reputation in the industry, the Group preserved the AAA credit rating by a credit rating institution recognised by the People's Bank of China. Such excellent credit rating will benefit the Group's financing activities and allows the Group to continue to enjoy the prime rate offered by the banks. During the period, the Group maintained most of its borrowings on an unsecured basis. The amount of secured debt accounted for approximately 24% (corresponding period of 2010: 23%) of the total borrowings. In addition, approximately 29% of the total borrowings (corresponding period of 2010: 21%) were jointly guaranteed by the chairman of the Board, Mr. Pang Baogen and the Company to the lending banks. Leveraging on its excellent credit rating, the Group intends to continue to obtain its borrowings on an unsecured basis, which will be supplemented by project financing when necessary.

The Group's objectives in the management of capital and financial resources are to safeguard the Group's ability to operate as a going concern in order to provide returns for shareholders and benefits for other stakeholders and to maintain an optimal capital structure to reduce the cost of capital.

The Group's financial position has been satisfactory and has maintained net cash. The Group has sufficient capital resource to expand its business, details of which are analysed below:

	As at 30 June		
	2011		
	RMB'000	RMB'000	
Cash and cash equivalents	2,005,933	1,841,610	
Restricted bank deposits	130,371	412,447	
Less: total borrowings	(536,450)	(1,974,261)	
Net cash	1,599,854	279,796	
Total equity attributable to the owners of the Company	4,103,760	3,520,518	
Net cash ratio	39.0%	7.9%	

Net cash ratio = net cash/total equity attributable to the owners of the Company





#### **Other Key Financial Ratios**

			As at 30 June	
			2011	2010
Return on equity			10.7%	7.1%
Net assets value per share (RN	ИB)		6.19	5.31
Current ratio			1.36	1.31
Return on equity	=	profit attributable to the owners of the Company/total ec the Company	quity attributable to th	ne owners of
Net assets value per share	=	total equity attributable to the owners of the Company, end of the period	/number of issued s	hares at the
Current ratio	=	current assets/current liabilities		

During the period, return on equity and net assets value per share recorded a significant increase compared to the same period last year due to the contribution of revenue and operating profit derived from the property development. The satisfactory results attributable to the sale of pre-sale units recorded a large amount of cash inflow from operating activities. Besides, bank borrowings decreased compared to the same period last year and the Company is in the position of net cash, with a net cash ratio of 39%. The Group's financial position is much stronger as compared to that of the same period last year.

### **Cash Flow Analysis**

	Six months ended 30 June		
		2011	2010
	Note	RMB'000	RMB'000
Cash inflow/(outflow) from operating activities	<i>(i)</i>	84,649	(223,480)
Cash inflow from investing activities	(ii)	14,227	60,887
Cash (outflow)/inflow from financing activities	(iii)	(40,831)	326,751
Net increase in cash and cash equivalents		58,045	164,158

### Note:

- (i) During the period, the net cash inflow from operating activities was RMB84,649,000, an increase of cash inflow of RMB308,129,000, which was primarily attributable to the strong cash inflow due to the satisfactory pre-sale of property units.
- (ii) During the period, the net cash inflow from investing activities was RMB14,227,000, a decrease of cash inflow of RMB46,660,000 as compared to the same period last year, which was primarily due to the decrease of disposals of raw materials, property, plant and equipment.
- (iii) During the period, the net cash outflow from financing activities was RMB40,831,000, which was primarily attributable to the repayment of bank borrowings during the period.

#### **Land Appreciation Tax**

The Group has consistently complied with the tax rules and regulations in the PRC and conformed to the Hong Kong Financial Reporting and Accounting Standards in accounting for such tax provision, and has also prepaid the land appreciation taxes based on the sale values multiplied by certain assessed rates determined by the respective local tax authorities where the properties are located. For the six months ended 30 June 2011, the Group's land appreciation tax amounted to approximately RMB110,804,000. Besides, the Group is an integrated enterprise with construction, property development and building materials as its three main businesses. Therefore, the financial impact resulting from the tax pronouncement towards the Group's operating results would be minimal.

#### **Administrative Expense**

The Group's administrative expense amounted to RMB157,059,000 for the six months ended 30 June 2011 as compared to RMB143,465,000 for the six months ended 30 June 2010, representing a moderate increase of RMB13,594,000, or 9.5%. Followed by the business expansion and increase of the employees' salaries and benefits, administrative expenses had increased accordingly during the period.

#### **Financial Expenses**

During the period, financial expenses of RMB10,155,000 were mainly interest expenses attributable to bank borrowings, a decrease of RMB17,160,000 compared to that of the same period last year of RMB17,315,000, which was primarily due to reduction in bank borrowings.

#### **External Guarantee and Fulfillment**

	30 June	31 December
	2011	2010
	RMB'000	RMB'000
Guarantees given to banks in respect of mortgage facilities granted to certain purchasers	821,863	304,220

The Group had issued performance guarantees in respect of mortgage facilities granted by certain banks relating to the mortgage loans arranged for certain purchasers of property projects developed by the Group. The banks will release such guarantees upon the delivery of the building ownership certificates of such properties to the banks as securities.

#### **Details of the Charges on the Group's Assets**

As at 30 June 2011, land use rights, property, plant and equipment and properties under development at a total value of approximately RMB775,385,000 (as at 31 December 2010: RMB889,288,000) were pledged to banks as security in securing bank borrowings.

#### Capital Expenditure Plan

The Group adopts a prudent approach in capital expenditure spending to secure cash resources on safety basis. The Group will pay more attention to market changes and will increase its investments in acquisition of land and relevant businesses at appropriate times with reasonable costs

#### Adjustment of RMB Exchange Rate and Foreign Exchange Risks

The majority of the Group's business and all bank borrowings are denominated and accounted for in RMB. Therefore, the Group does not have significant exposure to foreign exchange fluctuation. The Board does not expect the adjustment of RMB exchange rate and other foreign exchange fluctuations will have material impact on the business operations or financial results of the Group.

#### **Dividends**

The Board resolved not to declare any payment of interim dividend for the six months ended 30 June 2011.

# Corporate Governance



The Group is committed to establishing an efficient, orderly and transparent corporate governance mechanism and strives to comply with the Company Law, the Listing Rules and other relevant laws and regulations and will regularly review the corporate management activities to enhance corporate value so as to ensure a sustainable development of the Company and to maximise shareholders' returns.

## **Code on Corporate Governance Practices**

In the opinion of the Board, the Company has complied with the Code on Corporate Governance Practices as set out in Appendix 14 to the Listing Rules throughout the six months ended 30 June 2011, except that the role of the chief executive officer of the Group has been assumed by Mr. Pang Baogen, the chairman of the Board. Three general managers have been appointed to oversee and manage the three main business activities (construction, property development and building materials) of the Group respectively, each of whom has shared the duty of the chief executive officer to which they manage. The Board believes that the current arrangement has installed a proper segregation of duties mechanism and adequately streamlined the responsibility well and a simple management structure can enhance the communication amongst staff at different levels as well as enabling execution of the Group's policies efficiently. Therefore, the Board endorsed the position of chief executive officer to be assumed by the chairman of the Board. Nevertheless, the Board will regularly review the management structure to ensure that it meets the business development requirements of the Group.

#### **Board of Directors**

The Board of Directors were elected by the AGM held on 13 June 2011. The Board consists of nine Directors, including five executive Directors, namely, Mr. Pang Baogen (the chairman of the Board), Mr. Gao Lin, Mr. Gao Jiming, Mr. Gao Jun and Mr. Jin Jixiang; one non-executive Director, namely, Mr. Fung Ching, Simon; and three independent non-executive Directors, namely, Mr. Chan Yin Ming, Dennis, Mr. Wang Youqing and Mr. Zhao Rulong. The composition of the Board reflects a balance between effectiveness and independence.

### **Audit Committee**

The audit committee of the Company consists of two independent non-executive Directors, namely, Mr. Chan Yin Ming, Dennis and Mr. Wang Youqing, and one non-executive director, Mr. Fung Ching Simon, with Mr. Chan Yin Ming, Dennis as the chairman of the audit committee. The audit committee held one meeting during the period, and all of the three members attended the meeting. The audit committee discussed the accounting policies as well as critical accounting estimates and assumptions with the management and discussed with the auditors on the audit plan and key audit areas. The audit objectives and the scope of the internal audit department of the Group were also discussed. The interim results of the Group for the six months ended 30 June 2011 had been reviewed by the audit committee before being approved by the Board.

### **Remuneration Committee**

The remuneration committee comprises two independent non-executive Directors, namely, Mr. Chan Yin Ming, Dennis and Mr. Zhao Rulong, and one executive Director, namely, Mr. Pang Baogen, with Mr. Chan Yin Ming, Dennis as the chairman of the remuneration committee. The remuneration committee is responsible for assessing the performance of executive directors, supervisors and senior management and making suggestion for formulating their remuneration policy, as well as assessing the benefits of the employees.

#### **Nomination Committee**

The nomination committee comprises two independent non-executive Directors, namely, Mr. Wang Youqing and Mr. Zhao Rulong, and one executive Director, namely, Mr. Gao Jiming, with Mr. Wang Youqing as the chairman of the nomination committee. The nomination committee is responsible for reviewing the structure, number of members and composition of the Board, identifying appropriate candidates for the position of Directors, and nominating such persons to be Directors and assessing the independence of the independent non-executive Directors.

Corporate Governance (continued)

#### **Auditors**

The re-appointment of PricewaterhouseCoopers as the Company's international auditor and the appointment of PricewaterhouseCoopers Zhongtian Certified Public Accountants as the Company's PRC statutory auditor were approved at the AGM which was held on 13 June 2011. Since then, Shine Wing CPAs Company Limited ceased to act as the Company's PRC statutory auditor.

## **Model Code for Securities Transactions by Directors**

The Board and the Supervisory Committee have adopted the Model Code for Securities Transactions by Directors of Listed Issuers ("Model Code") contained in Appendix 10 of the Listing Rules as its own code of conduct for securities transactions by the directors and supervisors. Specific enquiries have been made by the Company and all the directors and supervisors have confirmed that they have complied with the Model Code throughout the six months ended 30 June 2011. If any related employees possess information which may be considered as sensitive to the Company's share price and such information is not public, such employee has to comply with the written guidance, which is as strict as the Model Code.

#### **Investors Relations**

The Company pays great attention to maintain good relations with investors. It firmly believes that investor relations is an important aspect of a listed company. Transparency and efficiency in disclosing accurate corporate information pertaining to development strategies, operating performance, financial conditions and business prospects are important to investors. In order to obtain more information from its investors and the potential investors, the Group endeavors to interact with its shareholders, investors, analysts, investment banks and financial medias and release the latest announcement, circular, interim report and annual report, as well as the Company's newsletters.

## Other Information

## Interests of Directors, Supervisors, Chief Executive and Senior Management

As at the date this report, the interests and short positions of directors, supervisors, chief executive and senior management of the Company and any of the associated corporations within the meaning of Part XV of the Securities and Futures Ordinance, Chapter 571 of the Laws of Hong Kong ("SFO"), which are required to be (i) notified to the Company and HKEx pursuant to Division 7 and 8 of Part XV of the SFO; or (ii) entered into the register required to be kept by the Company under Section 352 of Part XV of the SFO; or (iii) notified to the Company and HKEx pursuant to the Model Code for Securities Transaction by Directors of Listed Issuers, were as follows:

					Approximate Percentage of the
			No. of	No. of	Total Registered
Directors/Senior			<b>Domestic Share</b>	H Share	Capital of the
Management	Relevant Entity	Capacity	(Long Position)	(Long Position)	Relevant Entity
Directors					
Mr. Pang Baogen	The Company	Individual	198,753,054		29.98%
Mr. Pang Baogen	The Company	Individual		3,180,000	0.48%
Mr. Pang Baogen	Zhejiang Baoye Curtain Wall Decoration Company Limited	Individual	361,244		0.71%
Mr. Gao Jiming	The Company	Individual	13,024,647		1.96%
Mr. Gao Jiming	Zhejiang Baoye Curtain Wall Decoration Company Limited	Individual	180,622		0.36%
Mr. Gao Lin	The Company	Individual	9,544,775		1.44%
Mr. Gao Lin	Zhejiang Baoye Curtain Wall Decoration Company Limited	Individual	120,415		0.24%
Mr. Zhou Hanwan*	The Company	Individual	8,233,510		1.24%
Mr. Zhou Hanwan*	Zhejiang Baoye Curtain Wall Decoration Company Limited	Individual	120,415		0.24%
Mr. Wang Rongfu*	The Company	Individual	7,147,039		1.08%
Mr. Wang Rongfu*	Zhejiang Baoye Curtain Wall Decoration Company Limited	Individual	120,415		0.24%
Mr. Gao Jun**	The Company	Individual	5,794,259		0.87%
Mr. Jin Jixiang**	The Company	Individual	2,440,527		0.37%
Senior Management					
Mr. Sun Guofan	The Company	Individual	11,705,283		1.77%
Mr. Lou Zhonghua	The Company	Individual	5,633,172		0.85%
Mr. Lou Zhonghua	Zhejiang Baoye Curtain Wall Decoration Company Limited	Individual	120,415		0.24%
Mr. Wang Rongbiao	The Company	Individual	2,647,911		0.40%
Mr. Wang Liequan	The Company	Individual	1,641,473		0.25%

Mr. Zhou Hanwan and Mr. Wang Rongfu retired as executive Directors by rotation at the AGM held on 13 June 2011.

Mr. Gao Jun and Mr. Jin Jixiang were appointed as executive Directors at the AGM held on 13 June 2011.

#### **Substantial Shareholders of H Shares**

As at 30 June 2011, so far as was known to the Directors, the following persons, other than Directors, supervisors and senior management of the Company, have an interest in the shares of the Company as recorded in the register required to be kept under the Section 336 of the SFO and which would fall to be disclosed to the Company under the provisions of Division 2 and 3 of Part XV of the SFO:

			<b>Approximate</b>
		Approximate	Percentage of
	Number of	Percentage of	the Total
	H Shares of	the Total Issued	Registered
	the Company Held	H Shares of	Share Capital of
Name	(Long Position)	the Company	the Company
Atlantis Investment Management (Hong Kong) Ltd	63,000,000	20.18%	9.50%
Liu Yang*	63,000,000	20.18%	9.50%
JPMorgan Chase & Co.	28,062,000	8.99%	4.23%
Norges Bank	28,030,000	8.98%	4.23%
HSBC Global Asset Management (Hong Kong) Limited	28,000,000	8.96%	4.22%
Henderson Global Investors Limited	24,948,000	7.99%	3.76%

<sup>\*</sup> The interest is held by Ms. Liu Yang through her controlled corporation, namely, Atlantis Investment Management (Hong Kong) Ltd.

#### Directors' and Supervisors' Rights to Acquire Shares or Debentures

At no time during the period, did the Company or any of its subsidiaries make any arrangement to enable the directors, the supervisors and their respective spouses or children under age of 18, to benefit from acquisition of the shares or debentures of the Company or any other corporation.

## **Changes of Directors, Supervisors and Senior Management**

Mr. Zhou Hanwan and Mr. Wang Rongfu retired as executive Directors by rotation at the AGM held on 13 June 2011, and Mr. Wang Youwei, Mr. Yi Deging and Mr. Hu Shaozeng retired as independent non-executive Directors by rotation at the AGM.

The appointment of Mr. Gao Jun and Mr. Jin Jixiang as executive Directors, Mr. Fung Ching, Simon as a non-executive Director and Mr. Zhao Rulong as an independent non-executive Director were approved at the AGM.

#### **Human Resources**

As at 30 June 2011, the Group had a total of approximately 3,720 permanent employees (as at 30 June 2010: 3,748). Also, there were approximately 74,473 indirectly employed construction site workers (as at 30 June 2010: 61,230). These workers were not directly employed by the Group. For the six months ended 30 June 2011, the total employee benefit expenses amounted to approximately RMB1,282,605,000 (corresponding period of 2010: RMB751,799,000). Employee benefit expenses include salary, insurance and other benefits. Remuneration is determined by reference to market terms as well as the performance, qualification and experience of the individual employee. The Group is subject to social insurance contribution plans organised by the PRC local government. In accordance with relevant national and local labour and social welfare laws and regulations, employee benefits provided by the Group include pension and medical insurance coverage, injury insurance, maternity insurance and unemployment insurance. The Group highly values human resources management, and is devoted to establishing a high quality team to support its long term business development. The Board is continuously working on devising, revising and implementing a more effective employee incentive plan to encourage superior performance of employees to fit into the Group's long term development plan.

#### **Connected Transactions**

During the period, the Group had no connected transaction that would require disclosure under the Listing Rules.

## **Purchase, Sale or Redemption of Securities**

During the period, neither the Company nor any of its subsidiaries has purchased, sold or redeemed any of the Company's listed securities.

## **Appreciation**

The Board would like to take this opportunity to express gratitude to its shareholders, customers, suppliers, banks, intermediaries and employees of the Company for their continuous patronage and support.

By order of the Board **Baoye Group Company Limited** Pang Baogen Chairman

Zhejiang, the PRC 22 August 2011

## **Definition**

In this interim report, unless the context otherwise requires, the following expressions have the following meanings:

AGM Annual General Meeting held on 13 June 2011

Anhui Baoye Baoye Anhui Company Limited, a subsidiary of the Company

Company

Board The Board of Directors of the Company

Building materials business The activities of research and development, production and sale of building materials

conducted by the Group

Company Law of the People's Republic of China

Construction business The activities of undertaking and implementation of construction projects conducted by

the Group

H share Overseas listed foreign share of nominal value RMB1.00 each in the registered capital of

the Company, which are listed on the Stock Exchange and subscribed for in HK dollars

HKEx Hong Kong Exchanges and Clearing Limited

Hubei Baoye Baoye Hubei Construction Group Company Limited, a subsidiary of the Company

Listing Rules The Rules governing the Listing of Securities on the Stock Exchange

Model Code Model Code for Securities Transactions by Directors of Listed Issuers

SFO Securities and Futures Ordinance, Chapter 571 of the laws of Hong Kong

Stock Exchange The Stock Exchange of Hong Kong Limited

Supervisory Committee The Supervisory Committee of the Company

The Company/Baoye Baoye Group Company Limited, a joint stock limited company incorporated in the PRC

and listed on the main board of the Stock Exchange

The Group/Baoye Group The Company and its subsidiaries

The period The six months ended 30 June 2011

## Information for Shareholders

#### **Directors**

#### **Executive Directors**

Mr. Pang Baogen, Chairman

Mr. Gao Lin

Mr. Gao Jiming

Mr. Zhou Hanwan

(Retired by rotation on 13 June 2011)

Mr. Wang Rongfu

(Retired by rotation on 13 June 2011)

Mr. Gao Jun

(Appointed on 13 June 2011)

Mr. Jin Jixiana

(Appointed on 13 June 2011)

### **Non-executive Director**

Mr. Fung Ching, Simon (Appointed on 13 June 2011)

#### Independent Non-executive Directors

Mr. Wang Youwei

(Retired by rotation on 13 June 2011)

Mr. Yi Deging

(Retired by rotation on 13 June 2011)

Mr. Hu Shaozeng

(Retired by rotation on 13 June 2011)

Mr. Chan Yin Ming, Dennis

Mr. Wang Youging

Mr. Zhao Rulong

(Appointed on 13 June 2011)

## **Supervisors**Supervisors

Mr. Kong Xiangquan, Chairman

Mr. Qian Yongjiang

Mr. Yuan Ajin

### **Independent Supervisors**

Mr. Li Yongsheng

Mr. Zhang Xindao

#### **Audit Committee**

Mr. Chan Yin Ming, Dennis, Chairman

Mr. Fung Ching, Simon

Mr. Wang Youqing

## **Remuneration Committee**

Mr. Chan Yin Ming, Dennis, Chairman

Mr. Zhao Rulong

Mr. Pang Baogen

#### **Nomination Committee**

Mr. Wang Youging, Chairman

Mr. Zhao Rulong

Mr. Gao Jiming

## **Company Secretary**

Ms. Ngan Lin Chun, Esther FCIS, FCS

## **Auditors**

#### **International Auditor**

PricewaterhouseCoopers Floor 22, Prince's Building Central, Hong Kong

#### **Statutory Auditor**

PricewaterhouseCoopers Zhongtian CPAs Floor 38, Shun Hing Square Di Wang Commercial Centre 5002 Shennan Road East

Shenzhen, PRC

Post Code: 518008

## Legal Advisers As to Hong Kong law

Mallesons Stephen Jaques

Floor 13, Gloucester Tower

The Landmark

15 Queen's Road Central

Central, Hong Kong

#### As to PRC law

Fenxun Partners

Suite 1008, China World Tower 2

China World Trade Centre

No.1 Jianguomenwai Avenue

Beijing, PRC

Post Code: 100004

## Hong Kong H Share Registar

Tricor Tengis Limited Floor 26, Tesbury Centre 28 Queen's Road East Wanchai, Hong Kong

### **Principal Banks**

Agricultural Bank of China Limited

Bank of China Limited

Bank of Communications Company

Limited

China Construction Bank Corporation

China Minsheng Banking Corporation

Limited

Industrial and Commercial Bank of China

Limited

Industrial Bank Company Limited

Shanghai Pudong Development Bank

Company Limited

Shenzhen Development Bank Limited

## **Registered Address**

Yangxunqiao Township

Shaoxing County

Zhejiang Province, PRC

Tel: 86 575 84069420

Post Code: 312028

# **Correspondence Address** in Hong Kong

Room 1902, MassMutual Tower,

38 Gloucester Road,

Wanchai, Hong Kong

# Authorised Representatives

Mr. Pang Baogen

Mr. Gao Jiming

## **Stock Code**

HKEx ("2355")

#### Contact

Investor Relations Department

Baoye Group Company Limited

Tel: 86 575 84135837

Fax: 86 575 84118792

E-mail: irbaoye@baoyegroup.com

## Website

www.baoyegroup.com