Hong Kong Exchanges and Clearing Limited and The Stock Exchange of Hong Kong Limited take no responsibility for the contents of this announcement, make no representation as to its accuracy or completeness and expressly disclaim any liability whatsoever for any loss howsoever arising from or in reliance upon the whole or any part of the contents of this announcement.



BROCKMAN MINING LIMITED

布萊克萬礦業有限公司* (incorporated in Bermuda with limited liability) (SEHK Stock Code: 159)

(ASX Stock Code: BCK)

OVERSEAS REGULATORY ANNOUNCEMENT

The shares of Brockman Mining Limited (the "Company") are dually listed on The Stock Exchange of Hong Kong Limited and on ASX Limited. This announcement is made pursuant to Rule 13.09(2) of the Rules Governing the Listing of Securities on The Stock Exchange of Hong Kong Limited.

The following is the text of an announcement released by the Company on ASX Limited on 11 March 2015.

By order of the board of directors of Brockman Mining Limited Chan Kam Kwan, Jason Company Secretary

Hong Kong, 11 March 2015

As at the date of this announcement, the board of directors of the Company comprises Mr. Kwai Sze Hoi (Chairman), Mr. Liu Zhengui (Vice Chairman), Mr. Ross Stewart Norgard and Mr. Warren Beckwith as nonexecutive directors; Mr. Chan Kam Kwan, Jason (Company Secretary), Mr. Kwai Kwun Lawrence and Mr. Colin Paterson as executive directors; Mr. Yap Fat Suan, Henry, Mr. Uwe Henke Von Parpart, Mr. Yip Kwok Cheung, Danny and Mr. Choi Yue Chun, Eugene as independent non-executive directors.

* For identification purpose only

BROCKMAN BROCKMAN MINING LIMITED 布萊克萬礦業有限公司

IT'S A GOOD TIME TO SECURE INFRASTRUCTURE

Australian Journal of Mining 2015 Global Iron Ore and Steel Forecast Conference

Colin Paterson, Executive Director, Brockman Mining Limited

Disclaimer

This presentation has been prepared by and issued by Brockman Mining Limited ("Brockman" or "the Company") to assist it in informing interested parties about the Company. It should not be considered an invitation or offer to subscribe for or purchase any securities in the Company or as an inducement to make an offer or invitation with respect to those securities. No agreement to subscribe for securities in the Company will be entered into on the basis of this presentation.

This presentation contains forward looking statements. While Brockman has no reason to believe that any statements are either false, misleading or incorrect, it cannot guarantee that through either passage of time or actions beyond the control of Brockman, they will not become so.

You should not act or refrain from acting in reliance on this presentation material. This overview of Brockman does not purport to be all inclusive or to contain all information which its recipients may require in order to make an informed assessment of the Company's prospects. You should conduct your own investigation and perform your own analysis in order to satisfy yourself as to the accuracy and completeness of the information, statements and opinions contained in this presentation before making any investment decisions.

There are a number of risks, both specific to Brockman and of a general nature which may affect the future operating and financial performance of Brockman and the value of an investment in Brockman including and not limited to economic conditions, stock market fluctuations, iron ore demand and price movements, access to infrastructure, timing of environmental approvals, regulatory risks, operational risks, reliance on key personnel, reserve and resource estimations, native title and title risks, foreign currency fluctuations and mining development.

Overview

- About Brockman
- Financial backing
- Projects overview
- Infrastructure Solution
- Conclusion



Capital Structure

Brockman Mining Limited is listed on the HKEx (159) and the ASX (BCK)

	March 2015
Shares on issue	8.4 billion
Market capitalisation (i)	A\$444.2 million
Cash on hand (ii)	A\$22.2 million
Debt	nil
Enterprise value	A\$424.5 million
Options on issue	352.5 million

(i) As of 6th March 2015 at A\$0.053 per share

(ii) As of 31st December 2014 (A\$ to HKD at 6.33)



Brockman - a producer in the making

- Brockman has 35 Mtpa to underpin an East Pilbara infrastructure solution.
- Both Marillana (20mtpa) and Ophthalmia (15 Mtpa) projects offer significant tonnage throughput, long mine life (15-20 years) and products marketed in the 62% Fe index.
- Brockman maintains a foundation shareholder position in North West Infrastructure (NWI). NWI is the delivery vehicle for the State Government's conferral of 50 Mtpa 'B' class capacity allocation to develop a Junior Port facility at South West Creek in Port Hedland port.



Strong Shareholder Support

- Brockman is supported by both Chinese and Australian shareholders.
- Brockman's major shareholders have significant investment interests in China and Australia which will facilitate the commercialisation of Marillana.
- The largest shareholder, Ocean Line Holdings (~22%) has an interest in 4 berths at Tianjin Port with 100Mtpa capacity (US\$2B investment) and carries over 50Mtpa in seaborne cargoes.

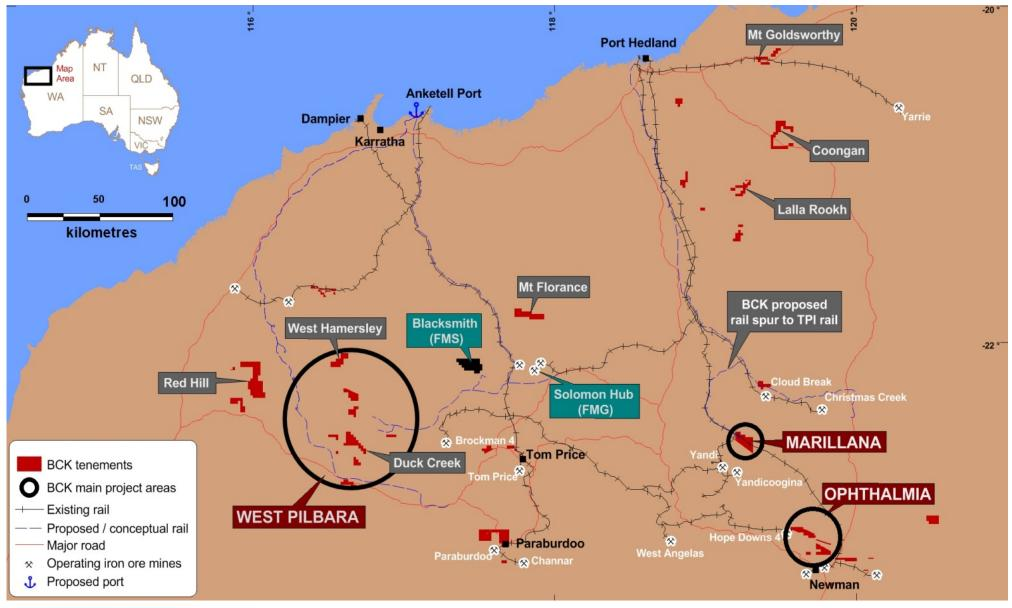






Marillana & Ophthalmia Mines

Brockman Pilbara Assets



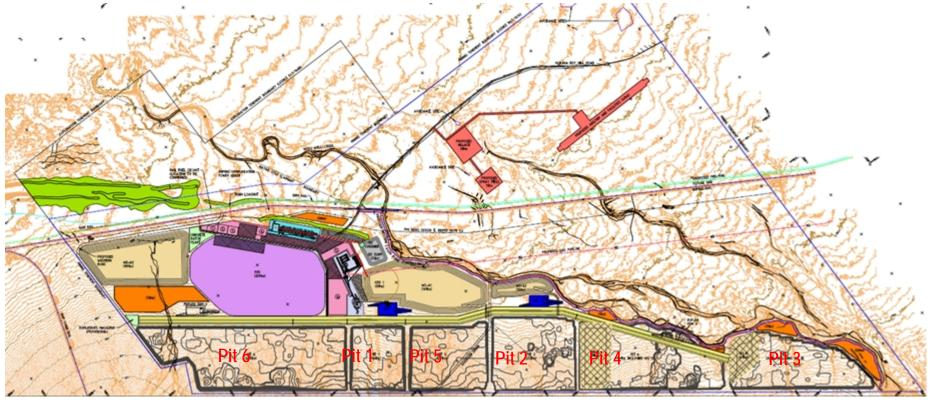
Marillana - a competitive project

PROJECT	
Mining Reserve (JORC 2004)	1.05 Bt (Proven: 133 Mt, Probable: 916 Mt)
Final product and grade	426 million tonnes at 60.5–61.5% Fe, low impurities.
Mining Operations	 Conventional truck and shovel Free digging Average Strip Ratio: 0.8 over life of mine
Annual production	Up to 20 Mtpa (wet)
First production	Subject to an infrastructure solution being confirmed and finalised
Mine life (initial)	Over 20 years
C1 operating cost (mine)	A\$21-24/t (US\$17-19/t)



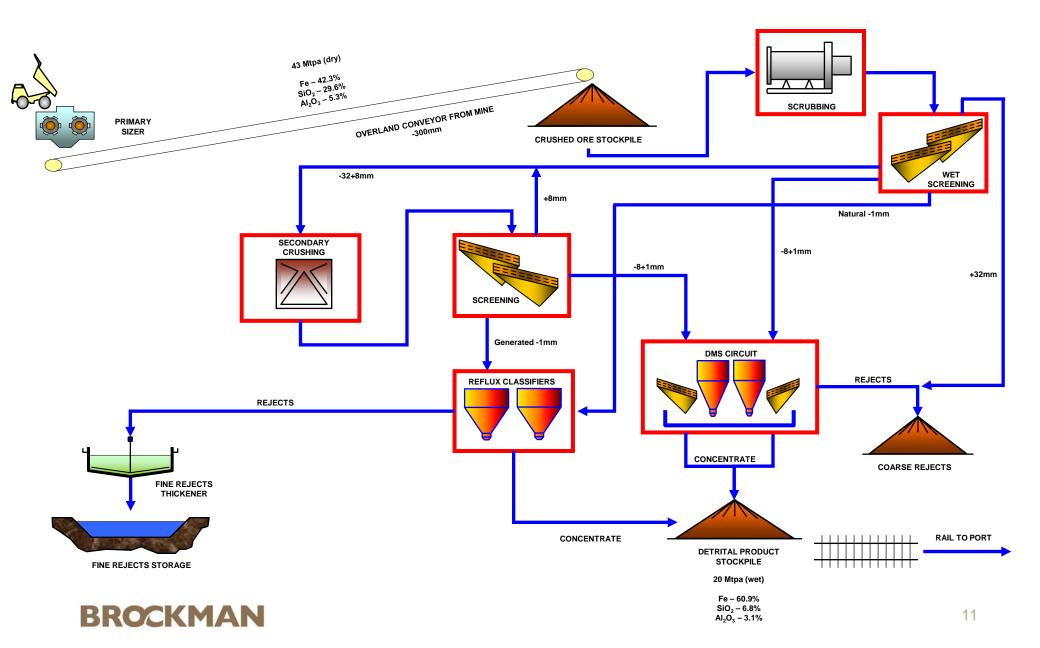
Marillana – Simple Mining & Processing

- Shallow, large scale mining
- Simple robust process flow sheet
- Positive sintering performance
- -8 mm +1 mm product size no ultra fines
- Additional yield possible from -1mm material





Marillana Detrital Processing Plant



Marillana – Pilot Scale Testwork

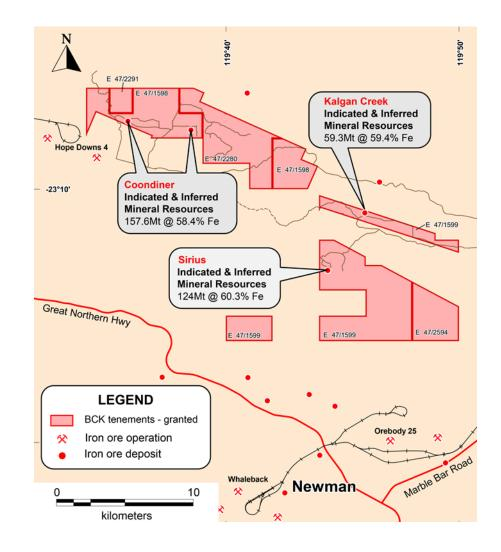
- 320 tonne bulk sample from two areas processed at a nominal rate of 5 tonne/hour
- Met or exceeded all expected beneficiation parameters
 - Fe (60.9%)
 - Yield +40%
 - Phos 0.076%
- Extensive sinter testwork based on this product replacing up to 25% of competitor ores demonstrated:
 - Improved productivity
 - Low fuel usage
 - High yield,
 - High Tumble Index
 - High Reducibility Index
 - Low Reduction Degradation Index



Ophthalmia – next phase

- Potentially as significant as the Marillana Project with bedded hematite mineralisation (DSO) discovered 15 – 30 km north of Newman.
- Current JORC 2012* Mineral Resource of 341 Mt at 59.3% Fe from deposits at Coondiner (Pallas and Castor), Kalgan Creek and Sirius.
- Located only 70 80 km from Marillana, providing opportunities to connect to the Marillana Project infrastructure solution.
- Prefeasibility study currently underway.

*As previously reported in ASX announcement dated December 1 2014









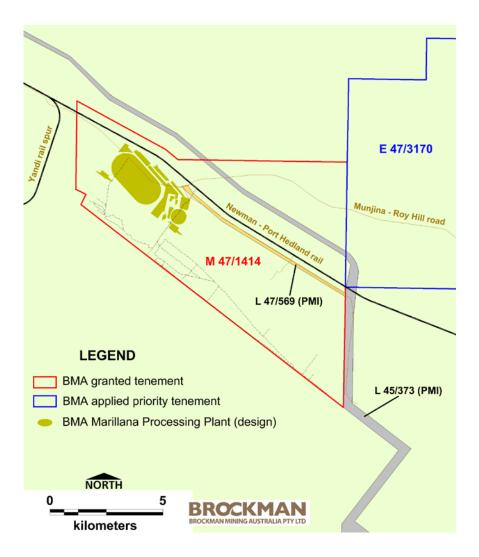
Rail Options

- Confident we will achieve a rail solution
- TPI Rail access
 - Access Application submitted to the TPI railway in May 2013 under the WA Rail Access Code (2000). TPI challenged this application both with the Economic Regulation Authority and in the WA Supreme Court on the basis of Brockman's project is invalid.
 - In September 2014, the Supreme Court determined that Brockman's application was valid.
 - Brockman Sections 14 and 15 applications are near completion.
 - Once submitted, the negotiate/arbitrate access model is underway.



Other Rail Options

- Negotiated haulage
 - Infrastructure owners more pragmatic
 - See potential to use as a profit centre to offset reduced ore revenues
- New rail
 - Aurizon Relationship
 Agreement EPIR
 - MRL (BOTS) proposed corridor runs through Marillana lease

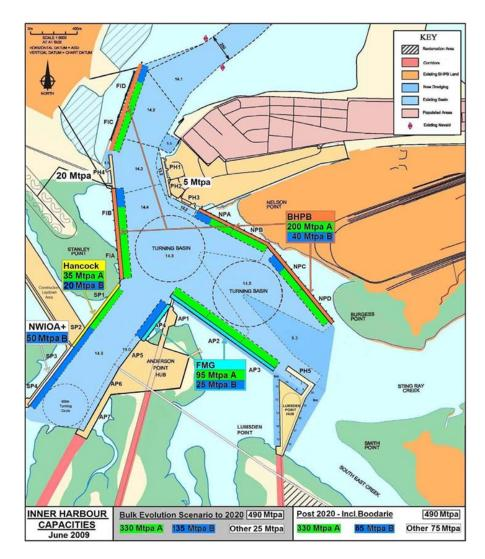


Port Options



Port Infrastructure

- NWI is a joint venture between Brockman & Atlas;
- NWI is the delivery vehicle for the State Government's 50 Mtpa 'B' class Junior Port conferral at South West Creek (SWC), Port Hedland, which includes two berths and a stockyard;
- No shareholder has a specific capacity allocation;
- NWI is engaging with potential infrastructure providers and welcomes formal proposals;
- A rail solution remains key to the success of this.



Transhipping Opportunities

- The Junior Port can look at other opportunities in 'C' class which could increase the SWC potential capacity beyond 50 Mtpa;
- Built-for-purpose Transhipment Shuttle Vessels can utilise low tide slots;
- Low upfront infrastructure development/dredging cost;
- Scalable start up without major investment;
- Single vessel transhipment system, no other equipment required;
- Flexible Design size range from 20,000 to 70,000 DWT and draft down to 6 metres;
- Single Point Loading System; and
- Loads Valemax up to 400,000dwt.



Conclusion

- Current low price environment creates the opportunity for pragmatic multi-user infrastructure solutions;
- There is incentive for infrastructure owners to seek additional revenues from infrastructure;
- Brockman aims to secure viable infrastructure options exercisable in the future;
- Lower capital cost options emerging;
- Port capacity not a limitation on aggregating future multi-user tonnes; and
- Current low price is not a deterrent Brockman has received investor interest at both the listed and project levels.



Appendix 1 Resource and Reserve Summaries



Mineral Resources/Ore Reserves Summary

Project	Resource (Mt)	Grade (% Fe)	Reserve (Mt)	Grade (% Fe)
Marillana				
Detrital	1,528	42.6	1,001	42.4
CID	102	55.6	48	55.5
Ophthalmia				
Coondiner DSO	158	58.4	-	-
Kalgan Creek DSO	59	59.4	-	-
Sirius DSO	124	60.3	-	-
West Pilbara				
Duck Creek	18	56.5		
TOTAL (Pilbara Region)	1,989		1,049	



Marillana Iron Ore Project Mineral Resource Summary

BENEFICIATION FEED (Cut-off grade: 38% Fe)									
Mineralisation type	Resource classification	Tonnes (Mt)	Grade (% Fe)						
Detrital	Measured	173	41.6						
	Indicated	1,036	42.5						
	Inferred	201	40.7						
Pisolite	Indicated	117	47.4						
Subtotal	Measured	173	41.6						
	Indicated	1,154	43.0						
	Inferred	201	40.7						
TOTAL		1,528	42.6						

Mineral Resources are inclusive of Ore Reserves



Marillana Iron Ore Project Mineral Resource Summary

MARILLANA CID (Cut-off grade: 52% Fe)										
Resource classification	Tonnes (Mt)	Fe (%)	CaFe* (%)	Al ₂ O ₃ (%)	SiO ₂ (%)	P (%)	LOI (%)			
Indicated	84.2	55.8	61.9	3.6	5.0	0.097	9.8			
Inferred	17.7	54.4	60.0	4.3	6.6	0.080	9.3			
TOTAL	101.9	55.6	61.5	3.7	5.3	0.094	9.7			

Mineral Resources are inclusive of Ore Reserves

*CaFe represents calcined Fe and is calculated by Brockman using the formula CaFe = Fe% / ((100-LOI%)/100)



Marillana Iron Ore Project Ore Reserve Summary

MARILLANA DETRITAL ORE RESERVES								
Reserve classification	Mt	Fe (%)						
Proven	133	41.6						
Probable	868	42.5						
TOTAL	1,001	42.4						

MARILLANA CID ORE RESERVES*									
Reserve classification	Mt	Fe (%)	CaFe* (%)	Sio ₂ (%)	Al ₂ O ₃ (%)	P (%)	LOI (%)		
Probable	48.5	55.5	61.5	5.3	3.7	0.09	9.7		
TOTAL	48.5	55.5	61.5	5.3	3.7	0.09	9.7		

*CaFe represents calcined Fe and is calculated by Brockman using the formula CaFe = Fe% / ((100-LOI%)/100)



Ophthalmia Iron Ore Project Mineral Resource Summary

OPHTHALMIA DSO Mineral Resources (Cut-off grade: 54% Fe)									
Deposit	Class	Tonnes (Mt)	Fe (%)	CaFe* (%)	SiO ₂ (%)	Al ₂ O ₃ (%)	S (%)	P (%)	LOI (%)
Coondiner	Indicated Inferred	140.5 17.1	58.5 58.1	62 61.5	5.18 6.06	4.46 4.45	0.007 0.008	0.18 0.16	5.71 5.47
	Sub Total	157.6	58.4	62	5.27	4.46	0.007	0.17	5.68
Sirius	Indicated Inferred	105 19	60.4 60.2	63.7 63.4	3.54 4.09	3.97 3.83	0.007 0.009	0.18 0.17	5.22 5.14
	Sub Total	124	60.3	63.6	3.62	3.95	0.007	0.18	5.2
Kalgan Creek	Indicated Inferred	34.9 24.4	59.3 59.5	62.7 63.2	4.08 4.38	4.57 3.9	0.009 0.007	0.18 0.16	5.49 5.81
	Sub Total	59.3	59.4	62.9	4.21	4.29	0.009	0.17	5.63
Total		340.9	59.3	62.7	4.49	4.24	0.007	0.17	5.50

*CaFe represents calcined Fe and is calculated by Brockman using the formula CaFe = Fe% / ((100-LOI%)/100)

West Pilbara Iron Ore Project Mineral Resource Summary

WEST PILBARA DSO Mineral Resources (Cut-off grade: 54% Fe)									
Deposit	Class	Tonnes (Mt)	Fe (%)	CaFe* (%)	SiO ₂ (%)	Al ₂ O ₃ (%)	S (%)	P (%)	LOI (%)
Duck Creek	Inferred	18.3	56.5	62.8	4.91	3.22	0.037	0.06	9.96
Total		18.3	56.5	62.8	4.91	3.22	0.037	0.06	9.96

*CaFe represents calcined Fe and is calculated by Brockman using the formula CaFe = Fe% / ((100-LOI%)/100)



Competent Person's Statement

The information in this presentation that relates to Mineral Resources and Ore Reserves at Marillana is based on information compiled by Mr I Cooper, Mr J Farrell and Mr A Zhang. The information in this presentation that relates to Mineral Resources at Duck Creek is based on information compiled by Mr A Zhang.

The Ore Reserves statement has been compiled in accordance with the guidelines defined in the Australasian Code for Reporting of Exploration Results, Mineral Resources and Ore Reserves (The JORC Code – 2004 Edition). The Ore Reserves have been compiled by Mr Iain Cooper, who is a Member of Australasian Institute of Mining and Metallurgy and a full time employee of Golder Associates Pty Ltd. Mr Cooper has sufficient experience in Ore Reserve estimation relevant to the style of mineralisation and type of deposit under consideration to qualify as Competent Person as defined in the 2004 Edition of the "Australasian Code for Reporting of Mineral Resources and Ore Reserves". Iain Cooper consents to the inclusion of the matters based on this information in public releases by Brockman, in the form and context in which it appears.

Mr J Farrell, who is a Member of the Australasian Institute of Mining and Metallurgy and a former employee of Golder Associates Pty Ltd, produced the Mineral Resource estimates for Marillana based on the data and geological interpretations provided by Brockman. Mr Farrell has sufficient experience that is relevant to the style of mineralisation, type of deposit under consideration and to the activity that he is undertaking to qualify as a Competent Person as defined in the 2004 edition of the "Australasian Code for Reporting of Exploration, Results, Mineral Resource and Ore Reserves". Mr Farrell consents to the inclusion in this presentation of the matters based on his information in the form and context that the information appears.

Mr A Zhang, who is a Member of the Australasian Institute of Mining and Metallurgy and a full-time employee of Brockman Mining Australia Pty Ltd. provided the geological interpretations and the drill hole data used for the Mineral Resource estimations at Marillana. Mr Zhang has sufficient experience that is relevant to the style of mineralisation, type of deposit under consideration and to the activity that he is undertaking to qualify as a Competent Person as defined in the 2004 edition of the "Australasian Code for Reporting of Exploration, Results, Mineral Resource and Ore Reserves". Mr Zhang consents to the inclusion in this presentation of the matters based on his information in the form and context that the information appears.

Mr A Zhang, who is a Member of the Australasian Institute of Mining and Metallurgy and a full-time employee of Brockman Mining Australia Pty Ltd, produced the Mineral Resource estimate for Duck Creek based on the data and geological interpretations provided by Brockman. Mr Zhang has sufficient experience that is relevant to the style of mineralisation, type of deposit under consideration and to the activity that he is undertaking to qualify as a Competent Person as defined in the 2004 edition of the "Australasian Code for Reporting of Exploration, Results, Mineral Resource and Ore Reserves". Mr Zhang consents to the inclusion in this presentation of the matters based on his information in the form and context that the information appears.



Appendix 2 Access Process



