

# CAPITAL VC LIMITED 首都創投有限公司

(Incorporated in the Cayman Islands with limited liability and carrying on business in Hong Kong as CNI VC Limited) (於閱曼群鳥註冊成立之有限公司

(於開曼群島註冊成立之有限公司 並以 CNI VC Limited 名稱在香港經營業務)

Stock Code 股份代號: 02324



# **CONTENTS**

# 目錄

		Page 頁次
Corporate Information	公司資料	2-3
Executive Directors' Statement	執行董事報告書	4-5
Biographies of Directors	董事履歷	6-7
Management Discussion and Analysis	管理層討論及分析	8-10
Corporate Governance Report	企業管治報告	11-21
Environmental, Social and Governance Report	環境、社會及管治報告	22-36
Report of the Directors	董事會報告	37-45
Independent Auditor's Report	獨立核數師報告	46-52
Audited Financial Statements	經審核財務報表	
Consolidated: Statement of Profit or Loss	綜合: 損益表	53
Statement of Profit or Loss and Other Comprehensive Income	損益及其他全面收益表	54
Statement of Changes in Equity	財務狀況表 權益變動表	55-56 57
Statement of Changes in Equity Statement of Cash Flows	推	58-59
Notes to the Consolidated Financial Statements	綜合財務報表附註	60-131
Financial Summary	財務概要	132

### CORPORATE INFORMATION

### 公司資料

### **BOARD OF DIRECTORS**

### **Executive Directors**

Mr. Kong Fanpeng Mr. Chan Cheong Yee

### **Independent Non-executive Directors**

Mr. Lee Ming Gin Ms. Lai Fun Yin Mr. Cheung Wai Kin

### **AUDIT COMMITTEE**

Mr. Cheung Wai Kin *(Chairman)*Mr. Lee Ming Gin
Ms. Lai Fun Yin

### **REMUNERATION COMMITTEE**

Mr. Lee Ming Gin (Chairman)
Ms. Lai Fun Yin
Mr. Cheung Wai Kin

### **NOMINATION COMMITTEE**

Mr. Lee Ming Gin *(Chairman)* Ms. Lai Fun Yin Mr. Cheung Wai Kin

### **COMPANY SECRETARY**

Ms. Chan Yuet Ching

### **AUTHORISED REPRESENTATIVES**

Mr. Chan Cheong Yee Ms. Chan Yuet Ching

### **INVESTMENT MANAGER**

China Everbright Securities (HK) Limited\* 24th Floor, Lee Garden One 33 Hysan Avenue, Causeway Bay Hong Kong

Insight Capital Management (HK) Limited# 16A, Two Chinachem Plaza 135 Des Voeux Road Central Hong Kong

#### **PRINCIPAL BANKERS**

The Hongkong and Shanghai Banking Corporation Limited Hang Seng Bank Limited

- \* Appointed on 1 January 2018
- \* Resigned on 1 January 2018

# 董事會

### 執行董事

孔凡鵬先生 陳昌義先生

### 獨立非執行董事

李明正先生 黎歡彥女士 張偉健先生

### 審核委員會

張偉健先生(主席) 李明正先生 黎歡彥女士

### 薪酬委員會

李明正先生(主席) 黎歡彥女士 張偉健先生

### 提名委員會

李明正先生(主席) 黎歡彥女士 張偉健先生

### 公司秘書

陳乙晴女士

### 授權代表

陳昌義先生 陳乙晴女士

### 投資管理人

中國光大證券(香港)有限公司\*香港 銅鑼灣希慎道33號 利園一期24樓

### Insight Capital Management (HK) Limited#

香港 德輔道中135號 華懋廣場Ⅱ期16樓A室

#### 主要往來銀行

香港上海滙豐銀行有限公司 恒生銀行有限公司

- \* 於二零一八年一月一日獲委任
- # 於二零一八年一月一日辭任

# **CORPORATE INFORMATION**

# 公司資料

### **AUDITOR**

CHENG & CHENG LIMITED
Certified Public Accountants
10th Floor, Allied Kajima Building
138 Gloucester Road
Hong Kong

# HONG KONG SHARE REGISTRAR AND TRANSFER OFFICE

Tricor Tengis Limited Level 22, Hopewell Centre 183 Queen's Road East Hong Kong

### **REGISTERED OFFICE**

Cricket Square
Hutchins Drive
P.O. Box 2681
Grand Cayman KY1-1111
Cayman Islands

### PRINCIPAL PLACE OF BUSINESS IN HONG KONG

Room 2302, 23rd Floor New World Tower I 18 Queen's Road Central Hong Kong

### **WEBSITE**

www.capital-vc.com

### **STOCK CODE**

02324

### 核數師

鄭鄭會計師事務所有限公司 執業會計師 香港 告士打道138號 聯合鹿島大廈10樓

### 香港股份過戶登記處

卓佳登捷時有限公司 香港 皇后大道東183號 合和中心22樓

### 註冊辦事處

Cricket Square
Hutchins Drive
P.O. Box 2681
Grand Cayman KY1-1111
Cayman Islands

### 香港主要營業地點

香港 皇后大道中18號 新世界大廈1期 23樓2302室

### 公司網址

www.capital-vc.com

### 股份代號

02324

### **EXECUTIVE DIRECTORS' STATEMENT**

執行董事報告書

On behalf of the board of directors (the "Board") of Capital VC Limited (carrying on business in Hong Kong as CNI VC Limited) (the "Company") and its subsidiaries (collectively the "Group"), it is my pleasure to present you the Group's audited annual results for the year ended 30 September 2018 (the "Year" or "Fiscal Year 2017/18").

### **BUSINESS REVIEW, IMPORTANT EVENTS** OCCURRED AFTER THE END OF FINANCIAL YEAR AND PROSPECT

Consistent with previous year, the overall stock market in Hong Kong continued to behave unstable in the fiscal year 2017/18. Hang Seng Index ("HSI") experienced encouraging rising early this Year and climbed over 33,000 points in January 2018, from 27,554 points as at 30 September 2017. However, the booming situation cannot be sustained and in June 2018, HSI fell sharply from the highest point of 31.521 points to 27.788 points on the last trading day of the Year, in less than four months. In such unstable market environment, the Group's listed securities, mainly smallmid cap stocks, performed not very satisfactory and recorded loss on listed securities of approximately HK\$194.8 million. Even so, as compared to the trading loss on listed securities of approximately HK\$525.5 million for the year ended 30 September 2017, this year's loss has reduced significantly.

In connection with the Group's principal unlisted investments, the Group disposed of 29 shares or 29% of the share capital of Uni-Venture International Investment Limited ("Uni-Venture") at a consideration of HK\$40.0 million during the Year, and gain on disposal of HK\$5.5 million was recorded. Uni-Venture group is engaged in the business of provision of workforce solutions on manpower sourcing, training and recruitment services. In addition, the Group's investment in bonds issued by Rich Circle Investment Limited was matured in August 2018 and the Group has redeemed that bond with its 4% coupons. During the Year, the Group has acquired two bonds. One of them was issued by Hao Wen Holdings Limited, a company listed on GEM of The Stock Exchange of Hong Kong Limited (the "Stock Exchange"), with bond size of HK\$30 million and coupon of 11%. Another was issued by Sincere Smart International Limited ("SSIL"). The bond size and coupon rate of SSIL bonds are HK\$30 million and 12% respectively. SSIL and its subsidiaries are principally engaged in software application industry. Together with the bonds issued by Gold Medal Hong Kong Limited, the maturity date of which was extended to 11 September 2020, the Group held bonds at fair value of approximately HK\$120.3 million. The Board consider bond investments are satisfactory investments, which can bring steady income flows to the Group.

本人謹此代表首都創投有限公司(以CNI VC Limited 名稱在香港經營業務)(「本公司」)及其附屬 公司(合稱「本集團」)之董事會(「董事會」),欣然公 佈本集團截至二零一八年九月三十日止年度(「本年度」 或「二零一七/一八年財政年度」)經審核之全年業績。

### 業務回顧、財政年度末後發生之重大事項及 前景

與去年一致,香港股票市場於二零一十/一八年財 政年度整體而言繼續表現不穩定。恒生指數(「恒指」) 於本年度年初的漲勢令人鼓舞,由二零一七年九月 三十日的27,554點增至二零一八年一月的超過33,000 點。然而, 漲勢未能持續, 恒指於二零一八年六月急跌, 於不到四個月的時間內由最高點31.521點下跌至本年 度最後交易日的27.788點。由於市場環境不穩,本集團 之上市證券(主要為中小盤股票)表現不盡如人意,並 錄得上市證券虧損約194.800.000港元。儘管如此,相 較截至二零一七年九月三十日止年度之上市證券交易 虧損約525,500,000港元而言,本年度虧損已大幅減少。

本集團主要非上市投資方面,本集團已於本年度內 以代價40.000.000港元出售Uni-Venture International Investment Limited (「Uni-Venture」) 之29股股份 或29%股本,並錄得出售收益5,500,000港元。Uni-Venture集團從事提供人力搜尋、培訓及招聘服務之人 力解決方案業務。此外,本集團投資於富群投資有限 公司發行之債券於二零一八年八月到期,且本集團已 按4%之票息率贖回該債券。於本年度,本集團已收購 兩隻債券。其中一隻由皓文控股有限公司(一間於香 港聯合交易所有限公司(「聯交所」) GEM上市之公司) 發行,債券面值為30,000,000港元且票息率為11%。另 一隻由Sincere Smart International Limited (「SSIL」) 發行, SSIL 債券票面規模及票息率分別為30,000,000 港元及12%。SSIL及其附屬公司主要從事軟件應用 行業。連同金徽香港有限公司發行之債券之到期日延 長至二零二零年九月十一日,本集團持有公允值約 120.300.000港元之債券。董事會認為,債券投資屬令 人滿意之投資,可為本集團帶來穩定的收入流。

### **EXECUTIVE DIRECTORS' STATEMENT**

執行董事報告書

As mentioned in the section "Financial Review" in this report. the Group recorded impairment loss on unlisted investments of approximately HK\$41.8 million, which was principally the impairment losses on the Group's investments in Kendervon Profits Inc. ("Kendervon") of approximately HK\$24.4 million and Merit Advisory Limited ("Merit Advisory") of approximately HK\$10.1 million. Kendervon is an unlisted investment holding company, holding 30% equity interest of its associate, CNI Bullion Limited, which is principally engaged the provision of services on trading of gold in gold market. As mentioned in last year's annual report, the business of gold trading has been very keen in the Hong Kong market. As such, loss on fair value of the Group's investment in Kendervon was recorded in the current year. Merit Advisory and its subsidiaries are principally engaged in investor relationship service. Merit Advisory is an unlisted company. Owing to the decrease of corporate activities of many listed companies in Hong Kong in the Year, the financial results and its forecast of Merit Advisory group were affected negatively, which resulted in the loss on fair value of the Group's investment in Merit Advisory in the current year.

There is no important events affecting the Group which occurred since the end of the year ended 30 September 2018.

Looking forward, we expect the global investment environment will not be as good as that in prior years. The mist of trade war between China and the United States affects both capital market and economic growth worldwide significantly. Accordingly, we, the Directors, consider that the change of global investment environment is much faster than that in the couple of years before, due to unstable political atmosphere, and we will continue to adopt cautious measures to manage the Group's investment portfolio.

#### **APPRECIATION**

The Board would like to take this opportunity to express our gratitude to all management team and staff members for their dedication and contribution in the Fiscal Year 2017/18. We would also like to extend our sincere thanks and appreciation to our shareholders and business partners for their continued support to as well as their confidence in the Group.

### **Chan Cheong Yee**

**Executive Director** 

Hong Kong, 21 December 2018

誠如本報告「財務回顧」一節所述,本集團錄得非上市投資減值虧損約41,800,000港元,主要分別為本集團於Kendervon Profits Inc. (「Kendervon」)及Merit Advisory Limited (「Merit Advisory」)之投資減值虧損約24,400,000港元及約10,100,000港元。Kendervon為一間非上市投資控股公司,於其聯營公司中國北方金銀業有限公司(主要在黃金市場提供黃金交易服務)持有30%之股權。誠如去年年報所述,香港市場的黃金交易業務競爭日益白熱化。因此,本集團於Kendervon之投資在本年度錄得公允值虧損。Merit Advisory及其附屬公司主要從事投資者關係服務。Merit Advisory為一間非上市公司。由於香港多間上市公司在本年度的企業活動減少,故Merit Advisory集團的財務業績及其預期受到負面影響,從而引致本集團於Merit Advisory之投資在本年度產生公允值虧損。

自截至二零一八年九月三十日止年度末以來概無 發生影響本集團之重大事項。

展望將來,我們預期全球投資環境將不如過往年度。 中美貿易戰迷霧籠罩,將嚴重影響全球資本市場及經濟增長。因此,董事認為,由於政治環境不穩定,全球 投資環境較前幾年更加快速變化,故我們將繼續採取 謹慎措施管理本集團的投資組合。

### 鳴謝

董事會謹藉此機會向全體管理人員及員工於二零 一七/一八年財政年度之努力及竭誠服務致以衷心感 謝,亦謹此向股東及業務夥伴對本集團之鼎力支持及 信任致謝。

執行董事

陳昌義

香港,二零一八年十二月二十一日

### BIOGRAPHIES OF DIRECTORS

董事履歷

#### **EXECUTIVE DIRECTORS**

Mr. Kong Fanpeng ("Mr. Kong"), aged 50, has been an Executive Director since 18 March 2010. He obtained a Bachelor's degree in Finance and Auditing from Zhongshan University, the PRC. Mr. Kong was a manager of Huizhou TCL Information System Limited and Guangzhou Bada Telecommunications Limited. He also worked as the general manager of the PRC market and an executive director respectively at Chief Securities Limited in Hong Kong and Excalibur Securities Limited in (now known as "Delta Wealth Securities Limited") Hong Kong, specialising in risk averse arbitrage trading in both Shenzhen and Hong Kong capital market. Mr. Kong was the chairman and an executive director of Shenzhen Wansheng Investment Management Company Limited. He has a wealth of experience in the Hong Kong securities market for over 25 years and is well versed in investment in the second board market in both China and Hong Kong. Mr. Kong is the chief partner of Shenzhen CAS Bright Stone Investment Management Limited.

Mr. Chan Cheong Yee ("Mr. Chan"), aged 54, has been an Executive Director since 21 November 2012. He is one of the responsible officers of China Everbright Securities (HK) Limited. Mr. Chan is currently a licensed person to carry out type 1 (dealing in securities), type 2 (dealing in futures contracts), type 3 (leveraged foreign exchange trading) and type 9 (asset management) regulated activities under the SFO. Mr. Chan obtained a Bachelor of Science degree from the College of Business Administration of the University of South Florida in the United States of America. Mr. Chan is experienced in dealing in securities, fund management, corporate management, corporate finance and managing listed investment companies under Chapter 21 of the Rules ("Listing Rules") Governing the Listing of Securities on the Stock Exchange.

### 執行董事

孔凡鵬先生(「孔先生」),50歳,自二零一零年三 月十八日起出任執行董事。彼獲得中國中山大學財務 審計學士學位。孔先生曾任職惠州TCL訊息系統有限 公司及廣州八達電子通訊有限公司業務經理。彼亦先 後仟職於香港致富證券有限公司及香港駿溢證券有限 公司(現稱「融富證券有限公司」)中國業務部之總經 理及執行董事,專責深港兩地資本市場無風險套利工 作。孔先生曾為深圳萬勝投資管理有限公司主席及執 行董事。彼擁有逾25年香港證券市場的投資經驗,對 中港兩地之二級市場證券投資尤為熟悉。孔先生現為 深圳中科明石投資管理有限公司首席合夥人。

陳昌義先生(「陳先生」),54歲,自二零一二年 十一月二十一日起出任執行董事。彼為中國光大證券 (香港)有限公司其中一名負責人員。陳先生現為證券 及期貨條例項下可從事第1類(證券交易)、第2類(期 貨合約交易)、第3類(槓桿式外匯交易)及第9類(提 供資產管理)受規管活動之持牌人士。陳先生自美利堅 合眾國南佛羅理達州大學工商管理學院取得理學學士 學位。陳先生於證券交易、基金管理、企業管理、企業 融資及管理聯交所證券上市規則(「上市規則」)第21 章項下之上市投資公司方面經驗豐富。

# **BIOGRAPHIES OF DIRECTORS**

### 董事履歷

Since June 2003, Mr. Chan joined China Innovation Investment Limited (stock code: 1217), an investment company listed on the Stock Exchange, as executive director. Mr. Chan was appointed as an executive director of China Investment and Finance Group Limited (stock code: 1226), an investment company listed on the Stock Exchange, in March 2011. Mr. Chan was appointed as an executive director of China Investment Development Limited (stock code: 204), an investment company listed on the Stock Exchange, in May 2012. Mr. Chan was also appointed as an executive director of China New Economy Fund Limited (stock code: 80), an investment company listed on the Stock Exchange, in June 2013. Mr. Chan was appointed as an executive director of China Trends Holdings Limited (stock code: 8171), the shares of which are listed on the GEM of the Stock Exchange in February 2016. Mr. Chan was appointed as an executive director of National Investment Fund Limited (stock code: 1227), an investment company listed on the Stock Exchange, in November 2018.

### INDEPENDENT NON-EXECUTIVE DIRECTORS

Mr. Lee Ming Gin ("Mr. Lee"), aged 33, has been an Independent Non-executive Director of the Company since 6 March 2013. Mr. Lee holds a Bachelor Degree of Quantitative Finance from the Chinese University of Hong Kong. Mr. Lee is experienced in securities, insurance advisory and fund management having been working for several wealth and asset management firms. Mr. Lee was a continuous education training tutor and is currently a director of the Institute of Financial Planners of Hong Kong, and his professional qualifications include Certified Financial Consultant, Certified Financial Planner and member of the Hong Kong Securities Institution.

Ms. Lai Fun Yin, aged 34, has been appointed as an Independent Non-executive Director of the Company since 27 June 2017. She has over 6 years solid sales and marketing experience in travel industry.

Mr. Cheung Wai Kin, aged 37, has been appointed as an Independent Non-executive Director of the Company since 27 September 2017. He is a member of the Hong Kong Institute of Certified Public Accountants and he has over 12 years accounting and auditing experience.

自二零零三年六月起,陳先生加盟於聯交所上市之 投資公司中國創新投資有限公司(股份代號:1217)擔 任執行董事。陳先生於二零一一年三月獲委任為於聯 交所上市之投資公司中國投融資集團有限公司(股份 代號:1226)之執行董事。陳先生於二零一三年五月獲 委任為於倫敦證券交易所另類投資市場上市之投資公司 司Alpha Returns Group PLC之執行董事。陳先生亦於 二零一三年六月獲委任為於聯交所上市之投資公司中國新經濟投資有限公司(股份代號:80)之執行董事。 陳先生獲委任為中國趨勢控股有限公司(股份代號: 8171)之執行董事,其股份於二零一六年二月於聯交 所GEM上市。陳先生於二零一八年十一月獲委任為於 聯交所上市之投資公司國盛投資基金有限公司(股份 代號:1227)之執行董事。

### 獨立非執行董事

李明正先生(「李先生」),33歲,自二零一三年三月六日起出任本公司獨立非執行董事。李先生持有香港中文大學計量金融學學士學位。李先生曾於多家財富及資產管理公司任職,於證券、保險諮詢及基金管理方面經驗豐富。李先生曾為香港財務策劃師學會持續進修課程導師,現為香港財務策劃師學會之董事,彼所持有之專業資格包括特許金融策略師、認可財務策劃師及香港證券學會會員。

黎歡彥女士,34歲,自二零一七年六月二十七日起 獲委任為本公司獨立非執行董事。彼於旅遊行業擁有 逾6年銷售及營銷的豐富經驗。

張偉健先生,37歲,自二零一七年九月二十七日起 獲委任為本公司獨立非執行董事。彼為香港會計師公 會會員且彼於會計及審計方面擁有逾12年經驗。

### MANAGEMENT DISCUSSION AND ANALYSIS

管理層討論及分析

#### **FINANCIAL REVIEW**

For the year ended 30 September 2018, the Group reported a negative turnover of approximately HK\$179.8 million (Year ended 30 September 2017 ("Year 2017"): HK\$516.2 million) and net loss attributable to equity holders of the Company of approximately HK\$244.4 million (Year 2017: HK\$588.0 million). During the Fiscal Year 2017/18, the decrease in Group's loss on financial asset investments led to decrease in loss of approximately HK\$330.7 million from HK\$525.5 million in Year 2017 to HK\$194.8 million in the Year.

In connection with the unlisted investments, the Group recorded a loss of approximately HK\$41.8 million during the Year (Year 2017: 41.9 million). Please refer to the section "Business Review, Important Events Occurred after the end of Financial Year and Prospect" in this report for further details.

As a result of the unsatisfactory performance of listed and unlisted financial assets investments, the Group recorded net loss of approximately HK\$244.4 million for the Year. Even so, the loss was significantly reduced as compared to that for Year 2017 of approximately HK\$588.0 million.

### **Liquidity and Financial Resources**

As at 30 September 2018, the Group held assets of approximately HK\$751.5 million (2017: HK\$1,014.0 million), including cash and cash equivalents of HK56.9 million (2017: HK\$52.2 million). The Group's current ratio (as defined by current assets/current liabilities) increased from 35.8 as at 30 September 2017 to 43.0 as at 30 September 2018, which was maintained at a healthy level. The Board believes that the Group has sufficient resources to satisfy its working capital requirement.

### **Gearing Ratio**

The gearing ratio (defined as total interest-bearing liabilities/ total equity) was 0.96% (2017: 2.4%).

#### 財務回顧

於截至二零一八年九月三十日止年度,本集團錄得 負數營業額約179,800,000港元(截至二零一七年九月 三十日止年度(「二零一七年度」):516,200,000港元) 以及本公司股權持有人應佔虧損淨額約244,400,000 港元(二零一七年度:588,000,000港元)。於二零 一七/一八年財政年度,本集團於財務資產投資之虧 損減少導致虧損由二零一七年度的525,500,000港元 減少約330,700,000港元至本年度194,800,000港元。

就非上市投資而言,本集團於本年度錄得虧損約41,800,000港元(二零一七年度:41,900,000港元)。 進一步詳情請參閱本報告「業務回顧、財政年度末後 發生之重大事項及前景」一節。

由於上市及非上市財務資產投資之表現不盡如人意,本集團於本年度錄得虧損淨額約244,400,000港元。儘管如此,相較二零一七年度之虧損約588,000,000港元,虧損已大幅減少。

#### 流動資金及財務資源

於二零一八年九月三十日,本集團持有資產約751,500,000港元(二零一七年:1,014,000,000港元),包括現金及現金等價物56,900,000港元(二零一七年:52,200,000港元)。本集團之流動比率(定義為流動資產/流動負債)由二零一七年九月三十日之35.8增至二零一八年九月三十日之43.0,維持於穩健水平。董事會相信本集團擁有足夠資源應付其營運資金需求。

### 資產負債比率

資產負債比率(定義為計息負債總額/權益總額) 為0.96%(二零一七年:2.4%)。

### MANAGEMENT DISCUSSION AND ANALYSIS

管理層討論及分析

### **Capital Structure**

The Company did not run any capital exercise during the Year. During the year ended 30 September 2018, the share capital of the Company remained unchanged and comprised of 2,754,882,496 issued shares with par value of HK\$0.025 each.

### **Significant Investments**

Significant investments of the Group are included in the Group's top ten investments as detailed in notes 18 and 20 to the consolidated financial statements.

### **Dividend Policy**

It is the Board's intention to distribute any excess balance by way of dividend to the extent permitted by law, the Memorandum and the Articles. Dividends will only be paid to the extent that they are covered by net income received from underlying investments. Distribution will be made annually after the annual accounts of the Company are approved by the shareholders but interim distribution may be made from time to time to shareholders as appear to the Board to be justified by the position of the Company. Distributions will be made in Hong Kong dollars.

As the Company does not have any pre-determined dividend distribution ratio, the declaration of future dividends will be subject to the decision by the Board and will depend on, among other things, the earnings, financial condition, cash requirements and availability, the availability of funds to meet the financial covenants of the Group's bank loans (if applicable) and any other factors that our Directors may consider relevant.

### **Capital Commitment and Operating Lease Commitment**

As at 30 September 2018, the Group had no material commitment.

### **Contingent Liabilities**

As at 30 September 2018, the Group had no material contingent liabilities.

### 資本結構

本年度內,本公司並無進行任何資本活動。於截至二零一八年九月三十日止年度,本公司的股本維持不變,包括2,754,882,496股每股面值0.025港元的已發行股份。

### 重大投資

本集團之重大投資載於本集團之十大投資內,其詳 情載於綜合財務報表附註18及20。

### 股息政策

董事會擬在法例、大綱及細則許可下以股息分派任何盈餘資金。股息僅會以相關投資所得收入淨額所能承擔之金額為限支付。分派將於本公司之年度賬目獲股東批准後作出,但中期分派可不時在董事會認為本公司狀況許可下向股東作出。分派將以港元作出。

由於本公司並無任何預先釐定的派息率,故未來股息的宣派將受董事會決定所規限,並將視乎(其中包括)盈利、財務狀況、現金需求及可用性、用以履行本集團銀行貸款融資契約的資金的可獲得性(如適用)以及董事可能認為有關的任何其他因素而定。

#### 資本承擔及經營租約承擔

於二零一八年九月三十日,本集團並無重大承擔。

### 或然負債

於二零一八年九月三十日,本集團並無重大或然負債。

### MANAGEMENT DISCUSSION AND ANALYSIS

管理層討論及分析

### **Foreign Currency Fluctuation**

The Group's exposures to foreign currencies mainly arises from its investments in companies located in the PRC, which are financed internally. In order to mitigate the potential impact of currency fluctuations, the Group closely monitors its foreign currency exposures and will use suitable hedging instruments against significant foreign currency exposures, where necessary, No foreign currency hedge contract was entered into by the Group during the Year. As at 30 September 2018, the Group had no outstanding foreign currency hedge contracts (30 September 2017: Nil).

#### **Human Resources**

As at 30 September 2018, the Group had 6 employees excluding the Directors. Total staff costs excluding Directors' remuneration amounted to approximately HK\$3.0 million. They perform clerical, research, business development and administrative functions for the Group. The Group's remuneration policies are in line with the prevailing market practice and the staff remuneration is determined on the basis of the performance and experience of individual employees.

### Material acquisitions and disposal of subsidiaries, associates and joint ventures

During the Year, the Company does not have any significant acquisition and disposal of subsidiaries, associates or joint ventures.

### **Charge of Assets**

As at 30 September 2018, the Group had pledged financial assets at FVTPL of approximately HK\$313.0 million to secure the margin payables.

### 外匯變動

本集團主要因其於位於中國公司之投資而面臨之 外幣風險,均以內部資源撥付。為減輕幣值波動之潛在 影響,本集團密切監察其外幣風險,並將於必要時使 用合適對沖工具對沖重大外幣風險。本集團於本年度 並無訂立任何外幣對沖合約。於二零一八年九月三十 日,本集團並無任何未平倉外幣對沖合約(二零一十 年九月三十日:無)。

#### 人力資源

於二零一八年九月三十日,本集團有6名僱員 (不包括董事)。總員工成本(不包括董事酬金)約為 3,000,000港元。彼等在本集團擔任文職、研究、業務 發展及行政等職務。本集團薪酬政策符合現行市場慣 例,員工之薪酬按個別僱員之表現及經驗而釐定。

### 重大收購以及出售附屬公司、聯營公司及合營企 業之事項

於本年度,本公司並無任何重大收購以及出售附屬 公司、聯營公司或合營企業之事項。

### 資產抵押

於二零一八年九月三十日,本集團已抵押按公允值 計入損益處理之財務資產約313,000,000港元作為應 付孖展款項之抵押品。

企業管治報告

The Board is committed to maintaining statutory and regulatory standards and adherence to the principles of corporate governance with emphasis on transparency, independence, accountability and responsibility. The Board reviews its corporate governance practices from time to time in order to meet the rising expectations of shareholders and comply with increasingly stringent regulatory requirements, and to fulfill its commitment to excellence in corporate governance.

The Corporate Governance Code ("CG Code") issued by The Stock Exchange of Hong Kong Limited ("Stock Exchange") in its Rules Governing the Listing of Securities on the Stock Exchange ("Listing Rules") sets out two levels of corporate governance practices, namely, mandatory CG Code provisions that a listed company must comply with or explain its non-compliance, and recommended best practices that listed companies are encouraged to comply with but need not disclose in the case of noncompliance. The Company is in compliance with the mandatory CG Code provisions, save for the deviations discussed below.

### **BOARD OF DIRECTORS**

The Board is charged with providing effective and responsible leadership for the Company. The Directors, individually and collectively, must act in good faith in the best interests of the Company and its shareholders.

The Board comprises two Executive Directors and three Independent Non-executive Directors during the year ended 30 September 2018 (the "Year" or "Fiscal Year 2017/18"). The Board has appointed Committees to oversee different areas of the Company's affairs. The composition of the Board and the Committees are given below and their respective responsibilities are discussed in this report.

The number of Board Meetings, Committee Meetings and General Meetings attended by each Director during the Year is set out in the following table. Figure in brackets indicates maximum number of meetings in the period in which the individual was a Board Member or Committee Member (as the case may be).

董事會致力維持有關法定及監管標準, 並緊守企業 管治之原則,強調透明、獨立、問責及負責。為了達到 股東不斷提高之期望和符合日趨嚴謹之監管要求,董 事會不時檢討其企業管治守則,並實踐董事會對堅守 優越企業管治之承諾。

香港聯合交易所有限公司(「聯交所」)在聯交所證 券上市規則(「上市規則」)發出之企業管治守則(「企 管守則」)訂明兩個層次之企業管治常規,分別是強制 企管守則條文-上市公司必須遵守,或對任何偏離守 則規定之情況作出解釋;及建議最佳常規一鼓勵上市 公司加以遵守但無須披露偏離常規之情況。除下文所 述之偏離外,本公司已遵守強制企管守則條文。

### 董事會

董事會肩負有效率和負責任地領導本公司發展之 責任。各董事,無論個別或共同行事,都必須行之以誠, 以本公司及其股東之最佳利益為前提。

截至二零一八年九月三十日止年度(「本年度」或 「二零一七/一八年財政年度」),董事會由兩名執行董 事及三名獨立非執行董事組成。董事會已委任若干委 員會,分別監察本公司不同範疇之事務。董事會及各 委員會成員之組成已載於下文,而各委員會之職責於 本報告內討論。

於本年度內,各董事出席董事會會議、委員會會議 及股東大會之次數載於下表。括號內之數字指有關人 士為董事會成員或委員會成員(視乎情況而定)於期內 所舉行之最多會議次數。

### 企業管治報告

Name of Director	董事姓名	Board Meetings 董事會 會議	Audit Committee Meetings 審核委員會 會議	Remuneration Committee Meetings 薪酬委員會 會議	Nomination Committee Meetings 提名委員會 會議	Investment Committee Meetings 投資委員會 會議	General Meetings 股東大會
<b>Executive Directors</b>	執行董事						
Mr. Kong Fanpeng	孔凡鵬先生	22/(22)	N/A 不適用	N/A 不適用	N/A 不適用	4/(4)	0/(1)
Mr. Chan Cheong Yee	陳昌義先生	22/(22)	N/A 不適用	N/A 不適用	N/A 不適用	4/(4)	1/(1)
Independent Non-executive Directors	獨立非執行董事						
Mr. Lee Ming Gin	李明正先生	23/(23)	2/(2)	1/(1)	1/(1)	N/A 不適用	0/(1)
Ms. Lai Fun Yin	黎歡彥女士	23/(23)	2/(2)	1/(1)	1/(1)	N/A 不適用	1/(1)
Mr. Cheung Wai Kin	張偉健先生	23/(23)	2/(2)	1/(1)	1/(1)	N/A 不適用	0/(1)

The Board members have no financial, business, family or other material/relevant relationships with each other. Each of the Independent Non-executive Directors has confirmed in writing their independence from the Company in accordance with the guidelines on director independence of the Listing Rules. On this basis, the Company considers all such Directors to be independent.

Biographical details of the Directors of the Company as at the date of this report are set out on pages 6 to 7 of this annual report. Given the composition of the Board and the skills, knowledge and expertise of the Directors, the Board believes that it is appropriately structured to provide sufficient checks and balances to protect the interests of the Group and the shareholders. The Board will review its composition regularly to ensure that it has the appropriate balance of expertise, skills and experience to continue to effectively oversee the business of the Company.

The emoluments of the Directors are determined by the Board of Directors on recommendation of the Remuneration Committee with the reference to their respective duties and responsibility with the Company, the Company's performance and current market situation. Details of emoluments of the Directors for the Period are disclosed in note 16 to the consolidated financial statements.

各董事會成員之間並沒有財務、業務、親屬或其他 重大/相關關係。各獨立非執行董事已根據上市規則 對董事獨立性之指引,向本公司書面確認其獨立性。 因此,本公司認為所有該等董事確屬獨立人十。

於本報告日期,本公司董事之履歷詳情載於本年報 第6頁至第7頁。基於董事會之組成及各董事之技能、 學識和專業知識,董事會相信其架構已能恰當地提供 足夠之監察及平衡,以保障本集團和股東之利益。董 事會將定期檢討其組成,以確保其在專業知識、技能 及經驗方面維持合適之平衡,藉以繼續有效地監管本 公司之業務。

董事薪酬乃參考各董事於本公司之職責、本公司之 表現及當前市況,由薪酬委員會向董事會作出建議, 然後董事會作出決定。董事於本期間之酬金詳情於綜 合財務報表附註16披露。

企業管治報告

### APPOINTMENT AND RE-ELECTION OF **DIRECTORS**

A Director may be appointed either by the shareholders in a general meeting or by the Board on recommendation of the Nomination Committee. The Board takes into account criteria such as expertise, experience, integrity and commitment when considering a new appointment.

In accordance with the Articles of Association of the Company ("Articles"), all Directors are subject to retirement by rotation and re-election at annual general meetings of the Company. New Directors appointed by the Board during the Year, if any, are required to retire and submit themselves for re-election at the first annual general meeting immediately following their appointments. Further, at each annual general meeting, not less than one-third of the Directors or, if their number is not a multiple of three, then the number nearest to but not exceeding one-third are required to retire from office.

### **CHAIRMAN AND CHIEF EXECUTIVE**

CG Code provision A.2.1 stipulates that the roles of chairman and chief executive should be separate and should not be performed by the same person. Decisions of the Company are made collectively by the executive Directors. The Board believes that this arrangement enables the Company to make and implement decisions promptly, and thus achieve the Company's objectives efficiently and effectively in response to the changing environment. The Board also believes that the Company already has a strong corporate governance structure in place to ensure effective oversight of management.

### TERM OF OFFICE OF NON-EXECUTIVE DIRECTORS

CG Code provision A.4.1 requires that non-executive directors should be appointed for a specific term and subject to re-election. Currently all non-executive Directors (i.e. independent nonexecutive Directors) have no specific term of appointment but they are subject to retirement by rotation in accordance with the Articles. As such, the Company considers that sufficient measures have been taken to serve the purpose of this CG Code provision.

### 董事之委任及重撰

董事之委任乃由股東經股東大會,或董事會考慮提 名委員會之推薦後決定。董事會審議新委任時會考慮 候選人之專業知識、經驗、誠信及承擔等各方面。

根據本公司之組織章程細則(「細則」),所有董事 須於本公司之股東週年大會上輪值告退,並接受重選。 於本年度內獲董事會委任之新董事(如有)亦須在獲委 任後之首次股東週年大會上退任,並可膺選連任。再 者,於每屆股東週年大會上須有不少於三分之一或(如 董事會人數不是三或三之倍數)最接折但不超過三分 **シー**之董事退任。

### 主席及行政總裁

企業管治守則條文第A.2.1條訂明,主席及行政總 裁之角色必須分開及不能由同一人出任。本公司之決 策乃由執行董事共同作出。董事會認為此安排能讓本 公司迅速作出决定並付諸實行,並可有效率和有效地 達到本公司之目標,以適應不斷改變之環境。董事會 同時相信,本公司已擁有堅實企業管治架構以確保能 有效地監管管理層。

### 非執行董事之任期

企業管治守則條文第A.4.1條要求,非執行董事應 以指定任期委任並須重選連任。現時所有非執行董事 (即獨立非執行董事)之委任並無特定任期,但須根據 細則輪席告退。因此,本公司認為已採取足夠措施以 符合本企業管治守則條文之目的。

企業管治報告

### **DIRECTORS' TRAINING**

As part of an ongoing process of directors' training, the Company Secretary continuously updates all Directors on latest developments regarding the Listing Rules and other applicable regulatory requirements to ensure compliance of the same by all Directors. All Directors are encouraged to attend external forum or training courses on relevant topics which may count towards Continuous Professional Development training.

Pursuant to CG Code A.6.5, Directors should participate in continuous professional development to develop and refresh their knowledge and skills. This is to ensure that their contribution to the Board remains informed and relevant. During the Year, all Directors have participated in appropriate continuous professional development activities either by attending training courses or by reading materials relevant to the Company's business or to the Directors' duties and responsibilities.

### **COMPANY SECRETARY**

Ms. Chan Yuet Ching has been the Company Secretary of the Company since July 2017. Ms. Chan is a member of Hong Kong Institute of Certified Public Accountants. She reports to the Executive Directors and assists the Board in functioning effectively and efficiently. During the Year, Ms. Chan undertook over 15 hours of professional training to update her skill and knowledge.

### **AUDIT COMMITTEE**

The audit committee ("Audit Committee") of the Board comprises all three independent non-executive Directors and is currently chaired by Mr. Cheung Wai Kin, who possesses extensive financial and accounting experience in commercial sectors. It is responsible for appointment of external auditors, review of the Group's financial information and oversight of the Group's financial reporting system and risk management and internal control systems. The Audit Committee is also responsible for reviewing the interim and final results of the Group prior to recommending them to the Board for approval. The results for the Year has been reviewed by the Audit Committee. It meets regularly to review financial reporting, risk management and internal control matters and to this end has unrestricted access to personnel, records and external auditors and senior management.

### 董事培訓

作為對董事持續培訓之一部分,公司秘書不斷向全 體董事更新有關上市規則及其他適用監管規定之最新 發展資料,以確保全體董事遵守有關規定。董事會鼓 勵全體董事出席外界舉辦有關課題之座談會或培訓課 程,作為持續專業發展培訓一部分。

根據企管守則第A.6.5條,董事應參與持續專業發 展,發展並更新其知識及技能,以確保其繼續在具備 全面資訊及切合所需的情況下對董事會作出貢獻。於 本年度,全體董事均透過出席培訓課程或閱讀本公司 業務或董事職能及職責相關資料之方式參與合滴之持 續專業發展培訓活動。

### 公司秘書

陳乙晴女士自二零一七年七月起出任本公司之公 司秘書。陳女士為香港會計師公會會員。彼向執行董 事匯報, 並協助董事會有效及高效運作。於本年度, 陳 女士已參與超過15小時之專業培訓,以更新其技能及 知識。

### 審核委員會

董事會之審核委員會(「審核委員會」)由全部共三 名獨立非執行董事組成,其主席現為張偉健先生。張 先生擁有豐富之商界財務會計經驗。審核委員會負責 外聘核數師之委聘、審閱本集團之財務資料及監督本 集團之財務申報制度以及風險管理及內部控制制度。 審核委員會亦負責審議本集團中期及末期業績後才向 董事會作出建議是否批准有關業績。審核委員會已審 閱本年度業績。審核委員會定期舉行會議以審閱財務 申報、風險管理及內部控制等事宜,並可不受限制地 接觸工作人員、取得有關記錄以及接觸外聘核數師及 高級管理層。

企業管治報告

The Audit Committee has specific written terms of reference which are of no less exacting terms than those stipulated in CG Code Provisions. In the Fiscal Year 2017/18, the Audit Committee held two meetings. At the meetings, it reviewed the final results and accounts for the Year ended 30 September 2018, and the interim results and accounts for the six months ended 31 March 2018 and financial reporting system, and risk management and internal control systems. It also reviewed the Company's progress in implementing the corporate governance requirements as set out in the CG Code.

審核委員會以書面訂明職權範圍,其條款的嚴謹程 度不遜於企管守則條文所訂明者。於二零一七/一八 年財政年度,審核委員會舉行了兩次會議。成員於會 上審閱截至二零一八年九月三十日止年度之末期業績 及賬目以及截至二零一八年三月三十一日止六個月之 中期業績及賬目、財務申報制度、風險管理及內部控 制制度。委員會亦檢討了本公司在落實企管守則所載 之企業管治規定之進度。

### **REMUNERATION COMMITTEE**

The Remuneration Committee, comprises all three Independent Non-executive Directors and is responsible for reviewing and determining the compensation and benefits of the Directors and senior management. The Remuneration Committee is chaired by Independent Non-executive Director Mr. Lee Ming Gin. The Remuneration Committee has specific written terms of reference which are of no less exacting terms than those stipulated in CG Code Provisions.

### **NOMINATION COMMITTEE**

The Nomination Committee, comprises all three Independent Non-executive Directors and is chaired by Mr. Lee Ming Gin. The responsibilities of the Nomination Committee include reviewing the structure, size, composition and diversity of the Board; identifying individuals suitably qualified to become members of the Board and selecting or making recommendations to the Board on selection of individual nominated for directorships; making recommendations to the Board on the appointment or re-appointment of directors and succession planning for directors, in particular the Chairman and the Chief Executive; and determining the policy for nomination of directors. The Nomination Committee has specific written terms of reference which are of no less exacting terms than those stipulated in CG Code Provisions.

### 薪酬委員會

薪酬委員會由全部共三名獨立非執行董事組成,負 責檢討並決定董事及高級管理層之薪酬福利。薪酬委 員會主席為獨立非執行董事李明正先生。薪酬委員會 以書面訂明職權範圍,其條款的嚴謹程度不遜於企管 守則條文所訂明者。

### 提名委員會

提名委員會由全部共三名獨立非執行董事及組成, 主席由李明正先生擔任。提名委員會之職責包括:檢 討董事會之架構、人數、組成及多元化;物色具備合適 資格可擔任董事之人士,並挑選提名有關人士出任董 事或就此向董事會提供意見;就董事委任或重新委任 以及董事(尤其是主席及行政總裁)繼任計劃之有關事 宜向董事會提出建議;及訂定提名董事之政策。提名 委員會以書面訂明職權範圍,其條款的嚴謹程度不遜 於企管守則條文所訂明者。

企業管治報告

### **Board Diversity Policy**

The Board has adopted a board diversity policy to achieve board diversity through the consideration of a number of factors and measureable objectives, including but not limited to gender, age, cultural background, educational background, skills, knowledge and professional experience. All Board appointments will be based on merit, and candidates will be measured against objective criteria, with due regard for the benefits of diversity on the Board. The Nomination Committee has the delegated responsibilities to monitor the implementation and review the board diversity policy and report to the Board.

### **INVESTMENT COMMITTEE**

The Investment Committee, which comprises all Executive Directors, is responsible for formulating investment policies and reviewing and determining the investment portfolio of the Group.

### **CORPORATE GOVERNANCE FUNCTIONS**

The Board is responsible for performing the functions set out in the CG Code provision D.3.1.

The Board reviewed the Company's corporate governance policies and practices, continuous professional development of Directors, the Company's policies and practices on compliance with legal and regulatory requirements, the compliance of the Listing Rules, and the Company's compliance with the Code and disclosure in this Corporate Governance Report.

### **DIRECTORS' RESPONSIBILITY FOR THE FINANCIAL STATEMENTS**

The Directors are responsible for overseeing the preparation of accounts for each financial period with a view to ensuring such accounts give a true and fair view of the state of affairs of the Group and of the results and cash flow for that period. The Company's accounts are prepared in accordance with all relevant statutory requirements and applicable accounting standards. The Directors are responsible for ensuring that appropriate accounting policies are selected and applied consistently; and that judgments and estimates made are prudent and reasonable.

### 董事會多元政策

董事會已採納董事會多元化政策,以诱過考慮多種 因素及可計量目標實現董事會多元化,包括但不限於 性別、年齡、文化背景、教育背景、技能、知識及專業 經驗。董事會所有委任均以用人唯才為原則,並在考 慮人選時以客觀條件充分顧及董事會成員多元化之裨 益。提名委員會獲轉授責任監督實施及檢討董事會多 元化政策並向董事會報告。

### 投資委員會

投資委員會由全體執行董事組成,負責制定投資策 略並檢討及釐定本集團之投資組合。

### 企業管治職能

董事會負責履行企管守則條文第D.3.1條所載職能。

董事會已檢討本公司的企業管治政策及常規、董事 的持續專業發展、本公司在遵守法律及監管規定方面 的政策及常規、遵守上市規則的情況,以及本公司遵 守守則的情況及在本企業管治報告內的披露事項。

### 董事就財務報表所承擔之責任

董事負責監督每個財政期間會計賬目的編製,以確 保該賬目能夠真實和公平地反映該期間本集團財政狀 况、業績與現金流量。本公司會計賬目的編製均符合 所有有關之法規及合適之會計準則。董事有責任確保 選擇和連貫地應用合適之會計政策以及作出審慎和合 理之判斷及估計。

### 企業管治報告

### INTERNAL CONTROL AND RISK MANAGEMENT

The Board, recognising its overall responsibility in ensuring the systems of risk management and internal controls of the Group and for reviewing its effectiveness, is committed to implementing effective and sound systems to safeguard the interests of shareholders and the assets of the Group. These risk management and internal control systems are designed to manage risks rather than eliminate risk of failure to achieve business objective, and can only provide reasonable and not absolute assurance against material misstatement or loss; and to ensure the reliability of financial information for both internal use and external publication and to provide reasonable assurance against material statement or loss and achievement of the Group's objective.

# Main features of the risk management and internal control systems

To ensure the efficient and effective operation of the business and operations, relevant internal control procedures have been set up for safeguarding assets against unauthorized use or disposition, controlling over capital expenditure, maintaining proper accounting records and ensuring the reliability of financial information used for business and publication. These procedures are monitored and reviewed from time to time and updated where necessary.

The processes used to identify, evaluate and manage significant risks by the Group are summarised as follows:

### Risk Identification

 Identifies risks that may potentially affect the key processes of the Group's business and operations.

#### Risk Assessment

- Assesses the risks identified by using the assessment criteria developed by the management; and
- Considers the impact on the business and the likelihood of their occurrence.

### 內部控制及風險管理

董事會知悉其就確保本集團風險管理及內部控制系統及檢討其有效性之全面責任,致力於貫徹執行有效及完善之制度,以保障股東權益及本集團資產。該等風險管理及內部控制系統旨在管理而非消除未能達成業務目標之風險,且僅就不會存在重大錯誤陳述或缺失提供合理而非絕對之保證;及確保供內部使用及對外發佈之財務資料之可靠程度,並就不出現重大錯誤陳述或缺失作出合理保證,及確定達致本集團之目標。

### 風險管理及內部控制系統之主要特性

為確保業務及營運高效且有效地經營,相關內部控制程序已獲設立,以保障資產不被擅自挪用或處置、控制資本開支、妥為保存會計記錄及確保業務及發佈所用財務資料的可靠性。該等程序會不時獲監察及檢討,並會適時獲更新。

本集團識別、評估及管理重大風險所用的程序概述 如下:

### 識別風險

識別可能對本集團業務及經營的主要程序造成 潛在影響的風險。

#### 評估風險

- 利用管理層制定的評估標準評估已識別風險: 及
- 考慮對業務的影響及出現有關影響的可能性。

### 企業管治報告

#### Risk Response

- Prioritizes the risks by comparing the results of the risk assessment; and
- Determines the risk management strategies and internal control processes to prevent, avoid or mitigate the risks.

#### Risk Monitoring and Reporting

- Performs ongoing and periodic monitoring of the risk and ensures that appropriate internal control processes are in place;
- Revises the risk management strategies and internal control processes in case of any significant change of situation; and
- Report the results of risk monitoring to the management and the Board regularly.

The management has carried out periodic review of the procedures and the implementation of the risk management and internal control ("RM and IC") systems, including areas covered accounting, business and legal compliance.

To further strengthen the risk management and internal control systems of the Group, the Company has engaged independent professional advisers (the "System Advisers") to carry out the internal audit functions and also perform independent appraisal of the adequacy and effectiveness of the Group's RM and IC systems. The System Advisers have conducted an annual review of and made recommendations to improve the effectiveness of the Group's RM and IC systems (the "RM and IC Review").

### 應對風險

- 透過比較風險評估的結果為風險排列優先次序; 及
- 釐定風險管理策略及內部控制程序,以預防、 避免或減輕該等風險。

#### 監察及匯報風險

- 持續及定期監察風險,並確保已設有合適的內 部控制過程;
- 倘情況出現任何重大變化,則修訂風險管理策 略及內部控制過程;及
- 定期向管理層及董事會匯報監察風險的結果。

管理層已對該等程序以及風險管理及內部控制(「風 險管理及內部控制」)系統的實施進行定期檢討,範圍 涵蓋會計、業務及法律合規等方面。

為進一步加強本集團的風險管理及內部控制系統, 本公司已委聘獨立專業顧問(「系統顧問」)執行內部 審核職能,對本集團的風險管理及內部控制系統是否 足夠及有效進行獨立評估。系統顧問已對本集團的風 險管理及內部控制系統的有效性進行年度檢討並提出 改進建議(「風險管理及內部控制檢討」)。

### 企業管治報告

During the year ended 30 September, 2018, the Audit Committee, with the assistance of the System Advisers, reviewed the efficiency and effectiveness of the Group's RM and IC Systems in various aspects including revenue and receipt cycle, cash management and treasury cycle and financial reporting cycle. The System Advisers carried out the RM and IC Review on the above cycles and executed the RM and IC Review which involves the following tasks:

- Conducting interviews with relevant management and staff members relating to the risk management and internal controls
- 2. Conducting walk-through relating to the RM and IC Review
- 3. Reviewing relevant documentation relating to the RM and IC Review
- 4. Identifying significant deficiencies in the design of the risk management and internal controls
- 5. Communicate the significant findings with the management so as to confirm the factual accuracy of the findings. After the RM and IC Review, the management provided an action plan so as to mitigate those identified deficiencies in a timely manner. All internal control findings would be followed up closely to ensure that the action plan is implemented accordingly

After the RM and IC Review, the management provided an action plan so as to mitigate those identified deficiencies in a timely manner. All internal control findings would be followed up closely to ensure that the action plan is implemented accordingly.

During the year ended 30 September 2018, the Board was satisfied that the Group's RM and IC processes are adequate to meet the needs of the Group in its current business environment and that nothing has come to its attention to cause the Board to believe the Group's RM and IC systems are inadequate. Moreover, the existing RM and IC systems are effective and adequate, and will continue to be reviewed, added on or updated to provide for changes in the operating environment.

截至二零一八年九月三十日止年度,審核委員會已在系統顧問的協助下檢討本集團風險管理及內部控制系統於各方面的效率及有效性,包括收益及收款週期、現金管理及庫務週期及財務報告週期。系統顧問已對上述週期進行風險管理及內部控制檢討,並執行涉及以下任務的風險管理及內部控制檢討:

- 1. 就風險管理及內部控制訪問相關管理層及員工
- 2. 就風險管理及內部控制檢討實施穿行測試
- 3. 就風險管理及內部控制檢討審閱相關文件
- 4. 識別風險管理及內部控制的重大設計缺陷
- 5. 向管理層匯報主要檢討結果,以確定有關結果 是否實事求是。於風險管理及內部控制檢討後, 管理層已提供一套行動方案以及時減輕該等已 識別的缺陷。所有內部控制結果均會獲密切跟 進,以確保行動方案獲相應實施

於風險管理及內部控制檢討後,管理層已提供一套行動方案以及時減輕該等已識別的缺陷。所有內部控制結果均會獲密切跟進,以確保行動方案獲相應實施。

截至二零一八年九月三十日止年度,董事會信納,本集團的風險管理及內部控制程序足以應付本集團於其目前營商環境中的需求,且概無注意到任何事項令其相信本集團的風險管理及內部控制系統不足。此外,現有風險管理及內部控制系統為有效及充足,並將持續獲檢討、補充或更新以應對營運環境的變動。

企業管治報告

### **AUDITOR'S REMUNERATION**

The Company appointed CHENG & CHENG LIMITED as auditors of the Company on 8 September 2009. In the Fiscal Year 2017/18, total remuneration paid to the auditors was HK\$550,000 (Year ended 30 September 2017: HK\$550,000), which represented statutory audit fee. No non-audit services was performed by CHENG & CHENG LIMITED during the Fiscal Year 2017/18.

The responsibilities of the auditors with respect to financial reporting are set out in the section of "Independent Auditor's Report" on pages 46 to 52.

### MODEL CODE FOR SECURITIES TRANSACTIONS

The Company has adopted the Model Code for Securities Transactions by Directors of Listed Companies ("Model Code") as set out in Appendix 10 to the Listing Rules. The Company has made specific enquiry to all Directors regarding any noncompliance with the Model Code during the Year and they all confirmed that they have fully complied with the required standard set out in the Model Code.

#### **COMMUNICATION WITH SHAREHOLDERS**

The Company attaches great priority to establishing effective communications with its shareholders and investors. In an effort to enhance such communications, the Company provides information relating to the Company and its business in its interim and annual reports.

The Company regards its annual general meetings as an opportunity for direct communications between the Board and its shareholders. All Directors, senior management and external auditors make an effort to attend the annual general meetings to address shareholders' queries. The Company also responds to requests for information and queries from the shareholders and investors and welcomes the views of shareholders on matters affecting the Group and encourages them to attend shareholders' meetings to communicate any concerns they might have with the Board or management direct.

#### **CONSTITUTIONAL DOCUMENTS**

There is no change in the Company's constitutional documents during the Year.

### 核數師酬金

本公司於二零零九年九月八日委任鄭鄭會計師事 務所有限公司為本公司之核數師。於二零一七/一八 年財政年度,已付予核數師之酬金總額為550,000港元 (截至二零一十年九月三十日止年度:550.000港元), 即法定審核費用。於二零一七/一八年財政年度,鄭鄭 會計師事務所有限公司並無進行非審核服務。

核數師有關財務申報之責任載於第46頁至第52頁 「獨立核數師報告」一節。

### 進行證券交易的標準守則

本公司已採納上市規則附錄10所載之上市公司董 事進行證券交易的標準守則(「標準守則」)。本公司向 全體董事查詢於本年度內是否有任何不遵守標準守則 之情况,彼等均確認已完全遵守標準守則所載之規定 準則。

#### 與股東之溝涌

本公司相當重視與股東及投資者建立有效溝通。為 達到有效溝通,本公司在中期報告和年報內提供有關 公司及其業務之資料。

本公司非常重視股東週年大會,因其提供董事會與 股東直接溝通之機會。全體董事、高級管理層及外聘 核數師均盡力出席股東週年大會,以回應股東提問。 本公司亦回應股東與投資者索取資料之要求和提問, 歡迎股東對影響集團之事宜提出意見,亦鼓勵股東出 席股東大會,讓股東直接向董事會或管理層表達所關 注之事宜。

### 憲章文件

本公司之憲章文件於本年度並無變動。

企業管治報告

### SHAREHOLDERS' RIGHTS

### A. Procedures for Shareholders to Convene an Extraordinary **General Meeting**

Extraordinary general meetings shall be convened on the requisition of one or more shareholders of the Company holding. at the date of deposit of the requisition, not less than one tenth of the paid up capital of the Company having the right of voting at general meetings. Such requisition shall be made in writing to the Board of Directors or the Secretary of the Company (Room 2302, 23/F, New World Tower I, 18 Queen's Road Central, Hong Kong) for the purpose of requiring an extraordinary general meeting to be called by the Board for the transaction of any business specified in such requisition.

Such meeting shall be held within 2 months after the deposit of such requisition. If within 21 days of such deposit, the Board fails to proceed to convene such meeting, the requisitionist(s) himself (themselves) may convene such meeting, and all reasonable expenses incurred by the requisitionist(s) as a result of the failure of the Board shall be reimbursed to the requisitionist(s) by the Company.

### B. Procedures for Shareholders to Nominate a Director

A notice in writing of the intention to propose a person for election as a director of the Company and a notice in writing by that person of his willingness to be elected together with his/her particulars (such as qualifications and experience) and information as required to be disclosed under Rule 13.51(2) of the Rules Governing the Listing of Securities on the Stock Exchange of Hong Kong Limited shall be lodged at the Company's head office and principal place of business (Room 2302, 23/F, New World Tower I, 18 Queen's Road Central, Hong Kong) or at its share registrar in Hong Kong, Tricor Tengis Limited (Level 22, Hopewell Centre, 183 Queen's Road East, Hong Kong). The period for lodgment of the notices required will commence no earlier than the day after the despatch of the notice of the general meeting appointed for such election and end no later than 7 days prior to the date of such general meeting, and the minimum length of the period during which such notices to the Company may be given will be at least 7 days.

### 股東權利

### A. 股東召開股東特別大會之程序

一名或多名於提交要求當日持有不少於本公司有 權於股東大會上投票之實繳股本十分之一的本公司股 東,可要求召開股東特別大會。該項要求須以書面向 董事會或本公司之秘書(地址為香港皇后大道中18號 新世界大廈1期23樓2302室)提交,要求董事會就該要 求所指任何事項召開股東特別大會。

該大會須於該項要求提交後兩個月內舉行。倘董事 會於該項要求提交後21日內未能召開該大會,提出要 求者可自行召開大會,而本公司須向提出要求者償付 所有由提出要求者因董事會未能召開大會而產生之合 理開支。

### B. 股東提名候選董事之程序

有意提名任何人士參選本公司董事之書面通知、由 該被提名人士簽署表明其參撰意願的書面通知, 連同 其根據香港聯合交易所有限公司《證券上市規則》第 13.51(2)條須予披露的個人履歷(如資格及經驗)及資 料,須遞交至本公司總辦事處及主要營業地點(地址 為香港皇后大道中18號新世界大廈1期23樓2302室)或 本公司在香港之股份過戶登記處卓佳登捷時有限公司 (地址為香港皇后大道東183號合和中心22樓)。該等 通知須於有關選舉董事的股東大會會議通告發出後翌 日起,至該股東大會日期前七日的期限內遞交,而該 期限不得短於七天。

環境、社會及管治報告

#### **ABOUT THE REPORT**

The Environmental, Social and Governance Report (the "ESG Report" or the "Report") is to highlight the Group's approaches and strategies in pursuit of sustainable development during the Reporting period. Unless otherwise stated, the Report covers the sustainability performance and initiatives of the Group and its investments in listed and unlisted securities business. The Group primarily adopts the principles and basis of Environmental, Social and Governance Reporting Guide (the "ESG Guide") set out in Appendix 27 to the Rules (the "Listing Rules") Governing the Listing of Securities on The Stock Exchange of Hong Kong Limited (the "Stock Exchange") as its standards, with an aim to establish a sound environmental, social and governance structure. For information on the Group's corporate governance, please refer to the Corporate Governance Report included in the Annual Report.

### **ABOUT THE GROUP**

Capital VC Limited (the "Company", together with its subsidiaries, "Capital VC" or the "Group") is a company incorporated in Cayman Islands with limited liability and its shares are listed on the Stock Exchange.

The Group is principally engaged in investing in listed and unlisted securities mainly in Hong Kong and the People's Republic of China (the "PRC") during the period from 1 October 2017 to 30 September 2018 (the "Year"). As at 30 September 2018, the Group's core portfolio comprises of mainly small to medium sized listed companies. It maintains a diversified investment portfolio to cover a wide range of business sectors, including, but not limited to, companies engaged in sectors such as finance, consumer goods and consumer services, media, manufacturing, construction, etc.

### **MISSION**

To achieve medium-term or long-term capital appreciation.

### 關於本報告

本環境、社會及管治報告(「ESG報告」或「本報 告」)將重點介紹本集團於報告期間為達致可持續發展 而實行的方針和策略。除非另有説明,本報告涵蓋本 集團及其上市與非上市證券投資業務的可持續發展表 現及措施。本集團主要採納香港聯合交易所有限公司 (「聯交所」)證券上市規則(「上市規則」)附錄27《環 境、社會及管治報告指引》(「環境、社會及管治指引」) 之原則及基準為其準則,致力建立良好的環境、社會 及管治架構。有關本集團企業管治的資料,請參閱年 報內的企業管治報告。

### 關於本集團

首都創投有限公司(「本公司」,連同其附屬公司統 稱「首都創投」或「本集團」)為於開曼群島註冊成立之 有限公司,其股份於聯交所上市。

於二零一七年十月一日至二零一八年九月三十日 (「本年度」),本集團之主要業務為投資主要位於香港 及中華人民共和國(「中國」)之上市及非上市證券。於 二零一八年九月三十日,本集團的核心投資組合主要 包括中小型上市公司。其維持多元化投資組合,以涵 蓋更廣泛行業,其中包括(但不限於)從事金融業、消 費產品及服務業、媒體、製造業及建築等的公司。

#### 使命

達致中線或長線資本增值。

環境、社會及管治報告

### APPROACH TO SUSTAINABILITY DEVELOPMENT

As a good corporate citizen, the Group is committed to creating sustained value for stakeholders by incorporating environmental, social and governance considerations into its operation with an aim to be a positive force to its environment and the wider community. To be accountable to all the stakeholders, the Group endeavoured to minimize the influence to environment, be aware of the employee well-being and contribute more to the community.

### LISTENING TO STAKEHOLDERS

The Group believes that understanding the views of its stakeholders lays a solid foundation to the long-term growth and success of the Group. It develops multiple channels to a broad spectrum of stakeholders in order to provide them with the opportunity to express their views on its sustainability performance and future strategies. To reinforce mutual trust and respect, the Group is committed to maintaining enduring communication channels, both formally and informally, with stakeholders to enable it to better shape its business strategies in order to respond to their needs and expectations, anticipate risks and strengthen key relationships. The Group has identified employees, business partners, shareholders, suppliers, government and the community at large as its key stakeholder groups. The information collected through different communication processes serves as an underlying basis for the structure of this Report.

#### STAKEHOLDER ENGAGEMENT

Stakeholder engagement plays a core role in the sustainability of the Group. The Group fully appreciates the needs to build both online and offline communication channels and to provide stakeholders with timely reports on strategic planning and performance of the Group in order to establish a continuing communication mechanism with the stakeholders. In addition, the Group consults the stakeholders on their recommendations and propositions to ensure its business practices can meet the expectations of the stakeholders.

### 可持續發展方針

作為一名良好的企業公民,本集團致力於通過將環 境、社會及管治因素融入我們的經營中,為持份者創 造持續價值,旨在成為其環境及廣大社區之積極力量。 為了對所有持份者負責,本集團盡力減少對環境的影 響,關注員工福祉,以及為社區多作貢獻。

### 聆聽持份者的聲音

本集團相信,了解持份者的意見為本集團達致長遠 增長及成功奠定堅實基礎。其為不同領域的持份者提 供多種渠道,讓彼等有機會就其可持續發展表現和未 來策略發表意見。為加強互信和尊重,本集團致力與 持份者保持持續的正式及非正式溝涌渠道,使其能夠 更好地制訂業務策略,以滿足持份者的需要和期望, 預測風險和加強關鍵關係。本集團將員工、業務合作 夥伴、股東、供應商、政府和整個社區確定為關鍵的持 份者團體。通過不同溝通程序收集到的資料是本報告 結構的基礎所在。

### 持份者參與

持份者參與在本集團的可持續發展中擔當核心角 色。本集團深明需要搭建線上及線下溝通渠道,並及 時向持份者提供有關本集團戰略規劃及表現的報告, 藉以與持份者建立長效溝通機制。此外,本集團向持 份者徵求建議及提議,以確保其業務實踐符合持份者 之期望。

# 環境、社會及管治報告

The stakeholders include the shareholders, government and regulatory bodies, employees, customers, suppliers and society and the public. The Group discusses with the stakeholders through various channels for their expectations and relevant feedback of the Group as below:

持份者包括股東、政府及監管機構、僱員、客戶、供 應商以及社會及公眾。本集團透過多種渠道與持份者 討論其期望及本集團的相關反饋,詳情如下:

Stakeholder 持份者	Expectations 期望	Communication and feedback 溝通及反饋
Shareholders	Financial results	To improve profitability
股東	<ul> <li>財務業績</li> </ul>	<ul> <li>提高盈利能力</li> </ul>
	Corporate transparency	Regular information disclosure
	<ul><li>企業透明度</li></ul>	<ul><li>定期信息披露</li></ul>
	Sound risk control	To optimize risk management and internal
		control
	• 完善的風險控制	• 優化風險管理及內部控制
Governments and	Compliance with laws and regulations	Compliance operation
regulatory bodies	• 遵守法例及規例	<ul><li>合規經營</li></ul>
政府及監管機構	• Relevant conference	• Direct communication
	• 相關會議	<ul><li>直接溝通</li></ul>
Employees	Career development platform	Promotion mechanism
僱員	<ul><li>職業發展平台</li></ul>	• 晉升機制
	Salary and benefits	Competitive salary and employee benefits
	• 薪金及福利	• 具競爭力的薪金及僱員福利
	Safe working environment	To provide trainings for employees and
		strengthen their safety awareness
	• 安全的工作環境	• 提供僱員培訓及加強安全意識
Customers	Customer rights and Interests protection	Compliance marketing
客戶	• 客戶權利及權益保障	• 合規營銷
	Customer information security	Customer privacy protection
	• 客戶信息安全	• 客戶私隱保護
Cumplioro	a Integrity according	To build a reanancible currely chair
Suppliers	<ul><li>Integrity cooperation</li><li>誠信合作</li></ul>	<ul> <li>To build a responsible supply chain</li> <li>構建負責任的供應鏈</li> </ul>
供應商	<ul> <li>認信宣刊</li> <li>Business ethics and credibility</li> </ul>	<ul><li> 構建負責任的供應鍵</li><li> To perform the contract according to law</li></ul>
	<ul> <li>商業道德及信譽</li> </ul>	依法履約
	时未足险从口语	区区区区
Society and the public	Environmental protection	To put into use environmental protection
社會及公眾		and energy saving equipment
	• 環境保護	• 將環保節能設備投入使用
	Employment opportunities	To provide employment opportunities
	• 就業機會	• 提供就業機會

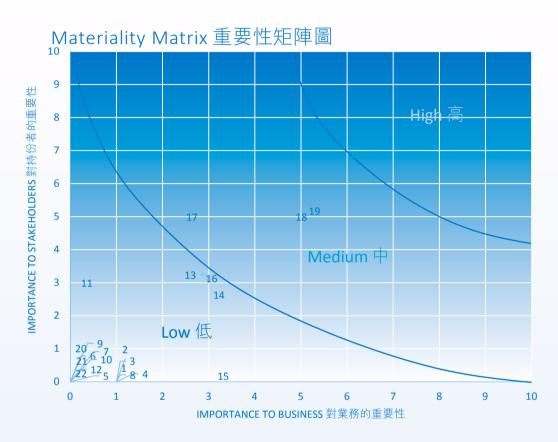
### 環境、社會及管治報告

#### **MATERIALITY ASSESSMENT**

In the Year, the Company undertook its annual materiality assessment exercise. This involved conducting interviews and/or surveys with internal and external stakeholders to identify the most significant operating, environmental and social impacts towards its business.

### 重要性評估

於本年度內,本公司已進行其年度重要性評估。該 評估涉及對內部及外部利益相關者的採訪及/或調查, 以識別對其業務最為重要的營運、環境及社會影響。



### **Environmental** 環境

- Greenhouse gas emissions
- 溫室氣體排放 1.
- **Energy consumption** 2.
- 2. 能源消耗
- 3. Water consumption
- 3. 水資源消耗
- 4. Waste
- 4. 廢棄物
- 5. Saving energy measures
- 5. 節能措施
- 6. Use of raw materials and packaging materials
- 6. 原材料及包裝材料使用
- 7. Utilization of energy resources
- 7. 能源使用
- 8. Use of chemicals
- 8. 化學品使用

### Social 社會

- 9. Local community engagement
- 當地社區參與
- 10. Community investment
- 10. 社區投資
- 11. Occupational health and safety
- 11. 職業健康及安全
- 12. Labour standards in supply chain
- 12. 供應鏈勞工準則
- 13. Training and development
- 13. 培訓及發展
- 14. Employee welfare
- 14. 僱員福利
- 15. Inclusion and equal opportunities
- 15. 包容及平等機會
- 16. Talent attraction and retention
- 16. 人才吸引及挽留

### **Operating practices** 經營活動

- 17. Economic value generated
- 17. 創造經濟價值
- 18. Corporate governance
- 18. 企業管治
- 19. Anti-corruption
- 19. 反貪污
- 20. Supply chain management
- 20. 供應鏈管理
- 21. Customer satisfaction
- 21. 客戶滿意
- 22. Customer privacy
- 22. 客戶隱私

### 環境、社會及管治報告

#### **ENVIRONMENT**

#### **Emissions**

The Group's core business does not directly generate significant air emissions, hazardous waste or waste water discharge. The most common emission from its daily business activities is greenhouse gas ("GHG") emission which mainly generated from the consumption of purchased electricity and the fuel consumed from the use of motor vehicles.

### Energy Management

As energy consumption accounts for a major part of the Group's GHG emissions, various energy saving measures have been undertaken to improve energy efficiency and reduce energy consumption of its operations, for example:

- · Deploy natural light and use energy-saving lightings, where feasible
- · Switch off unnecessary lighting and energy consumption equipment (e.g. computer) while not in use
- Put the computer to sleep instead of using a screen saver
- · Avoid over-cooling of offices and keep the air conditioning temperature at a suitable temperature
- Clean the air filter of air-conditioners regularly to improve cool air flow efficiency
- · Switch off air conditioning after 7 p.m. even OT work is required, as less staff utilise air-conditioning in that period
- Motor vehicles are restricted to the use by management for attending business meetings and to be used by important business partners
- Turn off car engines when idling

### 環境

### 排放

本集團的核心業務並不直接產生大量大氣排放物、 有害廢棄物或污水排放。本集團日常業務活動產生的 主要排放物為溫室氣體,而溫室氣體排放主要來自消 耗所購買的電能及使用汽車所消耗的燃料。

#### 能源管理

能源消耗佔本集團溫室氣體排放的主要部分,本集 團已採取多種節能措施,以提升能源效率及減少其營 運能源消耗,如:

- 在可行情況下,利用自然光並使用節能照明設 備
- 在不使用時關閉不必要的照明及耗能設備(如 電腦)
- 將電腦設為休眠狀態,而不使用屏幕保護
- 避免辦公室冷氣過低,將空調保持在適當溫度
- 定期清潔空調過濾器,提升冷氣流通效率
- 晚上七點後,因使用空調的員工較少,即使有 加班需要,仍關閉空調
- 汽車限管理層參加會議時及重要業務夥伴使用
- 怠速時關閉汽車引擎

### 環境、社會及管治報告

### Waste Management

The Group's wastes are mainly classified into two categories in its business, including general wastes (household wastes) and recyclable wastes. The Group does not generate any hazardous waste in the ordinary course of business. Non-hazardous waste produced from the operations of the Group is mainly comprised of general office consumables which have no material impact on the environment. The Group avoids wastage with the following measures:

- · Reuse the pen shafts by using refills instead of simply throwing away the whole ballpoint pens
- Dispose rechargeable batteries in designated collection boxes
- Arrange recycle company to collect toner cartridges for recycling
- · Deploy recycling bins to collect used paper products, such as waste paper, letter and envelope
- · Avoid the consumption of paper cups and other disposable utensils
- Paper use is an essential item for its operational activities such as printing of publications and notices. For environmental protection, the Group has implemented the following policies to reduce the use of paper:
  - Adopt an electronic system for filing and documentation
  - Promote electronic communications and "think before you copy" attitude, we encourage our employee to use both sides off the paper for printing and copying
  - Adopt double-sided printing and photocopying
  - · Sending email is suggested instead of letters or fax when possible
  - Receive incoming faxes electronically through an e-fax system, and make hard copies only when necessary using used paper

### 廢棄物管理

本集團經營中的廢棄物主要分為兩類,即一般廢棄 物(生活廢棄物)及可回收廢棄物。本集團在一般業務 過程中不產生任何有害廢棄物。本集團營運產生的無 害廢棄物主要包括對環境並無重大影響的一般辦公耗 材。本集團通過以下措施減少廢棄物產生:

- 使用替芯實現筆桿重複利用,避免直接扔掉整 支圓珠筆
- 將可充電電池投入指定收集箱
- 安排回收公司負責回收墨盒
- 使用回收桶收集使用鍋的紙質產品,如廢棄的 紙、信件及信封
- 避免使用紙杯及其他一次性器具
- 用紙是本集團業務活動中的一項主要項目,如 印製刊物及通告。為保護環境,本集團已採取 下列政策,以減少用紙:
  - 使用電子文檔系統
  - 提倡電子通訊及「印前三思」的態度,鼓勵 僱員使用雙面打印及影印
  - 使用雙面打印及影印
  - 提倡盡可能發送電子郵件,代替信件及傳真
  - 通過電子傳真系統,以電子方式接收發來的 傳真,並僅在必要的情況下以用過的紙張製 作紙質版

### 環境、社會及管治報告

Fuel consumption of motor vehicles is the major source of nitrogen oxides ("NOx"), sulphur oxides ("SOx") and particulate matter ("PM") emissions. The motor vehicles are strictly used for picking up the staff and business activities.

汽車燃料消耗是氮氧化物、硫氧化物及懸浮粒子排 放的主要來源。汽車嚴格限制在用於接送員工及業務 活動。

Total

總計

5.23

0.17

### Gaseous Emissions from the Use of Mobile Combustion **Sources**

#### **Environmental Performance** Unit 環境表現 單位 氮氧化物 Kg 千克 NOx SOx 硫氧化物 Kg 千克 懸浮粒子 PM **GHG** emission 溫室氣體排放 溫室氣體排放(範疇1) GHG emission (Scope 1) GHG emission (Scope 2) 溫室氣體排放(範疇2) GHG emission (Scope 3) 溫室氣體排放(範疇3)

總溫室氣體排放

僱員總數

溫室氣體排放密度 GHG emission intensity

Scope 1: It represents the petrol and diesel consumption from motor vehicles and a vessel.

Scope 2: It represents the electricity purchased from power suppliers.

Scope 3: It represents the paper waste disposed at landfills and water used

**Environmental Performance** 

Total GHG emission

Total number of employees

Hazardous wastes produced 產生有害廢棄物 Intensity of hazardous wastes 產生有害廢棄物密度 produced

Non-hazardous wastes produced 產生無害廢棄物

Intensity of non-hazardous 產生無害廢棄物的密度

wastes produced

環境表現

Note 1: The Group does not generate hazardous wastes including chemical wastes, clinical wastes and hazardous chemicals in its operations.

Non-hazardous wastes produced by the office have Note 2: been minimal and are mainly comprised of general office consumables which have no material impact on the environment. Therefore, no relevant figure is quantified.

使用流動燃燒源產生的氣體排放

Kg 千克	0.39	
Unit 單位	Total 總計	
Kg CO₂e 千克二氧化碳當量	ام المحمد 42,782	
Kg CO₂e 千克二氧化碳當量	2,370	
Kg CO₂e 千克二氧化碳當量	98	
Kg CO₂e 千克二氧化碳當量	45,250	
Employee 僱員	11	
Kg CO₂e/employee	4,114	

千克二氧化碳當量/僱員

範疇1: 指汽車、船舶的汽油及柴油消耗。

指從電力供應商購買的電能。 節疇2:

指在垃圾填埋場處理的紙質廢棄物及所使用的水。 範疇3:

Unit	Total	
單位	總計	
Kg 千克	Note 1 附註1	
Kg CO₂e/employee	N/A 不適用	
千克二氧化碳當量/僱員		
Kg 千克	Note 2 附註2	
Kg CO₂e/employee	N/A 不適用	
千克 - 氧化碳當量/僱員		

附註1: 本集團在其營運中不產生化學廢棄物、臨床廢棄

物及有害化學品。

附註2: 辦公室產生的無害廢棄物極少且主要為對環境並 無重大影響的一般辦公耗材。因此,未列出相關

數據。

環境、社會及管治報告

### Compliance with relevant laws and regulations

The Group is not aware of any material non-compliance with the Waste Disposal Ordinance and other applicable laws and regulations that have a significant impact relating to air and greenhouse gas emissions, discharging into water and land, generation of hazardous and non-hazardous waste of the Group in the Year.

No fines or non-monetary sanctions for non-compliance with relevant laws and regulations had been reported in the Year.

#### **Use of Resources**

The Group grasps every opportunity to encourage its employees in supporting green initiatives in daily operations to incorporate environmental sustainability into its business operation. Due to the nature of office's operations and business, the major resources consumed by the Group are electricity, water and paper.

Employees are required to switch off the lights, electrical appliances and air conditioning when not in use. Air conditioners are set for indoor temperature of 24 degrees Celsius, if possible, to reduce electricity usage. The Group's key water usage is arising from toilet flushing, water tap and drinking water. It operates in leased office premises of which both of the water supply and discharge are solely controlled by the respective building management which is considered that provision of water withdrawal and discharge data or sub-meter for individual occupant not feasible. To avoid unnecessary water consumption from daily operation, the Group promotes staff behaviour by encouraging employees to always turn taps off tightly so they do not drip and giving priority to effective water-saving products.

The Group will continue to look for opportunities to reduce further emissions and wastes on an ongoing basis in order to minimise the Group's impacts of activities on the environment and natural resources.

### 遵守有關法律法規

本年度,本集團概不知悉任何就本集團廢氣及溫室 氣體排放、污水排放及土地排污以及有害及無害廢棄 物之產生方面未遵守《廢物處置條例》及其他適用法 律法規而產生重大影響的重大違規情況。

本年度概無呈報有關未遵守有關法律法規的罰款 或非貨幣性處罰。

#### 資源使用

本集團於其業務營運過程中注重環境可持續性,積 極鼓勵員工支持環保舉措。鑒於本集團於辦公室營運 及開展業務,本集團主要使用水電及紙張資源。

本集團要求僱員關閉閒置電燈、電器及空調。空調 盡可能調至室內溫度24攝氏度,以節約電力。本集團 耗水量主要來自沖廁、水龍頭及飲用水。本集團於租 賃辦公物業內營運,其供排水由各樓宇管理處完全控 制,無法為個別佔用人提供取水及排水數據或分表。 為於日常營運中避免不必要的用水,本集團鼓勵僱員 總是關緊水龍頭以防滴水,優先使用有效節水產品, 促進員工養成節水習慣。

本集團將繼續尋求機會以持續進一步減少排放及 廢物, 盡量減少本集團活動對環境及自然資源的影響。

### 環境、社會及管治報告

### **Consumptions from Operations**

<b>Environmental Performance</b>		Unit	Total
環境績效		單位	總計
Electricity consumption	用電	KWh 千瓦時	3,000
		KWh/employee	
Electricity intensity	電耗	千瓦時/僱員	273
Water consumption	用水	M³立方米	1.6
Water intensity	用水強度	M³/employee 立方米/僱員	0.15
Packaging material consumption	包裝材料消耗	Kg 千克	Note 1 附註1
		Kg per unit produced	
Packaging material intensity	包裝材料強度	千克(每生產單位)	N/A 不適用

Note 1: No packaging material is consumed by the Group.

#### The Environment and Natural Resources

The principal business activities of the Group do not have significant impact on the environment and natural resources. Despite this, it is committed to sustainability by seeking to reduce the environmental impact of its operations, with a particular focus on reduction of greenhouse gas emissions and preservation of resources.

The Group encourages all employees to participate in different kinds of recycling activities and minimising the use of natural resources. In the Year, there is no significant impact on the environment and natural resources from the operations.

Employees are well-informed of the green measures adopted by the Group through regular meetings and sending them emails and relevant materials to advocate their awareness and behavioral change.

As mentioned in the above sections, the Group has implemented various measures to protect water resources and reduce waste. The Group will continue to encourage green office and resources conservation in order to contribute to the sustainable development of mankind.

# 附計1:本集團並無使用包裝材料。

環境及自然資源

營運耗用

本集團的主要業務活動對環境及自然資源並無產 生重大影響。儘管如此,本集團仍著重環境可持續性, 致力減少其營運對環境產生的影響,重點減少溫室氣 體排放及保護資源。

本集團鼓勵全體僱員參與各種資源回收活動, 盡量 減少使用自然資源。本年度,本集團營運並無對環境 及自然資源產生重大影響。

本集團以定期會議及向僱員發送電郵及相關材料 的方式向僱員深度傳達本集團採納的環保措施,提高 僱員環保意識,促進僱員養成環保行為。

誠如以上章節所述,本集團已實施多項措施保護水 資源及減少浪費。本集團將繼續鼓勵綠色辦公及資源 節約,為人類的可持續發展略盡綿薄之力。

環境、社會及管治報告

#### SOCIAL

### **Employment and employee benefits**

Employees are regarded as the greatest and valuable assets and core competitive advantage of the Group. It aims to provide employees with respectful and fair working environment through maintaining a sound system of human resources management covering the various aspects such as recruitment and remuneration.

The recruitment and promotion of the Group are fair and open for all employees, and are not affected by age, sex, physical or mental health status, marital status, family status, race, skin colour, nationality, religion, political affiliation and sexual orientation and other factors. In order to provide a good and fair working environment and safeguard the well-being of the employees, it seriously considers all those valuable opinions from the employees for enhancing workplace productivity and harmony.

The Group offers competitive remuneration, promotional opportunity, compensation and benefit packages to attract and retain talents. Remuneration packages are reviewed periodically based on the Group's operating results, individual performance and market information. The Group aims to reward and motivate the contribution and performance of employees and assist them in their career development and promotion within the Group.

### 計會

### 僱傭及僱員福利

本集團視僱員為最重要之寶貴資產,為本集團之核 心競爭優勢。其致力透過維持涵蓋招聘及薪酬等方面 的完善人力資源管理制度,為僱員建立尊重及公平的 工作環境。

在本集團,招聘及晉升機會對所有僱員都公平及開 放,不受年齡、性別、身體狀況或精神健康狀況、婚姻 狀況、家庭狀況、種族、膚色、國籍、宗教、政治背景及 性取向和其他因素影響。為向僱員提供良好公平的工 作環境及維護員工福祉,其會慎重考慮員工就提升工 作場所生產力及促進職場和諧提出的所有寶貴意見。

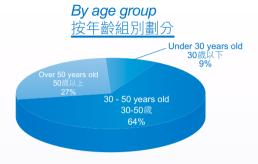
本集團提供具競爭力的薪酬、晉升機會、補償及福 利待遇,以吸引及挽留人才。本集團根據本集團的經 營業績、個人表現及市場資訊定期檢討薪酬待遇。本 集團旨在獎勵及激勵僱員的貢獻和表現,協助僱員在 本集團內發展事業及晉升。

### 環境、社會及管治報告

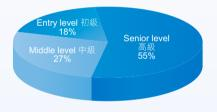
As at 30 September 2018, the Group had a total of 11 employees including directors of the Company. All of the employees are located in Hong Kong. The distribution of workforce classified by difference catalogues are as follows:

於二零一八年九月三十日,本集團共有11名員工 (包括本公司董事)。所有僱員均位於香港。按不同類 別分類的勞動力分佈如下:









### By academic qualifications 按學歷水平劃分



### Compliance with relevant laws and regulations

The Group is not aware of any material non-compliance with the Employment Ordinance, Employee' Compensation Ordinance and other applicable laws and regulations that have a significant impact relating to employment, labour relations, employees' remuneration, employees' compensation insurance, mandatory provident fund and welfare of employees on the Group in the Year.

No non-compliance with law that resulted in significant fines or sanctions had been reported in the Year.

### 遵守相關法律及法規

於本年度,本集團並不知悉與本集團在僱員的僱用、 勞動關係、僱員薪酬、雇員補償保險、強制性公積金及 僱員福利等方面有關並構成重大影響的任何嚴重違反 《僱傭條例》、《僱員補償條例》及其他適用法律及法 規的情況。

於本年度並無有關因違反法例而被處以重大罰款 或制裁的報告。

### 環境、社會及管治報告

### **Health and Safety**

As employees are the most important asset and resource of the Group, the primary goal is to provide a safe and healthy working environment for the employees under reasonable and practicable conditions. The Group is committed to achieving this goal by implementing the following key measures:

- · Providing and maintaining in all workplaces under the Group's control a working environment which is safe and poses no threat to health
- Carrying out inspection for any unsafe condition and fix it immediately
- Smoking is prohibited in all enclosed areas within the offices, without exception

### Compliance with relevant laws and regulations

Although the operation of the Group is predominantly office-based, it adheres to Occupational Safety and Health Ordinance (Chapter 509 of the laws of Hong Kong) and other applicable laws and regulations to provide a safe and healthy workplace in order to protect its employees from occupational hazards.

No case of work-related injury or death was recorded by the Group during the Year. In addition, no non-compliance with law that resulted in significant fines or sanctions had been reported in the Year.

### **Development and Training**

All directors, including the independent non-executive directors, should keep abreast of their responsibilities as directors and the Company's business and activities. The Group provides briefings and training to develop and refresh the directors' knowledge and skills and update all directors on the latest development regarding the Listing Rules and other applicable statutory and regulatory regime and the business environment to facilitate them to discharge their responsibilities.

### 健康與安全

由於僱員為本集團最重要的資產及資源,因此我們 的首要目標乃在合理可行情況下向僱員提供安全及健 康的工作環境。本集團致力透過實施下列主要措施達 致此目標:

- 提供及維持本集團控制之所有工作場地之安全 工作環境及對健康不構成威脅
- 對任何不安全狀況進行檢查並立即予以修正
- 在辦公室內所有密閉空間一律禁止吸煙

### 遵守相關法律及法規

儘管本集團的業務主要在辦公室內進行,惟其遵循 《職業安全及健康條例》(香港法例第509章)及其他 適用的法律及法規,以提供安全及健康之工作場地, 保障僱員免受職業性危害。

於本年度,本集團並無錄得任何因工受傷或死亡個 案。此外,於本年度並無有關因違反法例而被處以重 大罰款或制裁的報告。

#### 發展及培訓

全體董事(包括獨立非執行董事)須時刻了解彼等 作為董事之職責以及本公司之業務及活動。本集團提 供簡介及培訓以提高及更新董事之知識及技能,並向 全體董事提供有關上市規則及其他適用法定及監管制 度以及營商環境之最新發展情況,以促進彼等履行各 白之職責。

環境、社會及管治報告

The Group also encourages its directors and employees to attend relevant training courses and seminars that may require keeping abreast with the latest changes in laws, regulations and the business environment. The Group conducts performance evaluation annually, and based on the assessment result to provide the staff with appropriate training, and offer job development and promotion opportunities for outstanding employees.

本集團亦鼓勵董事及僱員出席相關培訓課程及研 討會,以緊貼法律、法規及營商環境之最新變動。本集 團每年進行績效評估,並按評估結果為員工提供合適 的培訓,及為表現優秀的員工提供工作發展及晉升機 會。

#### **Labour Standards**

The Group's employment policies in regard to prohibiting child and forced labour are implemented to respond to the local employment laws and regulations. Prior to confirmation of employment, the Group's human resources department will require job applicants to provide a valid identity documents to verify that the applicants are lawfully employable, and ensure full compliance of relevant laws and regulations that prohibit child and forced labour.

The Group has no tolerance for the use of forced labour or child labour in its business operations. The Group enters into employment contract with each of its employees in accordance with the relevant laws and regulations.

### Compliance with relevant laws and regulations

The Group is not aware of any material non-compliance with the Employment Ordinance, Employment of Children Regulations and other applicable laws and regulations relating to preventing child or forced labour on the Group in the Year.

No non-compliance with law that resulted in significant fines or sanctions had been reported in the Year.

#### 勞工準則

本集團推行禁止 童工及強迫勞工相關的僱傭政策, 以響應當地的僱傭法律法規。在確認聘請前,本集團 人力資源部會要求求職者提供有效身份證明文件,以 核實求職者可合法僱用,並確保本集團全面遵守禁止 章工和強迫勞工的相關法律及法規。

本集團絕不允許在旗下業務營運中使用強迫勞工 或童工。本集團根據相關法律及法規與各僱員訂立僱 傭合約。

### 遵守相關法律及法規

於本年度,本集團概不知悉與本集團在防止僱用章 工或強制勞工方面有關的任何嚴重違反《僱傭條例》、 《僱用兒童規例》以及其他適用法律及法規的情況。

於本年度,本集團概無因違反法律而被判處重大罰 款或處罰。

環境、社會及管治報告

### **Supply Chain Management**

The Group's suppliers mainly comprise of those providing general office supplies, such as water, paper and stationery. It generally selects suppliers based on their scale of business and reputation. Its suppliers should comply with all relevant local and national laws and regulations in relation to unethical behaviour, bribery, corruption and other prohibited business practices. The Group expects the suppliers to implement good employment measures by dealing with their employees fairly and reasonably, respecting employees' rights and providing employees with an environment free of discrimination, child labour and forced labour. The suppliers also need to adhere to transparent business processes and high standards of conduct which they have to avoid conflicts of interest and prohibit corruption and bribery.

During the Year, the Group did not aware that any key suppliers had any significant actual and potential negative impact on business ethics, environmental protection, human rights and labour practices, nor any of them had any non-compliance incident in respect of human rights issues.

### **Product Responsibility**

The Group is committed to protecting privacy and confidentiality of personal data of its business partners and other identifiable individuals. Employees are instructed to handle confidential information with due care and to collect and use information in a responsible and non-discriminatory manner by restricting the use of the information for the purposes consistent with those identified in the contracts.

### Compliance with relevant laws and regulations

The Group is not aware of any material non-compliance with the Personal Data (Privacy) Ordinance and other applicable laws and regulations that have a significant impact relating to privacy matters in regard to products and services provided by the Group in the Year.

No significant fines had been reported in the Year.

#### 供應鏈管理

本集團的供應商主要由一般辦公室用品供應商組 成,如水、紙張及文具供應商等。一般而言,本集團按 供應商之業務規模及聲譽揀選供應商。本集團的供應 商須遵守一切與不道德行為、賄賂、貪污及其他被禁 止的商業行為有關的當地及國家法律和法規。本集團 期望供應商實施良好的僱傭措施,公平合理地對待其 僱員,尊重僱員權利並為僱員提供一個不存在歧視、 童工及強迫勞工的環境。供應商亦需要堅持依循透明 的業務流程及高規格的操守標準以避免利益衝突、禁 **止貪污及賄賂。** 

於本年度,本集團概不知悉任何主要供應商對商業 道德、環保、人權及勞工實務造成任何重大實際及潛 在不利影響,亦不知悉任何彼等有任何有關人權事宜 的不合規事件。

### 產品責任

本集團致力於保障其業務夥伴及其他可資識別個 人的私穩以及個人資料保密。僱員按指引謹慎處理機 密資料,而本集團透過限制資料僅可用於符合合約所 識別之該等用途,指引僱員以負責及無偏頗之方式收 集及使用資料。

### 遵守相關法律及法規

於本年度,本集團概不知悉與本集團所提供產品及 服務的私隱事宜有關並構成重大影響的任何嚴重違反 《個人資料(私隱)條例》以及其他適用法律及法規的 情況。

於本年度,本集團概無任何重大罰款。

## **ENVIRONMENTAL. SOCIAL AND GOVERNANCE REPORT**

環境、社會及管治報告

#### **Anti-corruption**

To maintain a fair, ethical and efficient business and working environment, the Group strictly adheres to the laws and regulations relating to anti-corruption and bribery irrespective of the area or country where the Group is conducting business such as the Law of the PRC on Anti-money Laundering and Hong Kong's Prevention of Bribery Ordinance. The Group adopts zero-tolerance approach to bribery, extortion, fraud and money-laundering. All Directors, management personnel and staff members must comply with all related laws and regulations on preventing bribery, extortion, fraud and money-laundering in their operation regions in their daily works. All employees not only have responsibility to understand and comply with above policies on preventing bribery, extortion, fraud and money-laundering, but also have obligation to report violation to the person responsible for Board. Any person, who contravenes the regulations, will be subject to disciplinary sanction. There were no significant risks relating to corruption have been identified.

#### Compliance with relevant laws and regulations

The Group is not aware of any material non-compliance with the Prevention of Bribery Ordinance and other applicable laws and regulations that have a significant impact on the issuer relating to bribery, extortion, fraud and money laundering in the Year.

There was no legal case concerning corruption brought against the Group or its employees in the Year.

#### **Community Involvement**

The Group is committed to being a responsible member of the community and aims to make a positive impact on the local community. The Group believes that maintaining harmonic relationship with the community is beneficial to the business development of the Group.

During the Year, the Group made donations of approximately HK\$3 million to Yan Oi Tong which is a registered charitable organisation providing full-service charity in Hong Kong to support its comprehensive caring services to those in need in the community.

In addition, the Group encourages employees to participate in various voluntary events, creating a strong social network and providing assistance and supports for the people in need.

#### 反貪污

為維持公平、道德及高效的經營及工作環境,不論 本集團在何地區或國家經營業務,均嚴格遵守有關反 貪污及賄賂的法律及法規,例如《中華人民共和國反 洗錢法》及香港《防止賄賂條例》。本集團對賄賂、勒 索、欺詐及洗黑錢採取零容忍政策。全體董事、管理層 人員及員工於其日常工作中必須遵守經營所在地區有 關防止賄賂、勒索、欺詐及洗黑錢的全部相關法律及 法規。全體僱員不僅有責任知悉及遵守上述有關防止 賄賂、勒索、欺詐及洗黑錢的政策,亦有責任向董事會 負責人員舉報任何違法情況。任何觸犯法規的人士將 受到紀律制裁。本集團概無識別重大貪污相關風險。

#### 遵守相關法律及法規

於本年度,本集團概不知悉在賄賂、勒索、欺詐及 洗黑錢方面對發行人構成重大影響的任何嚴重違反《防 止賄賂條例》以及其他適用法律及法規的情況。

於本年度,並無針對本集團或其僱員提起的涉及貪 污的法律訴訟。

#### 社區參與

本集團致力成為克盡己責的社區一員,希望造福所 在社區。本集團相信與社區保持和諧關係有助其業務 發展。

於本年度,本集團向仁愛堂(一家註冊慈善機構, 於香港提供全方位慈善服務,藉此支持其為社區有需 要人士提供全面關愛服務)捐款約3,000,000港元。

此外,本集團鼓勵僱員參與各類志願活動,建立強 大的社交網絡及支援有需要人士。

## 董事會報告

The directors of the Company ("Directors") are pleased to present the annual report and the audited financial statements of the Group for the year ended 30 September 2018 (the "Year").

#### **PRINCIPAL ACTIVITIES**

The principal activity of the Company is investment holding. The activities of the subsidiaries are set out in note 33 to the consolidated financial statements.

#### **RESULTS AND APPROPRIATIONS**

The results of the Group for the Year and the state of affairs of the Company and the Group at that date are set out in the consolidated financial statements on pages 53 to 56 and page 127. The Directors do not recommend the payment of a final dividend for the Period.

#### SHARE CAPITAL AND RESERVES

Details of movements in share capital of the Company during the Year are set out in note 25 to the consolidated financial statements.

Details of movements in the reserves of the Group during the Year are set out in the consolidated statement of changes in equity.

#### **DISTRIBUTABLE RESERVES**

Distributable reserves of the Company as at 30 September 2018, calculated in accordance with the laws of the Cayman Islands, amounted to HK\$629,753,695 (30 September 2017: HK\$873,097,059).

#### **PRE-EMPTIVE RIGHTS**

There is no provision for pre-emptive rights under the Company's articles of association and there was no restriction against such rights under the laws of the Cayman Islands.

#### **PLANT AND EQUIPMENT**

Details of movements in plant and equipment of the Group during the Year are set out in note 17 to the consolidated financial statements.

#### **BUSINESS REVIEW**

Fair review of the Company's business and likely future development

Please refer to "Executive Directors' Statement" on pages 4 to 5.

本公司董事會(「董事會」)欣然提呈本集團截至二 零一八年九月三十日止年度(「本年度」)之年度報告 及經審核財務報表。

#### 主要業務

本公司之主要業務為投資控股。附屬公司之業務載 於綜合財務報表附註33。

#### 業績及分派

於本年度,本集團之業績以及本公司及本集團於該 日之業務狀況載於第53至第56頁及第127頁之綜合財 務報表內。董事會不建議派發本期間之末期股息。

#### 股本及儲備

本公司於本年度之股本變動詳情載於綜合財務報 表附註25。

本集團於本年度之儲備變動詳情載於綜合權益變 動表內。

#### 可供分派儲備

根據開曼群島法例計算,於二零一八年九月三十 日,本公司之可供分派儲備為629,753,695港元(二零 一七年九月三十日:873,097,059港元)。

#### 優先購股權

本公司之公司章程細則並無載列有關優先購股權 之規定,而開曼群島法例亦無就有關權利作出規限。

#### 廠房及設備

本集團於本年度之廠房及設備變動詳情載於綜合 財務報表附註17。

#### 業務回顧

對本公司業務之公正回顧及可能未來發展

請參閱第4至5頁「執行董事報告書」。

## 董事會報告

#### Principal risks and uncertainties

Please refer to note 6 to the consolidated financial statements.

#### **Environmental Protection**

Please refer to the Environmental, Social and Governance Report in this Annual Report.

#### Compliance with laws and regulations

In order to comply with the Prevention of Bribery Ordinance, the Group emphasises the importance of adhering to anticorruption practices for all employees. The Group regards honesty, integrity and fair play as its core values that must be upheld by all employees of the Group at all times. As such, the Board has instructed the Group's employees are not allowed to solicit or accept any advantage for themselves or others, from any person, company or organisations having business dealings with the Group.

#### Company's key relationships with its employees

The Group has provided employees with opportunities to advance their career. The Group's policy is to encourage employees to take part in professional examinations, seminars and training courses related to their roles and duties through course fee subsidies and leave grants. Competitive remuneration is also offered to employees and their performance is reviewed on an annual basis reflecting each employee's contributions to the Group.

#### **FINANCIAL SUMMARY**

A summary of the results and of the assets and liabilities of the Group for the last five financial years, as extracted from the audited financial statements and reclassified as appropriate to conform with the Period's presentation, is set out on page 132.

## **PURCHASE, SALE OR REDEMPTION OF SECURITIES**

Neither the Company, nor any of its subsidiaries purchased, redeemed or sold any of the Company's listed securities during the Year.

#### 主要風險及不確定因素

請參閱綜合財務報表附註6。

#### 環境保護

請參閱本年報環境、社會及管治報告。

#### 遵守法律及規則

為遵守《防止賄賂條例》,本集團高度重視全體僱 員謹守反貪污常規。本集團視誠實、正直及公平公正 為其核心價值,本集團所有僱員必須一直維護。因此, 董事會作出指示,本集團僱員不得為自己或為他人向 任何與本集團有業務來往之人士、公司或機構要求或 接受任何形式之利益。

#### 本公司與僱員之主要關係

本集團為僱員提供職業發展機會。本集團之政策為 透過課程費用津貼及假期發放,鼓勵僱員參與與其職 位及職責相關的專業考試、講座及訓練課程。本集團 亦給予僱員具競爭力的薪酬,並每年根據僱員個別對 本集團的貢獻評估表現。

#### 財務概要

本集團過去五個財政年度之業績及資產與負債之 概要(節錄自經審核財務報表並經重新分類以符合本 期間之呈列方式)載於第132頁。

#### 購買、出售或贖回證券

本公司及其仟何附屬公司於本年度概無購買、贖回 或出售本公司任何上市證券。

## 董事會報告

#### **SHARE OPTIONS**

The existing share option scheme of the Company was approved and adopted by shareholders' resolution at the annual general meeting held on 10 December 2013 (the "Option Scheme"), unless otherwise cancelled or amended subject to resolution passed at general meeting of the Company the Option Scheme will remain in force for ten years from 10 December 2013. As at 30 September 2018, the remaining life of the Option Scheme was approximately 5 years and 3 months.

The purpose of the Option Scheme is to attract and retain the best available personnel, to provide additional incentive to employees (full-time and part-time), directors, consultants, advisors, distributors, contractors, suppliers, agents, customers, business partners or service providers of the Group and to promote the success of the business of the Group.

Eligible participants (the "Participants") of the Option Scheme include any employee (full-time or part-time), director, consultant or advisor of any member of the Group, or any substantial shareholder of any member of the Group, or any distributor, contractor, supplier, agent, customer, business partner or service provider of any member of the Group, or any company wholly owned by one or more persons belonging to any of the above classes.

The basis of eligibility of any participant to the grant of any option shall be determined by the Board (or as the case may be, the independent non-executive Directors) from time to time on the basis of the participant's contribution or potential contribution to the development and growth of the Group.

#### 購股權

本公司之現有購股權計劃已於二零一三年十二月 十日舉行之股東週年大會上經股東決議案批准及採納 (「購股權計劃」),除非另行於本公司股東大會上通過 決議案計銷或修訂,否則購股權計劃將自二零一三年 十二月十日起計十年內一百有效。截至二零一八年九 月三十日,購股權計劃的剩餘年期約為五年三個月。

購股權計劃旨在吸納及挽留最稱職人員、向本集團 僱員(全職及兼職)、董事、諮詢人、顧問、分銷商、承 包商、供應商、代理、客戶、商業夥伴或服務供應商提 供額外獎勵以及推動本集團業務創出佳績。

購股權計劃之合資格參與者(「參與者」)包括本集 團任何成員公司之任何僱員(全職或兼職)、董事、諮 詢人或顧問、或本集團任何成員公司的主要股東、或 本集團任何成員公司的任何分銷商、承包商、供應商、 代理、客戶、商業夥伴或服務供應商,或由屬於上述任 何類別之一名人士或多名人士全資擁有的任何公司。

董事會(或獨立非執行董事,視乎情况而定)可不 時根據任何參與者對本集團業務的發展及增長所作出 或可能作出的貢獻而釐定參與者獲授購股權的資格。

## 董事會報告

Without prior separate approval from the Company's shareholders, (i) the total number of shares which may be issued upon exercise of all options to be granted under the Option Scheme and any other share option scheme of the Company must not exceed 10% of the shares of the Company as at the date of the shareholders' approval of the option limit; and (ii) the maximum number of shares issued and to be issued upon exercise of the options granted to each Participant under the Option Scheme (including both exercised and outstanding options) in any 12-month period shall not (when aggregated with any shares of the Company subject to options granted during such period under any other share option scheme(s) of the Company) exceed 1% of the shares of the Company in issue for any time being.

Any grant of options to any directors, chief executive or substantive shareholders (as such terms as defined in the Listing Rules) of the Company, or any of their respective associates under the Option Scheme or any other share option scheme of the Company or any of its subsidiaries shall be subject to the prior approval of the independent non-executive directors or shareholders of the Company as the case may be. Without prior separate approval from the Company's shareholders, the maximum number of shares issued and to be issued in respect of which options granted and may be granted to a substantial shareholder or an independent non-executive director of the Company in the 12-month period up to and including the date of such grant shall not (i) exceed 0.1% of the shares of the Company in issue on the date of such grant; and (ii) have an aggregate value, based on the closing price of the shares of the Company as stated in the daily quotations sheets issued by the Stock Exchange on the date of grant, in excess of HK\$5 million.

在未另行獲本公司股東事先批准之情況下,(i)因行 使根據購股權計劃及本公司之任何其他購股權計劃將 予授出之全部購股權而可能發行之股份總數不得超過 於股東批准購股權限額當日之本公司股份之10%;及(ji) 於任何十二個月期間因行使各參與者根據購股權計劃 獲授之購股權(包括已行使及未行使購股權)而已發行 及將予發行之最高股份數目(在與根據本公司之任何 其他購股權計劃於該期間授出之購股權所涉及之本公 司任何股份合計後)於任何時候均不得超過本公司已 發行股份之1%。

根據購股權計劃或本公司或其任何附屬公司之任 何其他購股權計劃向本公司之任何董事、主要行政人 員或主要股東(該等詞彙之定義見上市規則)或彼等各 自之任何聯繫人授出購股權須獲本公司之獨立非執行 董事或股東(視情況而定)事先批准。在未另行獲本公 司股東事先批准之情況下,截至及包括該授出日期止 十二個月期間因本公司主要股東或獨立非執行董事獲 授及可能獲授之購股權獲行使而已發行及將予發行之 最高股份數目: (i) 不得超逾本公司於該授出日期之已 發行股份之0.1%;及(ii)按本公司股份於該授出日期 在聯交所每日報價表所列之收市價所計算得出之價值 總額不得超逾5,000,000港元。

## 董事會報告

Under the Option Scheme, the options granted may be accepted by the participants concerned for a period of twentyone days from the date of such offer. An option shall be regarded as having been accepted when the Company receives from the Participant the duplicate of the offer letter duly signed by the Participant together with a remittance in favour of the Company of HK\$1 as consideration for the grant of option. Options may be exercised in accordance with the terms of the Option Scheme at any time not exceeding a period of ten years from the date on which the share option is granted. The subscription price for the shares on the exercise of an option under the Option Scheme shall be determined by the Board in its absolute discretion but in any event shall not less than the highest of: (i) the closing price of the Company's share as stated in the daily quotation sheets issued by the Stock Exchange on the date of grant which must be a business day; (ii) the average closing price of the Company's share as stated in the daily quotation sheets issued by the Stock Exchange for the five business days immediately preceding the date of grant; and (iii) the nominal value of the Company's share.

The following table sets out the movements in the Company's share options during the year:

根據購股權計劃,相關參與者可自要約日期起計 二十一日期間內接納授出之購股權。於本公司自參與 者接獲經參與者正式簽署之接納激請函件副本連同就 授出購股權向本公司支付之代價1港元時,購股權會被 視作已被接納。購股權可自其授出日期起十年內隨時 根據購股權計劃之條款行使。因根據購股權計劃行使 購股權而發行之股份之認購價由董事會全權釐定,惟 無論如何不得低於下列之最高者: (i) 本公司股份於授 出日期(其須為營業日)在聯交所每日報價表所列之收 市價;(ii)本公司股份於緊接授出日期前五個營業日於 聯交所每日報價表上所列之平均收市價;及(iii)本公司 股份之面值。

下表呈列本公司於本年度內之購股權變動:

Category 類別	Date of grant 授出日期	Exercisable period 行使期	Exercise price 行使價 HK\$	Outstanding at 1.10.2017 於二零一七年 十月一日 尚未行使	Granted during the year 本年度內授出	Exercised during the year 本年度內行使	Cancelled during the year 本年度內註銷	Outstanding at 30.9.2018 於二零一八年 九月三十日 尚未行使
Advisors 顧問	2.2.2018 二零一八年 二月二日	2.2.2018 - 1.2.2020 二零一八年二月二日至 二零二零年二月一日	0.058	-	275,000,000	-	(275,000,000)	-

There was no outstanding Option under the Option Scheme at the date of this Annual Report. The total number of shares available for issue based on the Options eligible to be granted under the Option Scheme was 275,488,249 shares, which represents approximately 10% of the total issued share capital of the Company as at the date of this Annual Report.

於本年報日期,購股權計劃項下並無尚未行使之購 股權。根據購股權計劃項下合資格將予授出之購股權 可供發行之股份總數為275,488,249股,相當於本公司 於本年報日期已發行股本總數約10%。

## 董事會報告

#### **DIRECTORS**

The Directors who held office during the Year and up to the date of this report were as follows:

#### **Executive Directors**

Mr. Kong Fanpeng Mr. Chan Cheong Yee

#### **Independent Non-executive Directors**

Mr. Lee Ming Gin Ms. Lai Fun Yin Mr. Cheung Wai Kin

At the forthcoming annual general meeting, Mr. Chan Cheong Yee and Mr. Lee Ming Gin shall retire in accordance with Article 85(1). Both of them being eligible, will offer themselves for reelection thereat.

#### **DIRECTORS' SERVICE CONTRACTS**

As at 30 September 2018, none of the Directors have entered into any service agreement with any member of the Group which is not determinable within one year without payment of compensation, other than statutory compensation.

## **DIRECTORS' INTERESTS IN TRANSACTIONS,** ARRANGEMENT OR CONTRACTS

Neither transaction, arrangement nor contract of significance in relation to the Group's business to which the Company or any of its subsidiaries was a party and in which a director of the Company had a material interest, whether directly or indirectly, existed at the end of the Year or at any time during the Year.

#### **DIRECTORS' INTERESTS IN COMPETING BUSINESS**

As at the date of this report, none of the Directors and their respective associates had any interest in a business which causes or may cause a significant competition with the business of the Group and any other conflict of interests which any such person has or may have with the Group.

#### **INDEMNITY OF DIRECTORS**

The Company has arranged for Directors' Liability Insurance Policy for indemnifying their liabilities arising from corporate activities. The coverage and the amount insured under such policy are reviewed annually by the Company.

#### 董事

本年度及截至本報告日期之在任董事如下:

#### 執行董事

孔凡鵬先生 陳昌義先生

#### 獨立非執行董事

李明正先生 黎歡彥女十 張偉健先生

於應屆股東週年大會上,陳昌義先生及李明正先生 須根據細則第85(1)條退任。彼等均合資格並願意於大 會上膺選連仟。

#### 董事之服務合約

於二零一八年九月三十日,董事概無與本集團任何 成員公司訂立任何不可於一年內無須賠償(法定賠償 除外)而予以終止之服務協議。

#### 董事於交易、安排或合約之權益

截至本年底或於本年度任何時間,本公司或其任何 附屬公司概無訂立任何與本集團業務有關而本公司董 事於其中直接或間接擁有重大權益之重大交易、安排 及合約。

#### 董事於競爭業務之權益

於本報告日期,概無董事及彼等各自之聯繫人於對 本集團業務構成或可能構成重大競爭之業務中擁有任 何權益,任何該等人士亦無與本集團有或可能有任何 其他利益衝突。

#### 董事彌償

本公司已為各董事會成員購買董事責任保險,以保 障其因企業行為而引起之法律責任,本公司均會為該 保險的保額及保障範圍進行年度檢討。

## 董事會報告

#### **REMUNERATION POLICY**

The primary goal of our policy for remuneration packages is to ensure that the Directors are fairly rewarded and that they receive appropriate incentives to maintain high standards of performance.

Details of the Director's emoluments and the five highest paid individuals of the Group for the year ended 30 September 2018 are set out in note 16 to the consolidated financial statements.

## **DIRECTORS AND CHIEF EXECUTIVES' INTERESTS IN SECURITIES**

As at 30 September 2018, none of the Directors or the chief executive of the Company had or were deemed to have any Discloseable Interests or Short Position in the shares, underlying shares and debentures of the Company or any of its associated corporations (within the meaning of Part XV of the SFO) which were notified to the Company and the Stock Exchange pursuant to Divisions 7 and 8 of Part XV of the Securities and Futures Ordinance ("SFO") (including interests or short positions which they are taken or deemed to have under such provisions of the SFO), or which were required, pursuant to Section 352 of the SFO, to be entered in the register referred to therein, or which were required to be notified to the Company and the Stock Exchange pursuant to the Model Code for Securities Transactions by Directors of Listed Companies contained in the Listing Rules (collectively "Discloseable Interests or Short Positions").

#### SUBSTANTIAL SHAREHOLDERS

As at 30 September 2018, there was no person who had any interest or short position in the shares or underlying shares of the Company which would fall to be disclosed to the Company under the provisions of Divisions 2 and 3 of Part XV of the SFO, or which were recorded in the register required to be kept by the Company under Section 336 of the SFO, or as otherwise notified to the Company and the Stock Exchange.

## **DIRECTORS' RIGHT TO ACQUIRE SHARES OR DEBENTURES**

At no time during the Year were rights to acquire benefits by means of the acquisition of shares in or debentures of the Company granted to any Director, the chief executive or their respective spouse or children under 18 years of age, or were any such rights exercised by them; nor was the Company or any of its subsidiaries a party to any arrangement to enable the Directors to acquire such rights in any other body corporate.

#### 薪酬政策

本公司薪酬待遇政策之主要目的旨在確保董事獲 得公平報酬及適當激勵,以保持高水準表現。

截至二零一八年九月三十日止年度之董事薪酬及 本集團五位最高薪酬人十之詳情載於綜合財務報表附 **計16。** 

#### 董事及主要行政人員於證券之權益

於二零一八年九月三十日, 並無本公司任何董事或 主要行政人員在本公司或其任何相聯法團(定義見證 券及期貨條例第XV部)的股份、相關股份及債券中擁 有或被視為擁有根據證券及期貨條例(「證券及期貨條 例」) 第 XV 部 第 7 及 第 8 分 部 須 知 會 本 公 司 及 聯 交 所 的 任何須予披露權益或淡倉(包括根據證券及期貨條例 有關規定彼等被當作或視為擁有的權益或淡倉),或 根據證券及期貨條例第352條須登記在該條所述的登 記冊內的須予披露權益或淡倉,或根據上市規則所載 上市公司董事進行證券交易的標準守則須知會本公司 及聯交所的須予披露權益或淡倉(統稱「須予披露權 益或淡倉1)。

#### 主要股東

於二零一八年九月三十日,概無人士於本公司股份 或相關股份中擁有根據證券及期貨條例第XV部第2及 第3分部的條文須向本公司披露的任何權益或淡倉,或 已載入本公司根據證券及期貨條例第336條須存置之 登記冊內之任何權益或淡倉,或須另行通知本公司及 聯交所之任何權益或淡倉。

#### 董事購買股份或債權證之權利

於本年度內任何時間,概無向任何董事、行政總裁 或彼等各自之配偶或18歲以下之子女授出可購買本公 司股份或債券以獲取利益之權利,彼等亦無行使任何 有關權利,而本公司或其任何附屬公司亦無作出任何 安排,致使董事於任何其他法人團體獲得有關權利。

## 董事會報告

## **DISCLOSURE OF DIRECTORS' INFORMATION UNDER THE RULE 13.51B(1) OF THE LISTING RULES**

Mr. Chan Cheong Yee was appointed as an executive director of National Investment Fund Limited, a company listed on the Stock Exchange (stock code: 1227), with effect from 27 November 2018, and has resigned as an executive director of each of Alpha Returns Group PLC., an investment company listed on AIM of London Stock Exchange, with effect from 30 April 2018, and Bingo Group Holdings Limited, a company listed on GEM of the Stock Exchange (stock code: 8220) with effect from 24 September 2018.

#### **MANAGEMENT CONTRACTS**

No contracts concerning the management and administration of the whole or any substantial part of the business of the Group were entered into or existed during the Year.

#### **MATERIAL CONTRACTS**

On 17 October 2014, the Company entered into an investment management agreement in relation to appointment Insight Capital Management (HK) Limited ("Insight HK") as its investment manager for an initial term of two years commencing from 21 October 2014 up to 20 October 2016, and extended to 16 October 2018. The Company pays to Insight HK an investment management fee payable monthly at HK\$50,000. During the year, the Company and Insight HK mutually agreed to terminate the investment management agreement with effect from 1 January 2018.

On 29 December 2017, the Company entered into an investment management agreement to appoint China Everbright Securities (HK) Limited ("CES") as its new investment manager for an initial terms of three years commencing from 1 January 2018. The Company has to pay CES monthly investment management fee of HK\$50,000.

Save as disclosed above, no other material contract (not being contract entered into in the ordinary course of business) was entered into by any member of the Group during the Year.

#### **LITIGATION**

The details of a pending litigation are set out in note 30 to the consolidated financial statements.

#### 根據上市規則第13.51B(1)條披露董事資料

陳昌義先生自二零一八年十一月二十七日起獲委 任為於聯交所上市之公司國盛投資基金有限公司(股 份代號:1227)之執行董事,並分別自二零一八年四月 三十日及二零一八年九月二十四日起辭任於倫敦證券 交易所另類投資市場上市之投資公司Alpha Returns Group PLC. 之執行董事及於聯交所 GEM 上市之公司 比高集團控股有限公司(股份代號:8220)之執行董事。

#### 管理合約

本年度內並無就有關本集團整體業務或其任何主 要部分之管理及行政訂立或訂有任何合約。

#### 重大合約

於二零一四年十月十七日,本公司訂立一份投資 管理協議,以委聘Insight Capital Management (HK) Limited (「Insight HK」) 為其投資管理人, 初步任期由 二零一四年十月二十一日起至二零一六年十月二十日 止為期兩年並延期至二零一八年十月十六日。本公司 向Insight HK支付投資管理費每月50,000港元。於本 年度,本公司與Insight HK共同協定終止投資管理協 議,自二零一八年一月一日起生效。

於二零一七年十二月二十九日,本公司訂立投資管 理協議,以委任中國光大證券(香港)有限公司(「光大 證券」)為其新投資管理人,初步任期自二零一八年一 月一日起計為期三年。本公司向光大證券支付每月投 資管理費50,000港元。

除上文所披露者外,本集團任何成員公司於本年度 並無訂立其他重大合約(並非於日常業務過程中訂立 之合約)。

#### 訴訟

有關待決訴訟之詳情載於綜合財務報表附註30。

## 董事會報告

## **RELATED PARTY TRANSACTIONS AND CONNECTED TRANSACTIONS**

Save as disclosed in note 27 to the consolidated financial statements, the Group had no material transactions with its related parties during the Year.

The Directors conducted review of the related party transactions of the Group during the Year and were not aware any transaction requiring disclosure of connected transactions in accordance with the requirements of the Listing Rules.

#### **PRE-EMPTIVE RIGHTS**

There is no provision for pre-emptive rights under the Company's articles of association and there was no restriction against such rights under the laws of the Cayman Islands.

#### SUFFICIENCY OF PUBLIC FLOAT

Based on the information that is publicly available to the Company and within the knowledge of the Directors, the Directors confirmed that at least 25% of the Company's total issued share capital was held by the public as at the date of this report.

#### **AUDITOR**

The consolidated financial statements of the Group for the Period have been audited by CHENG & CHENG LIMITED. CHENG & CHENG LIMITED retires and, being eligible, offers itself for reappointment. A resolution for reappointment of CHENG & CHENG LIMITED as auditor of the Company is to be proposed at the forthcoming AGM.

On behalf of the Board

#### **Chan Cheong Yee**

**Executive Director** 

Hong Kong, 21 December 2018

#### 關連人士交易及關連交易

除綜合財務報表附註27所披露者外,本集團於本年 度概無與其關連人士進行任何重大交易。

董事已對本集團於本年度之關連人士交易進行審 閲,且並不知悉任何根據上市規則規定須作關連交易 披露的交易。

#### 優先購股權

本公司之公司章程細則並無載列有關優先購股權 之規定,而開曼群島法例亦無就有關權利作出規限。

#### 足夠公眾持股量

根據本公司所得之公開資料及就其董事所知,董事 確認,於本報告之日,本公司全部已發行股本中最少 25%由公眾人士持有。

#### 核數師

鄭鄭會計師事務所有限公司已審核本集團於本期 間之綜合財務報表。鄭鄭會計師事務所有限公司將告 退任,且符合資格並有意膺選連任。本公司將於應屆 股東週年大會上提呈一項決議案,續聘鄭鄭會計師事 務所有限公司為本公司之核數師。

代表董事會

執行董事

陳昌義

香港,二零一八年十二月二十一日

獨立核數師報告



CERTIFIED PUBLIC ACCOUNTANTS

10/F, Allied Kajima Building, 138 Gloucester Road, Wanchai, Hong Kong 香港灣仔告士打道138號 聯合鹿島大廈10樓

#### TO THE SHAREHOLDERS OF CAPITAL VC LIMITED

(Incorporated in the Cayman Islands with limited liability and carrying on business in Hong Kong as CNI VC Limited)

#### **Opinion**

We have audited the consolidated financial statements of CAPITAL VC LIMITED (the "Company") and its subsidiaries (the "Group") set out on pages 53 to 131, which comprise the consolidated statement of financial position as at 30 September 2018, and the consolidated statement of profit or loss, the consolidated statement of profit or loss and other comprehensive income, the consolidated statement of changes in equity and the consolidated statement of cash flows for the year then ended. and notes to the consolidated financial statements, including a summary of significant accounting policies.

In our opinion, the consolidated financial statements give a true and fair view of the consolidated financial position of the Group as at 30 September 2018, and of its consolidated financial performance and its consolidated cash flows for the year then ended in accordance with Hong Kong Financial Reporting Standards ("HKFRSs") issued by the Hong Kong Institute of Certified Public Accountants ("HKICPA") and have been properly prepared in compliance with the disclosure requirements of the Hong Kong Companies Ordinance.

#### 致首都創投有限公司股東

(於開曼群島註冊成立之有限公司並以CNI VC Limited 名稱在香港經營業務)

#### 意見

本核數師行(以下簡稱「我們」)已完成審核載於第 53頁至第131頁之首都創投有限公司(「貴公司」)及其 附屬公司(「貴集團」)的綜合財務報表,其中包括於二 零一八年九月三十日的綜合財務狀況表、截至該日止 年度的綜合損益表、綜合損益及其他全面收益表、綜 合權益變動表及綜合現金流量表,以及綜合財務報表 附註(包括主要會計政策概要)。

我們認為綜合財務報表已根據香港會計師公會(「香 港會計師公會|)頒佈的香港財務報告準則(「香港財 務報告準則」)真實而公平地反映了 貴集團於二零 一八年九月三十日的綜合財務狀況及其截至該日止年 度的綜合財務表現及綜合現金流量,並已按照香港《公 司條例》之披露要求而妥善編製。

獨立核數師報告

#### **Basis for Opinion**

We conducted our audit in accordance with Hong Kong Standards on Auditing ("HKSAs") issued by the HKICPA. Our responsibilities under those standards are further described in the Auditor's Responsibilities for the Audit of the Consolidated Financial Statements section of our report. We are independent of the Group in accordance with the HKICPA's Code of Ethics for Professional Accountants (the "Code"), and we have fulfilled our other ethical responsibilities in accordance with the Code. We believe that the audit evidence we have obtained is sufficient and appropriate to provide a basis for our opinion.

#### **Key Audit Matters**

Key audit matters are those matters that, in our professional judgement, were of most significance in our audit of the consolidated financial statements of the current period. These matters were addressed in the context of our audit of the consolidated financial statements as a whole, and in forming our opinion thereon, and we do not provide a separate opinion on these matters.

#### 意見的基礎

我們已根據香港會計師公會頒佈的香港審計準則 (「香港審計準則」)進行審核。我們在該等準則下承擔 的責任已在我們的報告「核數師就審核綜合財務報表 須承擔之責任」一節中作進一步闡述。根據香港會計 師公會頒佈的《專業會計師道德守則》(「守則」),我 們獨立於 貴集團,並已根據守則履行其他道德責任。 我們相信,我們所獲得的審核憑證能充足及適當地為 我們的審核意見提供基礎。

#### 關鍵審核事項

關鍵審核事項是根據我們的專業判斷,認為對本期 綜合財務報表的審核最為重要的事項。這些事項是在 我們審核整體綜合財務報表及就此出具意見時進行處 理的。我們不會對這些事項提供單獨的意見。

### **Key Audit Matter** 關鍵審核事項

How the matter was addressed in our audit 我們的審核如何處理有關事項

Valuation of unlisted available-for-sale investments and unlisted financial assets at fair value through profit or loss 非上市可供出售投資及按公允值計入損益處理之非上市財務資產之估值

Refer to notes 18 and 20 in the consolidated financial statements 請參閱綜合財務報表附註18及20

The Group had unlisted available-for-sale investments and unlisted financial assets at fair value through profit or loss of HK\$57,733,160 and HK\$120,300,000 respectively, which were measured at fair value as at 30 September 2018. The fair values were assessed by the management with reference to valuations performed by an independent valuer (the "Valuer") engaged by the Group and other information of the investment.

於二零一八年九月三十日, 貴集團有非上市可供出售 投資及按公允值計入損益處理之非上市財務資產分別為 57.733.160港元及120.300.000港元,均按公允值計量。有關 公允值乃由管理層經參考 貴集團委聘之獨立估值師(「估值 師」)進行之估值以及該投資之其他資料評估。

Our procedures in relation to management's valuation of unlisted available-for-sale investments and unlisted financial assets at fair value through profit or loss included:

我們有關管理層對非上市可供出售投資及按公允值計入損益處 理之非上市財務資產進行估值之程序包括:

- Assessing the competence, capabilities, independence and objectivity of the Valuer;
- 評估估值師之才能、能力、獨立性及客觀性;
- Assessing the valuation methodology used and the appropriateness of the key bases and assumptions used, and discussing these bases and assumptions with the management and the Valuer;
- 評估採用之估值方法以及採用之主要基準及假設是否適當, 並與管理層及估值師討論該等基準及假設:

獨立核數師報告

**Key Audit Matters (Continued)** 

關鍵審核事項(續)

**Key Audit Matter (Continued)** 關鍵審核事項(續)

How the matter was addressed in our audit (Continued) 我們的審核如何處理有關事項(續)

Valuation of unlisted available-for-sale investments and unlisted financial assets at fair value through profit or loss (Continued)

非上市可供出售投資及按公允值計入損益處理之非上市財務資產之估值(續)

Refer to notes 18 and 20 in the consolidated financial statements (Continued) 請參閱綜合財務報表附註18及20(續)

The valuations of the unlisted available-for-sale investments and unlisted financial assets at fair value through profit or loss involved significant judgement and estimates, including the determination of valuation methodology and the selection of different inputs to the valuation models.

非上市可供出售投資及按公允值計入損益處理之非上市財務 資產之估值涉及重大判斷及估計,包括釐定估值方法及挑選 不同輸入數據至估值模式。

We identified the valuation of unlisted available-for-sale investments and unlisted financial assets at fair value through profit or loss as a key audit matter as it required management to exercise significant judgement and estimation, and was assessed by us to be a significant risk of material misstatement.

我們已識別非上市可供出售投資及按公允值計入損益處理之 非上市財務資產之估值為關鍵審核事項,原因為其須管理層 運用重大判斷及估計,且經我們評估認定其存在重大錯誤陳 述之重大風險。

- Challenging the reasonableness of the key assumptions based on our knowledge;
- 根據我們的了解,質疑主要假設之合理性;
- Obtaining supportive evidence for the significant judgements and estimates of the valuations and the key inputs used in the valuations;
- 就估值之重大判斷及估計及估值所採用之主要輸入數據 取得支持憑證;
- Checking the mathematical accuracy of the valuation; and
- 檢查估值之計算準確性;及
- Assessing the reasonableness of the other information of the investment.
- 評估該投資之其他資料之合理性。

獨立核數師報告

## Information Other than the Consolidated Financial Statements and Auditor's Report Thereon

The directors are responsible for the other information. The other information comprises the information included in the annual report but does not include the consolidated financial statements and our auditor's report thereon.

Our opinion on the consolidated financial statements does not cover the other information and we do not express any form of assurance conclusion thereon.

In connection with our audit of the consolidated financial statements, our responsibility is to read the other information and, in doing so, consider whether the other information is materially inconsistent with the consolidated financial statements or our knowledge obtained in the audit or otherwise appears to be materially misstated. If, based on the work we have performed, we conclude that there is a material misstatement of this other information, we are required to report that fact. We have nothing to report in this regard.

### **Responsibilities of Directors and the Audit Committee** for the Consolidated Financial Statements

The directors are responsible for the preparation of the consolidated financial statements that give a true and fair view in accordance with HKFRSs issued by the HKICPA and the disclosure requirements of the Hong Kong Companies Ordinance, and for such internal control as the directors determine is necessary to enable the preparation of consolidated financial statements that are free from material misstatement, whether due to fraud or error.

In preparing the consolidated financial statements, the directors are responsible for assessing the Group's ability to continue as a going concern, disclosing, as applicable, matters related to going concern and using the going concern basis of accounting unless the directors either intend to liquidate the Group or to cease operations, or have no realistic alternative but to do so.

The directors are assisted by the Audit Committee in discharging their responsibilities for overseeing the Group's financial reporting process.

#### 綜合財務報表及核數師報告以外之資料

董事須對其他資料負責。其他資料包括載於年報內 之資料,但不包括綜合財務報表及我們的核數師報告。

我們對綜合財務報表之意見並不涵蓋其他資料,我 們亦不對該等其他資料發表任何形式之鑒證結論。

結合我們對綜合財務報表之審核,我們的責任是閱 讀其他資料,並在此過程中,考慮其他資料是否與綜 合財務報表或我們在審核過程中所了解的情況存在重 大抵觸或者似乎存在重大錯誤陳述的情況。基於我們 已執行之工作,倘我們認為其他資料存在重大錯誤陳 述,我們需要報告該事實。就此而言,我們並無任何報 告。

### 董事及審核委員會就綜合財務報表須承擔之責 任

董事負責遵照香港會計師公會所頒佈之香港財務 報告準則及香港《公司條例》之披露要求,編製真實 及公平的綜合財務報表,並實施董事認為必要之內部 控制,以確保編製綜合財務報表並無存在重大錯誤陳 述(不論是否因欺詐或錯誤引起)。

於編製綜合財務報表時,董事須負責評估 貴集團 持續經營的能力,並在適用情況下披露與持續經營有 關的事項,以及使用持續經營為會計基礎,除非董事 有意將 貴集團清盤或停止經營,或別無其他實際的替 代方案。

審核委員會協助董事履行監督 貴集團的財務報告 過程的責任。

獨立核數師報告

### Auditor's Responsibilities for the Audit of the **Consolidated Financial Statements**

Our objectives are to obtain reasonable assurance about whether the consolidated financial statements as a whole are free from material misstatement, whether due to fraud or error, and to issue an auditor's report that includes our opinion. This report is made solely to you, as a body, and for no other purpose. We do not assume responsibility towards or accept liability to any other person for the contents of this report. Reasonable assurance is a high level of assurance, but is not a guarantee that an audit conducted in accordance with HKSAs will always detect a material misstatement when it exists. Misstatements can arise from fraud or error and are considered material if, individually or in the aggregate, they could reasonably be expected to influence the economic decisions of users taken on the basis of these consolidated financial statements.

As part of an audit in accordance with HKSAs, we exercise professional judgement and maintain professional skepticism throughout the audit. We also:

- Identify and assess the risks of material misstatement of the consolidated financial statements, whether due to fraud or error, design and perform audit procedures responsive to those risks, and obtain audit evidence that is sufficient and appropriate to provide a basis for our opinion. The risk of not detecting a material misstatement resulting from fraud is higher than for one resulting from error, as fraud may involve collusion, forgery, intentional omissions, misrepresentations, or the override of internal control.
- Obtain an understanding of internal control relevant to the audit in order to design audit procedures that are appropriate in the circumstances, but not for the purpose of expressing an opinion on the effectiveness of the Group's internal control.
- Evaluate the appropriateness of accounting policies used and the reasonableness of accounting estimates and related disclosures made by the directors.

#### 核數師就審核綜合財務報表須承擔之責任

我們的目標為就綜合財務報表整體是否不存在由 於欺詐或錯誤而導致之重大錯誤陳述取得合理保證, 並發出載有我們的意見之核數師報告。本報告僅向 閣 下(作為整體)作出而不作任何其他目的,我們不就本 報告的內容向任何其他人士負責或承擔責任。合理保 證屬高水平之核證,但不能擔保根據香港審計準則進 行之審核工作總能發現存在之重大錯誤陳述。錯誤陳 述可由欺詐或錯誤引起,倘個別或整體於合理預期情 况下可影響使用者根據該等綜合財務報表作出之經濟 決定時,則被視為重大錯誤陳述。

根據香港審計準則進行審核時,我們運用專業判斷, 並於整個審核過程中抱持專業懷疑態度。我們亦:

- 識別及評估綜合財務報表由於欺詐或錯誤而導 致之重大錯誤陳述風險,因應該等風險設計及 執行審核程序,獲得充足及適當審核憑證為我 們的意見提供基礎。由於欺詐涉及合謀串通、 偽造、故意遺漏、誤導性陳述或凌駕內部控制, 因此未能發現由此造成之重大錯誤陳述風險較 未能發現由於錯誤而導致之重大錯誤陳述風險 更高。
- 了解與審核有關之內部控制,以設計恰當之審 核程序,但並非旨在對 貴集團內部控制之有效 程度發表意見。
- 評估所用會計政策是否恰當,以及董事所作會 計估計及相關披露是否合理。

獨立核數師報告

## Auditor's Responsibilities for the Audit of the **Consolidated Financial Statements (Continued)**

- Conclude on the appropriateness of the directors' use of the going concern basis of accounting and, based on the audit evidence obtained, whether a material uncertainty exists related to events or conditions that may cast significant doubt on the Group's ability to continue as a going concern. If we conclude that a material uncertainty exists, we are required to draw attention in our auditor's report to the related disclosures in the consolidated financial statements or, if such disclosures are inadequate, to modify our opinion. Our conclusions are based on the audit evidence obtained up to the date of our auditor's report. However, future events or conditions may cause the Group to cease to continue as a going concern.
- Evaluate the overall presentation, structure and content of the consolidated financial statements, including the disclosures, and whether the consolidated financial statements represent the underlying transactions and events in a manner that achieves fair presentation.
- Obtain sufficient appropriate audit evidence regarding the financial information of the entities or business activities within the Group to express an opinion on the consolidated financial statements. We are responsible for the direction, supervision and performance of the group audit. We remain solely responsible for our audit opinion.

We communicate with the Audit Committee regarding, among other matters, the planned scope and timing of the audit and significant audit findings, including any significant deficiencies in internal control that we identify during our audit.

We also provide the Audit Committee with a statement that we have complied with relevant ethical requirements regarding independence, and to communicate with them all relationships and other matters that may reasonably be thought to bear on our independence, and where applicable, related safeguards.

#### 核數師就審核綜合財務報表須承擔之責任(續)

- 總結董事採用以持續經營為基礎之會計法是否 適當,並根據已獲取之審核憑證,總結是否有 對 貴集團持續經營之能力可能構成重大疑問 之事件或情况等重大不確定因素。倘我們總結 認為存在重大不確定因素,我們須於我們的核 數師報告中提請注意綜合財務報表內之相關披 露,或倘該等披露不足,則發表非無保留意見。 我們的結論以截至我們的核數師報告日期所獲 得之審核憑證為基礎。然而,未來事件或情況 可能導致 貴集團不再具有持續經營之能力。
- 評估綜合財務報表(包括資料披露)之整體列 報、架構及內容,以及綜合財務報表是否公平 呈列相關交易及事項。
- 就 貴集團內各實體或業務活動之財務資料獲 得充足適當之審核憑證,以就綜合財務報表發 表意見。我們須負責指導、監督及執行集團之 審核工作。我們須為我們的審核意見承擔全部 責任。

我們就(其中包括)審核工作之計劃範圍及時間安 排及重大審核發現,包括我們於審核期間識別出內部 控制之任何重大缺陷與審核委員會溝通。

我們亦向審核委員會提交聲明, 説明我們已遵守有 關獨立性之相關道德要求,並就所有被合理認為可能 影響我們的獨立性之關係及其他事宜及相關防範措施 (如適用)與審核委員會溝通。

獨立核數師報告

## Auditor's Responsibilities for the Audit of the **Consolidated Financial Statements (Continued)**

From the matters communicated with the Audit Committee, we determine those matters that were of most significance in the audit of the consolidated financial statements of the current period and are therefore the key audit matters. We describe these matters in our auditor's report unless law or regulation precludes public disclosure about the matter or when, in extremely rare circumstances, we determine that a matter should not be communicated in our report because the adverse consequences of doing so would reasonably be expected to outweigh the public interest benefits of such communication.

#### 核數師就審核綜合財務報表須承擔之責任(續)

從與審核委員會溝通之事項中,我們釐定對審核本 期綜合財務報表而言最為重要之事項,因而構成關鍵 審核事項。除非法律或法規不容許公開披露此事項, 或於極罕見之情況下,我們認為披露該等事項可合理 預期之不良後果將超越公眾知悉此事項之利益而不應 於報告中披露,否則我們會於核數師報告中描述此事 項。

#### **CHENG & CHENG LIMITED**

Certified Public Accountants **Chan Shek Chi** 

Practising Certificate Number: P05540

Hong Kong, 21 December 2018

鄭鄭會計師事務所有限公司

執業會計師

陳碩智

執業證書號碼: P05540

香港,二零一八年十二月二十一日

# CONSOLIDATED STATEMENT OF PROFIT OR LOSS

# 綜合損益表

For the year ended 30 September 2018 截至二零一八年九月三十日止年度

		Notes 附註	<b>2018</b> 二零一八年 <b>HK\$</b> 港元	2017 二零一七年 HK\$ 港元
Continuing operations	持續經營業務			
Turnover	營業額	7	(179,754,212)	(516,171,722)
Other income, net	其他收入淨額	9	8,146,306	5,000,000
Administrative expenses	行政費用		(29,403,919)	(28,383,914)
Impairment losses on	可供出售投資減值虧損			
available-for-sale investments			(41,795,121)	(41,864,660)
Share-based payments	以股份為基準之付款 ————————————————————————————————————			(3,881,200)
Operating loss	營運虧損		(242,806,946)	(585,301,496)
Finance cost	融資成本	10	(1,615,048)	(8,585,269)
Loss before tax	除税前虧損	11	(244,421,994)	(593,886,765)
Income tax expense	所得税開支	12	-	(9,843,716)
Loss for the year from continuing operations	持續經營業務之本年度虧損		(244,421,994)	(603,730,481)
Discontinued operation	終止經營業務			
Profit for the year from	終止經營業務之本年度盈利			
discontinued operation		13	-	15,712,949
Loss for the year attributable to equity holders of the Company	本公司股權持有人應佔本年度虧損		(244,421,994)	(588,017,532)
Dividend	股息	14	_	_
(Loss)/earnings per share	每股(虧損)/盈利			
<ul> <li>basic and diluted</li> </ul>	一基本及攤薄			
<ul> <li>Continuing and discontinued</li> </ul>	一持續經營及終止經營業務			
operations		15	(0.0887)	(0.3137)
- Continuing operations	一持續經營業務	15	(0.0887)	(0.3221)
<ul><li>Discontinued operation</li></ul>	一終止經營業務	<i>15</i>	_	0.0084

# CONSOLIDATED STATEMENT OF PROFIT OR LOSS AND OTHER COMPREHENSIVE INCOME 綜合損益及其他全面收益表

For the year ended 30 September 2018 截至二零一八年九月三十日止年度

		Notes 附註	<b>2018</b> 二零一八年 <b>HK\$</b> 港元	2017 二零一七年 HK\$ 港元
Loss for the year attributable to equity holders of the Company	本公司股權持有人應佔本年度虧損		(244,421,994)	(588,017,532)
Other comprehensive loss for the year, net of tax	除税後之本年度其他全面虧損			
Item that may be reclassified subsequently to profit or loss:	於其後可能重新分類至損益之項目:			
Net movement in investment revaluation reserve	投資重估儲備變動淨額	18(a)	(270,059)	(75,021)
Total comprehensive loss for the year attributable to equity holders of	本公司股權持有人應佔本年度 全面虧損總額			
the Company			(244,692,053)	(588,092,553)
Total comprehensive (loss)/income for the year attributable to:	以下人士應佔本年度全面 (虧損)/盈利總額:			
Equity holders of the Company	本公司股權持有人			
<ul> <li>from continuing operations</li> </ul>	一來自持續經營業務		(244,692,053)	(603,805,502)
<ul> <li>from discontinued operation</li> </ul>	一來自終止經營業務		-	15,712,949
			(244,692,053)	(588,092,553)

# CONSOLIDATED STATEMENT OF FINANCIAL POSITION

# 綜合財務狀況表

At 30 September 2018 於二零一八年九月三十日

		Notes 附註	<b>2018</b> 二零一八年 <b>HK\$</b> 港元	2017 二零一七年 HK\$ 港元
Non-current assets	非流動資產			
Plant and equipment	廠房及設備	17	8,964,466	18,822,966
Available-for-sale investments	可供出售投資	18	57,733,160	143,634,340
			66,697,626	162,457,306
Current assets	流動資產			
Prepayments, deposits and	預付款項、按金及其他應收款項			
other receivables		19	162,330,258	163,790,117
Financial assets at fair value	按公允值計入損益處理之財務資產			
through profit or loss		20	465,607,032	627,113,409
Tax recoverable	可收回税項		_	8,508,838
Cash and cash equivalents	現金及現金等價物	21	56,862,337	52,151,520
			684,799,627	851,563,884
Current liabilities	流動負債			
Other payables and accruals	其他應付款項及應計費用	23	15,943,215	23,775,099
Net current assets	流動資產淨值		668,856,412	827,788,785
Total assets less current liabilities	總資產減流動負債		735,554,038	990,246,091
Non-current liabilities	非流動負債			
Interest-bearing borrowings	計息借貸	24	-	10,000,000
Net assets	資產淨值		735,554,038	980,246,091

# CONSOLIDATED STATEMENT OF FINANCIAL POSITION

## 綜合財務狀況表

At 30 September 2018 於二零一八年九月三十日

		Notes 附註	2018 二零一八年 HK\$ 港元	2017 二零一七年 HK\$ 港元
Capital and reserves	資本及儲備			
Share capital	股本	25	68,872,062	68,872,062
Reserves	儲備		666,681,976	911,374,029
Total equity attributable to	本公司股權持有人應佔權益總額			
equity holders of the Company			735,554,038	980,246,091
Net asset value per share	每股資產淨值	26	0.2670	0.3558

The consolidated financial statements on pages 53 to 131 were approved and authorised for issue by the Board of Directors on 21 December 2018 and are signed on its behalf by:

載於第53頁至第131頁之綜合財務報表已於二零一八 年十二月二十一日獲董事會批准及授權刊發並由以下 董事代表簽署:

**Chan Cheong Yee** 陳昌義 Director 董事

**Kong Fanpeng** 孔凡鵬 Director 董事

# CONSOLIDATED STATEMENT OF CHANGES IN EQUITY

# 綜合權益變動表

For the year ended 30 September 2018 截至二零一八年九月三十日止年度

#### Attributable to equity holders of the Company 本公司股權持有人應佔權益

				T 4	可放惟付行人應旧惟	ш.		
		Share capital 股本	Share premium 股份溢價	Capital reduction reserve 股本削減 儲備	Investment revaluation reserve 投資 重估儲備	Share options reserve 購股權 儲備	Retained profits/ (accumulated losses) 保留盈利/ (累計虧損)	Total equity 權益總額
		HK\$ 港元	HK\$ 港元	<b>HK\$</b> 港元	HK\$ 港元	HK\$ 港元	HK\$ 港元	HK\$ 港元
At 1 October 2016	於二零一六年十月一日	15,653,016	925,217,428	22,826,010	345,080	_	157,250,438	1,121,291,972
Loss for the year	本年度虧損	-	-	-	-	-	(588,017,532)	(588,017,532)
Other comprehensives loss for the year	本年度其他全面虧損	-	-	-	(75,021)	-	-	(75,021)
Total comprehensive loss for the year	本年度全面虧損總額	-	-	-	(75,021)	-	(588,017,532)	(588,092,553)
Grant of share options (Note 25(b))	授出購股權 <i>(附註<b>25(b)</b>)</i>	-	-	-	-	3,881,200	-	3,881,200
Issue of ordinary shares by exercise of share option (Note 25(b))	以行使購股權方式發行普通股 (附註25(b))	1,565,000	35,369,000	-	-	(3,881,200)	3,881,200	36,934,000
Issue of ordinary shares by rights issue (Note 25(c))	以供股方式發行普通股 <i>(附註25(c))</i>	51,654,046	361,578,327	-	-	-	-	413,232,373
Share issue expenses (Note 25(c))	股份發行費用( <i>附註25(c)</i> )	-	(7,000,901)	-	-	-	-	(7,000,901)
At 30 September 2017	於二零一七年九月三十日	68,872,062	1,315,163,854	22,826,010	270,059		(426,885,894)	980,246,091
At 1 October 2017	於二零一七年十月一日	68,872,062	1,315,163,854	22,826,010	270,059	-	(426,885,894)	980,246,091
Loss for the year	本年度虧損	-	-	-	-	-	(244,421,994)	(244,421,994)
Other comprehensives loss for the year	本年度其他全面虧損	-	-	-	(270,059)	-	-	(270,059)
Total comprehensive loss for the year	本年度全面虧損總額	-	-	-	(270,059)	-	(244,421,994)	(244,692,053)
At 30 September 2018	於二零一八年九月三十日	68,872,062	1,315,163,854	22,826,010	_	_	(671,307,888)	735,554,038

# CONSOLIDATED STATEMENT OF CASH FLOWS

# 綜合現金流量表

For the year ended 30 September 2018 截至二零一八年九月三十日止年度

DPERATING ACTIVITIES  Loss before tax Adjustments for: Depreciation of plant and equipment Dividend income from investments in listed securities Gain on disposal of a vailable-for-sale investment Gain on disposal of a subsidiary Impairment losses on available-for-sale investments Interest income Bond interest expenses Interest paid on margin payable Net realised loss on financial assets at fair value through profit or loss Written-off of other receivables and other payables, net Share-based payments Share of results of an associate  Decrease in financial assets at fair value through profit or loss, net Increase in prepayments, deposits and other receivables Decrease in other payables and accruals  We **E*** **E	(244,421,9 9,858,5 (82,2 (8,164,0 41,795,1 (15,005,0 1,000,0 615,0 153,675,3 41,166,1	(91) (900) (1 (100) (1 (21 4 (151) (1	77,951,816 10,907,587 (159,889 (5,000,000 15,337,796 41,864,660 10,489,986 — 8,585,269
Adjustments for: Depreciation of plant and equipment Dividend income from investments in listed securities Gain on disposal of available-for-sale investment Gain on disposal of a subsidiary Impairment losses on available-for-sale investments Interest income Bond interest expenses Interest paid on margin payable Net realised loss on financial assets at fair value through profit or loss Written-off of other receivables and other payables, net Share-based payments Share of results of an associate  Adjustments   經作出以下調整:  原及股機折舊 來自投資之收益  出售可供出售投資之收益  引息收入	9,858,5 (82,2 (8,164,0 41,795,1 (15,005,0 1,000,0 615,0	(91) (900) (1 (100) (1 (21 4 (151) (1	(159,889 (159,000,000 (5,000,000 15,337,796 41,864,660 10,489,986 – 8,585,269
Depreciation of plant and equipment Dividend income from investments in listed securities Gain on disposal of available-for-sale investment Gain on disposal of a subsidiary Impairment losses on available-for-sale investments Interest income Bond interest expenses Interest paid on margin payable Net realised loss on financial assets at fair value through profit or loss  Net unrealised loss on financial assets at fair value through profit or loss  Written-off of other receivables and other payables, net Share-based payments Share of results of an associate  Derating cash flows before movements in working capital  Increase in financial assets at fair value through profit or loss, net Increase in prepayments, deposits and other receivables Decrease in other payables and accruals  method in the payable in the payable investments in working capital  method investments  method in the payable investments in well at the payable investment in well at the payable investments in well at the payable in the payable investments in well at the payable in the payabl	(82,2 (8,164,0 41,795,1 (15,005,0 1,000,0 615,0	291)  (00) (1  21 4  (51) (1  000  048	(159,889) (5,000,000) 15,337,796] 41,864,660 10,489,986 — 8,585,269
Dividend income from investments in listed securities Gain on disposal of available-for-sale investment Gain on disposal of a subsidiary Impairment losses on available-for-sale investments Interest income Bond interest expenses Interest paid on margin payable Net realised loss on financial assets at fair value through profit or loss Written-off of other receivables and other payables, net Share-based payments Share of results of an associate  Decrease in other payables and other receivables Decrease in other payables and accruals  Re L Y Y L H E T M M M L H T M M M L H T M M L H T M M L H T M M L H T M M L H T M M L H T M M L H T M M L H T M M L H T M M L H T M M L H T M M L H T M M L H T M M L H T M M L H T M M L H T M M L H T M M L H T M M L H T M M M L H T M M L H T M M L H T M M L H T M M L H T M M L H T M M L H T M M L H T M M L H T M M L H T M M L H T M M L H T M M L H T M M L H T M M L H T M M L H T M M L H T M M L H T M M L H T M M M L H T M M	(82,2 (8,164,0 41,795,1 (15,005,0 1,000,0 615,0	291)  (00) (1  21 4  (51) (1  000  048	(159,889 (5,000,000 15,337,796 41,864,660 10,489,986 — 8,585,269
Re 收入  Gain on disposal of available-for-sale investment  Gain on disposal of a subsidiary Impairment losses on available-for-sale investments Interest income Bond interest expenses Interest paid on margin payable Net realised loss on financial assets at fair value through profit or loss  Written-off of other receivables and other payables, net Share-based payments Share of results of an associate  Re 収入 出售可供出售投資之收益 可供出售投資之收益 可供出售投資之減值虧損  利息收入 債券利息支出	(8,164,0 41,795,1 (15,005,0 1,000,0 615,0	200) (1 - (1 21 4 (551) (1 000 048	(5,000,000 15,337,796 41,864,660 10,489,986 — 8,585,269
Gain on disposal of available-for-sale investment Gain on disposal of a subsidiary Impairment losses on available-for-sale investments Interest income Bond interest expenses Interest paid on margin payable Net realised loss on financial assets at fair value through profit or loss  Net unrealised loss on financial assets at fair value through profit or loss  Written-off of other receivables and other payables, net Share-based payments Share of results of an associate  出售可供出售投資之收益 出售一間附屬公司之收益 可供出售投資之減值虧損 利息收入 債券利息支出 已付孖展款項之利息 投公允值計入損益處理之 財務資產之已變現虧損 淨額 按公允值計入損益處理之 財務資產之未變現虧損 淨額 以股份為基準之付款 應估一間聯營公司業績  WW/分為基準之付款 應估一間聯營公司業績  VDPOFTATE	(8,164,0 41,795,1 (15,005,0 1,000,0 615,0	200) (1 - (1 21 4 (551) (1 000 048	(5,000,000 15,337,796 41,864,660 10,489,986 — 8,585,269
investment Gain on disposal of a subsidiary Impairment losses on available-for-sale investments Interest income Bond interest expenses Interest paid on margin payable Net realised loss on financial assets at fair value through profit or loss  Net unrealised loss on financial assets at fair value through profit or loss  Written-off of other receivables and other payables, net Share-based payments Share of results of an associate  Operating cash flows before movements in working capital  Increase in financial assets at fair value through profit or loss, net Increase in prepayments, deposits and other receivables Decrease in other payables and accruals  investments  Ale 收入 债券利息支出 已付孖展款項之利息 按公允值計入損益處理之 財務資產之未變現虧損 淨額  数銷其他應收款項及其他應收 素項增加  接公允值計入損益處理之 財務資產增加淨額 預付款項、按金及其他應收 款項增加 其他應付款項及應計費用 減少	41,795,1 (15,005,0 1,000,0 615,0	- (1 21 4 51) (1 000 048	15,337,796 41,864,660 10,489,986 — 8,585,269
Impairment losses on available-for-sale investments Interest income Bond interest expenses Interest paid on margin payable Net realised loss on financial assets at fair value through profit or loss  Net unrealised loss on financial assets at fair value through profit or loss  Written-off of other receivables and other payables, net Share-based payments Share of results of an associate  Operating cash flows before movements in working capital  Increase in financial assets at fair value through profit or loss, net Increase in prepayments, deposits and other receivables Decrease in other payables and accruals  可供出售投資之減值虧損 利息收入 債券利息支出 已付孖展款項之利息 按公允值計入損益處理之 財務資產之未變現虧損 淨額 以股份為基準之付款 應估一間聯營公司業績  「營運資金變動前的經營現金 流量  按公允值計入損益處理之 財務資產增加淨額 預付款項、按金及其他應收 款項增加 其他應付款項及應計費用 減少	41,795,1 (15,005,0 1,000,0 615,0	- (1 21 4 51) (1 000 048	15,337,796 41,864,660 10,489,986 — 8,585,269
Impairment losses on available-for-sale investments Interest income Bond interest expenses Interest paid on margin payable Net realised loss on financial assets at fair value through profit or loss  Net unrealised loss on financial assets at fair value through profit or loss  Written-off of other receivables and other payables, net Share-based payments Share of results of an associate  Operating cash flows before movements in working capital  Increase in financial assets at fair value through profit or loss, net Increase in prepayments, deposits and other receivables Decrease in other payables and accruals  可供出售投資之減值虧損 利息收入 債券利息支出 已付孖展款項之利息 按公允值計入損益處理之 財務資產之未變現虧損 淨額 以股份為基準之付款 應估一間聯營公司業績  「營運資金變動前的經營現金 流量  按公允值計入損益處理之 財務資產增加淨額 預付款項、按金及其他應收 款項增加 其他應付款項及應計費用 減少	(15,005,0 1,000,0 615,0 153,675,3	21 4 (51) (1 (1000)	41,864,660 10,489,986 – 8,585,269
Interest income Bond interest expenses Interest paid on margin payable Net realised loss on financial assets at fair value through profit or loss  Net unrealised loss on financial assets at fair value through profit or loss  Written-off of other receivables and other payables, net Share-based payments Share of results of an associate  Operating cash flows before movements in working capital  Increase in financial assets at fair value through profit or loss, net Increase in prepayments, deposits and other receivables Decrease in other payables and accruals  Ale 收入值計入損益處理之 財務資產之主變現虧損 淨額  Wilten-off of other receivables and in the wilten wi	(15,005,0 1,000,0 615,0 153,675,3	(1 1000 148	10,489,986 - 8,585,269
Bond interest expenses Interest paid on margin payable Net realised loss on financial assets at fair value through profit or loss  Net unrealised loss on financial assets at fair value through profit or loss  Written-off of other receivables and other payables, net Share-based payments Share of results of an associate  Operating cash flows before movements in working capital  Increase in financial assets at fair value through profit or loss, net Increase in prepayments, deposits and other receivables Decrease in other payables and accruals  (债券利息支出 已付孖展款項之利息 按公允值計入損益處理之 財務資產之未變現虧損 淨額  W銷其他應收款項及其他 應付款項淨額 以股份為基準之付款 應佔一間聯營公司業績  營運資金變動前的經營現金 流量  「大安公允值計入損益處理之 財務資產增加淨額 預付款項,按金及其他應收 款項增加 其他應付款項及應計費用 減少	1,000,0 615,0 153,675,3	000	- 8,585,269
Interest paid on margin payable Net realised loss on financial assets at fair value through profit or loss  Net unrealised loss on financial assets at fair value through profit or loss  Net unrealised loss on financial assets at fair value through profit or loss  Written-off of other receivables and other payables, net Share-based payments Share of results of an associate  Operating cash flows before movements in working capital  Increase in financial assets at fair value through profit or loss, net Increase in prepayments, deposits and other receivables  Decrease in other payables and accruals  Decrease in other payables and accruals	615,0 153,675,3	48	
Net realised loss on financial assets at fair value through profit or loss 財務資產之已變現虧損 淨額 按公允值計入損益處理之 財務資產之未變現虧損 淨額 按公允值計入損益處理之 財務資產之未變現虧損 淨額 按公允值計入損益處理之 財務資產之未變現虧損 淨額 Written-off of other receivables and other payables, net Share-based payments 以股份為基準之付款 應佔一間聯營公司業績 Operating cash flows before movements in working capital 按公允值計入損益處理之 財務資產增加淨額 間付款項、按金及其他應收款項增加 其他應付款項及應計費用 減少	153,675,3		
Ret unrealised loss on financial assets at fair value through profit or loss  Written-off of other receivables and other payables, net Share of results of an associate  Operating cash flows before movements in working capital  Increase in financial assets at fair value through profit or loss, net Increase in prepayments, deposits and other receivables  Decrease in other payables and accruals  財務資産之主變現虧損 浮額 按公允值計入損益處理之 財務資産性加淨額 預付款項、按金及其他應收款項值加 其他應付款項及應計費用 減少		6 <b>3</b> 35	56,303,360
P額  Net unrealised loss on financial assets at fair value through profit or loss  Written-off of other receivables and other payables, net Share-based payments Share of results of an associate  Operating cash flows before movements in working capital  Increase in financial assets at fair value through profit or loss, net Increase in prepayments, deposits and other receivables Decrease in other payables and accruals  Pag		<b>63</b> 35	56,303,360
Net unrealised loss on financial assets at fair value through profit or loss 財務資產之未變現虧損淨額 Written-off of other receivables and other payables, net Share-based payments Share of results of an associate		30	00,303,300
### Written-off of other receivables and other payables, net  Share-based payments Share of results of an associate  Operating cash flows before movements in working capital  Increase in financial assets at fair value through profit or loss, net Increase in prepayments, deposits and other receivables  Decrease in other payables and accruals    Written-off of other receivables	41,166,1		
Written-off of other receivables and other payables, net Share-based payments Share of results of an associate  Operating cash flows before movements in working capital  Increase in financial assets at fair value through profit or loss, net Increase in prepayments, deposits and other receivables  Decrease in other payables and accruals    William   Will	41,100,1	04 16	69,172,424
other payables, net Share-based payments Share of results of an associate  Operating cash flows before movements in working capital  Increase in financial assets at fair value through profit or loss, net Increase in prepayments, deposits and other receivables Opecrease in other payables and accruals  Increase in other payables and accruals  Increase in prepayments, deposits and other receivables  Increase in other payables and accruals		31 10	) <del>9,172,424</del>
Share-based payments Share of results of an associate  Operating cash flows before movements in working capital  Concrease in financial assets at fair value through profit or loss, net ncrease in prepayments, deposits and other receivables  Operating cash flows before movements in 營運資金變動前的經營現金流量  Decrease in financial assets at fair value 按公允值計入損益處理之財務資產增加淨額預付款項、按金及其他應收款項增加  其他應付款項及應計費用減少	18,0	00	
Share of results of an associate 應佔一間聯營公司業績  Operating cash flows before movements in working capital   Comparison	10,0		3,881,200
working capital 流量 Increase in financial assets at fair value 按公允值計入損益處理之 財務資產增加淨額 Increase in prepayments, deposits and other receivables Decrease in other payables and accruals  流量  按公允值計入損益處理之 財務資產增加淨額 預付款項、按金及其他應收 款項增加 其他應付款項及應計費用 減少		-	748,660
Increase in financial assets at fair value through profit or loss, net 財務資產增加淨額 預付款項、按金及其他應收 other receivables Decrease in other payables and accruals  Increase in financial assets at fair value 按公允值計入損益處理之 財務資產增加淨額 預付款項、按金及其他應收 款項增加 其他應付款項及應計費用 減少			
through profit or loss, net Increase in prepayments, deposits and other receivables  Decrease in other payables and accruals  財務資產增加淨額 預付款項、按金及其他應收 款項增加 其他應付款項及應計費用 減少	(19,545,1	<b>13)</b> (1	17,476,327
Increase in prepayments, deposits and	(00.04.4.4	> (05	
other receivables 款項增加 Decrease in other payables and accruals 其他應付款項及應計費用 減少	(28,214,1	77) (29	90,137,227
Decrease in other payables and accruals 其他應付款項及應計費用 減少	(0. === 0	4=1	/0.000.000
	(3,555,6	17) (	(8,960,089
Cash used in operations	(7,731,8	<b>84)</b> (8	35,190,739
	(59,046,7	<b>91)</b> (40	01,764,382
Dividend income from investments 來自投資上市證券之	(3.3)3	, ( -	, - ,
in listed securities 股息收入	82,2	91	159,889
Interest paid on margin payable 已付孖展款項利息	(615,0		(8,585,269
Interest received 已收利息			4,250,788
Tax refund/(paid)	4,281,5		(3,645,335
ET CASH USED IN 經營活動現金流出淨額	4,281,5 8,508,8	38 (	

# CONSOLIDATED STATEMENT OF CASH FLOWS

# 綜合現金流量表

For the year ended 30 September 2018 截至二零一八年九月三十日止年度

		Notes 附註	<b>2018</b> 二零一八年 <b>HK\$</b> 港元	2017 二零一七年 HK\$ 港元
INVESTING ACTIVITIES	投資活動			
Repayment from/(advance to) an investee	一間被投資公司還款/			
company, net	(授予一間被投資公司之 墊款)淨額		20,000,000	(4,350,000)
Purchases of available-for-sale investments	購買可供出售投資		20,000,000	(34,500,000)
Proceeds from disposal of available-for-sale	出售可供出售投資之所得款項			(81,888,888)
investments			38,500,000	19,999,986
Proceeds from disposal of a subsidiary	出售一間附屬公司之所得款項		4,000,000	14,000,000
NET CASH GENERATED FROM/(USED IN)	投資活動現金流入/(流出)淨額		00 500 000	(4.050.044)
INVESTING ACTIVITIES			62,500,000	(4,850,014)
FINANCING ACTIVITIES	融資活動			
Proceeds from issue of ordinary shares	發行普通股之所得款項		-	450,166,373
Expenses on issue of ordinary shares	發行普通股費用		-	(7,000,901)
Proceeds from issue of bonds	發行債券之所得款項		-	10,000,000
Repayment of bonds	償還債券 		(11,000,000)	_
NET CASH (USED IN)/GENERATED	融資活動之現金			
FROM FINANCING ACTIVITIES	(流出) /流入淨額		(11,000,000)	453,165,472
NET INCREASE IN CASH AND CASH EQUIVALENTS	現金及現金等價物增加淨額		4,710,817	38,731,149
CASH AND CASH EQUIVALENTS AT	年初現金及現金等價物			
BEGINNING OF YEAR			52,151,520	13,420,371
CASH AND CASH EQUIVALENTS AT END OF YEAR	年終現金及現金等價物			
represented by, bank balances and	以銀行結餘及證券賬戶現金	21		
cash at securities accounts	呈列		56,862,337	52,151,520

## 綜合財務報表附註

For the year ended 30 September 2018 截至二零一八年九月三十日止年度

#### 1. GENERAL

Capital VC Limited (the "Company") is incorporated in the Cayman Islands as an exempted company with limited liability and its shares are listed on The Stock Exchange of Hong Kong Limited (the "Stock Exchange"). The address of its registered office is Cricket Square, Hutchins Drive, P.O. Box 2681, Grand Cayman KY1-1111, Cayman Islands. The address of its principal place of business is Room 2302, 23rd Floor, New World Tower I, 18 Queen's Road Central, Hong Kong.

The consolidated financial statements are presented in Hong Kong dollars, which is the same as the functional currency of the Company and its subsidiaries (collectively referred to as the "Group").

The principal activities of the Group are engaged in investing in listed and unlisted companies mainly in Hong Kong and the People's Republic of China.

## 2. ADOPTION OF NEW AND REVISED HONG KONG FINANCIAL REPORTING STANDARDS ("HKFRSs")

In the year ended 30 September 2018 (the "Year"), the Group has applied the following new and amendments to HKFRSs that are first effective for the current accounting period of the Group:

Amendments to As part of the Annual HKFRS 12 Improvements to HKFRSs

2014-2016 Cycle

Amendments to HKAS 7 Disclosure Initiative

Amendments to HKAS 12 Recognition of Deferred Tax Asset for Unrealised Losses

The application of the above new and amendments to HKFRSs in the current year has no material financial impact on the consolidated financial statements of the Group.

#### 1. 一般資料

首都創投有限公司(「本公司」)於開曼群島計 冊成立為獲豁免有限公司,其股份於香港聯合 交易所有限公司(「聯交所」)上市。其註冊辦事 處地址為Cricket Square. Hutchins Drive. P.O. Box 2681, Grand Cayman KY1-1111, Cayman Islands。其主要營業地點為香港皇后大道中18號 新世界大廈一期23樓2302室。

綜合財務報表以港元呈列,與本公司及其附屬公 司(統稱「本集團」)之功能貨幣相同。

本集團之主要業務為投資主要位於香港及中華人 民共和國之上市及非上市公司。

## 2. 採納新訂及經修訂香港財務報告準則 (「香港財務報告準則 |)

於截至二零一八年九月三十日止年度(「本年 度」),本集團已應用下列於本集團之本會計期間 首次生效之新訂香港財務報告準則及其修訂:

香港財務報告準則 香港財務報告準則 二零一四年至 第12號之修訂 二零一六年週期之 年度改進之一部分

香港會計準則第7號之 披露計劃

修訂

香港會計準則第12號之 就未變現虧損確認 修訂 遞延税項資產

於本年度應用上述新訂香港財務報告準則及其修 訂不會對本集團之綜合財務報表產生重大財務影

綜合財務報表附註

For the year ended 30 September 2018 截至二零一八年九月三十日止年度

## 2. ADOPTION OF NEW AND REVISED HONG KONG FINANCIAL REPORTING STANDARDS ("HKFRSs") (Continued)

The Group has not early applied the following new and amendments to HKFRSs and interpretations that have been issued but are not yet effective:

Amendments to HKERS 2 Classification and Measurement

of Share-based Payment

Transactions<sup>1</sup>

Amendments to HKFRS 4 Applying HKFRS 9 Financial

Instruments with HKFRS 4

Insurance Contracts<sup>1</sup>

Amendments to HKFRS 10 Sale or Contribution of Assets

and HKAS 28 between an Investor and

its Associate or Joint Venture3

Amendments to HKAS 40 Transfers of Investment Property<sup>1</sup>

Amendments to HKFRS 9 Prepayment Features with

Negative Compensation<sup>2</sup>

**HKFRS 9** Financial Instruments<sup>1</sup>

**HKFRS 15** Revenue from Contracts with

Customers and the Related

Amendments<sup>1</sup>

HKFRS 16 Leases<sup>2</sup>

HK(IFRIC) - Int 22 **Foreign Currency Transactions** 

and Advance Consideration<sup>1</sup>

Uncertainty over Income Tax HK(IFRIC) - Int 23

Treatments<sup>2</sup>

2. 採納新訂及經修訂香港財務報告準則 (「香港財務報告準則」)(續)

> 本集團並無提前應用下列已頒佈但尚未生效之新 訂香港財務報告準則及其修訂以及詮釋:

香港財務報告準則第2號

之修訂

以股份為基準之付款 交易的分類及計量1

香港財務報告準則第4號

之修訂

採用香港財務報告

準則第4號保險

合約時一併應用 香港財務報告準則

或合營企業之間的

資產出售或注資3

轉讓投資物業1

還款特性2

客戶合約收入及

相關修訂1

金融工具1

具有負補償的提前

第9號金融工具1 投資者與其聯營公司

香港財務報告準則第10號 及香港會計準則第28號

之修訂

香港會計準則第40號

之修訂

香港財務報告準則第9號

之修訂

香港財務報告準則第9號

香港財務報告準則第15號

香港財務報告準則第16號

香港(國際財務報告詮釋

委員會) - 詮釋第22號

香港(國際財務報告詮釋 委員會) - 詮釋第23號 租賃2

外幣交易及預付代價1

所得税處理之不確定性2

綜合財務報表附註

For the year ended 30 September 2018 截至二零一八年九月三十日止年度

## 2. ADOPTION OF NEW AND REVISED HONG KONG FINANCIAL REPORTING STANDARDS ("HKFRSs") (Continued)

**HKFRS 17** Insurance Contracts<sup>4</sup> Amendment to HKAS 28 As part of the Annual

Improvements to HKFRSs

2014-2016 Cycle<sup>1</sup>

Amendments to HKFRSs Annual Improvements to

HKFRSs 2015-2017 Cycle<sup>2</sup>

Amendments to HKAS 19 Plan Amendment, Curtailment

or Settlement<sup>2</sup>

Amendments to HKAS 28 Long-term Interests in Associates

and Joint Ventures<sup>2</sup>

Effective for annual periods beginning on or after 1 January

- Effective for annual periods beginning on or after 1 January 2019
- Effective for annual periods beginning on or after a date to be determined
- Effective for annual periods beginning on or a after 1 January

The Group is in the process of making an assessment of what the impact of these amendments, new standards and interpretations is expected to be in the period of initial application. So far the Group has identified some aspects of the new standards which may have a significant impact on the consolidated financial statements. Further details of the expected impacts are discussed below. While the assessment has been substantially completed for HKFRS 9, the actual impacts upon the initial adoption of the standards may differ as the assessment completed to date is based on the information currently available to the Group, and further impacts may be identified before the standards are initially applied in the Group's interim financial report for the six months ended 31 March 2019. The Group may also change its accounting policy elections, including the transition options, until the standards are initially applied in that financial report.

## 2. 採納新訂及經修訂香港財務報告準則 (「香港財務報告準則」)(續)

香港財務報告準則第17號 保險合約4

香港會計準則第28號之修訂 香港財務報告準則

二零一四年至 二零一六年週期之 年度改進之一部分1

香港財務報告準則之修訂 香港財務報告準則

> 二零一五年至 二零一七年週期之 年度改進2

香港會計準則第19號之修訂 計劃修訂、縮減或清償2

香港會計準則第28號之修訂 聯營公司及合營企業之 長期權益2

- 於二零一八年一月一日或之後開始的年度期間生
- 於二零一九年一月一日或之後開始的年度期間生
- 於待定日期或之後開始的年度期間生效
- 於二零二一年一月一日或之後開始的年度期間生

本集團現正評估該等修訂、新訂準則及詮釋在初 步應用期間之預期影響。迄今本集團已識別新訂 準則的若干方面可能對綜合財務報表產生重大影 響。預期影響的進一步詳情於下文討論。儘管對 香港財務報告準則第9號的評估已大致完成,但 由於迄今完成的評估乃基於本集團當前可得資料 及在準則初步應用於本集團截至二零一九年三月 三十一日止六個月的中期財務報告前或會進一步 識別影響,故初步採納準則後的實際影響或會有 所不同。本集團亦可能改變其會計政策選擇(包 括過渡方案),直至該等準則初步應用於該財務 報告。

綜合財務報表附註

For the year ended 30 September 2018 截至二零一八年九月三十日止年度

## ADOPTION OF NEW AND REVISED HONG KONG FINANCIAL REPORTING STANDARDS

("HKFRSs") (Continued)

#### **HKFRS 9 Financial Instruments**

Nature of change

HKFRS 9 addresses the classification, measurement and derecognition of financial assets and financial liabilities, introduces new rules for hedge accounting and a new impairment model for financial assets.

#### **Impact**

The Group has reviewed its financial assets and liabilities and is expecting the following impact from the adoption of the new standard on 1 October 2018:

The Group's debt instruments that are currently designated as fair value through profit or loss ("FVTPL") will satisfy the conditions for classification as fair value through other comprehensive income ("FVTOCI"). Any fair value changes of these instruments will be recognised in other comprehensive income and accumulated in the investment revaluation reserve. These gains or losses will be reclassified to profit or loss when the bonds are derecognised. On the other hand, the Group's certain equity instruments which are not held for trading are currently classified as available-forsale investments ("AFS"). The Group will irrevocably elect to designate these investments as FVTOCI. If these equity investments are designated as FVTOCI, then only dividend income on these investments will be recognised in profit or loss. Any other gains or losses on these investments will be recognised in other comprehensive income without recycling to profit or loss.

The other financial assets held by the Group include:

- equity investments currently measured at FVTPL which will continue to be measured on the same basis under HKFRS 9: and
- debt instruments currently classified as loans and receivables and measured at amortised cost will continue to be measured on the same basis under HKFRS 9.

2. 採納新訂及經修訂香港財務報告準則 (「香港財務報告準則」)(續)

### 香港財務報告準則第9號金融工具 變動性質

香港財務報告準則第9號闡述財務資產及財務負 債之分類、計量及終止確認,引入對沖會計之新 規定以及財務資產之新減值模式。

#### 影響

本集團已審閱其財務資產及負債,現預期於二零 一八年十月一日採納新訂準則將帶來以下影響:

本集團現指定為按公允值計入損益處理(「按公 允值計入損益處理」)的債務工具將會符合分類為 按公允值計入其他全面收益(「按公允值計入其 他全面收益」)之條件。任何該等工具的公允值變 動將於其他全面收益內確認並於投資重估儲備中 累計。當債券終止確認時,該等收益或虧損將重 新分類至損益。另一方面,本集團並非持作買賣 的若干股本工具現分類為可供出售(「可供出售」) 投資。本集團將不可撤回地選擇將該等投資指定 為按公允值計入其他全面收益。倘該等股本投資 指定為按公允值計入其他全面收益,則僅該等投 資的股息收入將於損益內確認。該等投資的任何 其他收益或虧損將於其他全面收益確認且不會重 新分類至損益。

本集團持有的其他財務資產包括:

- 現時按公允值計入損益處理並將根據香港 財務報告準則第9號繼續按同一基準計量的 股本投資;及
- 現時分類為貸款及應收款項並按攤銷成本計 量的債務工具將根據香港財務報告準則第9 號繼續按相同基準計量。

綜合財務報表附註

For the year ended 30 September 2018 截至二零一八年九月三十日止年度

# ADOPTION OF NEW AND REVISED HONG KONG FINANCIAL REPORTING STANDARDS

("HKFRSs") (Continued)

#### **HKFRS 9 Financial Instruments (Continued)**

Impact (Continued)

There will be no impact on the Group's accounting for financial liabilities, as the new requirements only affect the accounting for financial liabilities that are designated at FVTPL and the Group does not have any such liabilities. The derecognition rules have been transferred from HKAS 39 Financial Instruments: Recognition and Measurement and have not been changed.

The new impairment model requires the recognition of impairment provisions based on expected credit losses ("ECL") rather than only incurred credit losses as is the case under HKAS 39. It applies to financial assets classified at amortised cost, debt instruments measured at FVTOCI, contract assets under HKFRS 15 Revenue from Contracts with Customers, lease receivables, loan commitments and certain financial guarantee contracts. The Group expects that the application of the ECL model will result in earlier recognition of credit losses.

The new standard also introduces expanded disclosure requirements and changes in presentation. These are expected to change the nature and extent of the Group's disclosures about its financial instruments particularly in the year of the adoption of the new standard.

#### Date of adoption by the Group

The new standard must be applied for financial years commencing on or after 1 January 2018. The Group will apply the new rules retrospectively from 1 October 2018, with the practical expedients permitted under the standard. Comparatives for 2018 will not be restated.

2. 採納新訂及經修訂香港財務報告準則 (「香港財務報告準則」)(續)

### 香港財務報告準則第9號金融工具(續) 影響(續)

由於新規定僅影響指定為按公允值計入損益處理 之財務負債的會計處理,而本集團並無任何該等 負債,故這將不會對本集團財務負債之會計處理 有任何影響。終止確認規則引自香港會計準則第 39號金融工具:確認及計量,並無任何變動。

新減值模式要求按預期信貸損失(「預期信貸損 失」),而非根據香港會計準則第39號按僅發生之 信貸損失,確認減值撥備。其適用於按攤銷成本 分類的財務資產、按公允值計入其他全面收益計 量的債務工具、香港財務報告準則第15號客戶合 約收入項下的合約資產、應收租賃款項、貸款承 擔及若干財務擔保合約。本集團預期應用預期信 貸損失模式將會導致提早確認信貸損失。

新訂準則亦增加了披露規定及列報改變,預期將 改變本集團有關其金融工具的披露性質和範圍, 尤其是在新訂準則採納之年度內。

#### 本集團採納的日期

新訂準則須於二零一八年一月一日或以後開始的 財政年度開始採用。本集團將自二零一八年十月 一日起開始追溯應用新規則,一併應用該準則項 下允許的實際可行權宜方法。二零一八年的比較 資料將不予重列。

## 綜合財務報表附註

For the year ended 30 September 2018 截至二零一八年九月三十日止年度

#### SIGNIFICANT ACCOUNTING POLICIES

The consolidated financial statements have been prepared on the historical cost basis except for certain financial instruments, which are measured at fair values, as explained in the accounting policies set out below.

The consolidated financial statements have been prepared in accordance with HKFRSs issued by the Hong Kong Institute of Certified Public Accountants ("HKICPA"). In addition, the consolidated financial statements include applicable disclosures required by the Rules Governing the Listing of Securities on the Stock Exchange and by the Hong Kong Companies Ordinance.

#### **Basis of consolidation**

The consolidated financial statements incorporate the financial statements of the Company and entities controlled by the Company and its subsidiaries. Control is achieved when the Company:

- has power over the investee;
- is exposed, or has rights, to variable returns from its involvement with the investee; and
- has the ability to use its power to affect its returns.

The Group reassesses whether or not it controls an investee if facts and circumstances indicate that there are changes to one or more of the three elements of control listed above.

#### 3. 主要會計政策

綜合財務報表乃根據歷史成本基準編製,惟若干 金融工具乃按公允值計量,如下列會計政策所解 釋。

綜合財務報表乃按照香港會計師公會(「香港會 計師公會」)頒佈之香港財務報告準則編製。此外, 綜合財務報表包括聯交所證券上市規則及香港公 司條例規定之適用披露內容。

#### 綜合賬目基準

綜合財務報表包括本公司以及本公司及其附屬公 司控制之實體之財務報表。倘符合以下條件,則 本公司擁有控制權:

- 可對投資對象行使權力;
- 因參與投資對象之業務而可獲得或有權獲 得可變回報;及
- 可行使其權力影響其回報。

倘有事實及情況顯示上述三項控制因素中,有一 項或以上出現變化,則本集團會重新評估其是否 控制投資對象。

## 綜合財務報表附註

For the year ended 30 September 2018 截至二零一八年九月三十日止年度

#### SIGNIFICANT ACCOUNTING POLICIES

#### (Continued)

#### **Basis of consolidation (Continued)**

Income and expenses of subsidiaries acquired or disposed of during the year are included in the consolidated statement of profit or loss from the effective date of acquisition and up to the effective date of disposal, as appropriate.

Profit or loss and each item of other comprehensive income are attributed to the owners of the Company and to the non-controlling interests. Total comprehensive income of subsidiaries is attributed to the owners of the Company and to the non-controlling interests even if this results in the noncontrolling interests having a deficit balance.

Where necessary, adjustments are made to the financial statements of subsidiaries to bring their accounting policies in line with those used by other members of the Group.

All intra-group transactions, balances, income and expenses are eliminated in full on consolidation.

### Changes in the Group's ownership interests in existing subsidiaries

Changes in the Group's ownership interests in subsidiaries that do not result in the Group losing control over the subsidiaries are accounted for as equity transactions. The carrying amounts of the Group's interests and the noncontrolling interests are adjusted to reflect the changes in their relative interests in the subsidiaries. Any difference between the amount by which the non-controlling interests are adjusted and the fair value of the consideration paid or received is recognised directly in equity and attributed to owners of the Company.

#### 3. 主要會計政策(續)

#### 綜合賬目基準(續)

於本年度所收購或出售之附屬公司之收入及開支 自收購牛效日期起及截至出售牛效日期止(視乎 適用情況而定)計入綜合損益表。

損益及各項其他全面收益歸屬於本公司擁有人及 非控股權益。附屬公司之全面收益總額歸屬於本 公司擁有人及非控股權益,即使此舉導致非控股 權益出現虧絀結餘。

附屬公司之財務報表於有需要時作出調整,以使 其會計政策與本集團其他成員公司所使用者一致。

所有集團內交易、結餘、收入及開支均於綜合入 賬時全數對銷。

#### 本集團於現有附屬公司的擁有權變動

本集團於附屬公司擁有權變動並無導致本集團對 附屬公司失去控制權將作為權益交易入賬。本集 團的權益及非控股權益的賬面值將調整以反映於 附屬公司有關權益變動。非控股權益的經調整金 額與已付或已收代價的公允值間任何差額直接於 權益確認並歸屬於本公司擁有人。

綜合財務報表附註

For the year ended 30 September 2018 截至二零一八年九月三十日止年度

#### SIGNIFICANT ACCOUNTING POLICIES

(Continued)

### Changes in the Group's ownership interests in existing subsidiaries (Continued)

When the Group loses control of a subsidiary, the profit or loss on disposal is calculated as the difference between (i) the aggregate of the fair value of the consideration received and the fair value of any retained interest and (ii) the previous carrying amount of the assets (including goodwill), and liabilities of the subsidiary and any non-controlling interests. Where certain assets of the subsidiary are measured at revalued amounts or fair values and the related cumulative gain or loss has been recognised in other comprehensive income and accumulated in equity, the amounts previously recognised in other comprehensive income and accumulated in equity are accounted for as if the Company had directly disposed of the related assets (i.e. reclassified to profit or loss or transferred directly to retained earnings/accumulated losses). The fair value of any investment retained in the former subsidiary at the date when control is lost is regarded as the fair value on initial recognition for subsequent accounting under HKAS 39 "Financial Instruments: Recognition and Measurement" or, when applicable, the cost on initial recognition of an investment in an associate or a jointly controlled entity.

In the Company's statement of financial position, an investment in a subsidiary is stated at cost less any impairment losses, unless the investment is classified as held for sale or included in a disposal group that is classified as held for sale.

#### 3. 主要會計政策(續)

#### 本集團於現有附屬公司的擁有權變動(續)

倘本集團失去對一間附屬公司之控制權,則出售 損益以下列兩項之差額計算: (i) 所收取代價之公 允值及任何保留權益公允值之總和,及(ii)附屬公 司之資產(包括商譽)及負債及任何非控股權益 之先前賬面值。倘附屬公司之若干資產按重估金 額或公允值計量,而相關累計盈虧已於其他全面 收益確認並於權益累計,則早前於其他全面收益 確認及於權益累計之金額將會以猶如本公司已直 接出售相關資產之方式入賬(即重新分類至損益 或直接轉撥至保留盈利/累計虧損)。於失去控 制權當日仍保留於前附屬公司之任何投資公允值, 則根據香港會計準則第39號「金融工具:確認及 計量」,就其後入賬而言將被視為初步確認之公 允值,或(如適用)於聯營公司或共同控制實體投 資之初步確認成本。

於本公司之財務狀況報表中,於附屬公司之投資 按成本扣除減值虧損列賬,惟投資分類為持作銷 售或包括於分類為持作銷售之出售組別則除外。

## 綜合財務報表附註

For the year ended 30 September 2018 截至二零一八年九月三十日止年度

#### SIGNIFICANT ACCOUNTING POLICIES

#### (Continued)

#### Plant and equipment

Plant and equipment are stated at cost less subsequent accumulated depreciation and accumulated impairment losses.

Depreciation is provided to write off the cost of items of plant and equipment over their estimated useful lives and after taking into account of their estimated residual value, using the straight-line method. The estimated useful lives and/or annual rates of depreciation adopted, if any, are as follows:

<ul> <li>Furniture and fixtures</li> </ul>	25%
<ul> <li>Office equipment</li> </ul>	25%
- Computers	25%
<ul><li>Motor vehicles</li></ul>	25%
- Vessel	25%-50%

An item of plant and equipment is derecognised upon disposal or when no future economic benefits are expected to arise from the continued use of the asset. Any gain or loss arising on derecognition of the asset (calculated as the difference between the net disposal proceeds and the carrying amount of the item) is included in the consolidated statement of profit or loss in the year in which the item is derecognised.

#### **Discontinued operations**

A discontinued operation is a component of the Group's business, the operations and cash flows of which can be clearly distinguished from the rest of the Group and which represents a separate major line of business or geographical area of operations, or is part of a single coordinated plan to dispose of a separate major line of business or geographical area of operations, or is a subsidiary acquired exclusively with a view to resale.

Classification as a discontinued operation occurs upon disposal or when the operation meets the criteria to be classified as held for sale, if earlier. It also occurs if the operation is abandoned.

#### 3. 主要會計政策(續)

#### 廠房及設備

廠房及設備按成本值減其後累積折舊及累積減值 虧損列賬。

廠房及設備項目之折舊按其估計可使用年期並計 入其估計剩餘值後以直線法撇銷其成本值。估計 可使用年期及/或已採納之折舊年率(如有)如 下:

一傢俬及裝置	25%
一辦公室設備	25%
一電腦	25%
一汽車	25%
一船隻	25%-50%

於廠房及設備項目出售後或當預計不會因持續使 用資產而產生未來經濟效益時,該項廠房及設備 終止確認。因終止確認資產而產生之任何盈虧(按 該項資產之出售所得款項淨額與賬面值之差額計 算)於該項資產被終止確認之年度計入綜合損益 表。

#### 終止經營業務

終止經營業務為本集團業務的組成部分,其營運 及現金流量可與本集團的其他業務清楚區分且表 示獨立的主要業務線或營運地理區域,或為出售 獨立的主要業務線或營運地理區域的單一協調計 劃的一部分,或專門為轉售而收購的附屬公司。

一項業務於出售時或該業務符合分類為持作出售 的標準時(以較早者為準)分類為終止經營業務。 倘業務遭放棄則亦分類為終止經營業務。

## 綜合財務報表附註

For the year ended 30 September 2018 截至二零一八年九月三十日止年度

#### SIGNIFICANT ACCOUNTING POLICIES

#### (Continued)

#### **Discontinued operations (Continued)**

Where an operation is classified as discontinued, a single amount is presented on the face of the consolidated statement of profit or loss, which comprises:

- the post-tax profit or loss of the discontinued operation; and
- the post-tax gain or loss recognised on the measurement to fair value less costs to sell, or on the disposal, of the assets or disposal group(s) constituting the discontinued operation.

#### **Financial instruments**

Financial assets and financial liabilities are recognised on the consolidated statement of financial position when a group entity becomes a party to the contractual provisions of the instrument. Financial assets and financial liabilities are initially measured at fair value. Transaction costs that are directly attributable to the acquisition or issue of financial assets and financial liabilities (other than financial assets and financial liabilities at fair value through profit or loss) are added to or deducted from the fair value of the financial assets or financial liabilities, as appropriate, on initial recognition. Transaction costs directly attributable to the acquisition of financial assets or financial liabilities at fair value through profit or loss are recognised immediately in profit or loss.

#### Effective interest method

The effective interest method is a method of calculating the amortised cost of a financial asset or financial liability and of allocating interest income or interest expenses over the relevant period. The effective interest rate is the rate that exactly discounts estimated future cash receipts or payments (including all fees on points paid or received that form an integral part of the effective interest rate, transaction costs and other premiums or discounts) through the expected life of the financial asset or financial liabilities, or, where appropriate, a shorter period, to the net carrying amount on initial recognition.

Income or expense is recognised on an effective interest basis for debt instruments.

#### 3. 主要會計政策(續)

#### 終止經營業務(續)

倘一項業務被分類為終止經營,則於綜合損益表 呈列單一金額,該金額包括:

- 終止經營業務的除稅後損益;及
- 計量構成終止經營業務之資產或出售組別 之公允值減銷售成本時或處置時所確認之 除税後收益或虧損。

#### **東工頻金**

財務資產及財務負債乃於某集團實體成為工具合 同條文之訂約方時在綜合財務狀況表上確認。財 務資產及財務負債起初按公允值計量。收購或發 行財務資產及財務負債直接應佔之交易成本(按 公允值計入損益處理之財務資產及財務負債除外) 乃於初步確認時加入財務資產或財務負債之公允 值或自財務資產或財務負債之公允值內扣除(視 乎適用情況而定)。收購按公允值計入損益處理 之財務資產或財務負債直接應佔之交易成本即時 於損益確認。

#### 實際利率法

實際利率法為計算財務資產或財務負債之攤銷成 本及於有關期間分配利息收入或利息支出之方法。 實際利率為於初始確認時按財務資產或財務負債 之預計年期或(倘適用)較短期間準確貼現估計 未來現金收入或付款(包括所支付或收取可構成 實際利率部分之所有費用、交易成本及其他溢價 或折讓)至賬面淨值之利率。

債務工具之收入或開支乃以實際利率法確認。

## 綜合財務報表附註

For the year ended 30 September 2018 截至二零一八年九月三十日止年度

#### SIGNIFICANT ACCOUNTING POLICIES

#### (Continued)

#### **Financial instruments (Continued)**

#### Financial assets

The Group's financial assets are classified into one of the three categories, including financial assets at fair value through profit or loss ("FVTPL"), loans and receivables and available-for-sale investments. All regular way purchases or sales of financial assets are recognised and derecognised on a trade date basis. Regular way purchases or sales are purchases or sales of financial assets that require delivery of assets within the time frame established by regulation or convention in the marketplace.

#### Financial assets at FVTPL

Financial assets at FVTPL include financial assets held for trading and financial assets designated upon initial recognition at FVTPL.

Financial assets are classified as held for trading if they are acquired for the purpose of selling in the near term, or it is part of a portfolio of identified financial instruments that are managed together and for which there is evidence of a recent pattern of short-term profit-making. Derivatives, including separated embedded derivates are also classified as held for trading unless they are designated as effective hedging instruments or financial guarantee contracts.

#### 3. 主要會計政策(續)

#### 金融工具(續)

#### 財務資產

本集團之財務資產歸入下列三個類別其中之一, 包括按公允值計入損益(「按公允值計入損益」) 處理之財務資產、貸款及應收款項以及可供出售 投資。所有日常購買或出售財務資產乃按交易日 基準確認及終止確認。日常購買或出售乃需要於 法規或市場慣例設定的時限內交付資產的財務資 產買賣。

#### 按公允值計入損益處理之財務資產

按公允值計入損益處理之財務資產包括持作買賣 之財務資產及於初步確認時指定為按公允值計入 損益處理之財務資產。

倘收購財務資產之目的為於短期內出售或該資產 為一併管理之已識別金融工具組合之一部分及有 證據顯示近期有短期盈利,則該財務資產列為持 作買賣。衍生工具(包括個別之嵌入式衍生工具) 亦列為持作買賣,惟衍生工具指定作為有效對沖 工具或財務擔保合約則除外。

## 綜合財務報表附註

For the year ended 30 September 2018 截至二零一八年九月三十日止年度

#### SIGNIFICANT ACCOUNTING POLICIES

(Continued)

#### **Financial instruments (Continued)**

Financial assets at FVTPL (Continued)

A financial asset designated as at FVTPL upon initial recognition if:

- such designation eliminates or significantly reduces a measurement or recognition inconsistency that would otherwise arise; or
- the financial asset forms part of a group of financial assets or financial liabilities or both, which is managed and its performance is evaluated on a fair value basis, in accordance with the Group's documented risk management or investment strategy, and information about the grouping is provided internally on that basis; or
- it forms part of a contract containing one or more embedded derivatives, and HKAS 39 permits the entire combined contract (asset or liability) to be designated as at FVTPL.

At the end of each reporting period subsequent to initial recognition, financial assets at FVTPL are measured at fair value, with changes in fair value recognised directly in profit or loss in the period in which they arise. The net gain or loss recognised in profit or loss excludes any dividend or interest earned on the financial assets.

#### Loans and receivables

Loans and receivables are non-derivative financial assets with fixed or determinable payments that are not quoted in an active market. At the end of the reporting period subsequent to initial recognition, loans and receivables (including other receivables, amount due from an available-for-sale investment and bank balances) are carried at amortised cost using the effective interest method, less any identified impairment losses (see accounting policy on impairment loss of financial assets below).

#### 3. 主要會計政策(續)

#### 金融工具(續)

按公允值計入損益處理之財務資產(續) 倘出現下列情況,財務資產於初步確認時指定按 公允值計入損益處理:

- 有關指定撇銷或大幅減低計量或確認可能 出現不一致之情況;或
- 財務資產組成財務資產或財務負債各部分 或兩者, 並根據本集團既定風險管理或投資 策略,按公允值基準管理及評估其表現,而 分類資料則按該基準由內部提供;或
- 組成包含一種或以上嵌入式衍生工具之合 約其中部分,而香港會計準則第39號允許整 份合併合約(資產或負債)將指定為按公允 值計入損益處理。

於初步確認後之各報告期末,按公允值計入損益 處理之財務資產乃按公允值計量,而公允值之變 動在彼等產生之期間內直接於損益確認。於損益 確認之收益或虧損淨額不包括財務資產所賺取之 任何股息或利息。

#### 貸款及應收款項

貸款及應收款項指並非於活躍市場報價而具備固 定或可釐定款項之非衍生工具財務資產。於初步 確認後各報告期末,貸款及應收款項(包括其他 應收款項、應收可供出售投資款項以及銀行結餘) 均按攤銷成本採用實際利率法減任何已識別減值 虧損入賬(見下文有關財務資產之減值虧損之會 計政策)。

### 綜合財務報表附註

For the year ended 30 September 2018 截至二零一八年九月三十日止年度

#### SIGNIFICANT ACCOUNTING POLICIES

#### (Continued)

#### **Financial instruments (Continued)**

Available-for-sale investments

Available-for-sale investments are non-derivative that are either designated or not classified as financial assets at FVTPL or loans and receivables.

At the end of each reporting period subsequent to initial recognition, available-for-sale investments are measured at fair value. Changes in fair value are recognised in other comprehensive income and accumulated separately in equity in investment revaluation reserve, until the investment is disposed of or is determined to be impaired, at which time, the cumulative gain or loss previously recognised in equity is reclassified from equity to profit or loss (see accounting policy on impairment loss of financial assets below).

#### Impairment loss of financial assets

Financial assets, other than those at FVTPL, are assessed for indicators of impairment at end of the reporting period. Financial assets are impaired where there is objective evidence that, as a result of one or more events that occurred after the initial recognition of the financial asset, the estimated future cash flows of the financial assets have been impacted.

For an available-for-sale equity investment, a significant or prolonged decline in the fair value of that investment below its cost is considered to be objective evidence of impairment.

For all other financial assets, objective evidence of impairment could include:

- significant financial difficulty of the issuer or counter party; or
- default or delinquency in interest or principal payments; or
- it becoming probable that the borrower will enter bankruptcy or financial re-organisation.

### 3. 主要會計政策(續)

#### 金融工具(續)

可供出售投資

可供出售投資為非衍生項目,即為指定或不能劃 分為按公允值計入損益處理之財務資產或貸款及 應收款項。

於初步確認後各報告期末,可供出售投資按公允 值計算。公允值之變動於其他全面收益中確認並 於投資重估儲備內之權益中個別累計,直至該投 資被出售或釐定出現減值,屆時過往於權益內確 認之累計盈虧會自權益重新分類至損益(見下文 有關財務資產之減值虧損之會計政策)。

### 財務資產之減值虧損

除按公允值計入損益處理之財務資產外,財務資 產於各報告期末進行減值評估。倘有客觀證據證 明財務資產於初步確認後出現一項或多項影響其 估計未來現金流之事宜,則財務資產將被視為出 現減值。

就可供出售股本投資而言,倘有關投資之公允值 大幅或持續下降至低於其成本,則被視為減值之 客觀證據。

就所有其他財務資產而言,客觀減值證據可包括:

- 發行人或交易方出現重大財政困難;或
- 利息或本金付款出現逾期或拖欠情况;或
- 借款人可能面臨破產或進行財務重組。

綜合財務報表附註

For the year ended 30 September 2018 截至二零一八年九月三十日止年度

#### SIGNIFICANT ACCOUNTING POLICIES

(Continued)

#### **Financial instruments (Continued)**

Impairment loss of financial assets (Continued)

For financial assets carried at amortised cost, an impairment loss is recognised in profit or loss when there is objective evidence that the asset is impaired, and is measured as the difference between the asset's carrying amount and the present value of the estimated future cash flows discounted at the original effective interest rate.

For financial assets measured at amortised cost, if, in a subsequent period, the amount of impairment loss decreases and the decrease can be related objectively to an event occurring after the impairment losses was recognised, the previously recognised impairment loss is reversed through profit or loss to the extent that the carrying amount of the asset at the date the impairment is reversed does not exceed what the amortised cost would have been had the impairment not been recognised.

Impairment losses on available-for-sale equity investments will not be reversed in profit or loss in subsequent periods. Any increase in fair value subsequent to impairment loss is recognised in other comprehensive income. For available-for-sale debt investments, impairment losses are subsequently reversed if an increase in the fair value of the investment can be objectively related to an event occurring after the recognition of the impairment loss.

### 3. 主要會計政策(續)

#### 金融工具(續)

財務資產之減值虧損(續)

就以攤銷成本入賬之財務資產而言,減值虧損將 於有客觀證據證明資產出現減值時於損益確認, 而有關數額乃根據資產賬面值與按原有實際利率 貼現之估計未來現金流現值之間的差額計算得出。

就以攤銷成本計量之財務資產而言,倘減值虧損 款額於往後期間減少,而有關減少與確認減值虧 損後發生的事項客觀相關,則過往確認之減值虧 損將透過損益撥回,惟資產於減值撥回當日之賬 面值不得超出並無確認減值所應有之攤銷成本。

可供出售股本投資之減值虧損將不會於往後期間 於損益撥回。減值虧損後出現之任何公允值增加 於其他全面收益中確認。就可供出售債務投資而 言,倘投資之公允值增加與確認減值虧損後出現 事項客觀相關,則減值虧損其後將予以撥回。

### 綜合財務報表附註

For the year ended 30 September 2018 截至二零一八年九月三十日止年度

#### SIGNIFICANT ACCOUNTING POLICIES

#### (Continued)

#### **Financial instruments (Continued)**

#### Financial liabilities and equity

Financial liabilities and equity instruments issued by a group entity are classified according to the substance of the contractual arrangements entered into and the definitions of a financial liability and an equity instrument.

An equity instrument is any contract that evidences a residual interest in the assets of the entity after deducting all of its liabilities. The Group's financial liabilities are generally classified as other financial liabilities.

#### Other financial liabilities

Other financial liabilities including other payables and interest-bearing borrowings are subsequently measured at amortised cost, using the effective interest method.

#### Equity instruments

Equity instruments issued by the Company are recorded at the proceeds received, net of direct issue costs.

#### Derecognition

Financial assets are derecognised when the rights to receive cash flows from the assets expire or, the financial assets are transferred and the Group has transferred substantially all the risks and rewards of ownership of the financial assets. On derecognition of a financial asset, the difference between the asset's carrying amount and the sum of the consideration received and receivable and the cumulative gain or loss that had been recognised in equity is reclassified to profit or loss.

Financial liabilities are derecognised when the obligation specified in the relevant contract is discharged, cancelled or expires. The difference between the carrying amount of the financial liability derecognised and the consideration paid and payable is recognised in profit or loss.

### 3. 主要會計政策(續)

#### 金融工具(續)

#### 財務負債及權益

集團實體發行之財務負債及股權工具乃根據所訂 立合同安排之性質與財務負債及股權工具之定義 分類。

股權工具乃任何證明實體經扣減所有負債後之資 產剩餘權益的合同。本集團之財務負債一般分類 為其他財務負債。

#### 其他財務負債

其他財務負債(包括其他應付款項及計息借貸) 乃隨後採用實際利率法按攤銷成本計量。

#### 股權工具

本公司發行之股權工具乃按收取之所得款項(扣 除直接發行成本)入賬。

### 終止確認

當應收資產現金流量之權利屆滿,或財務資產被 轉讓而本集團已轉讓財務資產擁有權之絕大部分 風險及回報時,該等財務資產會終止確認。於終 止確認財務資產時,該項資產賬面值與已收及應 收代價及於權益確認之累計盈虧總數兩者之差額 會重新分類至損益。

當有關合約所訂明之責任獲解除、註銷或屆滿時, 財務負債會終止確認。獲終止確認之財務負債之 賬面值與已付及應付代價兩者之差額於損益確認。

### 綜合財務報表附註

For the year ended 30 September 2018 截至二零一八年九月三十日止年度

#### SIGNIFICANT ACCOUNTING POLICIES

#### (Continued)

#### Impairment losses

At the end of the reporting period, the Group reviews the carrying amounts of its assets to determine whether there is any indication that those assets have suffered an impairment loss. If the recoverable amount of an asset is estimated to be less than its carrying amounts, the carrying amount of the asset is reduced to its recoverable amount. An impairment loss is recognised as an expense immediately.

Where an impairment loss subsequently reverses, the carrying amount of the asset is increased to the revised estimate of its recoverable amount, but so that the increased carrying amount does not exceed the carrying amount that would have been determined had no impairment loss been recognised for the asset in prior years. A reversal of an impairment loss is recognised as income immediately.

#### Cash and cash equivalents

Cash and cash equivalents comprise cash at bank and on hand, demand deposits with banks and other financial institutions, and short-term, highly liquid investments that are readily convertible into known amounts of cash and which are subject to an insignificant risk of changes in value, having been within three months of maturity at acquisition.

### Revenue recognition

Dividend income from investments in listed securities including financial assets at FVTPL is recognised when the shareholders' rights to receive payment have been established.

Interest income from financial assets including financial assets at FVTPL and available-for-sale investments is accrued on a time basis, by reference to the principal outstanding and at the effective interest rate applicable, which is the rate that exactly discounts the estimated future cash receipts through the expected life of the financial asset to that asset's net carrying amount.

Other income is recognised whenever it is received or receivable.

### 3. 主要會計政策(續)

#### 減值虧損

於報告期末,本集團會檢討其資產之賬面值,以 確定該等資產有否出現減值虧損之任何跡象。倘 估計資產之可收回數額低於其賬面值,則該資產 之賬面值將減至其可收回數額,並會即時將減值 虧損確認為開支。

倘減值虧損其後撥回,則有關資產之賬面值將增 至經修訂之估計可收回數額,而增加後之賬面值 不得超過倘於過往年度並無就該資產確認減值虧 損時所釐定之賬面值之賬面值。減值虧損之撥回 將即時確認為收入。

### 現金及現金等價物

現金及現金等價物包括銀行存款及手頭現金、存 放於銀行及其他財務機構的活期存款,以及可以 隨時換算為已知現金數額且價值變動風險不大, 並在購入後三個月內到期的短期及高流動性投資。

#### 收益確認

來自投資上市證券(包括按公允值計入損益處理 之財務資產)之股息收入於股東收取該等款項之 權利獲確立時予以確認。

來自財務資產(包括按公允值計入損益處理之財 務資產及可供出售投資)之利息收入乃按時間基 準,並參照未償還本金及適用之實際利率計算, 而該利率為按財務資產之預計年期將估計未來現 金收入準確貼現至該資產之賬面淨值之利率。

其他收入於已收或應收時確認。

### 綜合財務報表附註

For the year ended 30 September 2018 截至二零一八年九月三十日止年度

#### SIGNIFICANT ACCOUNTING POLICIES

#### (Continued)

#### **Taxation**

Income tax expense represents the sum of the tax currently payable and deferred tax.

The tax currently payable is based on taxable profit for the year. Taxable profit differs from profit as reported in the consolidated statement of profit or loss because it excludes items of income or expense that are taxable or deductible in other years and it further excludes items that are never taxable or deductible. The Group's liability for current tax is calculated using tax rates that have been enacted or substantively enacted by the end of the reporting period.

Deferred tax is recognised on differences between the carrying amounts of assets and liabilities in the consolidated financial statements and the corresponding tax base used in the computation of taxable profit. Deferred tax liabilities are generally recognised for all taxable temporary differences and deferred tax assets are recognised to the extent that it is probable that taxable profits will be available against which deductible temporary differences can be utilised. Such assets and liabilities are not recognised if the temporary difference arises from goodwill or from the initial recognition (other than in a business combination) of other assets and liabilities in a transaction that affects neither the taxable profit nor the accounting profit.

Deferred tax liabilities are recognised for taxable temporary differences arising on investments in subsidiaries and an associate, except where the Group is able to control the reversal of the temporary difference and it is probable that the temporary difference will not reverse in the foreseeable future.

The carrying amount of deferred tax assets is reviewed at the end of the reporting period and reduced to the extent that it is no longer probable that sufficient taxable profits will be available to allow all or part of the asset to be recovered.

Deferred tax is calculated at the tax rates that are expected to apply in the period when the liability is settled or the asset realised. Deferred tax is charged or credited to profit or loss, except when it relates to items recognised in other comprehensive income or directly in equity, in which case the deferred tax is also dealt with in other comprehensive income or directly in equity respectively.

### 3. 主要會計政策(續)

#### 税項

所得税開支指應付即期税項及遞延税項總額。

應付即期税項乃按本年度應課税溢利計算。由於 應課税溢利不包括其他年度的應課税或應扣減之 收入及開支項目,亦不包括可作免税或不可作税 項扣減之項目,故與綜合損益表所呈報之溢利不 同。本集團之即期稅項負債乃按照報告期末已頒 佈或實際上頒佈之税率計算。

遞延税項乃根據綜合財務報表之資產及負債之賬 面值與計算應課税溢利所採用相應税基之差額確 認。遞延税項負債一般就所有應課税暫時差額確 認,而遞延税項資產則於很可能動用可扣減暫時 差額對銷應課稅溢利時予以確認。如暫時差額由 商譽或由初始確認一項不影響應課稅溢利或會計 溢利之交易之其他資產及負債(業務合併除外) 所產生,有關資產及負債不予確認。

遞延税項負債於附屬公司及一間聯營公司之投資 所產生之應課税暫時差額予以確認,惟倘本集團 能夠控制暫時差額之撥回以及暫時差額不大可能 於可見將來撥回則除外。

遞延税項資產之賬面值乃於報告期末進行檢討, 並於不再可能有足夠應課税溢利可供恢復全部或 部分資產時扣減。

遞延税項按預期適用於負債清償或資產變現期間 之税率計算。遞延税項從損益扣除或計入收益, 除非遞延税項關乎於其他全面收益或直接於權益 中確認之項目,在該情況下,遞延税項亦分別於 其他全面收益或直接於權益中處理。

綜合財務報表附註

For the year ended 30 September 2018 截至二零一八年九月三十日止年度

#### SIGNIFICANT ACCOUNTING POLICIES

#### (Continued)

#### Foreign currencies

In preparing the financial statements of each individual group entity, transactions in currencies other than the functional currency of that entity (foreign currencies) are recorded in the respective functional currency (i.e. the currency of the primary economic environment in which the entity operates) at the rates of exchanges prevailing at the dates of the transactions. At end of each reporting period, monetary items denominated in foreign currencies are retranslated at the rates prevailing at the end of the reporting period. Non-monetary items carried at fair value that are denominated in foreign currencies are retranslated at the rates prevailing on the date when the fair value was determined. Non-monetary items that are measured in terms of historical cost in a foreign currency are not retranslated.

Exchange differences arising on the settlement of monetary items, and on the translation of monetary items, are recognised in profit or loss in the period in which they arise. except for exchange differences arising on a monetary item that forms part of the Company's net investment in a foreign operation, in which case, such exchange differences are recognised in other comprehensive income. Exchange differences arising on the retranslation of non-monetary items carried at fair value are included in profit or loss for the period except for differences arising on the retranslation of non-monetary items in respect of which gains and losses are recognised in other comprehensive income, in which cases, the exchange differences are also recognised in other comprehensive income.

### 3. 主要會計政策(續)

### 外幣

於編製各個別集團實體之財務報表時,以實體之 功能貨幣以外之貨幣(外幣)進行之交易乃按於 交易日期之現行匯率換算為其各自功能貨幣(即 該實體經營所在之主要經濟環境之貨幣)入賬。 於各報告期末,以外幣定值之貨幣項目乃按報告 期末之現行匯率重新換算。按公允值列賬並以外 幣定值之非貨幣項目乃按其公允值釐定當日之現 行匯率重新換算。按外幣歷史成本計量之非貨幣 項目毋須重新換算。

於結算及換算貨幣項目時產生之匯兑差額,乃於 其產生之期間於損益表確認,惟匯兑差額乃因換 算構成本公司於海外業務之淨投資額一部分之貨 幣項目而產生者則除外,在此情況下,有關匯兑 差額於其他全面收益中確認。重新換算以公允值 列賬之非貨幣項目所產生匯兑差額會計入產生期 間之損益表,惟重新換算非貨幣項目所產生差額 之盈虧於其他全面收益中確認,在此情況下,匯 兑差額亦於其他全面收益確認。

### 綜合財務報表附註

For the year ended 30 September 2018 截至二零一八年九月三十日止年度

#### SIGNIFICANT ACCOUNTING POLICIES

#### (Continued)

#### Leasing

Leases are classified as finance leases whenever the terms of the lease transfer substantially all the risks and rewards of ownership to the lessee. All other leases are classified as operating leases.

### The Group as lessee

Operating lease payments are recognised as an expense on a straight-line basis over the lease term, except where another systematic basis is more representative of the time pattern in which economic benefits from the leased assets are consumed. Contingent rentals arising under operating leases are recognised as an expense in the period in which they are incurred.

In the event that lease incentives are received to enter into operating leases, such incentives are recognised as a liability. The aggregate benefit of incentives is recognised as a reduction of rental expenses on straight-line basis, except where another systematic basis is more representative of the time pattern in which economic benefits from the leased assets are consumed.

### **Borrowing costs**

All borrowing costs are recognised as and included in finance costs in the consolidated financial statements in the period in which they are incurred.

#### **Retirement benefit costs**

Payments to the Mandatory Provident Fund Scheme (the "MPF Scheme") are charged as an expense when employees have rendered service entitling them to the contributions.

### 3. 主要會計政策(續)

#### 租賃

當租約條款將所涉及擁有權之絕大部分風險及回 報轉讓予承和人時, 和約乃分類為融資和約。所 有其他租約均分類為經營租約。

#### 本集團作為承和人

經營租約付款乃按租約年期以直線法確認為開支, 惟倘另有系統化基準更能代表所消耗租賃資產經 濟利益的時間模式則除外。產生自經營租約之或 然租金乃於其產生期間確認為開支。

倘若訂立經營租約可獲得租約優惠,該等優惠乃 確認為負債。優惠之利益總額乃以直線法確認為 租金支出減少,惟倘另有系統化基準更能代表所 消耗租賃資產經濟利益的時間模式則除外。

### 借貸成本

所有借貸成本均於其產生期間於綜合財務報表內 確認為及計入融資成本。

### 退休福利成本

對強制性公積金計劃(「強積金計劃」)之供款於 僱員服務年資達享有供款時支銷。

### 綜合財務報表附註

For the year ended 30 September 2018 截至二零一八年九月三十日止年度

#### SIGNIFICANT ACCOUNTING POLICIES

#### (Continued)

#### **Related parties**

A party is considered to be related to the Group if:

- (a) A person, or a close member of that person's family, is related to the Group if that person:
  - has control or joint control over the Group;
  - (ii) has significant influence over the Group; or
  - (iii) is a member of the key management personnel of the Group or of a parent of the Group; or
- (b) An entity is related to the Group if any of the following conditions applies:
  - (i) the entity and the Group are members of the same group;
  - (ii) one entity is an associate or joint venture of the other entity (or of a parent, subsidiary or fellow subsidiary of the other entity);
  - (iii) one entity and the Group are joint ventures of the same third party;
  - (iv) one entity is a joint venture of a third entity and the other entity is an associate of the third entity;
  - (v) the entity is a post-employment benefit plan for the benefit of employees of either the Group or an entity related to the Group;
  - (vi) the entity is controlled or jointly controlled by a person identified in (a);
  - (vii) a person identified in (a) (i) has significant influence over the entity or is a member of the key management personnel of the entity (or of a parent of the entity); and
  - (viii) the entity, or any member of a group of which it is a part, provides key management personnel services to the Group or to the parent of the Group.

### 3. 主要會計政策(續)

#### 關連人士

於下列情況下,一方被視為與本集團有關連:

- (a) 倘屬以下人士,即該人士或該人士之近親家 庭成員與本集團有關連:
  - (i) 控制或共同控制本集團;
  - (ii) 對本集團有重大影響;或
  - (iii) 為本集團或本集團母公司之主要管理 層成員;或
- (b) 倘一間實體符合下列任何條件,即與本集團 有關連:
  - (i) 該實體與本集團屬同一集團之成員公 司;
  - (ii) 一間實體為另一實體的聯營公司或合 營企業(或另一實體之母公司、附屬公 司或旗下成員公司);
  - (iii) 一間實體與本集團均為同一第三方之 合營企業;
  - (iv) 一間實體為第三方實體的合營企業,而 另一實體為該第三方實體的聯營公司:
  - (v) 實體為本集團或與本集團有關連之實 體就僱員利益設立的離職福利計劃;
  - (vi) 實體受(a)所識別人士控制或受共同控 制;
  - (vii) 於(a)(i)所識別人士對實體有重大影響 力或屬該實體(或該實體之母公司)主 要管理層成員;及
  - (viii) 實體或其所屬集團之任何成員公司向 本集團或本集團母公司提供主要管理 層成員服務。

### 綜合財務報表附註

For the year ended 30 September 2018 截至二零一八年九月三十日止年度

#### SIGNIFICANT ACCOUNTING POLICIES

#### (Continued)

#### Related parties (Continued)

Close family members of an individual are those family members who may be expected to influence, or be influenced by, that individual in their dealings with the entity.

#### Other provisions and contingent liabilities

Provisions are recognised for other liabilities of uncertain timing or amount when the Group or the Company has a legal or constructive obligation arising as a result of a past event, it is probable that an outflow of economic benefits will be required to settle the obligation and a reliable estimate can be made. Where the time value of money is material, provisions are stated at the present value of the expenditure to settle the obligation.

Where it is not probable that an outflow of economic benefits will be required, or the amount cannot be estimated reliably, the obligation is disclosed as a contingent liability, unless the probability of outflow of economic benefits is remote. Possible obligations, whose existence will only be confirmed by the occurrence or non-occurrence of one or more future events are also disclosed as contingent liabilities unless the probability of outflow of economic benefits is remote.

#### **Equity-settled share-based payment transactions**

### Share options granted to advisers

Share options issued in exchange for goods or services are measured at the fair value of the goods or services received, unless that fair value cannot be estimated reliably, in which case the goods or services received are measured by reference to the fair value of the share options granted. The fair values of the goods or services received are recognised as expenses, with a corresponding increase in equity (share option reserve), when the Group obtains the goods or when the counterparties render services, unless the goods or services qualify for recognition as assets.

When share options are exercised, the amount previously recognised in share option reserve will be transferred to other reserve within the equity. When the share options are forfeited after the vesting date or are still not exercised at the expiry date, the amount previously recognised in share option reserve will be transferred to other reserve within the equity.

### 3. 主要會計政策(續)

### 關連人士(續)

個別人士之近親家庭成員乃指該親屬成員在與實 體交易時預計可能影響或被影響之親屬成員。

### 其他撥備及或然負債

倘若本集團或本公司須就已發生之事件承擔法律 或推定責任,履行該責任而預期會導致含有經濟 效益之資源外流,並可作出可靠之估計,便會就 該時間或金額不定之其他負債計提撥備。如果貨 幣時間價值重大,則按預計履行責任所需開支之 現值列賬撥備。

倘若含有經濟效益之資源外流之可能性較低,或 是無法對有關金額作出可靠之估計,便會將該責 任披露為或然負債,但假如這類含有經濟效益之 資源外流之可能性極微則除外。須視乎某宗或多 宗未來事件是否發生才能確定存在與否之潛在責 任,亦會披露為或然負債,但假如這類含有經濟 效益之資源外流之可能性極微則除外。

#### 以股權結算股份支付交易

#### 授予顧問的購股權

為交換貨品或服務而發行的購股權按所取得之貨 品或服務的公允值計量,惟倘相關公允值不能可 靠估計,則所取得之貨品或服務參考授出之購股 權之公允值計量。所收取的貨品或服務的公允值 於本集團取得貨品或相對方提供服務時確認為開 支,相應的增加乃於權益(購股權儲備)確認,惟 相關貨品或服務合資格確認為資產則除外。

倘購股權獲行使,則先前於購股權儲備確認的金 額將轉撥至權益內的其他儲備。倘購股權於歸屬 日期後遭沒收或於屆滿日期仍尚未行使,則先前 於購股權儲備確認的金額將轉撥至權益內的其他 儲備。

綜合財務報表附註

For the year ended 30 September 2018 截至二零一八年九月三十日止年度

### CRITICAL ACCOUNTING JUDGEMENTS AND **KEY SOURCES OF ESTIMATION UNCERTAINTY**

In the application of the Group's accounting policies, which are described in note 3, the directors of the Company are required to make judgements, estimates and assumptions about the carrying amounts of assets and liabilities that are not readily apparent from other sources. The estimates and associated assumptions are based on historical experience and other factors that are considered to be relevant. Actual results may differ from these estimates.

#### **Key sources of estimation uncertainty**

(i) Useful lives and residual values of items of plant and equipment

In determining the useful lives and residual values of items of plant and equipment, the Group has to consider various factors, such as expected usage of the asset, expected physical wear and tear, the care and maintenance of the asset, and legal or similar limits on the use of the asset. The estimation of the useful life of the asset is based on the experience of the Group with similar assets that are used in a similar way. Additional depreciation is made if the estimated useful lives and/or the residual values of items of plant and equipment are different from previous estimation. Useful lives and residual values are reviewed, at each financial year end date based on changes in circumstances.

### (ii) Estimation of impairment loss recognised in respect of other receivables

The Group determines the impairment loss recognised in respect of other receivables based on objective evidence of impairment and historical loss experience such as past collection, credit history and ageing analysis of the individual balance of the counterparty.

### 4. 關鍵會計判斷及估計不明朗因素之主 要來源

應用載列於附註3之本集團會計政策時,本公司 董事須就未於其他來源明確顯示之資產及負債賬 面值作出判斷、估計及假設。有關估計及相關假 設乃根據過往經驗及其他視為相關之因素作出。 實際情況可能有別於該等估計。

### 估計不明朗因素之主要來源

(i) 廠房及設備項目之使用年期及殘值

於決定廠房及設備項目的使用年期及殘值 時,本集團考慮多項因素,包括資產的預期 使用情況、預期實物損耗及損毀、資產的維 修保養及資產受法律或類似限制使用。資產 使用年期的估算基於本集團對有類似用途 的類似資產的經驗得出。倘廠房及設備項目 的估計使用年期及/或殘值與以往估算有差 異,將計提額外折舊。使用年期及殘值於每 個財務年度終結日基於環境轉變作出審閱。

#### (ii) 估計其他應收款項之已確認減值虧損

本集團根據個別交易對手往來結餘之減值及 以往虧損經驗之客觀證據(如過往收回情況、 信貸記錄及賬齡分析),釐定確認其他應收 款項之減值虧損。

### 綜合財務報表附註

For the year ended 30 September 2018 截至二零一八年九月三十日止年度

### CRITICAL ACCOUNTING JUDGEMENTS AND **KEY SOURCES OF ESTIMATION UNCERTAINTY** (Continued)

#### **Key sources of estimation uncertainty (Continued)**

(iii) Valuation of available-for-sale investments

In the absence of current prices in an active market for similar unlisted equity securities, the Group determines the fair values by using valuation techniques based on information from a variety of sources, including the latest information of the available-for-sale investments.

The carrying amounts of the available-for-sale investments as at 30 September 2018 was HK\$57,733,160 (2017: HK\$143,634,340), further details of which are set out in note 18.

#### (iv) Valuation of unlisted bond investments

In the absence of current prices in active market for similar unlisted bonds, the Group determines the fair values by using discounted cash flow valuation technique with input not based on observable market data.

### (v) Income tax

The Group is subject to income taxes. Significant judgement is required in determining the provision for income taxes. There are many transactions and calculations for which the ultimate tax determination is uncertain during the ordinary course of the business. The Group recognises liabilities for anticipated tax audit issues based on estimates of whether additional taxes will be due. Where the final tax outcome of these matters is different from the amounts that were initially recorded, such differences will impact the income tax and deferred tax provisions in the period in which such determination is made.

### 4. 關鍵會計判斷及估計不明朗因素之主 要來源(續)

#### 估計不明朗因素之主要來源(續)

(iii) 可供出售投資之估值

於活躍市場並無類似非上市股本證券之現 行價格的情況下,本集團採用估值方法,按 照來自不同來源之資料釐定公允值,包括可 供出售投資之最近期資料。

於二零一八年九月三十日,可供出售投資 之賬面值為57,733,160港元(二零一七年: 143,634,340港元),有關進一步詳情載於附 註18。

#### (iv) 非上市债券投資之估值

於活躍市場並無類似非上市債券之現行價 格的情況下,本集團乃透過使用輸入數據並 非按可觀察市場數據計算之貼現現金流量 估值技術釐定公允值。

### (v) 所得税

本集團須繳納所得稅。確定所得稅撥備需作 出重大判斷。日常業務過程中多項交易及計 算並未確定最終税項。本集團根據是否將繳 到期額外税項之估計,就預期税務審核事宜 確認負債。倘該等事項的最終稅務結果與初 始入賬金額不同,有關差額將影響作出釐定 之有關期間的所得税及遞延税項撥備。

### 綜合財務報表附註

For the year ended 30 September 2018 截至二零一八年九月三十日止年度

### CRITICAL ACCOUNTING JUDGEMENTS AND **KEY SOURCES OF ESTIMATION UNCERTAINTY** (Continued)

#### **Key sources of estimation uncertainty (Continued)**

(vi) Valuation of suspended stocks securities

In the absence of current prices in active market of suspended stocks investments, the Group determines the fair values by using valuation techniques based on information from a variety of sources, including the latest information of the suspended stocks securities.

The total carrying amount of the suspended stocks securities as at 30 September 2018 was HK\$2,053,855 (2017: HK\$NiI).

#### 5. CAPITAL RISK MANAGEMENT

The Group manages its capital to ensure that entities in the Group will be able to continue as a going concern while maximising the return to stakeholders through the optimisation of the debt and equity balance. The Group's overall strategy remains unchanged from prior period.

The capital structure of the Group consists of debts, which included margin payables and interest-bearing borrowings as disclosed in notes 23 and 24 and equity attributable to equity holder of the Company, comprising issued share capital and reserves.

The directors of the Company review the capital structure on an annual basis. As part of this review, the directors consider the cost of capital and risks associated with each class of capital. Based on recommendations of the directors, the Group will balance its overall capital structure through payment of dividends, issue of debentures, new share issues and share buy-back.

### 4. 關鍵會計判斷及估計不明朗因素之主 要來源(續)

#### 估計不明朗因素之主要來源(續)

(vi) 暫停買賣股票證券之估值

於活躍市場並無暫停買賣股票投資之現行 價格的情況下,本集團採用估值方法,按照 來自不同來源之資料釐定公允值,包括暫停 買賣股票證券之最近期資料。

於二零一八年九月三十日,暫停買賣股票證 券之賬面總值為2,053,855港元(二零一七 年:零港元)。

#### 5. 資本風險管理

本集團管理其資本以確保本集團內之實體將能持 續營運,同時透過優化債務及權益結餘以將股東 回報擴至最大。本集團之整體策略較過往期間維 持不變。

本集團之資本架構包括債務(包括於附註23及24 披露之應付孖展款項及計息借貸)及本公司股權 持有人應佔權益(包括已發行股本及儲備)。

本公司董事每年審閱資本架構。在進行審閱時, 董事會考慮資本成本及各類別資本之相關風險。 根據董事之建議,本集團將透過派付股息、發行 債權證、發行新股及購回股份以平衡其整體資本 架構。

## 綜合財務報表附註

For the year ended 30 September 2018 截至二零一八年九月三十日止年度

### 6. FINANCIAL INSTRUMENTS

### (a) Categories of financial instruments

### 6. 金融工具

### (a) 金融工具之分類

		2018	2017
		二零一八年	二零一七年
		HK\$	HK\$
		港元	港元
Financial assets	財務資產		
Financial assets at FVTPL	按公允值計入損益處理之財務資產	465,607,032	627,113,409
Loan and receivables	貸款及應收款項		
- other receivables	一其他應收款項	162,038,591	163,790,117
Cash balances	現金結餘	56,862,337	52,151,520
		218,900,928	215,941,637
Available-for-sale investments	可供出售投資	57,733,160	143,634,340
		742,241,120	986,689,386
Financial liabilities	財務負債		
Other financial liabilities at	按攤銷成本列值之其他財務負債		
amortised cost			
– other payables	一其他應付款項	15,943,215	23,775,099
<ul><li>interest-bearing borrowings</li></ul>	一計息借貸	-	10,000,000
	H WILLY		
		15,943,215	33,775,099
		10,940,215	33,113,099

### 綜合財務報表附註

For the year ended 30 September 2018 截至二零一八年九月三十日止年度

#### FINANCIAL INSTRUMENTS (Continued)

### (b) Financial risk management objectives and policies

The Group's major financial instruments include available-for-sale investments, financial assets at FVTPL. other receivables, amount due from an available-forsale investment, bank balances, other payables and interest-bearing borrowings. Details of these financial instruments are disclosed in the respective notes. The risks associated with these financial instruments include market risk (currency risk, other price risk and interest rate risk), credit risk and liquidity risk.

The policies on how to mitigate these risks are set out below. The management manages and monitors these exposures to ensure appropriate measures are implemented on a timely and effective manner.

#### Market risk

#### (i) Currency risk

The Group's financial assets and financial liabilities are substantially denominated in Hong Kong dollar. Accordingly, the management considers the foreign exchange risk to the Group is not significant.

### (ii) Other price risk

The Group's available-for-sale investments and financial assets at FVTPL are measured at fair value at end of the reporting period. Therefore, the Group is exposed to security price risk. Management manages this exposure by maintaining a portfolio of investments with different risk profiles.

The sensitivity analyses below have been determined based on the exposure to equity price risks at the reporting date.

In respect of available-for-sale investments and financial assets at FVTPL, the following table demonstrates the impact on loss before tax, other comprehensive income and equity if the price had been 5% (2017: 5%) higher/lower.

### 6. 金融工具(續)

### (b) 財務風險管理目標及政策

本集團之主要金融工具包括可供出售投資、 按公允值計入損益處理之財務資產、其他應 收款項、應收可供出售投資款項、銀行結餘、 其他應付款項及計息借貸。該等金融工具之 詳情已於各自之附許披露。該等金融工具相 關之風險包括市場風險(貨幣風險、其他價 格風險及利率風險)、信貸風險及流動資金 風險。

下文載列如何降低該等風險之政策。管理層 管理及監控該等風險,以確保及時和有效地, 採取適當措施。

#### 市場風險

#### (i) 貨幣風險

本集團之財務資產及財務負債絕大部 分以港元計值。因此,管理層認為本集 **围所承擔之外匯風險並不重大。** 

#### (ii) 其他價格風險

本集團之可供出售投資及按公允值計 入損益處理之財務資產均以其於報告 期末之公允值計量。因此,本集團須承 擔證券價格風險。管理層以不同風險程 度之投資組合管理此項風險。

以下敏感度分析乃基於在報告日期承 受股本價格風險之持倉釐定。

就可供出售投資及按公允值計入損益 處理之財務資產而言,下表顯示倘價格 上升/下降5%(二零一七年:5%),對 除税前虧損、其他全面收益及股本之影 墾。

### 綜合財務報表附註

For the year ended 30 September 2018 截至二零一八年九月三十日止年度

### 6. FINANCIAL INSTRUMENTS (Continued)

### (b) Financial risk management objectives and policies (Continued)

Market risk (Continued)

(ii) Other price risk (Continued)

### 6. 金融工具(續)

(b) 財務風險管理目標及政策(續)

市場風險(續)

(ii) 其他價格風險(續)

		Carrying amount of equity/debt investments 股本/債務投資 之賬面值 HK\$ 港元	Decrease/ increase in loss before tax 除税前虧損 減少/增加 HK\$ 港元	Decrease/ increase in other comprehensive loss 其他全面虧損 減少/增加 HK\$ 港元	Increase/ decrease in equity 股本 增加/減少 HK\$ 港元
2018	二零一八年				
20.0	- <b>4</b> 771				
Available-for-sale investments	可供出售投資				
<ul> <li>unlisted securities</li> </ul>	一非上市證券	57,733,160	-	2,886,658	2,886,658
Financial assets at FVTPL	按公允值計入損益處理之 財務資產				
<ul> <li>listed securities</li> </ul>	一上市證券	345,307,032	17,265,352	-	17,265,352
<ul> <li>bond investments</li> </ul>		120,300,000	6,015,000		6,015,000
		Carrying		Decrease/	
		amount of	Decrease/	in other	Increase/
		equity/debt	increase in	comprehensive	decrease in
		investments	loss before tax	loss	equity
		股本/債務投資	除税前虧損	其他全面虧損	股本
		之賬面值	減少/增加	減少/増加	增加/減少
		HK\$ 港元	HK\$ 港元	HK\$ 港元	HK\$ 港元
		/6/0	/6/0	/6/0	/6/0
2017	二零一七年				
Available-for-sale investments	可供出售投資				
- unlisted securities	一非上市證券	143,634,340	-	7,181,717	7,181,717
Financial assets at FVTPL	按公允值計入損益處理之 財務資產				
<ul> <li>listed securities</li> </ul>	-上市證券	525,113,409	26,255,670	_	26,255,670
<ul> <li>bond investments</li> </ul>	一債券投資	102,000,000	5,100,000	_	5,100,000

### 綜合財務報表附註

For the year ended 30 September 2018 截至二零一八年九月三十日止年度

#### FINANCIAL INSTRUMENTS (Continued)

### (b) Financial risk management objectives and policies (Continued)

Market risk (Continued)

#### (ii) Other price risk (Continued)

The sensitivity analysis indicates the instantaneous change in the Group's profit after tax (and retained profits/accumulated losses) and other components of consolidated equity that would arise assuming that the changes in the market price or other relevant risk variables had occurred at the end of the reporting period and had been applied to remeasure those financial instruments held by the Group which expose the Group to price risk at the end of the reporting period. It is also assumed that none of the Group's available-for-sale investments would be considered impaired as a result of the decrease in the relevant market price or other relevant risk variables, and that all other variables remain constant.

#### (iii) Interest rate risk

Interest rate risk relates to the risk that the fair value or cash flows of a financial instrument will fluctuate because of changes in market interest rates.

The Group is exposed to fair value interest rate risk for changes in market interest rates through its investments in debt securities and interest bearing borrowings. Change in interest rates may affect the value of the debt securities and interest bearing borrowings and therefore result in a potential gain or loss to the Group.

The Group is also exposed to cash flow interest rate risk for changes in market interest rates through its deposits at floating interest rates, which are subject to variable interest rates. There would have been no significant impact on the Group's post-tax loss for the year.

### 6. 金融工具(續)

### (b) 財務風險管理目標及政策(續)

市場風險(續)

#### (ii) 其他價格風險(續)

敏感度分析顯示,假設市場價格或其他 相關風險變量於報告期末發生變動,並 已應用於重新計量該等由本集團於報 告期末持有並因此令本集團面臨價格 風險之金融工具,則本集團除稅後盈利 (及保留盈利/累計虧損)及綜合權益 的其他組成部分將會出現即時變動。其 亦假設本集團之可供出售投資概無因 相關市場價格或其他相關風險變量減 少而被視為減值,同時所有其他變量維 持不變。

#### (iii) 利率風險

利率風險指金融工具的公允值或現金 流量因市場利率變動而波動的風險。

本集團因其債務證券投資及計息借貸 而面臨因市場利率變動而產生的公允 值利率風險。利率變動可能影響債務證 券及計息借貸的價值並因而導致本集 團產生潛在收益或虧損。

本集團亦因其浮息存款而面臨因市場 利率變動而產生的現金流量利率風險。 本集團的年內除稅後虧損不會受到重 大影響。

### 綜合財務報表附註

For the year ended 30 September 2018 截至二零一八年九月三十日止年度

#### 6. FINANCIAL INSTRUMENTS (Continued)

### (b) Financial risk management objectives and policies (Continued)

#### Credit risk

The Group's maximum exposure to credit risk in the event of the counterparties failure to perform their obligations as at 30 September 2018 in relation to each class of financial assets is the carrying amount of those assets as stated in the consolidated statement of financial position. In order to minimise the credit risk, the Group regularly reviews the recoverable amount of each individual financial assets at the end of the reporting period to ensure that adequate impairment losses are made for irrecoverable amounts. In this regard, the directors of the Company consider that the Group's credit risk is significantly reduced.

The Group has concentration risk as 43% (2017: 51%) and 81% (2017: 80%) of the total prepayments, deposits and other receivables was due from the largest counterparty and the 6 (2017: 4) largest counterparties respectively as at the end of the reporting period.

The credit risk on cash at banks is limited because the counterparties are banks with high credit ratings.

#### Liquidity risk

The Group's objective is to maintain a balance between continuity of funding and flexibility through the use of internal funding. The Group's exposure to liquidity risk is minimal.

### 6. 金融工具(續)

### (b) 財務風險管理目標及政策(續)

#### 信貸風險

倘交易對手於二零一八年九月三十日未能 履行彼等之責任,則本集團就每類財務資產 而須承受之最大信貸風險為已於綜合財務 狀況表呈列之資產之賬面值。為使信貸風險 減至最低,於報告期末,本集團定期評估每 項個別財務資產之可收回款額,以確保就不 可收回款額作出足夠之減值虧損。就此而言, 本公司董事認為本集團之信貸風險已大幅 降低。

由於報告期末應收最大交易對手及6個(二 零一七年:4個)最大交易對手之款項佔預付 款項、按金及其他應收款項總額分別為43% (二零一七年:51%)及81%(二零一七年: 80%),故本集團有集中風險。

由於交易對手為高信貸評級的銀行,故銀行 現金信貸風險有限。

### 流動資金風險

本集團之目標為透過利用內部資金,維持資 金持續供應及靈活性之平衡。本集團承擔之 流動資金風險極低。

### 綜合財務報表附註

For the year ended 30 September 2018 截至二零一八年九月三十日止年度

### 6. FINANCIAL INSTRUMENTS (Continued)

### (b) Financial risk management objectives and policies (Continued)

### Maturity analysis

The following table details the Group's remaining contractual maturities for its financial liabilities as at 30 September 2018 and 2017. The table has been drawn up based on the undiscounted cash flows of financial liabilities based on the earliest date on which the Group is required to pay.

#### 2018

### 6. 金融工具(續)

### (b) 財務風險管理目標及政策(續)

### 到期日分析

下表詳列本集團之財務負債於二零一八年 及二零一七年九月三十日之剩餘合約到期 情況。下表乃根據財務負債之未貼現現金流 量而開列,該等財務負債乃根據本集團須付 款之最早日期分類。

### 二零一八年

		On demand/ within one year 按要求/ 一年內 HK\$ 港元	One year to two years 一年至兩年 HK\$ 港元	Over two years 超過兩年 HK\$ 港元	Total contractual undiscounted cash flow 合約未貼現 現金流量總額 HK\$ 港元	Carrying amount 賬面值 HK\$ 港元
Other payables	其他應付款項	15,943,215	_	_	15,943,215	15,943,215

二零一七年 2017

		On			Total	
		demand/	One year		contractual	
		within	to	Over	undiscounted	Carrying
		one year	two years	two years	cash flow	amount
		按要求/			合約未貼現	
		一年內	一年至兩年	超過兩年	現金流量總額	賬面值
		HK\$	HK\$	HK\$	HK\$	HK\$
		港元	港元	港元	港元	港元
Other payables	其他應付款項	23,775,099	_	_	23,775,099	23,775,099
Interest-bearing borrowings	計息借貸	850,000	10,850,000	-	11,700,000	10,000,000
		24,625,099	10,850,000	_	35,475,099	33,775,099

### 綜合財務報表附註

For the year ended 30 September 2018 截至二零一八年九月三十日止年度

#### 6. FINANCIAL INSTRUMENTS (Continued)

#### (c) Fair Value

The fair value of financial assets and financial liabilities are determined as follows:

- the fair value of financial assets and financial liabilities with standard terms and conditions and traded on active liquid markets are determined with reference to quoted market bid prices and ask prices respectively;
- the fair value of financial assets suspended from trading are determined in accordance with generally accepted pricing models based on comparable companies method or net asset value method based on reliable estimates of forecasted performance of the assets with reference to market similar product: and
- the fair value of other financial assets and financial liabilities are determined in accordance with generally accepted pricing models based on discounted cash flow analysis based on reliable estimates of future cash flows and discount rate estimated with reference to market similar products and other relevant market information.

The carrying amounts of financial assets and financial liabilities at amortised cost reported in the consolidated statement of financial position of the Group approximate their fair values due to their immediate or short-term maturities.

The following table presents the carrying value of financial instruments measured at fair value at end of the reporting period across the three levels of the fair value hierarchy defined in HKFRS 13, Fair Value Measurement, with the fair value of each financial instrument categorised in its entirety based on the lowest level of input that is significant to that fair value measurement. The levels are defined as follows:

- Level 1: fair values measured using only Level 1 inputs, i.e. unadjusted quoted prices in active markets for identical assets or liabilities at the measurement date:
- Level 2: fair values measured using Level 2 inputs, i.e. observable inputs which fail to meet Level 1, and not using significant unobservable inputs. Unobservable inputs are inputs for which market data are not available: and
- Level 3: fair values measured using significant unobservable inputs.

### 6. 金融工具(續)

### (c) 公允值

財務資產及財務負債之公允值釐定如下:

- 具有標準條款及條件並於活躍流動市 場買賣之財務資產及財務負債之公允 值乃分別參考所報市場買入價及沽盤 價釐定;
- 暫停買賣的財務資產之公允值乃根據 公認的價格模型(基於可資比較公司法) 或資產淨值法(基於經參考市場類似產 品對資產預期表現作出的可靠估計)釐 定;及
- 其他財務資產及財務負債之公允值根 據公認價格模型(基於經參考市場類似 產品及其他相關市場資訊估計的可靠 未來現金流量估計及折現率作出的折 現現金流量分析)釐定。

由於財務資產及財務負債於即時或短時間 內到期,本集團綜合財務狀況表內按攤銷成 本呈報的財務資產及財務負債之賬面值與 其公允值相若。

下表按香港財務報告準則第13號「公允值計 量」所界定的三個公允值層級列示了以公允 值計量的金融工具於報告期末的賬面值,而 各金融工具之公允值以對該公允值計量屬 重要之最低等級輸入數據而整體分類。三個 層級定義如下:

- 第一級:僅以第一級輸入數據計量公允 值,即相同資產或負債於計量日期之活 躍市場未經調整報價;
- 第二級:以第二級輸入數據計量公允 值,即未能符合第一級規定之可觀察輸 入數據,以及不使用重大不可觀察輸入 數據。不可觀察輸入數據即不可取得市 場數據之輸入數據;及
- 第三級:以重大不可觀察輸入數據計量 公允值。

## 綜合財務報表附註

For the year ended 30 September 2018 截至二零一八年九月三十日止年度

### 6. FINANCIAL INSTRUMENTS (Continued)

(c) Fair value (Continued)

### 6. 金融工具(續)

(c) 公允值(續)

		20	)18	
		二零	一八年	
	Level 1	Level 2	Level 3	Total
	第一級	第二級	第三級	總額
	HK\$	HK\$	HK\$	HK\$
	港元	港元	港元	港元
按公允值計入捐益				
	343.253.177	_	2.053.855	345,307,032
	-	_		120,300,000
			,,,,,,,,,,,,,,,,,,,,,,,,,,,,,,,,,,,,,,,	,,,,,,,,,,,,,,,,,,,,,,,,,,,,,,,,,,,,,,,
可供出售之財務資產				
一非上市證券	_	30,000,000	27,733,160	57,733,160
	343,253,177	30,000,000	150,087,015	523,340,192
				Total
				總額
	•	•	•	HK\$
	港元	港元	港元	港元
12 - 4 - 4 - 1 - 1 - 1 - 1				
按公允值計入損益				
按公允值計人損益 處理之財務資產				
	525,113,409	_	_	525,113,409
處理之財務資產	525,113,409 -	_ _	- 102,000,000	525,113,409 102,000,000
處理之財務資產 一上市證券 一債券投資	525,113,409 –	- -	_ 102,000,000	
處理之財務資產 一上市證券 一債券投資 可供出售之財務資產	525,113,409	- -		102,000,000
處理之財務資產 一上市證券 一債券投資	525,113,409 - -	-	_ 102,000,000 143,634,340	
		第一級	Level 1	第一級 第二級 第三級 HK\$ HK\$ HK\$

### 綜合財務報表附註

For the year ended 30 September 2018 截至二零一八年九月三十日止年度

### 6. FINANCIAL INSTRUMENTS (Continued)

### (c) Fair value (Continued)

Some of the Group's financial assets are measured at fair value at the end of each reporting period. The following table gives information about how the fair values of these financial assets are determined (in particular, the valuation technique(s) and inputs used).

### 6. 金融工具(續)

### (c) 公允值(續)

本集團若干財務資產乃以各報告期末之公 允值計量。下表提供釐定該等財務資產公允 值之資料(具體而言,所使用估值技術及輸 入數據)。

Financial assets 財務資產	<b>2018</b> 二零一八年 HK\$ 港元	Fair value hierarchy 公允值級別	Valuation technique(s) 估值技術	Significant unobservable inputs 重大不可觀察 輸入數據	Range 範圍	Relationships of unobservable inputs to fair value 不可觀察輸入 數據與公允值之關係
Financial assets at FVTPL 按公允值計入損益處理之 財務資產						
Listed securities other than suspended stocks 上市證券 (暫停買賣股票除外)	343,253,177 (2017: 525,113,409) 343,253,177 (二零一七年: 525,113,409)	Level 1 第一級	Quoted bid price 所報買入價	N/A 不適用	N/A 不適用	N/A 不適用
Suspended stocks of listed securities 上市證券之暫停買賣股票	2,053,855 (2017: Nil) 2,053,855 (三零一七年: 無)	Level 3 第三級	Comparable companies method 可比公司法	Discount for lack of marketability 缺乏適銷性貼現	40% (2017: Nii) 40% (二零一七年:無)	The higher the discount for lack of marketability of capital, the lower the fair value 缺乏資本適銷性貼現越大、公允值越小
				Price-to-book ratio 市賬率	0.28-0.83 (2017: Nil) 0.28-0.83 (二零一七年:無)	The higher the price-to-book ratio, the higher the fair value 市賬率越大·公允值越大
				Price-to-earnings ratio 市盈率	2.94 (2017: Nil) 2.94(二零一七年:無)	The higher the price-to-earnings ratio, the higher the fair value 市盈率越大·公允值越大
				Enterprise value-to-sales ratio 企業價值對銷售額比率	0.33 (2017: Nii) 0.33(二零一七年:無)	The higher the enterprise value-to-sales ratio the higher the fair value 企業價值對銷售額比率越大、公允值越大
	Nil (2017: Nil) 無 (二零一七年: 無)	Level 3 第三級	Net asset value method 資產淨值法	Discount for lack of marketability 缺乏適銷性貼現	40% (2017: Nil) 40% (二零一七年:無)	The higher the discount for lack of marketability of capital, the lower the fair value 缺乏資本適銷性貼現越大、公允值越小

### 綜合財務報表附註

For the year ended 30 September 2018 截至二零一八年九月三十日止年度

### 6. FINANCIAL INSTRUMENTS (Continued)

### (c) Fair value (Continued)

### 6. 金融工具(續)

(c) 公允值(續)

Financial assets 財務資產	<b>2018</b> 二零一八年 HK\$ 港元	Fair value hierarchy 公允值級別	Valuation technique(s) 估值技術	Significant unobservable inputs 重大不可觀察 輸入數據	Range 範圍	Relationships of unobservable inputs to fair value 不可觀察輸入數據與公允值之關係
Bond investments 債券投資	120,300,000 (2017: 102,000,000) 120,300,000 (二零一七年: 102,000,000)	Level 3 第三級	Discounted cash flow 貼現現金流	Discount rate 貼現率	4.31% to 12.90% (2017: 11.78% to 15.30%) 4.31%至12.90% (二零一七年: 11.78%至15.30%)	The higher the discount rate the lower the fair value 貼現率越大·公允值越小
Available-for-sale financial assets 可供出售之財務資産 Unlisted securities	27,733,160	Level 3	Discounted cash flow	Free cash flow	N/A	The higher the free cash
非上市證券	(2017: 143,634,340) 27,733,160 (二零一七年 143,634,340)	第三級	貼現現金流	自由現金流	不適用	flow, the higher the fair value 自由現金流越大·公允值越大
				Weighted average cost of capital 加權平均資本成本	14% to 18% (2017: 11% to 21.41%) 14%至18% (二零一七年: 11%至21.41%)	The higher the weighted average cost of capital, the lower the fair value 加權平均資本成本越大、公允值越小
				Discount for lack of marketability 缺乏適銷性貼現	18.10% to 20.32% (2017: 18.10% to 20.32%) 18.10%至20.32% (二零一七年: 18.10%至20.32%)	The higher the discount for lack of marketability of capital, the lower the fair value 缺乏資本適銷性貼現越大,公允值越小
	30,000,000 (2017: Nil) 30,000,000 (二零一七年: 無)	Level 2 第二級	Market approach 市場法	N/A 不適用	N/A 不適用	N/A 不適用

During the Year, suspended stocks of listed securities with carrying value of HK\$2,053,855 as at 30 September 2018 were transferred from Level 1 to Level 3 and unlisted securities of available-for-sale financial assets of HK\$30,000,000 were transferred from Level 3 to Level 2. There were no other transfers between Level 1 and Level 2 and no transfers into or out of Level 3 fair value measurements. The Group's policy is to recognise transfers between levels of fair value hierarchy as at the end of the reporting period in which they occur.

於本年度,於二零一八年九月三十日,賬面 值2,053,855港元之上市證券之暫停買賣股 票由第一級轉入第三級及30,000,000港元之 可供出售之財務資產之非上市證券由第三 級轉入第二級。第一級與第二級公允值計量 之間並無其他轉撥,亦無任何第三級公允值 計量之轉入或轉出。本集團之政策為於出現 轉撥之報告期末確認公允值等級各級之間 的轉撥。

### 綜合財務報表附註

For the year ended 30 September 2018 截至二零一八年九月三十日止年度

### 6. FINANCIAL INSTRUMENTS (Continued)

### (c) Fair value (Continued)

The reconciliation of Level 3 financial assets is as follows:

### 6. 金融工具(續)

(c) 公允值(續)

第三級財務資產之對賬如下:

		2018	2017
		二零一八年	二零一七年
		HK\$	HK\$
		港元	港元
At beginning of the year	於年初	245,634,340	233,021,080
Additions	添置	60,000,000	34,500,000
Disposals/redemptions	出售/贖回	(90,736,000)	(30,187,080)
Imputed interest of bonds	債券之應計利息	5,121,000	_
Gain/(loss) on fair value change	公允值變動收益/(虧損)	2,579,000	(4,029,941)
Impairment	減值	(44,565,180)	(42,022,660)
Reclassification of investment due to	由於部分出售而		
partial disposal	重新分類投資	_	54,352,941
Transfer from Level 1	轉自第一級	2,053,855	_
Transfer to Level 2	轉至第二級	(30,000,000)	_
-			
At end of the year	於年末	150,087,015	245,634,340

### 7. TURNOVER

### 7. 營業額

The amount of each significant category of turnover is as follows:

各項重大營業額類別的金額如下:

		2018	2017
		二零一八年	二零一七年
		HK\$	HK\$
		港元	港元
Continuing operations	持續經營業務		
Net realised loss on financial assets	按公允值計入損益處理之財務資產之		
at FVTPL	已變現虧損淨額	(153,675,363)	(356,303,360)
Net unrealised loss on financial assets	按公允值計入損益處理之財務資產之	, , , ,	, , ,
at FVTPL	未變現虧損淨額	(41,166,191)	(169,172,424)
Dividend income from investments	投資上市證券之股息收入		
in listed securities		82,291	159,889
Interest income on amounts due from	應收投資公司款項之利息收入		
investee companies		5,602,524	4,893,385
Bank and bond interest income	銀行及債券利息收入	9,402,527	4,250,788
		(179,754,212)	(516,171,722)
<del>- / ///                               </del>		(,,,,	(===, ===, ===)
Discontinued operation	終止經營業務		
Interest income on amount due from	應收一間聯營公司款項之利息收入		
an associate		_	1,345,813

### 綜合財務報表附註

For the year ended 30 September 2018 截至二零一八年九月三十日止年度

#### TURNOVER (Continued)

Among the net unrealised loss on financial assets at FVTPL, a gain of HK\$2,579,000 (2017: loss of HK\$4,300,000) was related to the bond investments which were designated as financial assets at FVTPL.

The amount of change in fair value of these bonds that was attributable to change in credit risk of the issuers was HK\$3.652.000. It was determined as the amount of change in fair value that was not attributable to change in market conditions that gave rise to market risk.

#### 8. SEGMENT INFORMATION

The Group identifies operating segments and prepares segment information based on the regular reports reviewed by the chief operating decision maker for decisions about resources allocated to the Group's business components and for the review of the performance of those components.

The principal activity of the Group is investment in listed and unlisted companies. Interest in an associate was regarded as discontinued operation. The Group has identified the operating and reportable segments as follows:

Investment in financial assets at FVTPI

Investments in listed securities and unlisted bonds

Investment in available-for-sale investments

Investments in unlisted securities

Plant and equipment, tax recoverable, accruals, interestbearing borrowings and certain amount of prepayments, deposits and other receivables and cash and cash equivalents, were not allocated to segment.

### 7. 營業額(續)

按公允值計入損益處理之財務資產之未變現淨虧 損額中,收益2.579,000港元(二零一七年:虧損 4,300,000港元)乃與指定為按公允值計入損益處 理之財務資產之債券投資有關。

由於發行人的信貸風險變動而導致該等債券的公 允價變動金額為3,652,000港元。該變動已釐定為 非因市場環境有變而產生市場風險所出現的公允 價變動。

#### 8. 分部資料

本集團識別經營分部,並根據主要經營決策者就 本集團業務組成部分之資源分配作決定及檢討該 等組成部分之表現審閱之定期報告編製分部資料。

本集團之主要業務為投資上市及非上市公司。於 一間聯營公司之權益被視為終止經營業務。本集 團已識別以下營運及可申報分部:

投資按公允值 計入損益處理之 於上市證券及 非上市债券之投資

財務資產

投資可供出售投資 - 於非上市證券之投資

廠房及設備、可收回税項、應計費用、計息借貸及 若干預付款項、按金及其他應收款項以及現金及 現金等價物並無分配至分部。

## 綜合財務報表附註

For the year ended 30 September 2018 截至二零一八年九月三十日止年度

### 8. **SEGMENT INFORMATION** (Continued)

### 8. 分部資料(續)

			For the year ended 30	September 2018	
			截至二零一八年九月	三十日止年度	
		Investment in	Investment in		
		financial assets	available-for-		
		at FVTPL	sale investments	Unallocated	Total
		投資按公允值			
		計入損益處理之	投資		
		財務資產	可供出售投資	未分配	總計
		HK\$	HK\$	HK\$	HK\$
		港元	港元	港元	港元
Segment revenue	分部收益	(185,358,317)	5,602,524	1,581	(179,754,212)
Administrative expenses	行政費用	_	_	(29,403,919)	(29,403,919)
Impairment losses on	可供出售投資減值虧損				
available-for-sale investments		-	(41,795,121)	-	(41,795,121)
Segment result	分部業績	(185,358,317)	(36,192,597)	(29,402,338)	(250,953,252)
Other income	其他收入	_	8,164,000	(17,694)	8,146,306
Finance cost	融資成本	(615,048)	-	(1,000,000)	(1,615,048)
Loss before tax	除税前虧損	(185,973,365)	(28,028,597)	(30,420,032)	(244,421,994)
Income tax expense	所得税開支	-		-	_
Loss for the year	本年度虧損	(185,973,365)	(28,028,597)	(30,420,032)	(244,421,994)
Segment assets	分部資產	491,111,136	198,420,956	61,965,161	751,497,253
Segment liabilities	分部負債	7,060,552	_	8,882,663	15,943,215
Other segment information	其他分部資料				
Net realised loss on financial assets	按公允值計入損益處理之				
at FVTPL	財務資產之已變現虧損淨額	(153,675,363)	_	-	(153,675,363)
Net unrealised loss on financial	按公允值計入損益處理之				
assets at FVTPL	財務資產之未變現虧損淨額	(41,166,191)	-	-	(41,166,191)
Interest income	利息收入	9,400,946	5,602,524	1,581	15,005,051
Depreciation of plant and equipment	廠房及設備折舊	-	_	9,858,500	9,858,500

## 綜合財務報表附註

For the year ended 30 September 2018 截至二零一八年九月三十日止年度

### 8. **SEGMENT INFORMATION** (Continued)

### 8. 分部資料(續)

For the year ended 30 September 2017 截至二零一七年九月三十日止年度

	町王──令──七十ル月二十口止十戌							
		Investment in	Investment in					
		financial assets	available-for-sale		Continuing	Discontinued		
		at FVTPL	investments	Unallocated	operations	operation	Total	
		投資按公允值						
		計入損益處理之	投資可供出售					
		財務資產	投資	未分配	持續經營業務	終止經營業務	總計	
		HK\$	HK\$	HK\$	HK\$	HK\$	HK\$	
		港元	港元	港元	港元	港元	港元	
Segment revenue	分部收益	(521,075,895)	4,893,385	10,788	(516,171,722)	1,345,813	(514,825,909)	
Administrative expenses	行政費用	_	_	(28,383,914)	(28,383,914)	_	(28,383,914)	
Impairment losses on	可供出售投資減值			, , , , , , , , , , , , , , , , , , ,	, , , ,		, , , ,	
available-for-sale	虧損							
investments		_	(41,864,660)	_	(41,864,660)	_	(41,864,660)	
Segment result	分部業績	(521,075,895)	(36,971,275)	(28,373,126)	(586,420,296)	1,345,813	(585,074,483)	
Other income	其他收入	_	5,000,000	_	5,000,000	15,337,796	20,337,796	
Share-based payment	以股份為基準之付款	_	_	(3,881,200)	(3,881,200)	_	(3,881,200)	
Finance cost	融資成本	(8,585,269)	_	_	(8,585,269)	_	(8,585,269)	
Share of results of	應佔一間聯營公司	(=,===,==,			(2,222, 22)		(=,===,==,	
an associate	業績	-	-	-	-	(748,660)	(748,660)	
(Loss)/profit before tax	除税前(虧損)/盈利	(529,661,164)	(31,971,275)	(32,254,326)	(593,886,765)	15,934,949	(577,951,816)	
Income tax expense	所得税開支	(9,843,716)	(31,371,273)	(32,234,320)	(9,843,716)	(222,000)	(10,065,716)	
——————————————————————————————————————	M10.7000	(0,010,710)			(0,010,110)	(222,000)		
(Loss)/profit for the year	本年度(虧損)/盈利	(539,504,880)	(31,971,275)	(32,254,326)	(603,730,481)	15,712,949	(588,017,532)	
Segment assets	分部資產	644,918,409	289,219,612	79,883,169	1,014,021,190	_	1,014,021,190	
Segment liabilities	分部負債	13,499,647		20,275,452	33,775,099	_	33,775,099	
Other comment information	甘山八面次剉							
Other segment information	其他分部資料							
Net realised loss on financial	按公允值計入損益處理							
assets at FVTPL	之財務資產之已變現	(050,000,000)			(050,000,000)		(0.50,000,000)	
N. C. P. LI	虧損淨額	(356,303,360)	_	_	(356,303,360)	_	(356,303,360)	
Net unrealised loss on	按公允值計入損益處理							
financial assets at FVTPL	之財務資產之未變現				(100 1		(400 :=== ::::	
	虧損淨額	(169,172,424)	_	<del>-</del>	(169,172,424)	_	(169,172,424)	
Interest income	利息收入	4,240,000	4,893,385	10,788	9,144,173	1,345,813	10,489,986	
Depreciation of plant and	廠房及設備折舊							
equipment		_	-	10,907,587	10,907,587	_	10,907,587	

### 綜合財務報表附註

For the year ended 30 September 2018 截至二零一八年九月三十日止年度

### 8. **SEGMENT INFORMATION** (Continued)

The Group's operations and specified non-current assets are located in Hong Kong.

Given that the nature of the Group's operation is investment holding, there was no information regarding major customers as determined by the Group.

### 8. 分部資料(續)

本集團之營運及特定非流動資產乃位於香港。

基於本集團的營運性質為投資控股,因此並無有 關本集團確認為主要客戶的資料。

### 9. OTHER INCOME, NET

### 9. 其他收入淨額

<b>Discontinued operation</b> Gain on disposal of a subsidiary	<b>終止經營業務</b> 出售一間附屬公司之收益		15,337,796
		8,146,306	5,000,000
other receivables, fiet	关IB版权外界分缺	(10,000)	
Written-off of other payables and other receivables, net	撇銷其他應付款項及 其他應收款項淨額	(18,000)	
Sundry income	雜項收入	306	-
investment		8,164,000	5,000,000
Gain on disposal of available-for-sale	出售可供出售投資之收益		
Continuing operations	持續經營業務		
		港元	港元
		HK\$	HK\$
		二零一八年	二零一七年
		2018	2017

### **10. FINANCE COST**

### 10. 融資成本

		2018 二零一八年 HK\$ 港元	2017 二零一七年 HK\$ 港元
Continuing operations Interest expenses on borrowings:	<b>持續經營業務</b> 借貸之利息開支: 一孖展賬戶	C4E 049	0 505 260
<ul><li>margin accounts</li><li>bond payables</li></ul>	一應付債券	615,048 1,000,000	8,585,269 –
		1,615,048	8,585,269

### 綜合財務報表附註

For the year ended 30 September 2018 截至二零一八年九月三十日止年度

#### 11. LOSS BEFORE TAX

### 11. 除税前虧損

The Group's loss before tax has been arrived at after charging:

本集團之除税前虧損已扣除:

		<b>2018</b> 二零一八年 <b>HK\$</b> 港元	2017 二零一七年 HK\$ 港元
Continuing operations	持續經營業務		
Directors' emoluments	董事酬金	1,500,000	1,293,333
Staff costs	員工成本	1,000,000	,,
<ul> <li>Salaries, allowances and other benef</li> </ul>	its 一薪金、津貼及其他福利	2,871,898	2,528,048
- MPF Scheme contributions	一強積金計劃供款	80,518	68,085
Total staff costs	總員工成本	4,452,416	3,889,466
Auditor's remuneration	核數師酬金	550,000	550,000
Depreciation of plant and equipment	廠房及設備折舊	9,858,500	10,907,587
Interest on margin payables	應付孖展款項之利息	615,048	8,585,269
Bond interest expenses	債券利息開支	1,000,000	_
Operating lease rentals	經營租約之租金	134,200	22,000
Donation	捐款	3,151,413	88,000

### 12. INCOME TAX EXPENSE

### 12. 所得税開支

(a) The amount of taxation expenses charged to the consolidated statement of profit or loss represents:

(a) 自綜合損益表扣除之税項開支指:

		<b>2018</b> 二零一八年 <b>HK\$</b> 港元	2017 二零一七年 HK\$ 港元
Continuing operations	持續經營業務		
Current tax expense	即期税項開支	_	_
Deferred tax expense	遞延税項開支	-	9,843,716
		_	9,843,716
Discontinued operation	終止經營業務		
Current tax expense	即期税項開支	_	222,000
Deferred tax expense	遞延税項開支	-	
		_	222,000

### 綜合財務報表附註

For the year ended 30 September 2018 截至二零一八年九月三十日止年度

### 12. INCOME TAX EXPENSE (Continued)

### (a) (Continued)

Hong Kong Profits Tax is arrived at 16.5% on the estimated assessable profits for the Year 2018 and 2017.

The income tax for the Year 2018 and 2017 can be reconciled to the loss before tax per the consolidated statement of profit or loss as follows:

### 12. 所得税開支(續)

### (a) (續)

香港利得税乃按二零一八及二零一七年度 之估計應課税盈利以16.5%計算。

二零一八及二零一七年度之所得税可與綜 合損益表之除税前虧損對賬如下:

		2018 二零一八年 HK\$ 港元	2017 二零一七年 HK\$ 港元
Continuing operations Loss before tax	<b>持續經營業務</b> 除稅前虧損	(244,421,994)	(593,886,765)
Nominal tax at domestic income tax rate of 16.5% (2017: 16.5%)  Tax effect of income not taxable for	按本地所得税率16.5%計算之名義税項 (二零一七年:16.5%) 毋須課税收入之税務影響	(40,329,629)	(97,991,317)
tax purpose Tax effect of expenses not deductible	不可扣税支出之税務影響	(1,360,893)	(17,125,309)
for tax purpose Tax effect of temporary differences	未確認暫時差額之税務影響	7,857,119	26,728,483
not recognised  Tax effect of origination and reversal	產生及撥回暫時差額之稅務影響	1,820,488	(3,124)
of temporary differences  Tax effect of tax losses not recognised		32,193,520	19,370,218 78,864,765
Tax effect of prior years' unrecognised tax loss utilised in the year	本年度動用過往年度未確認之 税項虧損之税務影響	(180,605)	_
Income tax expense	所得税開支	_	9,843,716
Discontinued operation Profit before tax	<b>終止經營業務</b> 除税前盈利	_	15,934,949
Nominal tax at domestic income tax	按本地所得税率16.5%計算之名義税項		10,001,010
rate of 16.5% (2017: 16.5%) Tax effect of share of results of	(二零一七年:16.5%) 應佔一間聯營公司業績之税務影響	-	2,629,266
an associate  Tax effect of income not taxable for	毋須課税收入之税務影響 	-	123,529
tax purpose	AT AN	-	(2,530,795)
Income tax expense	所得税開支	_	222,000

### 綜合財務報表附註

For the year ended 30 September 2018 截至二零一八年九月三十日止年度

### 12. INCOME TAX EXPENSE (Continued)

(a) (Continued)

At the end of the reporting period, the Group had unused tax losses of HK\$796,285,063 (2017: HK\$602,267,391) available for offset against future profits. No deferred tax asset has been recognised in respect of the unused tax losses due to the unpredictability of future profits stream.

(b) The component of deferred tax liabilities (assets) recognised in the consolidated statement of financial position and the movements during the Year 2018 and 2017 are as follows:

### 12. 所得税開支(續)

(a) (續)

於報告期末,本集團之未動用税項虧損為796,285,063港元(二零一七年:602,267,391港元),可供抵銷未來盈利。由於未能預測未來盈利流,故並無就未動用税項虧損確認遞延税項資產。

(b) 於二零一八及二零一七年度,於綜合財務狀 況表確認之遞延税項負債/(資產)部分及 變動載列如下:

		Net unrealised		
		gain/(loss) on		
		financial assets	Unused tax	
		at FVTPL	losses	Total
		按公允值計入		
		損益處理之財務		
		資產之未變現		
		收益/(虧損)	未動用税項	
		淨額	虧損	總計
		HK\$	HK\$	HK\$
		港元	港元	港元
Continuing operations	持續經營業務			
At 30 September 2016	於二零一六年九月三十日	20,509,355	(30,353,071)	(9,843,716)
Credited to profit or loss for the year	計入本年度損益	(20,509,355)	30,353,071	9,843,716
At 30 September 2017	於二零一七年九月三十日	_	_	_
Charged to profit or loss for the year	自本年度損益扣除	-	-	
At 30 September 2018	於二零一八年九月三十日	_	_	_

綜合財務報表附註

For the year ended 30 September 2018 截至二零一八年九月三十日止年度

#### 13. DISCONTINUED OPERATION

On 21 December 2016, the Company and an independent third party (the "Counterparty") entered into a formal sale and purchase agreement, pursuant to which the Company sold 34 shares or 34% of the share capital of Kendervon Profits Inc. ("Kendervon") to the Counterparty. Upon completion of the aforesaid transaction on 31 December 2016, the Company's shareholding in Kendervon decreased to 66% and the Counterparty held 34% equity interest in Kendervon, the Company's equity interest in CNI Bullion Limited decreased from 30% to 19.8%, and the Company had resigned as the sole director of Kendervon on 31 December 2016. As at 30 September 2018, the amount due from CNI Bullion Limited was HK\$69,658,187 (2017: HK\$84,055,663), which was included in prepayments, deposits and other receivables of HK\$162,330,258 (2017: HK\$163,790,117) (see note 19).

The profit for the Year 2017 from discontinued operation was analysed as follows:

#### 13. 終止經營業務

於二零一六年十二月二十一日,本公司與一名獨立第三方(「交易對方」)訂立正式買賣協議,據此,本公司已向交易對方出售 Kendervon Profits Inc.(「Kendervon」)之34股股份或34%股本。於二零一六年十二月三十一日完成上述交易後,本公司於 Kendervon 之股權減少至66%,而可於明國北方金銀業有限公司之股權由30%下降至19.8%,本公司亦已於二零一六年十二月三十一日辭任 Kendervon之唯一董事。於二零一八年九月三十日,應收中國北方金銀業有限公司款項為69,658,187港元(二零一七年:84,055,663港元),計入預付款項、按金及其他應收款項162,330,258港元(二零一七年:163,790,117港元)內(見附註19)。

二零一七年度終止經營業務之盈利分析如下:

二零一七年 **HK\$** 港元

2017

Interest income on amount due from CNI Bullion
Limited (as an associate)
Share of loss of CNI Bullion Limited (as an associate)

Gain on disposal of Kendervon Current tax expense 應收中國北方金銀業有限公司

(作為聯營公司)款項之利息收入 1,345,813

應佔中國北方金銀業有限公司

(作為聯營公司)虧損 (748,660)

出售**Kendervon**之收益 **15,337,796** 即期税項開支 **(222,000)** 

15,712,949

### 綜合財務報表附註

For the year ended 30 September 2018 截至二零一八年九月三十日止年度

#### 13. DISCONTINUED OPERATION (Continued)

During the period from 1 October 2016 to 31 December 2016 (the completion date of disposal of Kendervon), Kendervon has not recognised any revenue or expenses, but only recognised share of loss of CNI Bullion Limited as associate of HK\$748,660 for the period, which have been included in the Group's consolidated statement of profit or loss for the Year 2017.

During the period from 1 October 2016 to 31 December 2016, Kendervon Group did not generate any cash flows.

The net assets of Kendervon Group as at the date on which the Group lost control (i.e. 31 December 2016) were HK\$67,015,144, which represented Kendervon's interests in CNI Bullion Limited as associate. Save for the interest in CNI Bullion Limited, Kendervon Group did not have any other asset or liability as at 31 December 2016.

#### 13. 終止經營業務(續)

於二零一六年十月一日至二零一六年十二月三十一日(出售 Kendervon 之完成日期)期間, Kendervon 並無確認任何收益或開支,但僅就該 期間確認應佔中國北方金銀業有限公司(作為聯 營公司)虧損748,660港元,該等虧損已計入本集 團於二零一七年度之綜合損益表。

於二零一六年十月一日至二零一六年十二月 三十一日期間·Kendervon集團並無產生任何現 金流量。

Kendervon集團於本集團失去控制權當日(即二零一六年十二月三十一日)的資產淨值為67,015,144港元·相當於Kendervon於中國北方金銀業有限公司(作為聯營公司)之權益。除於中國北方金銀業有限公司之權益外·Kendervon集團於二零一六年十二月三十一日並無任何其他資產或負債。

2017 二零一七年 HK\$ 港元

Gain on disposal of the Kendervon Group: 出售Kendervon集團之收益:

Consideration 代價 28,000,000 Recognition of an available-for-sale investment 確認可供出售投資 (即於Kendervon 之66% 股權 )

Recognition of an available-for-sale investment 確認可供出售投資 (即於Kendervon之66%股權)

(i.e. 66% equity interest in Kendervon)54,352,940Net assets disposed of所出售資產淨值(67,015,144)

15,337,796

Net cash inflow arising on disposal: 出售產生之現金流入淨額:

Consideration of the disposal in cash and 出售現金及現金等價物之代價

cash equivalents 28,000,000

Less: Receivable for the disposal as at the 減:於完成日期之出售應收款項 (附註19) completion date (Note 19)

Cash and cash equivalents disposed of 所出售現金及現金等價物

14,000,000

(14,000,000)

### 綜合財務報表附註

For the year ended 30 September 2018 截至二零一八年九月三十日止年度

#### 14. DIVIDEND

The Board does not recommend the payment of a dividend for the Year (2017: Nil).

### 15. (LOSS)/EARNINGS PER SHARE

The calculation of the basic loss per share – continuing and discontinued operation are based on the Group's loss for the Year attributable to the equity holders of the Company of HK\$244,421,994 (2017: HK\$588,017,532).

The calculation of basic and diluted loss per share – continuing operations are based on the Group's loss for the Year from continuing operations of HK\$244,421,994 (2017: HK\$603,730,481).

For the Year 2017, the calculation of basic and diluted earnings per share – discontinued operation are based on the Group's profit for the Year 2017 discontinued operation of HK\$15,712,949.

The above basic and diluted loss/earnings per share based on the weighted average number of 2,754,882,496 (2017: 1,874,308,478) ordinary shares in issue during the Year.

The Company had no potentially dilutive ordinary shares in issue during the Year. The share options outstanding during the Year 2017 were anti-dilutive.

#### 14. 股息

董事會並不建議派付本年度之股息(二零一七年: 無)。

### 15. 每股(虧損) / 盈利

每股基本虧損一持續經營及終止經營業務乃根據本公司股權持有人應佔本集團之本年度虧損 244,421,994港元(二零一七年:588,017,532港元)計算。

每股基本及攤薄虧損-持續經營業務乃根據本年度本集團來自持續經營業務之虧損244,421,994港元(二零一七年:603,730,481港元)計算。

於二零一七年度,每股基本及攤薄盈利一終止經營業務乃根據二零一七年度本集團來自終止經營業務之盈利15,712,949港元計算。

上述每股基本及攤薄虧損/盈利乃按本年度已發行普通股之加權平均數2,754,882,496股(二零一七年:1,874,308,478股)計算。

於本年度,本公司並無已發行潛在攤薄普通股。 於二零一七年度,發行在外之購股權具有反攤薄 效應。

### 綜合財務報表附註

For the year ended 30 September 2018 截至二零一八年九月三十日止年度

# 16. DIRECTORS' AND SENIOR MANAGEMENT'S EMOLUMENTS

#### (a) Directors' emoluments

The emoluments paid or payable to each of the five (2017: seven) directors were as follows:

### 2018

### 16. 董事及高級管理層酬金

### (a) 董事酬金

已付或應付予五名(二零一七年:七名)董事 各自之酬金如下:

### 二零一八年

				Other emolumen 其他酬金	nts	
			Salaries, allowances, and other	Performance	MPF Scheme	
		Fees	benefits 薪金、津貼	bonus	contributions 強積金	Total
		袍金	及其他福利	績效花紅	計劃供款	總計
		HK\$	HK\$	HK\$	HK\$	HK\$
		港元	港元	港元	港元	港元
Executive directors: Chan Cheong Yee	<b>執行董事</b> : 陳昌義	600,000				600,000
Kong Fanpeng	孔凡鵬	480,000	_			480,000
Independent non-executive directors:	獨立非執行董事:					
Cheung Wai Kin	張偉健	180,000	_	_	_	180,000
Lai Fun Yin	黎歡彥	120,000	_	_	_	120,000
Lee Ming Gin	李明正	120,000	-	-	-	120,000
		1,500,000	-	_	_	1,500,000

### 綜合財務報表附註

For the year ended 30 September 2018 截至二零一八年九月三十日止年度

# 16. DIRECTORS' AND SENIOR MANAGEMENT'S EMOLUMENTS (Continued)

(a) Directors' emoluments (Continued) 2017

### 16. 董事及高級管理層酬金(續)

(a) **董事酬金**(續) 二零一七年

Other emoluments

			其他酬金			
			Salaries, allowances, and other	Performance	MPF Scheme	
		Fees	benefits	bonus	contributions	Total
			薪金、津貼		強積金	
		袍金	及其他福利	績效花紅	計劃供款	總計
		HK\$	HK\$	HK\$	HK\$	HK\$
		港元	港元	港元	港元	港元
Executive directors:	執行董事:					
Chan Cheong Yee	陳昌義	600,000	_	_	_	600,000
Kong Fanpeng	孔凡鵬	390,000	-	-	-	390,000
Independent non-executive directors:	獨立非執行董事:					
Cheung Wai Kin (Appointed on	張偉健(於					
27 September 2017)	二零一七年九月					
,	二十七日獲委任)	2,000	_	_	_	2,000
Lai Fun Yin (Appointed on	黎歡彥(於					
27 June 2017)	二零一七年六月					
	二十七日獲委任)	31,333	_	_	-	31,333
Lam Kwan (Resigned on	林群(於二零一七年					
30 June 2017)	六月三十日辭任)	90,000	-	_	_	90,000
Lee Ming Gin	李明正	120,000	-	_	_	120,000
Ong Chi King (Resigned on	王子敬(於					
31 March 2017)	二零一七年三月					
	三十一日辭任)	60,000	_	_	_	60,000
		1,293,333	_	_	_	1,293,333

The directors' fees shown above represented emoluments paid or payable in respect of a person's services as a director, whether of the Company or its subsidiary undertakings.

No director waived or agreed to waive any emoluments during the Years 2018 and 2017. No incentive payment for joining the Group or compensation for loss for office was paid or payable to any director during the Years 2018 and 2017.

上表所列董事袍金指一名人士就擔任董事(無論為本公司或其附屬公司業務之董事)之服務已獲支付或應收之酬金。

於二零一八及二零一七年度,並無董事放棄 或同意放棄任何酬金。於二零一八及二零 一七年度,概無向任何董事支付或應付任何 酬金,作為其加入本集團之獎勵或作為離職 補償。

### 綜合財務報表附註

For the year ended 30 September 2018 截至二零一八年九月三十日止年度

# 16. DIRECTORS' AND SENIOR MANAGEMENT'S EMOLUMENTS (Continued)

#### (a) Directors' emoluments (Continued)

The remuneration of directors including the performance bonus is determined by the remuneration committee having regard to the performance of individual and market trends.

### (b) Senior management's emoluments

Of the five individuals with the highest emoluments in the Group during the Year, two (2017: two) were directors of the Company whose emoluments were set out above. The emoluments of the remaining three (2017: three) highest paid individuals were as follows:

### 16. 董事及高級管理層酬金(續)

### (a) 董事酬金(續)

董事薪酬(包括績效花紅)乃由薪酬委員會根據個別人士之表現及市場趨勢而釐定。

### (b) 高級管理層酬金

本集團於本年度之五名最高薪人士包括兩名(二零一七年:兩名)本公司董事·彼等酬金載於上文。其餘三名(二零一七年:三名)最高薪人士之酬金如下:

		2018 二零一八年 HK\$	2017 二零一七年 HK\$
Salaries, allowances and other benefits	薪金、津貼及其他福利	港元 <b>2,020,936</b>	港元 1,695,747
MPF Scheme contributions	強積金計劃供款 	2,056,936	36,000 1,731,747

The emoluments of the three (2017: three) highest paid individuals fall in the following band:

三名(二零一七年:三名)最高薪人士之酬金 屬以下組別:

		Number of i 人想	
		<b>2018</b> 二零一八年	2017 二零一七年
Emoluments band	酬金組別		
Nil – HK\$1,000,000	零至1,000,000港元	3	3

No incentive payment for joining the Group or compensation for loss for office was paid or payable to any highest paid individuals (including directors and other employees) during the Years 2018 and 2017.

於二零一八及二零一七年度,概無向任何最高薪人士(包括董事及其他僱員)支付或應付任何酬金,作為其加入本集團之獎勵或作為離職補償。

## 綜合財務報表附註

For the year ended 30 September 2018 截至二零一八年九月三十日止年度

## 17. PLANT AND EQUIPMENT

## 17. 廠房及設備

		Furniture and fixtures 像風及裝置 HK\$ 港元	Office equipment 辦公室設備 HK\$ 港元	Computers 電腦 HK\$ 港元	Motor vehicles 汽車 HK\$ 港元	Vessel 船隻 HK\$ 港元	Total 總計 HK\$ 港元
COST At 1 October 2016, 30 September 2017, 1 October 2017 and	成本 於二零一六年十月一日、 二零一七年九月三十日、 二零一七年十月一日及						
30 September 2018	二零一八年九月三十日	318,736	215,432	169,300	8,326,306	32,216,386	41,246,160
ACCUMULATED DEPRECIATION	累計折舊						
At 1 October 2016	於二零一六年十月一日	318,736	215,432	169,300	2,319,044	8,493,095	11,515,607
Charge for the year	本年度折舊	_	_	-	2,081,577	8,826,010	10,907,587
At 30 September 2017 and	於二零一七年九月三十日及						
at 1 October 2017	於二零一七年十月一日	318,736	215,432	169,300	4,400,621	17,319,105	22,423,194
Charge for the year	本年度折舊	_	_	_	2,081,576	7,776,924	9,858,500
As at 30 September 2018	於二零一八年九月三十日	318,736	215,432	169,300	6,482,197	25,096,029	32,281,694
CARRYING AMOUNT As at 30 September 2018	<b>賬面值</b> 於二零一八年九月三十日				1,844,109	7,120,357	8,964,466
·	於二零一七年九月三十日				3,925,685		
As at 30 September 2017				_	3,923,065	14,897,281	18,822,966

## 18. AVAILABLE-FOR-SALE INVESTMENTS

## 18. 可供出售投資

		2018	2017
		二零一八年	二零一七年
		HK\$	HK\$
		港元	港元
Unlisted securities, at fair value	按公允值列賬之非上市證券	57,733,160	143,634,340

## 綜合財務報表附註

For the year ended 30 September 2018 截至二零一八年九月三十日止年度

### 18. AVAILABLE-FOR-SALE INVESTMENTS

## 18. 可供出售投資(續)

### (Continued)

The movement in the change of fair value is as follows:

公允值變動之變動情況如下:

		Notes 附註	2018 二零一八年 HK\$ 港元	2017 二零一七年 HK\$ 港元
At beginning of the year	於年初		143,634,340	126,721,080
Additions	添置		_	34,500,000
Change in fair values	公允值變動	(a)	_	270,059
Disposals	出售	(b)	(41,336,000)	(30,187,080)
Impairment	減值	(c)	(44,565,180)	(42,022,660)
Reclassification of investment due to	由於部分出售而重新分類投資	, ,		
partial disposal		(d)	-	54,352,941
At end of the year	於年末		57,733,160	143,634,340

Notes:

(a) Included in other comprehensive loss is an amount of HK\$270,059 (2017: loss of HK\$75,021), which relates to unlisted equity securities classified as available-for-sale investments held at the end of the Year and is reported as changes in investment

revaluation reserve. The amount is represented by:

附註:

(a) 計入其他全面虧損的金額270,059港元(二零一七年:虧損75,021港元)乃與本年度末持有之分類為可供出售投資的非上市股本證券有關並呈列為投資重估儲備之變動。該金額呈列為:

		<b>2018</b> 二零一八年 <b>HK\$</b> 港元	2017 二零一七年 HK\$ 港元
Reclassification adjustments for amounts transferred to profit or loss:	就轉撥至損益之金額之重新分類調整:		
Gain on disposal	出售收益	2,500,000	(187,080)
Impairment losses	減值虧損	(2,770,059)	(158,000)
Change in fair value during the year	年內公允值變動	-	270,059
		(270,059)	(75,021)

## 綜合財務報表附註

For the year ended 30 September 2018 截至二零一八年九月三十日止年度

#### 18. AVAILABLE-FOR-SALE INVESTMENTS

#### (Continued)

Notes: (Continued)

(b) The Group has completed the disposals of its investments in Uni-Venture International Investment Limited and Pure Power Holdings Limited with carrying amounts of HK\$32,000,000 and HK\$9,336,000 at consideration of HK\$40,000,000 and HK\$12,000,000 respectively. The gain on disposal of HK\$5,500,000 and HK\$2,664,000 respectively were recorded in the Year 2018.

During the Year 2017, the Group had completed the disposal of its investment in Starfame Investments Limited with carrying amount of HK\$30,187,000 at consideration of HK\$35,000,000. The gain on disposal of HK\$5,000,000 was recorded in the Year 2017.

- (c) For the Years 2018 and 2017, certain unlisted available-forsale investments were individually determined to be impaired on the basis of a material decline in their fair value below cost and adverse changes in the market in which these investees operated which indicated that the cost of the Group's investment in them may not be recovered.
- (d) Because of the transaction described in note 13, the Group's investment in Kendervon was reclassified as available-for-sale investments on 31 December 2016

## 18. 可供出售投資(續)

附註:(續)

(b) 本集團已完成出售賬面值分別為32,000,000港元及9,336,000港元於Uni-Venture International Investment Limited及Pure Power Holdings Limited之投資、代價為40,000,000港元及12,000,000港元。於二零一八年分別錄得出售收益5,500,000港元及2,664,000港元。

於二零一七年度,本集團已完成出售賬面值為30,187,000港元於星輝投資有限公司之投資,代價為35,000,000港元。於二零一七年度錄得出售收益5,000,000港元。

- (c) 於二零一八及二零一七年度,若干非上市可供出售投資個別釐定為已減值,乃按有關投資之公允值大幅下降至低於成本及有關投資對象所經營市場出現不利變動並顯示本集團之投資成本可能無法收回為基準而釐定。
- (d) 由於附註13所述之交易·本集團於Kendervon之 投資於二零一六年十二月三十一日重新分類為可 供出售投資。

## 綜合財務報表附註

For the year ended 30 September 2018 截至二零一八年九月三十日止年度

#### 18. AVAILABLE-FOR-SALE INVESTMENTS

#### (Continued)

The fair values of the Group's unlisted bonds issued in Hong Kong were measured using valuation techniques in which some significant inputs are not based on observable market data

Details of the principal unlisted equity securities represent investments in private entities as at 30 September 2018 are as follows:

#### 18. 可供出售投資(續)

本集團於香港發行之非上市債券之公允值乃使用 並非按可觀察市場數據計算若干重大輸入數據之 估值技術計量。

於二零一八年九月三十日之主要非上市股本證券 (指於私人公司之投資)詳情如下:

Name	Place of incorporation	Particulars of equity interest held	Acquisition cost	Fair value	Unrealised loss recognised	Percentage of equity interest attributable to the Group	Net asset value attributable to the Group
A 100	** m ** * 11. mL	所持股本	11L 0# -12 -1-	5 A #	已確認未	本集團應佔股本	本集團應佔
名稱	註冊成立地點	權益詳情	收購成本 HK\$	公允值 HK\$	變現虧損 HK\$	權益百分比	資產淨值 HK\$
			港元	港元	港元		港元
Kendervon Profits Inc. ("Kendervon") (Note) (附註)	BVI 英屬處女群島	Ordinary share 普通股	54,352,941	30,000,000	(24,352,941)	66%	50,424,000

Kendervon is one of the ten largest investments of the Group as at 30 September 2018. The remaining nine of the ten largest investments of the Group as at 30 September 2018 are disclosed in note 20 to the consolidated financial statements.

## Note:

Kendervon is an investment holding company, holding 30% equity interest of its associate, CNI Bullion Limited, which is principally engaged in the provision of services of trading of gold in gold market. Kendervon is an unlisted company. No dividend was received by the Group during the year ended 30 September 2018. The unaudited net loss for the year ended 30 September 2018 and net asset value attributable to equity holders as at 30 September 2018 were approximately HK\$2,900,000 and HK\$76,400,000 respectively.

The fair value of the interest held in Kendervon was arrived at by the directors with reference to the subsequent sale consideration of HK\$30,000,000.

The Group is unable to exercise significant influence over Kendervon as the Group does not have the power to appoint any director of Kendervon and does not participate in Kendervon's policy-making processes.

於二零一八年九月三十日·Kendervon為本集團十大投資公司中的一間。於二零一八年九月三十日·本集團十大投資公司之其餘九間公司已於綜合財務報表附註20披露。

#### 附註:

Kendervon為一間投資控股公司·持有其聯營公司中國 北方金銀業有限公司30%股權·該聯營公司主要從事就 於黃金市場之黃金買賣提供服務。Kendervon為非上市 公司。於截至二零一八年九月三十日止年度本集團並無 收取任何股息。截至二零一八年九月三十日止年度之未 經審核虧損淨額及於二零一八年九月三十日之股權持有 人應佔資產淨值分別為約2,900,000港元及76,400,000 港元。

Kendervon 所持有權益之公允值由董事經參考其後出售 代價為30,000,000港元以獲達成。

本集團無法對Kendervon行使重大影響,原因為本集團無權委任Kendervon任何董事及並無參與Kendervon決策過程。

## 綜合財務報表附註

For the year ended 30 September 2018 截至二零一八年九月三十日止年度

## 19. PREPAYMENTS, DEPOSITS AND OTHER RECEIVABLES

## 19. 預付款項、按金及其他應收款項

			<b>2018</b> 二零一八年	<b>2017</b> 二零一七年
		Notes	HK\$	HK\$
		附註	港元	港元
Prepayments and deposits	預付款項及按金		291,667	399,845
Margin receivables	應收孖展款項	(a)	21,350,795	17,805,000
Amount due from an	應收可供出售投資款項			
available-for-sale investment		(b)	69,658,187	84,055,663
Amount receivable on disposal	出售Kendervon之應收款項(附註13)			
of Kendervon (Note 13)			10,000,000	14,000,000
Amounts receivable on disposal	出售可供出售投資之應收款項			
of available-for-sale investments		(c)	61,029,609	47,529,609
			162,330,258	163,790,117

The carrying amounts of prepayments, deposits and other receivables at the end of the reporting period approximated their fair values.

於報告期末,預付款項、按金及其他應收款項之 賬面值與其公允值相若。

#### Notes:

- (a) Margin receivables are generated from investment in financial assets at FVTPL, with interest rates ranged from 0.001% to 0.003% (2017: 0.001% to 0.003%) per annum for the Year.
- (b) The amount was made for financing the business of CNI Bullion Limited, an associate of Kendervon, and was unsecured, interest-bearing at 8% (2017: 8%) per annum and repayable on demand.
- (c) The balance is represented by receivables from the purchasers of:

#### 附註:

- (a) 於本年度·投資按公允值計入損益處理之財務資產所產生之應收孖展款項乃按年利率介乎0.001 厘至0.003厘(二零一七年:0.001厘至0.003厘)計息。
- (b) 該款項乃為Kendervon之聯營公司中國北方金銀 業有限公司業務融資而作出,為無抵押、按年利率 8厘(二零一七年:8厘)計息及須按要求償還。
- (c) 結餘按以下買方應收之款項呈列:

		2018	2017
		二零一八年	二零一七年
		HK\$	HK\$
		港元	港元
Starfame Investments Limited	星輝投資有限公司	20,000,000	30,000,000
IIN Network Education (BVI) Limited	IIN Network Education (BVI) Limited	864,732	8,864,732
UCCTV Holdings Limited	UCCTV Holdings Limited	664,877	8,664,877
Uni-Venture International Investment Limited	Uni-Venture International Investment Limited	30,500,000	_
Others	其他	9,000,000	_
		61,029,609	47,529,609

None of the above amount was past due as at 30 September 2018. Based on past experience, management believes that no impairment allowance is necessary in respect of these balances as there has not been a significant change in credit quality and the balances are still considered fully recoverable.

於二零一八年九月三十日,上述款項概無逾期。根據過往經驗,鑒於信貸質素並無重大變動及結餘仍被視為可全數收回,故管理層相信毋須就該等結餘作出減值撥備。

## 綜合財務報表附註

For the year ended 30 September 2018 截至二零一八年九月三十日止年度

# 20. FINANCIAL ASSETS AT FAIR VALUE THROUGH PROFIT OR LOSS

Financial assets at FVTPL as at 30 September 2018 comprise:

### 20. 按公允值計入損益處理之財務資產

於二零一八年九月三十日按公允值計入損益處理之財務資產包括:

		<b>2018</b> 二零一八年 <b>HK\$</b> 港元	2017 二零一七年 HK\$ 港元
Fair value: Unlisted bonds issued in Hong Kong Listed securities held for trading – listed in Hong Kong other than	公允值: 於香港發行之非上市債券 持作買賣上市證券 一香港上市(暫停買賣股票除外)	120,300,000	102,000,000
suspended stocks		343,253,177	518,616,701
<ul> <li>suspended stocks listed in Hong Kong</li> </ul>	一香港上市之暫停買賣股票	2,053,855	_
<ul> <li>listed outside Hong Kong</li> </ul>	<b>一香港境外上市</b>	-	6,496,708
		465,607,032	627,113,409

All of the Group's unlisted bonds issued in Hong Kong were designated as financial assets at FVTPL.

The fair values of the Group's unlisted bonds issued in Hong Kong were measured using valuation techniques in which some significant inputs are not based on observable market data.

於香港發行之本集團全部非上市債券乃指定為按公允值計入損益處理之財務資產。

本集團於香港發行之非上市債券之公允值乃使用 若干並非按可觀察市場數據計算的重大輸入數據 之估值技術計量。

## 綜合財務報表附註

For the year ended 30 September 2018 截至二零一八年九月三十日止年度

# 20. FINANCIAL ASSETS AT FAIR VALUE THROUGH PROFIT OR LOSS (Continued)

Particulars of the bonds, of which all three of them are included in the ten largest investments of the Group held as at 30 September 2018, are as follows:

## 20. 按公允值計入損益處理之財務資產(續)

債券(三項均包括於二零一八年九月三十日持有 之本集團十大投資內)之詳情如下:

Name	Note	Place of incorporation	Acquisition cost	Fair value as at 30 September 2018 於二零一八年	Unrealised gain/(loss) recognised 已確認	Terms	Coupon rate p.a.
名稱	附註	註冊成立地點	收購成本 <b>HK\$</b> 港元	九月三十日之 公允值 <b>HK\$</b> 港元	未變現收益/ (虧損) <b>HK\$</b> 港元	期限	年票息率 %
Hao Wen Holdings Limited ("Hao Wen") 皓文控股有限公司(「皓文」)	(i)	Cayman Islands 開曼群島	30,000,000	32,900,000	568,000	From 12 January 2018 to 11 January 2021 二零一八年 一月十二日至 二零二一年 一月十一日	11%
Gold Medal Hong Kong Limited ("Gold Medal") 金徽香港有限公司(「金徽」)	(ii)	Hong Kong 香港	54,000,000	52,000,000	(2,216,000)	From 12 September 2018 to 11 September 2020 二零一八年 九月十二日至 二零二零年 九月十一日	8%
Sincere Smart International Limited ("Sincere Smart") Sincere Smart International Limited (「Sincere Smart」)	(iii)	British Virgin Islands ("BVI") 英屬處女群島 (「英屬處女群島」)	30,000,000	35,400,000	2,827,000	From 9 January 2018 to 8 January 2020 二零一八年 一月九日至 二零二零年 一月八日	12%

#### Notes:

(i) Hao Wen is a company incorporated in Cayman Islands with limited liability. Hao Wen and its subsidiaries are principally engaged in money lending, manufacturing of biomass fuel product and trading of electronic parts. It is listed on GEM of the Stock Exchange (stock code: 8019). There is no provision of terms in the agreement regarding early redemption rights. No interest was received from Hao Wen for the year ended 30 September 2018.

#### 附註:

(i) 皓文是一間於開曼群島註冊成立之有限公司。皓文及其附屬公司主要從事放債、生產生物質燃料產品及電子零部件貿易。其於聯交所GEM上市(股份代號:8019)。協議並無有關提前贖回權之條文。於截至二零一八年九月三十日止年度,並無自皓文收取利息。

## 綜合財務報表附註

For the year ended 30 September 2018 截至二零一八年九月三十日止年度

# 20. FINANCIAL ASSETS AT FAIR VALUE THROUGH PROFIT OR LOSS (Continued)

Notes: (Continued)

(ii) Gold Medal is a company incorporated in Hong Kong with limited liability and principally engaged in money lending business. It is a wholly owned subsidiary of WLS Holdings Limited, the guarantor of the bond, which is listed on GEM of the Stock Exchange (stock code: 8021). According to the terms of the agreement and subject to certain conditions, both the Group and Gold Medal have the early redemption rights as follows:

The Group can request early redemption of the bond at 100% of the outstanding principal amount and 50% of the outstanding coupon.

Gold Medal can early redeem the bond at 100% of the total amount of such bond together with any payment of interests accrued up to the date of early redemption. An additional 1% will be given to the Group, together with the outstanding principal and coupon. No interest was received from Gold Medal for the year ended 30 September 2018.

(iii) Sincere Smart is a company incorporated in BVI with limited liability and principally engaged in the application software industry in Hong Kong and the PRC specialising in information management solutions offered as SaaS through ERP cloud platform addressing business requirements of the retail and services industries. There is no provision of terms in the agreement regarding early redemption rights. No interest was received from Sincere Smart for the year ended 30 September 2018.

The movement in the change of fair value in unlisted bonds is as follows:

## 20. 按公允值計入損益處理之財務資產(續)

附註:(續)

(ii) 金徽為一間於香港註冊成立之有限公司,主要從事放貸業務。其為債券擔保人滙隆控股有限公司(於聯交所GEM上市(股份代號:8021))之全資附屬公司。根據協議之條款及於若干條件規限下,本集團及金徽均有如下提前贖回權:

本集團可要求按100%之未償還本金額及50%之 未償還票息提前贖回債券。

金徽可按有關債券之總額的100%連同截至提前 贖回日期之任何應計利息付款提前贖回債券。附 加1%連同未償還本金及票息將授予本集團。於截 至二零一八年九月三十日止年度,並無自金徽收 取利息。

(iii) Sincere Smart 是一間於英屬處女群島註冊成立 之有限公司·主要於香港及中國從事應用程式軟件行業·透過企業資源計劃雲端平台·專注以軟件 作為服務·提供資訊管理解決方案·解決零售及服 務業的業務需求。協議並無有關提前贖回權之條 文。於截至二零一八年九月三十日止年度·並無自 Sincere Smart收取利息。

非上市債券之公允值變動如下:

		2018	2017
		二零一八年	二零一七年
		HK\$	HK\$
		港元	港元
At beginning of the year	於年初	102,000,000	106,300,000
Redemptions	贖回	(49,400,000)	_
Additions	添置	60,000,000	_
Imputed interest	應計利息	5,121,000	_
Gain/(loss) on fair value changes	公允值變動收益/(虧損)	2,579,000	(4,300,000)
At and of the coop	÷\	400 000 000	400,000,000
At end of the year	於年末	120,300,000	102,000,000

The fair values of the Group's listed securities other than the suspended stocks held for trading were determined based on the quoted market bid prices available on the relevant exchanges at the end of the reporting period.

本集團持作買賣上市證券(暫停買賣股票除外) 之公允值乃按報告期末於相關交易所可得之市場 買入報價釐定。

## 綜合財務報表附註

For the year ended 30 September 2018 截至二零一八年九月三十日止年度

# 20. FINANCIAL ASSETS AT FAIR VALUE THROUGH PROFIT OR LOSS (Continued)

The fair values of the Group's listed suspended stocks were measured using valuation techniques in which some significant inputs are not based on observable market data.

Particulars of the listed securities, which are included in the ten largest investments of the Group held as at 30 September 2018, are as follows:

## 20. 按公允值計入損益處理之財務資產(續)

本集團之暫停買賣的上市股票之公允值乃使用若 干並非按可觀察市場數據計算的重大輸入數據之 估值技術計量。

上市證券(包括於二零一八年九月三十日持有之本集團十大投資內)之詳情如下:

Name 名稱	Notes 附註	Place of incorporation 註冊成立地點	Particulars of equity interest held 所持股本 權益詳情	Acquisition cost 收購成本 HK\$	Market value as at 30 September 2018 於二零一八年 九月三十日之市值 HK\$	Unrealised gain/(loss) recognised 已確認未變現收益/(虧損)	Percentage of equity interest attributable to the Group 本集團應佔股本 權益百分比	Net assets attributable to the Group 本集團應佔 資產淨值 HK\$
				港元	港元	港元		港元
Pantronics Holdings Limited 桐成控股有限公司	(i)	BVI 英屬處女群島	Ordinary shares 普通股	21,743,966	68,648,040	46,904,074	4.90%	6,603,610
Larry Jewelry International Company Limited 俊文寶石國際有限公司	(ii)	Bermuda 百慕達	Ordinary shares 普通股	59,466,132	35,015,860	(24,450,272)	4.63%	(5,655,319)
EJE (Hong Kong) Holdings Limited 壹家壹品(香港)控股有限公司	(iii)	Cayman Islands 開曼群島	Ordinary shares 普通股	16,201,597	25,771,680	9,570,083	4.95%	15,760,994
Wang Yang Holdings Limited 泓盈控股有限公司	(iv)	Cayman Islands 開曼群島	Ordinary shares 普通股	19,793,466	25,142,880	5,349,414	4.86%	9,162,691
WLS Holdings Limited 滙隆控股有限公司	(v)	Cayman Islands* 開曼群島*	Ordinary shares 普通股	43,217,040	24,857,500	(18,359,540)	3.46%	23,759,880
China e-Wallet Payment Group Limited 中國錢包支付集團有限公司	(vi)	Bermuda 百慕達	Ordinary shares 普通股	57,206,891	28,967,500	(28,239,391)	4.22%	24,400,512

<sup>\*</sup> Continued in Bermuda with limited liability

Another one of the ten largest investments of the Group as at 30 September 2018 is disclosed in note 18 to these consolidated financial statements.

本集團於二零一八年九月三十日之另一項十大投 資披露於本綜合財務報表附註18。

<sup>\*</sup> 於百慕達存續之有限公司

## 綜合財務報表附註

For the year ended 30 September 2018 截至二零一八年九月三十日止年度

# 20. FINANCIAL ASSETS AT FAIR VALUE THROUGH PROFIT OR LOSS (Continued)

Notes:

- (i) Pantronics Holdings Limited (stock code: 1611) and its subsidiaries are principally engaged in the contract manufacturing, on electronic manufacturing services basis, of a wide range of power-related and electrical products. No dividend was received by the Group during the year ended 30 September 2018. Net profit attributable to equity holders of approximately HK\$7 million was recognised for the year ended 30 September 2018. According to the latest published consolidated financial statements of Pantronics Holdings Limited as at 30 September 2018, its net asset value attributable to equity holders was approximately HK\$135 million.
- (ii) Larry Jewelry International Company Limited (stock code: 8351) and its subsidiaries are principally engaged in design and retailing of jewelry products and sale of Chinese pharmaceutical products, dried seafood, health products and foodstuffs. No dividend was received by the Group during the year ended 30 September 2018. Net loss attributable to equity holders of approximately HK\$41 million was recognised for the six months ended 30 June 2018. According to the latest published consolidated financial statements of Larry Jewelry International Company Limited as at 30 June 2018, its negative net asset value attributable to equity holders was approximately HK\$122 million.
- (iii) EJE (Hong Kong) Holdings Limited (stock code: 8101) and its subsidiaries are (i) manufacture of custom-made furniture in the PRC; (ii) design, manufacture and sale of mattress and soft bed products in the PRC and export mattress to overseas markets; (iii) securities investment in Hong Kong; (iv) property investment in Hong Kong; and (v) money lending in Hong Kong. No dividend was received by the Group during the year ended 30 September 2018. Net loss attributable to equity holders of approximately HK\$6 million was recognized for the six months ended 30 September 2018. According to the latest published consolidated financial statements of EJE (Hong Kong) Holdings Limited as at 30 September 2018, its net asset value attributable to equity holders was approximately HK\$318 million.

## 20. 按公允值計入損益處理之財務資產(續)

附註:

- (i) 桐成控股有限公司(股份代號:1611)及其附屬公司主要按電子製造服務基準從事多種能源相關及電子產品的合約製造。於截至二零一八年九月三十日止年度本集團並無收取任何股息。於截至二零一八年九月三十日止年度確認股權持有人應佔溢利淨額為約7,000,000港元。根據桐成控股有限公司於二零一八年九月三十日之最近刊發綜合財務報表,其股權持有人應佔資產淨值為約135,000,000港元。
- (ii) 俊文寶石國際有限公司(股份代號:8351)及其附屬公司主要從事設計及零售珠寶產品以及銷售中醫藥、海味、保健產品及食品。於截至二零一八年九月三十日止年度本集團並無收取任何股息。於截至二零一八年六月三十日止六個月確認股權持有人應佔虧損淨額為約41,000,000港元。根據俊文寶石國際有限公司於二零一八年六月三十日之最近刊發綜合財務報表,其股權持有人應佔負資產淨值為約122,000,000港元。
- (iii) 壹家壹品(香港)控股有限公司(股份代號:8101) 及其附屬公司的業務為:(i)於中國製造訂製傢俱; (ii)在中國設計、製造及銷售床墊及軟床產品並向 海外市場出口床墊:(iii)於香港進行證券投資:(iv) 於香港進行物業投資:及(v)於香港放債。於截至 二零一八年九月三十日止年度本集團並無收取任 何股息。於截至二零一八年九月三十日止六個月 確認股權持有人應佔虧損淨額為約6,000,000港元。 根據壹家壹品(香港)控股有限公司於二零一八年 九月三十日之最近刊發綜合財務報表,其股權持 有人應佔資產淨值為約318,000,000港元。

綜合財務報表附註

For the year ended 30 September 2018 截至二零一八年九月三十日止年度

# 20. FINANCIAL ASSETS AT FAIR VALUE THROUGH PROFIT OR LOSS (Continued)

Notes: (Continued)

- (iv) Wang Yang Holdings Limited (stock code: 1735) and its subsidiaries are principally engaged in the business of foundation works and superstructure building works in Hong Kong. No dividend was received by the Group during the year ended 30 September 2018. Net profit attributable to equity holders of approximately HK\$4 million was recognised for the six months ended 30 September 2018. According to the latest published consolidated financial statements of Wang Yang Holdings Limited as at 30 September 2018, its net asset value attributable to equity holders was approximately HK\$189 million.
- (v) WLS Holdings Limited (stock code: 8021) and its subsidiaries are principally engaged in the provision of scaffolding, fitting out services and other services for construction and buildings work, provision of gondolas, parapet railings and access equipment installation, maintenance services, money lending business, securities brokerage, margin financing, securities investment business and assets management business. No dividend was received by the Group during the year ended 30 September 2018. Net loss attributable to equity holders of approximately HK\$23 million was recognised for the six months ended 31 October 2018. According to the latest published consolidated financial statements of WLS Holdings Limited as at 31 October 2018, its net asset value attributable to equity holders was approximately HK\$687 million.
- (vi) China e-Wallet Payment Group Limited (stock code: 0802) and its subsidiaries are principally engaged in (i) investment in financial assets; (ii) hardware and software developments; (iii) provision of consultancy services; (iv) research and development of RFID solution; (v) the development of internet and web software; and (vi) computer system developments. No dividend was received by the Group during the year ended 30 September 2018. Net loss attributable to equity holders of approximately HK\$8 million was recognised for the six months ended 30 June 2018. According to the latest published consolidated financial statements of China e-Wallet Payment Group Limited as at 30 June 2018, its net asset value attributable to equity holders was approximately HK\$578 million.

The Group has pledged the financial assets at FVTPL of HK\$312,965,413 (2017: HK\$475,990,851) to secure the margin payables granted to the Group.

## 20. 按公允值計入損益處理之財務資產(續)

附註:(續)

- (iv) 泓盈控股有限公司(股份代號:1735)及其附屬公司主要於香港從事承接地基工程及上蓋建築工程業務。於截至二零一八年九月三十日止年度本集團並無收取任何股息。於截至二零一八年九月三十日止六個月確認股權持有人應佔溢利淨額為約4,000,000港元。根據泓盈控股有限公司於二零一八年九月三十日之最近刊發綜合財務報表,其股權持有人應佔資產淨值為約189,000,000港元。
- (v) 滙隆控股有限公司(股份代號:8021)及其附屬公司主要從事提供建造及樓宇工程棚架搭建、精裝修服務及其他業務、吊船工作台、防撞欄及登爬維修器材之安裝、維修服務、借貸業務、證券經紀、孖展融資、證券投資業務及資產管理業務。於截至二零一八年九月三十日止年度本集團並無收取任何股息。於截至二零一八年十月三十一日止六個月確認股權持有人應佔虧損淨額為約23,000,000港元。根據呈滙隆控股有限公司於二零一八年十月三十一日之最近刊發綜合財務報表,其股權持有人應佔資產淨值為約687,000,000港元。
- (vi) 中國錢包支付集團有限公司(股份代號:0802) 及其附屬公司主要從事(i)財務資產投資:(ii)硬件及軟件開發:(iii)提供顧問服務:(iv)RFID解決方案研發:(v)互聯網及網絡軟件開發;及(vi)電腦系統之開發。於截至二零一八年九月三十日止年度本集團並無收取任何股息。於截至二零一八年六月三十日止六個月確認股權持有人應佔虧損淨額為約8,000,000港元。根據中國錢包支付集團有限公司於二零一八年六月三十日之最近刊發綜合財務報表,其股權持有人應佔資產淨值為約578,000,000港元。

本集團已將312,965,413港元(二零一七年:475,990,851港元)按公允值計入損益處理之財務資產抵押·作為本集團獲授的應付孖展款項的擔保。

## 綜合財務報表附註

For the year ended 30 September 2018 截至二零一八年九月三十日止年度

#### 21. CASH AND CASH EQUIVALENTS

Cash and cash equivalents comprise short-term deposits of HK\$56,862,337 (2017: HK\$52,151,520) at prevailing market rate.

# 22. RECONCILIATION OF LIABILITIES ARISING FROM FINANCING ACTIVITIES

The table below details changes in the Group's liabilities from financing activities, including both cash and non-cash changes. Liabilities arising from financing activities are liabilities for which cash flows were, or future cash flows will be, classified in the Group's consolidated statement of cash flow as cash flows from financing activities.

#### 21. 現金及現金等價物

現金及現金等價物包括按現行市場利率計息之 短期銀行存款56,862,337港元(二零一七年: 52,151,520港元)。

### 22. 融資活動產生的負債之對賬

下表詳述本集團融資活動產生的負債變動,包括 現金及非現金變動。融資活動產生的負債為現金 流量曾或日後現金流量將於本集團綜合現金流量 表分類為融資活動所得現金流量的負債。

		Interest-
		bearing
		borrowings
		計息借貸
		HK\$
		港元
At 1 October 2017	於二零一七年十月一日	10,000,000
Changes from financing cash flows:	融資現金流量變動:	
Repayment of bonds	償還債券	(11,000,000)
Other changes:	其他變動:	
Bond interest expenses	債券利息開支	1,000,000
At 30 September 2018	於二零一八年九月三十日	_

## 綜合財務報表附註

For the year ended 30 September 2018 截至二零一八年九月三十日止年度

#### 23. OTHER PAYABLES AND ACCRUALS

### 23. 其他應付款項及應計費用

		15,943,215	23,775,099
Accruals	應計費用	8,882,663	10,275,452
Margin payables	應付孖展款項	7,060,552	13,499,647
		港元	港元
		HK\$	HK\$
		二零一八年	二零一七年
		2018	2017

Margin payables bear interest rates ranged from 8% to 11% (2017: 8% to 10%) per annum for the Year. The margin payables are secured by financial assets at FVTPL, repayable on demand and are guaranteed by the Company on behalf of a subsidiary.

於本年度,應付孖展款項按年利率介乎8厘至11厘 (二零一七年:8厘至10厘)計息。應付孖展款項乃 由按公允值計入損益處理之財務資產作抵押及須 於要求時償還並由本公司代表附屬公司作出擔保。

## 24. INTEREST-BEARING BORROWINGS

Interest-bearing borrowings represent the bond that was fully repaid during the Year.

## 24. 計息借貸

計息借貸為於年內悉數償還之債券。

## 綜合財務報表附註

For the year ended 30 September 2018 截至二零一八年九月三十日止年度

#### 25. SHARE CAPITAL

#### 25. 股本

			Number of	Number of	
			ordinary shares	ordinary shares	
			of HK\$0.005 each	of HK\$0.025 each	Amount
			每股面值	每股面值	
			0.005港元之	0.025港元之	
			普通股數目	普通股數目	面值
		Notes			HK\$
		附註			港元
Authorised:	法定:				
At 1 October 2016	於二零一六年十月一日		40,000,000,000	_	200,000,000
Share consolidation	股份合併	(a)	(40,000,000,000)	8,000,000,000	
At 30 September 2017 and	於二零一七年九月三十日及				
1 October 2017	二零一七年十月一日		_	8,000,000,000	200,000,000
At 30 September 2018	於二零一八年九月三十日		_	8,000,000,000	200,000,000
Issued and fully paid:	已發行及繳足:				
At 1 October 2016	於二零一六年十月一日		3,130,603,123	-	15,653,016
Exercise of share options	行使購股權	(b)	313,000,000	-	1,565,000
Share consolidation	股份合併	(a)	(3,443,603,123)	688,720,624	_
Issue of rights shares	供股發行	(c)	_	2,066,161,872	51,654,046
At 30 September 2017 and	於二零一七年九月三十日及				
at 1 October 2017	於二零一七年十月一日		_	2,754,882,496	68,872,062
At 30 September 2018	於二零一八年九月三十日		_	2,754,882,496	68,872,062

#### Notes:

- (a) With effect from 8 February 2017, every five (5) issued and unissued shares of the Company of HK\$0.005 each were consolidated into one (1) consolidated share of the Company of HK\$0.025 each.
- (b) The existing share option scheme of the Company was approved and adopted by shareholders' resolution at the annual general meeting held on 10 December 2013 (the "Option Scheme"), unless otherwise cancelled or amended subject to resolution passed at general meeting of the Company the Option Scheme will remain in force for ten years from 10 December 2013. As at 30 September 2018, the remaining life of the Option Scheme was approximately 5 years and 3 months. Detail of the Option Scheme are disclosed in the Report of the Directors.

### 附註:

- (a) 自二零一七年二月八日起,每五(5)股每股面值 0.005港元之本公司已發行及未發行股份合併為一 (1)股每股面值0.025港元之本公司合併股份。
- (b) 本公司之現有購股權計劃已於二零一三年十二月 十日舉行之股東週年大會上經股東決議案批准及 採納(「購股權計劃」),除非另行於本公司股東大 會上通過決議案註銷或修訂,否則購股權計劃將 自二零一三年十二月十日起計十年內一直有效。 截至二零一八年九月三十日,購股權計劃的剩餘 年期約為五年三個月。購股權計劃之詳情於董事 會報告內披露。

## 綜合財務報表附註

For the year ended 30 September 2018 截至二零一八年九月三十日止年度

#### 25. SHARE CAPITAL (Continued)

Notes: (Continued)

#### (b) (Continued)

During 2017, 313,000,000 share options were granted to advisors of the Company on 21 November 2016 and fully exercised on 28 November 2016 at a price of HK\$0.118 each. The share price on the date of exercised was HK\$0.13.

The total fair value of share options granted was HK\$3,881,200 determined by using the Binomial Pricing Model and the Company recognised total expenses of HK\$3,881,200 in 2017.

Fair value of share options and assumptions:

<ul> <li>Fair value of option per share</li> </ul>	0.0124
- Exercise price per share	0.118
- Share price at grant date	0.118
- Options life	2 years
- Risk-free rate	0.770%
- Dividend yield	0.00%
- Volatility	113%

The expected volatility is based on the historic volatility (calculated based on the weighted average remaining life of the share options), adjusted for any expected changes to future volatility based on publicly available information.

Save as disclosed above, no share options were granted, lapsed, exercised or expired under the Option Scheme since 10 December 2013. There was no outstanding share options under the Option Scheme at the end of the year.

(c) On 15 March 2017, the Company completed the rights issue ("Rights Issue") on the basis of three rights shares for every one existing shares held on 17 February 2017. 2,066,161,872 rights shares were issued at price of HK\$0.20. Gross rights proceeds of HK\$413,232,373 of which HK\$51,654,046 was credited against share capital. The remaining proceeds of HK\$361,578,327 after offsetting the share issuance costs of HK\$7,000,901 were credited against the share premium account.

#### 25. 股本(續)

附註:(續)

#### (b) (續)

於二零一七年度,313,000,000份購股權於二零 一六年十一月二十一日授予本公司顧問並於二零 一六年十一月二十八日按每股0.118港元之價格獲 悉數行使。於行使日期之股價為0.13港元。

所授出購股權之公允值總額為3,881,200港元,乃使用二項期權定價模型釐定,且本公司於二零一七年度確認開支總額3,881,200港元。

#### 購股權之公允值及假設:

一每份購股權之公允值	0.0124
一每股行使價	0.118
一於授出日期之股價	0.118
一購股權年期	2年
一無風險利率	0.770%
一股息率	0.00%
一波幅	113%

預期波幅乃按歷史波幅(按購股權餘下之加權平均年期計算)為基準得出,並就基於公開可得資料所得有關未來波動之任何預期變動作出調整。

除上文所披露者外,自二零一三年十二月十日起, 概無購股權根據購股權計劃獲授出、失效、行使或 屆滿。於本年度末,購股權計劃項下並無尚未行使 之購股權。

(c) 於二零一七年三月十五日,本公司完成按於二零一七年二月十七日每持有一股現有股份獲發三股供股股份之基準進行供股(「供股」)。本公司按0.20港元之價格發行2,066,161,872股供股股份。供股所得款項總額為413,232,373港元,其中51,654,046港元計入股本。剩餘所得款項361,578,327港元經抵銷股份發行成本7,000,901港元後計入股份溢價賬。

## 綜合財務報表附註

For the year ended 30 September 2018 截至二零一八年九月三十日止年度

#### 26. NET ASSET VALUE PER SHARE

The calculation of net asset value per share is based on the net asset value of the Group as at 30 September 2018 of HK\$735,554,038 (2017: HK\$980,246,091) and on the number of 2,754,882,496 ordinary shares of HK\$0.025 each in issue as at 30 September 2018 (2017: 2,754,882,496 ordinary shares of HK\$0.025 each).

In the course of preparation of this report, the value of the Group's unlisted investments decreased by net amount of approximately HK\$41.8 million, included in which were principally impairment losses on investments in Kendervon Profits Inc. and Merit Advisory Limited of approximately HK\$24.4 million and HK\$10.1 million respectively, with reference to independent valuation reports and other information of the unlisted investments (collectively the "Information of the Unlisted Investments"). As the Information of the Unlisted Investments was obtained by the Company after 12 October 2018, the date of the Company's announcement titled "Net Asset Value" (the "NAV Announcement"), the net asset value per share of the Company as at 30 September 2018 decreased from HK\$0.2830 as stated in the NAV Announcement to HK\$0.2670 as stated in this report.

# 27. RELATED AND CONNECTED PARTY TRANSACTIONS

#### (a) Related party transactions

In addition to those disclosed in other sections of the consolidated financial statements, the Group entered into the following transactions with related parties and connected parties during the year:

### 26. 每股資產淨值

每股資產淨值乃根據本集團於二零一八年九月三十日之資產淨值735,554,038港元(二零一七年:980,246,091港元)及於二零一八年九月三十日之2,754,882,496股每股面值0.025港元之已發行普通股(二零一七年:2,754,882,496股每股面值0.025港元之普通股)計算。

於編製本報告的過程中,本集團非上市投資之價值淨額減少淨額約41,800,000港元,其中主要包括經參考獨立估值報告及非上市投資之其他資料(統稱「非上市投資資料」)之於Kendervon Profits Inc. 及Merit Advisory Limited 之投資減值虧損分別約24,400,000港元及10,100,000港元。由於本公司於二零一八年十月十二日(本公司標題為「資產淨值」之公告(「資產淨值公告」)刊發日期)後方取得非上市投資資料,本公司於二零一八年九月三十日之每股資產淨值由資產淨值公告內所述之0.2830港元降至本報告所述之0.2670港元。

### 27. 關連人士及關連交易

### (a) 關連人士交易

除在綜合財務報表其他章節已作披露者外, 於年內本集團與關連方及關連人士進行之 交易如下:

			<b>2018</b> 二零一八年	2017 二零一十年
		Notes 附註	HK\$ 港元	HK\$ 港元
Continuing operations	持續經營業務			
Insight Capital Management (HK) Limited ("Insight HK")	Insight Capital Management (HK) Limited			
	(			
Investment management fee paid	已付投資管理費	<i>(i)</i>	150,000	600,000
China Everbright Securities (HK) Limited ("CES")	中國光大證券(香港)有限公司 (「中國光大」)			
Investment management fee paid	已付投資管理費	(ii)	450,000	_
			600,000	600,000
			,	
Discontinued operation	終止經營業務			
CNI Bullion Limited ("CNI Bullion")	中國北方金銀業有限公司			
	(「中國北方金銀業」)			
Interest income received	已收利息收入	(iii)	_	1,345,813

綜合財務報表附註

For the year ended 30 September 2018 截至二零一八年九月三十日止年度

## 27. RELATED AND CONNECTED PARTY

## TRANSACTIONS (Continued)

(a) Related party transactions (Continued)

Notes:

(i) Insight HK is an investment manager of the Company and considered as a connected person under 14A.08 of Chapter 21 of the Rules ("Listing Rules") Governing the Listing of Securities on the Stock Exchange. Pursuant to an investment agreement ("Insight HK Agreement") dated 17 October 2014 entered into between the Company and Insight HK, Insight HK agreed to provide the Company with investment management services (excluding general administrative services) commencing from 21 October 2014.

The Company and Insight HK have mutually agreed to terminate the investment management agreement with effect from 1 January 2018. There is no penalty and/or compensation to any parties in relation to the termination of the Insight HK Agreement.

- (ii) CES is an investment manager of the Company and considered as a connected person under 14A.08 of Chapter 21 of the Listing Rules. Pursuant to an investment agreement ("CES Agreement") dated 29 December 2017 entered into between the Company and CES, CES agreed to provide the Company with investment management services (excluding general administrative services) commencing from 1 January 2018. Pursuant to its terms, CES Agreement is renewable automatically for successive periods of three years each upon expiry unless terminated by either party serving not less than three months' prior notice in writing to the other party. Currently the monthly investment advisory fee is HK\$50,000. There will be no performance fee payable to CES under the CES Agreement.
- (iii) Equity interest in CNI Bullion decreased to 19.8% during 2017. The Group no longer has significant influence over CNI Bullion, upon completion of disposal of 34% equity of Kendervon which holds 30% equity interest in CNI Bullion (see note 13). For the year ended 30 September 2017, the interest income received from CNI Bullion represented the interest income for the period from 1 October 2016 to the completion date of disposal of CNI Bullion. The advance to CNI Bullion was unsecured, interest-bearing at 8% per annum and was repayable on demand.

#### 27. 關連人士及關連交易(續)

(a) 關連人士交易(續)

附註:

(i) Insight HK為本公司之投資管理人,並根據聯交所證券上市規則(「上市規則」)第21章第14A.08條被視為一名關連人士。根據本公司與Insight HK訂立日期為二零一四年十月十七日之投資協議(「Insight HK協議」), Insight HK同意由二零一四年十月二十一日起向本公司提供投資管理服務(一般行政服務除外)。

本公司與Insight HK已共同協定終止投資管理協議,自二零一八年一月一日起生效。就終止Insight HK協議而言,有關各方均毋須承擔罰款及/或作出任何賠償。

- (ii) 中國光大為本公司之投資管理人,並根據上市規則第21章第14A.08條被視為一名關連人士。根據本公司與中國光大訂立日期為二零一七年十二月二十九日之投資協議(「中國光大協議」),中國光大同意由二零一八年一月一日起向本公司提供投資管理服務(一般行政服務除外)。根據其條款,中國光大協議每於屆滿時自動續約三年,惟任何一方可向另一方發出不少於三個月之事先書面通知予以終止。現時每月投資顧問費為50,000港元。根據中國光大協議,將不會向中國光大支付表現費。
- (iii) 於二零一七年度中國北方金銀業之股權下降至19.8%。於完成出售 Kendervon(其持有中國北方金銀業之30% 股權(見附註13))之34% 股權後,本集團不再對中國北方金銀業產生重大影響。截至二零一七年九月三十日止年度,自中國北方金銀業收取之利息收入乃於自二零一六年十月一日至出售中國北方金銀業完成日期期間收取之利息收入。向中國北方金銀業作出之預付款為無抵押、按每年8厘之利率計息並須按要求償還。

## 綜合財務報表附註

For the year ended 30 September 2018 截至二零一八年九月三十日止年度

#### 27. RELATED AND CONNECTED PARTY

## TRANSACTIONS (Continued)

## (b) Compensation of key management personnel

The remuneration of directors, who are also members of key management, during the Year 2018 and 2017 was as follows:

## 27. 關連人士及關連交易(續)

## (b) 主要管理人員之酬金

於二零一八及二零一七年度,兼任董事及主要管理層成員之人員之酬金如下:

 2018
 2017

 二零一八年
 二零一七年

 HK\$
 HK\$

 港元
 港元

 Short-term benefits
 短期福利
 1,500,000
 1,293,333

The remuneration of directors and key executives is determined by the remuneration committee having regard to the performance of individuals and market trends.

In the opinion of the independent non-executive directors, the above related party transactions were entered into in the ordinary and usual course of the Group's business on normal commercial terms and were in accordance with the terms of the arrangements governing the transactions that were fair and reasonable and in the interests of the shareholders of the Company as a whole.

董事及主要行政人員之酬金乃由薪酬委員會參照個別人士之表現及市場趨勢釐定。

獨立非執行董事認為,上述關連人士之交易乃於本集團的日常及正常業務過程中按照一般商務條款進行及已遵守監管有關交易安排之條款,而有關條款屬公平合理,並且符合本公司股東的整體利益。

#### 28. PLEDGE OF ASSETS

At 30 September 2018, the Group had pledged the following assets to secure the margin payables:

#### 28. 資產抵押

於二零一八年九月三十日,本集團已抵押下列資 產作為應付孖展款項之擔保:

 2018
 2017

 二零一八年
 二零一七年

 HK\$
 HK\$

 港元
 港元

Financial assets at FVTPL 按公允值計入損益處理之財務資產 **312,965,413** 475,990,851

綜合財務報表附註

For the year ended 30 September 2018 截至二零一八年九月三十日止年度

#### 29. RETIREMENT BENEFIT SCHEME

The Group operates a defined contribution MPF Scheme under the Mandatory Provident Fund Schemes Ordinance for those employees who are eligible to participate in the MPF Scheme. Contributions are made based on a percentage of the employee's basic salaries and are charged to the consolidated statement of profit or loss as they become payable in accordance with the rules of the MPF Scheme. The assets of the MPF Scheme are held separately from those of the Group in an independently administered fund. The Group's employer contributions vest fully with the employees when contributed into the MPF Scheme.

The total cost charged to the consolidated statement of profit or loss of HK\$80,518 (2017: HK\$68,085) represents contributions payable to the schemes by the Group in respect of the current financial Year.

#### **30. PENDING LITIGATION**

In HCA 1700/2011, since the legal representative of the Company filed the defence on behalf of the Company in December 2011, for more than 7 years, the Plaintiff has not taken any further steps at all in respect of the proceedings. The said law suit was taken out by Mr. Chan Ping Yee (the "Plaintiff") and involves a dishonoured cheque issued by the Company for the amount of HK\$39,000,000 allegedly payable to the Plaintiff. The law suit came about because there was an intended transaction which eventually fell through. It has always been the view of the Company's legal representative that the Plaintiff's claim is totally without ground. The Company had taken legal advice and has already given instructions to their legal representative to make an application to strike out the claim with costs, for (1) lack of merits of the claim, and (2) want of prosecution. Such application will be made in due course, and the Company will keep the shareholders informed on the status of this matter.

Save as disclosed above, so far as the Board is aware, there are no litigation or arbitration proceedings made or threatened to be made against the Company, which would have a significant impact on the business or operations of the Company. No provision was made for the year ended 30 September 2018.

#### 29. 退休福利計劃

本集團根據強制性公積金計劃條例為合資格參與 強積金計劃之僱員設立一項定額供款強積金計劃。 供款乃根據僱員之基本薪金之百分比計算,並根 據該強積金計劃之規則於應付時在綜合損益表內 扣除。該強積金計劃之資產由一個獨立管理基金 持有,與本集團之資產分開處理。本集團之僱主 供款於向強積金計劃供款時全數歸僱員所有。

於綜合損益表扣除之總成本80,518港元(二零一七年:68,085港元)指本集團就本財政年度向該等計劃應付之供款。

### 30. 待決訴訟

有關HCA 1700/2011號訴訟,自本公司法律代表代表本公司於二零一一年十二月入稟抗辯書以來,原告逾七年以來並無就進行訴訟採取任何進一步行動。上述法律訴訟由 Chan Ping Yee 先生(「原告」)提出,並涉及聲稱應向原告支付一張本生,宣司發出的金額為39,000,000港元的未能承兑支票。產生該法律訴訟乃由於一項可能進行之交易最終落空。本公司法律代表自始至終都認為原告政治之程,直見並指示其法律代表申請撤銷該訴訟,訴訟費用由原告承擔。該申請將於適當時候發出,及本公司將知會股東有關本事項之狀況。

除上述披露者外·據董事會所知悉,本公司並無 牽涉或面臨任何會對本公司業務或營運造成重 大影響的訴訟或仲裁程序。截至二零一八年九月 三十日止年度並無計提撥備。

## 綜合財務報表附註

For the year ended 30 September 2018 截至二零一八年九月三十日止年度

# 31. STATEMENT OF FINANCIAL POSITION OF THE COMPANY

## 31. 本公司財務狀況表

COMPANY		2040	2017
		<b>2018</b> 二零一八年	2017 二零一七年
		— ◆	— ◆
		港元	港元
		78.70	76.70
Non-current assets	非流動資產		
Plant and equipment	廠房及設備	_	_
Interests in subsidiaries	於附屬公司之權益	47	47
Available-for-sale investments	可供出售投資 ————————————————————————————————————	30,000,000	57,123,000
		30,000,047	57,123,047
Current assets	流動資產		
Prepayments, deposits and	預付款項、按金及其他應收款項		
other receivables		10,956,559	22,864,732
Financial assets at fair value through	按公允值計入損益處理之財務資產	. 0,000,000	,00.,.0_
profit or loss		32,900,000	_
Amounts due from subsidiaries	應收附屬公司款項	666,878,977	853,351,240
Tax recoverable	可收回税項	_	3,417,602
Cash and cash equivalents	現金及現金等價物	14,519,137	20,396,730
——————————————————————————————————————		,	
		725,254,673	900,030,304
Current liabilities	流動負債		
Other payables and accruals	其他應付款項及應計費用	2,521,381	_
Amounts due to subsidiaries	應付附屬公司款項	54,107,582	2,414,171
		56,628,963	2,414,171
Net current assets	流動資產淨值	668,625,710	897,616,133
Total assets less current liabilities	總資產減流動負債	698,625,757	954,739,180
Non-current liabilities	非流動負債		
Interest-bearing borrowings	計息借貸	-	10,000,000
Net assets	資產淨值	698,625,757	944,739,180
Capital and reserves	資本及儲備		
Share capital	股本	68,872,062	68,872,062
Reserves	儲備	629,753,695	875,867,118
Total equity attributable to	本公司股權持有人應佔權益總額		
	个公司以准可有八應日准無総银	600 625 757	044 720 400
equity holders of the Company		698,625,757	944,739,180

Chan Cheong Yee 陳昌義 Director 董事 Kong Fanpeng 孔凡鵬 Director 董事

綜合財務報表附註

For the year ended 30 September 2018 截至二零一八年九月三十日止年度

## 32. RESERVES OF THE COMPANY

## 32. 本公司儲備

		Share premium	Capital reduction reserve	Share options reserve	Investment revaluation reserve	Retained profits/ (accumulated losses)	Total
		股份溢價 HK\$	股本削減儲備 HK\$	購股權儲備 HK\$	投資重估儲備 HK\$	保留盈利/ (累計虧損) HK\$	總計 HK\$
		港元	港元	港元	港元	港元	港元
At 1 October 2016	於二零一六年十月一日	925,217,428	22,826,010	_	-	14,162,694	962,206,132
Loss for the year	本年度虧損	-	_	_	_	(482,936,699)	(482,936,699)
Other comprehensive income for the year	本年度其他全面收益	-	-	-	2,770,059	-	2,770,059
Total comprehensive loss	本年度全面虧損總額						
for the year	授出購股權	-	-	-	2,770,059	(482,936,699)	(480,166,640)
Grant of share options (Note 25(b))	汶山賗肞惟 <i>(附註<b>25(b)</b>)</i>	_	_	3,881,200	_	_	3,881,200
Exercise of share options	行使購股權 <i>(附註25(b))</i>			0,001,200			0,001,200
(Note 25(b))		35,369,000	-	(3,881,200)	-	3,881,200	35,369,000
Issue of ordinary shares by right issue (Note 25(c)) Share issue expenses	以供股方式發行 普通股(附註25(c)) 股份發行費用	361,578,327	-	-	-	-	361,578,327
(Note 25(c))	(附註 <b>25(c)</b> )	(7,000,901)	-	-	-	-	(7,000,901)
At 30 September 2017	於二零一七年 九月三十日	1,315,163,854	22,826,010	-	2,770,059	(464,892,805)	875,867,118
At 1 October 2017	於二零一七年十月一日	1,315,163,854	22,826,010	-	2,770,059	(464,892,805)	875,867,118
Loss for the year	本年度虧損	-	-	-	-	(243,343,364)	(243,343,364)
Other comprehensive loss for the year	本年度其他全面虧損	-	-	-	(2,770,059)	-	(2,770,059)
Total comprehensive loss	本年度全面虧損總額						
for the year		-	-	-	(2,770,059)	(243,343,364)	(246,113,423)
At 30 September 2018	於二零一八年						
'	九月三十日	1,315,163,854	22,826,010	-	_	(708,236,169)	629,753,695

## 綜合財務報表附註

For the year ended 30 September 2018 截至二零一八年九月三十日止年度

#### 32. RESERVES OF THE COMPANY (Continued)

## (i) Share premium

The application of the share premium account is governed by the Companies Law of the Cayman Islands. Under the Companies Law of the Cayman Islands, the funds in share premium account are distributable to shareholders of the Company provided that immediately following the date on which the dividend is proposed to be distributed, the Company will be in a position to pay off its debts as they fall due in the ordinary course of business.

#### (ii) Capital reduction reserve

The capital reduction reserve is derived after setting off of the capital reduction with the accumulated losses as at the date of the capital reorganization of the Company which became effective on 8 February 2013.

#### (iii) Distributability of reserves

At 30 September 2018 and 2017, the aggregate amount of reserves available for the distribution to the owners of the Company calculated in accordance with the laws of the Cayman Islands was HK\$629,753,695 and HK\$873,097,059 respectively.

#### 32. 本公司儲備(續)

#### (i) 股份溢價賬

股份溢價賬之應用受開曼群島公司法所規管。根據開曼群島公司法,股份溢價賬之資金可分派予本公司股東,前提是本公司在緊隨建議派發股息日期後須仍有能力償還在日常業務過程中到期之債務。

### (ii) 股本削減儲備

股本削減儲備乃經抵銷於本公司股本重組(於 二零一三年二月八日生效)日期之股本削減 及累計虧損後得出。

#### (iii) 儲備之可分派性

於二零一八年及二零一七年九月三十日,根據開曼群島法例計算可供分派予本公司擁有人之儲備總額分別為629,753,695港元及873,097,059港元。

## 綜合財務報表附註

For the year ended 30 September 2018 截至二零一八年九月三十日止年度

### 33. PRINCIPAL SUBSIDIARIES

Details of the subsidiaries held by the Company as at 30 September 2018 are as follows:

## 33. 主要附屬公司

於二零一八年九月三十日,本公司所持有之附屬公司之詳情如下:

Name 名稱	Class of shares held 所持股份類別	Place of incorporation/registration and operations 註冊成立/登記及營業地點	Nominal value of issued share and fully paid share capital 已發行股份面值 及繳足股本	of e attribu the Co 本公 股權	a quity itable to ompany 司應佔 百分比	Principal activities 主要業務
				Directly 直接	Indirectly 間接	
Concolor Holdings Limited	Ordinary 普通股	BVI/Hong Kong 英屬處女群島/香港	US\$1 1美元	100%	-	Investment holding 投資控股
Ethnocentric Investment Limited	Ordinary 普通股	BVI/Hong Kong 英屬處女群島/香港	US\$1 1美元	100%	-	Investment holding 投資控股
Like Capital Limited 讚賞資本有限公司	Ordinary 普通股	Hong Kong 香港	HK\$3 <b>3</b> 港元	_	100%	Investments of listed securities and unlisted bonds in Hong Kong 投資於香港之上市證券 及非上市債券
Huge Energy Holdings Limited 宏量控股有限公司	Ordinary 普通股	BVI/Hong Kong 英屬處女群島/香港	US\$1 1美元	100%	-	Investment holding 投資控股
Smart Able Holdings Limited 智毅控股有限公司	Ordinary 普通股	BVI/Hong Kong 英屬處女群島/香港	US\$1 1美元	100%	-	Investment holding 投資控股
Extra One Investments Limited	Ordinary 普通股	BVI/Hong Kong 英屬處女群島/香港	US\$1 1美元	100%	-	Investment holding 投資控股

The above table lists the subsidiaries of the Group which, in the opinion of the directors of the Company, principally affected the results or assets of the Group. To give details of other subsidiaries would, in the opinion of the directors, result in particulars of excessive length.

上表列出本公司董事認為主要影響本集團業績或 資產之本集團附屬公司。董事認為列出其他附屬 公司詳情,會令名單篇幅變得冗長。

## 綜合財務報表附註

For the year ended 30 September 2018 截至二零一八年九月三十日止年度

#### 34. OPERATING LEASE COMMITMENTS

## The Group as lessee

The Group leases its offices under operating lease arrangements.

At the end of the reporting period, the Group had commitments for future minimum lease payments under non-cancellable operating leases which fall due as follows:

## 34. 經營租約承擔 本集團作為承租人

根據經營租約安排,本集團租賃旗下辦公室。

於報告期末,本集團於以下期間屆滿之不可撤銷經營租約在未來之最低租金承擔如下:

		<b>2018</b> 二零一八年	<b>2017</b> 二零一七年
		HK\$	HK\$
		港元	港元
Within one year	一年內	133,100	134,200
In the second to fifth year, inclusive	第二年至第五年(包括首尾兩年)	-	121,000

Lease for rented premise are negotiated for an average of two years and rental are fixed for an average of two years.

租賃物業租約期經商議後平均為兩年,而租金以平均兩年期釐定。

## FINANCIAL SUMMARY

## 財務概要

A summary of the published results, assets and liabilities of the Group for the last five financial years/period, as extracted from the audited financial statements, is set out as follows:

本集團摘自經審核財務報表之過去五個財政期年度/ 期間之已刊發業績、資產與負債概要載列如下:

RESULTS			業績			
					Fifteen months	
		Year ended	Year ended	Year ended	ended	Year ended
		30 September	30 September	30 September	30 September	30 June
		2018	2017	2016	2015	2014
		截至	截至	截至	截至	截至
		二零一八年	二零一七年	二零一六年	二零一五年	二零一四年
		九月三十日	九月三十日	九月三十日	九月三十日	六月三十日
		止年度	止年度	止年度	止十五個月	止年度
		HK\$	HK\$	HK\$	HK\$	HK\$
		港元	港元	港元	港元	港元
Turnover	營業額	(179,754,212)	(514,825,909)	(235,969,328)	406,671,315	136,230,385
// coo//profit hoforo toy	除税前(虧損)/盈利	(244 424 004)	(E77 0E1 01C)	(265 FG1 002)	250 402 102	60.260.411
(Loss)/profit before tax Income tax (expense)/credit	所得税(開支)/抵免	(244,421,994)	(577,951,816)	(265,561,083) 58,555,454	358,403,182	60,360,411
	加特忱(州文)/ 抵先 ————————————————————————————————————		(10,065,716)	50,555,454	(60,922,203)	12,204,732
(Loss)/profit for the year/period attributable	本公司股權持有人					
to equity holders of the Company	應佔年度/期間					
	(虧損)/盈利	(244,421,994)	(588,017,532)	(207,005,629)	297,480,979	72,565,143
ACCETO AND LIABILITIES			次文印名	<b>'=</b>		
ASSETS AND LIABILITIES			資產與負	-		
		30 September	30 September	30 September	30 September	30 June
		2018	2017	2016	2015	2014
		二零一八年	二零一七年	二零一六年	二零一五年	二零一四年
		九月三十日	九月三十日	九月三十日	九月三十日	六月三十日
		HK\$	HK\$	HK\$	HK\$	HK\$
		港元	港元	港元	港元	港元
Total assets	總資產	751,497,253	1,014,021,190	1,230,257,810	1,633,577,444	751,912,182
Total liabilities	總負債	(15,943,215)	(33,775,099)	(108,965,838)	(299,667,173)	(65,700,698)
Total equity attributable to holders of	本公司股權持有人					
the Company equity	應佔權益總額	735,554,038	980,246,091	1,121,291,972	1,333,910,271	686,211,484



