

BE A GREAT

Enhance network capabilities

Strive to build premium networks with broader coverage, strengthened capabilities, higher quality and better experience, and open up the information channels for economic and social development

• Net addition of mid-band 5G base stations: 310k, net addition of 900MHz 5G base stations: 170k

• Net addition of 10G PON ports: 2.14 million

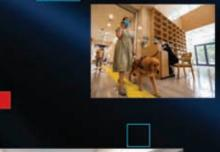
No. of cities covered by government and enterprise premium network: 307

"One resource pool per city" in 170 cities



BE A GREAT









生产数据实时呈

Empower the digital transformation of thousands of industries Drive deeper integration of digital technologies with production and operations to enable new use cases, in order to continuously support industrial digitisation

- •
- Fully 5G-connected factories: > 1,600 •
- •

• Cumulative no. of 5G industry application projects: >16,000 Full coverage of 52 categories of national economy Successfully built benchmark projects - 5G+ textile manufacturing, 5G+ Internet of Vehicles, 5G+ smart medical care etc.

BE A GREAT

...

Safeguard information security Establish a comprehensive security capability system integrating cloud, management, terminals, data and applications to safeguard the robust development of the digital economy

....

• Security operation personnel: >1,200

•

- Big Security revenue: +380%

Cumulative no. of customers served by security capabilities: > 10,000

EMBRACE

economies

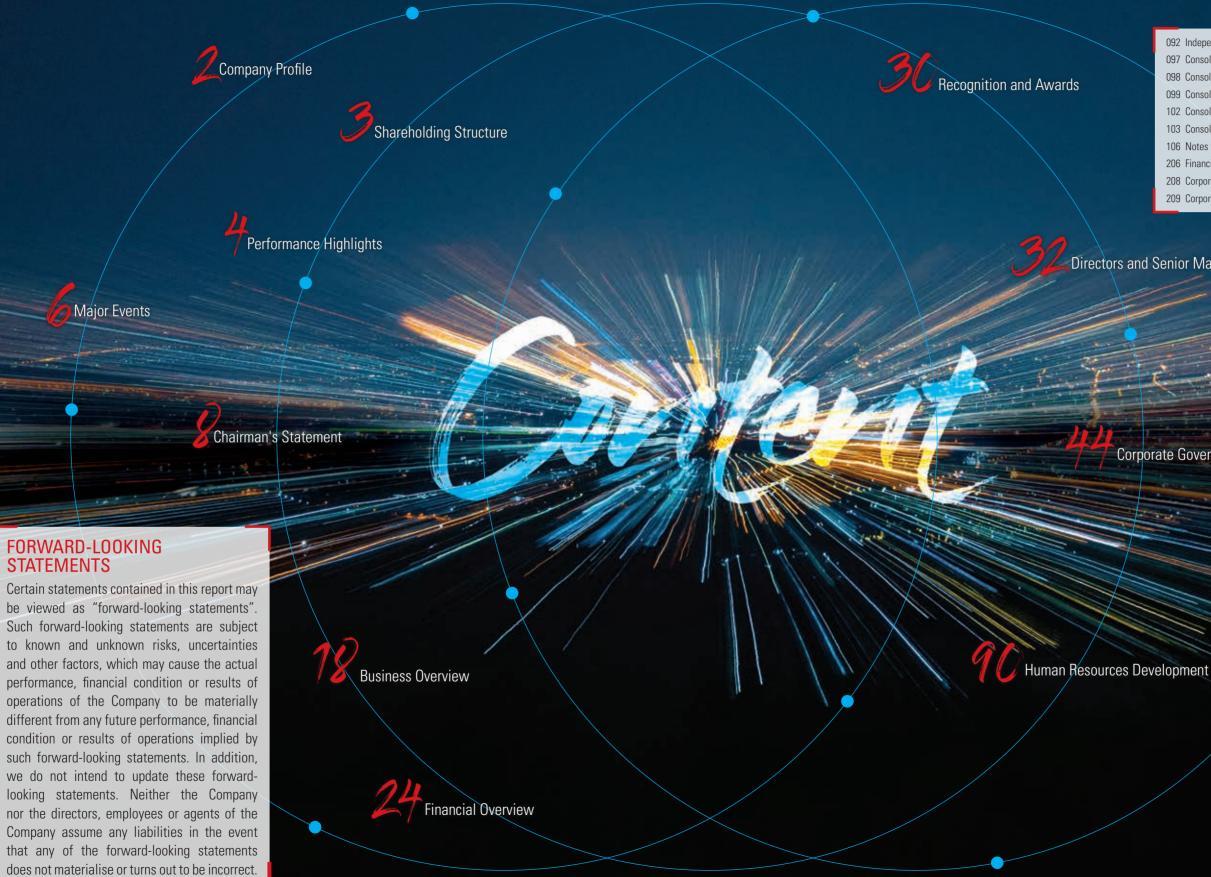
OF THE DIGITAL ECONOMY

Accelerate the deep integration of the digital and real

 Industry Internet revenue: +28.6% Unicom Cloud revenue: +121% Net profit¹: +16.5%

Contraction of the second

Net profit represents the profit attributable to equity shareholders of the Cor



- 092 Independent Auditor's Report
- 097 Consolidated Statement of Income
- 098 Consolidated Statement of Comprehensive Income
- 099 Consolidated Statement of Financial Position
- 102 Consolidated Statement of Changes in Equity
- 103 Consolidated Statement of Cash Flows
- 106 Notes to the Consolidated Financial Statements
- 206 Financial Summary
- 208 Corporate Information
- 209 Corporate Culture

Directors and Senior Management

Corporate Governance Report

Report of the Directors

COMPANY PROFILE

China Unicom (Hong Kong) Limited (the "Company") was incorporated in Hong Kong in February 2000 and was listed on the New York Stock Exchange ("NYSE")# and the Stock Exchange of Hong Kong Limited on 21 June 2000 and 22 June 2000 respectively. On 1 June 2001, the Company was included as a constituent stock of the Hang Seng Index. The Company merged with China Netcom Group Corporation (Hong Kong) Limited on 15 October 2008.

The Company has been one of the "Fortune Global 500" companies for consecutive years, and ranked 267th in "Fortune Global 500" for the year 2022. It was also voted as "Asia's Most Honored Telecom Company" in 2022 for the seventh consecutive year by Institutional Investor.

The Company positions as a national team in the operation and service of digital information infrastructure, a key force in the establishment of Cyber Superpower, Digital China and Smart Society as well as a frontline troop in the integration and innovation of digital technologies. The Company's corporate strategy is upgraded to "strengthen and solidify, preserve and innovate, integrate and open". It highlights the strengthening of network and service foundation in order to consolidate the fundamentals. It highlights the integrity of network and expansion into new digital and intelligent models to make a good portfolio. It highlights the integration of factors and market convergence and succeed as a team with partners. Under the new positioning and strategy, the Company sails along the main channel of digital economy at full strength, and regards "Big Connectivity, Big Computing, Big Data, Big Application and Big Security" as its main responsibilities and businesses, seeking to achieve total upgrade in the momentum, path and means of its development. It strives to tap new growth opportunities, enhance customer value, and better serve and integrate into the new paradigm.

In order to become a world-class enterprise with global competitiveness, the Company resolutely carries out national missions and holistically builds comprehensive digital information infrastructure with industryleading coverage, breadth and depth, so as to build an unobstructed information channel and a new digital base for economic and social development. It resolutely implements the Cyber Superpower strategy, serves the construction of Digital China and Smart Society, and grasps the direction of digital, networkbased and intelligent transformation. Using technologically leading and highly integrated digital services which are "comprehensive in coverage, fully online and cloudified, green and one-stop," it helps thousands of industries "migrate to the cloud, and use data for intelligent empowerment". It resolutely implements innovation-driven development, and focuses on core technologies and key applications. Through integrated innovation, it turns itself into a technological innovation enterprise and achieves a high level of independence in digital technologies, becoming an important part of the national strategic technological power.

The Company strives to be the "new engine" that empowers social and economic transformation, fully utilises the advantages of Big Data and communication network technology, and promotes the development of the digital economy and information consumption upgrade, so as to transform the drivers of economic development, enhance customers' satisfaction and sense of reward in information and communication services, and let the whole society further enjoy the new benefits brought by information and communication development.

Note:

The Company's ADSs were delisted from the New York Stock Exchange on 18 May 2021. Please refer to the Company's announcement dated 23 July 2021 for details

35.8%

17.9%



China Unicom **Group Corporation** (BVI) Limited

100%



- in November 2020.
- the core management talents and professional talents.
- *** Excluded the interest regarding the pre-emptive right owned by China Unicom Group Corporation (BVI) Limited in 225,722,791 shares of the Company

SHAREHOLDING STRUCTURE

64.2%

Strategic investors^{*}, employee restrictive incentive share** and other public shareholders

CHINA UNITED NETWORK COMMUNICATIONS LIMITED

(Issued shares: approximately 31.8 billion shares)

82.1% China Unicom (BVI) Limited 53.5%

CHINA UNICOM (HONG KONG) LIMITED

(Issued shares: approximately 30.6 billion shares)

20.1% — Public Share

In 2017, approximately 10.9 billion shares of China United Network Communications Limited were acquired by the strategic investors introduced by the mixed ownership reform through non public share issuance and transfer of existing shares. These shares were no longer restricted from sale

** Pursuant to the phase 2 restrictive share incentive scheme in 2022, China United Network Communications Limited granted restricted shares to

As at 31 December 2022

Annual Report 2022 / 003

PERFORMANCE HIGHLIGHTS

Financial Highlights (RMB millions)	2022		Change YoY
Operating Revenue		327,854	8.3%
Service Revenue ¹		296,153	7.8%
Of which: Industry Internet Revenue		54,779	28.6%
EBITDA ²		96,321	3.0%
Net Profit ³		14,368	16.5%
Basic EPS (RMB)		0.470	16.5%
Dividend per share⁴ (RMB)		0.216	26.9%

Service revenue = operating revenue - sales of telecommunications products

² EBITDA represents profit for the year before finance costs, interest income, share of net profit of associates, share of net profit of joint ventures, other income-net, income tax expenses, depreciation and amortisation. As the telecommunications business is a capital-intensive industry, capital expenditure and finance costs may have a significant impact on the net profit of the companies with similar operating results. Therefore, the Company believes that EBITDA may be helpful in analysing the operating results of a telecommunications service operator like the Company. However, it is a non-GAAP financial measure which does not have a standardised meaning and therefore may not be comparable to similar measures presented by other companies

³ Net profit represented profit attributable to equity shareholders of the Company

⁴ The proposed 2022 final dividend of RMB0.109 per share is subject to approval by the shareholders at the annual general meeting. Together with the interim dividend of RMB0.165 per share already paid, total dividend for the year is RMB0.274 per share

INDUSTRY INTERNET REVENUE (RMB BIL)

UNICOM CLOUD¹ REVENUE (RMB BIL)

and in the second



36.1 A 121%

²⁰²¹ **16.3**

²⁰²¹ 54.8 ^ 28%

²⁰²⁰ 42.7




innovative solutions

IOT REVENUE (RMB BIL)




BIG DATA REVENUE (RMB BIL)



²⁰²¹ **2.6**

¹ Unicom Cloud revenue included revenue of cloud resources, cloud platforms, cloud services, cloud integration, cloud interconnection, cloud security, etc., generated from integrated



Annual Report 2022 / 005

MAJOR EVENTS

February 2022

China Unicom acted as the sole official telecommunication service partner of the Beijing 2022 Winter Olympics and Paralympic Winter Games.

China Unicom adhered to the concepts of "Green Olympic Games, Sharing Olympic Games, Open Olympic Games, and Honest Olympic Games" and earnestly implemented the requirements of "Simple, Safe and Wonderful" competitions. With the "Smart Winter Olympics" strategy, it comprehensively achieved zero fault in network support, zero complaint in event service, zero infection in personnel, and successfully completed the task of securing communications for the Winter Olympics. For the first time, China Unicom applied IPv6+ technology to the private network of the Winter Olympics, provided high-quality network services for the broadcast of the Beijing Winter Olympics by leveraging capabilities such as network slicing, segment routing and latency optimisation.

March 2022

Implementing its new strategy, China Unicom broke with its 20-year tradition since listing and optimised monthly operational statistics disclosure for the first time to promote new value and be a trusted partner for investors.

April 2022

With "Unicom Cloud", a reliable digital intelligence cloud, as the foundation, China Unicom launched "Moutai Cloud" together with Guizhou Maotai to help "iMaotai" cope with heavy data traffic.

May 2022

Focused on key vertical industries, China Unicom set up 10 industry forces covering 9 major sectors, combined with 17 professional subsidiaries and 19 industrial Internet companies, so as to build a team with industry knowledge.

June 2022

China Unicom cultivated new momentum for green development through the implementation of "dual-carbon" missions in an orderly manner.

July 2022

Three telecom operators joined hands for the first time to organise a listed telecom companies investor briefing, helping the capital market to gain a deeper understanding of the new development and value of the telecom industry in embracing the digital economy.

November 2022

China Unicom obtained approval from the Ministry of Industry and Information Technology to refarm 900 MHz band spectrum resources for 5G system, which is conducive to China Unicom's rapid promotion of 5G coverage in rural and remote areas with less investment.

December 2022

China Unicom convened a partner conference where it unveiled a new chapter of strategic cooperation with Tencent, JD.com, Alibaba and Baidu to leverage their respective capability advantages in various fields such as digital information infrastructure.

China Unicom entered into a new commercial pricing agreement and service agreement with China Tower Corporation Limited.





CHAIRMAN'S STATEMENT

Dear Shareholders

2022 was a year when the digital economy played a prominent role as the "accelerator" of national economy and became a key driver of economic recovery. It was also a year when China Unicom firmly stayed on the main channel of the digital economy and commenced the full implementation of its new strategy. Adhering to the strategic guidance of "Strengthen and Solidify, Preserve and Innovate, Integrate and Open" and shouldering responsibilities as "the national team, the key force and the frontline troop", we unveiled a new paradigm for the Company's faster transformation into a leading enterprise in digital technologies. We stayed forward-looking and vigorously enhanced basic network capabilities and customer service quality. We adhered to innovation-driven development and made multiple achievements in the five main businesses while our core technological innovation capabilities were improved significantly. We insisted on open cooperation, as our integrated operation and service system continuously improved and the industry ecosystem strengthened significantly. The Company's development scaled new historical heights.

William Matter

LIU LIEHONG Chairman and Chief Executive Officer



OVERALL RESULTS

the Company's listing.

In the face of tremendous opportunities in the vast blue ocean of the digital economy, we actively built up our core capabilities. Our full-year capital expenditure reached RMB74.2 billion, which has laid a solid foundation for the stable and long-term development of the Company. The Company continued to be in a strong and healthy financial position in recent years. Its liabilities-to-assets ratio remained at a reasonable level of 46.5%, and its finance costs decreased by 20.9% year-on-year. The Company's financial strength and ability to counter risks were continuously enhanced.

The Company highly values shareholder return. Taking into consideration the Company's good business development, the Board proposed a final dividend of RMB0.109 per share. Together with the interim dividend of RMB0.165 per share already paid, the full-year dividend reaches RMB0.274 per share, representing a year-on-year increase of 26.9%. The Company will continue to strive to enhance profitability and shareholder return in the future.

In 2022, the Company achieved "four new highs" in business development: Firstly, operating revenue reached RMB354.9 billion, up by 8.3% year-on-year, which was the highest growth rate in nine years. Secondly, the profit attributable to equity shareholders of the Company reached RMB16.7 billion, representing a year-on-year increase of 16.5%. Excluding non-operating gains and losses¹, the profit attributable to equity shareholders of the Company reached a new high since the Company's listing. Thirdly, the proportion of Industry Internet in service revenue exceeded 20% for the first time, and the proportion of innovative business revenue reached a record high. Fourthly, EBITDA² reached RMB99.2 billion, hitting a record high since

We resolutely implemented the Cyber Superpower, Digital China and Smart Society strategic deployments. Today, China Unicom is accelerating its transformation from a traditional operator to a leading enterprise in digital technologies. We have achieved transformation and upgrade in four dimensions: First is the upgrade of connectivity scale and structure, which expanded from human connections previously to the connections of people, devices and things as we vigorously developed Internet of Things (IoT) and industrial Internet. Second is the upgrade of our core functions, which expanded from basic connectivity to five main responsibilities and main businesses, namely Big Connectivity, Big Computing, Big Data, Big Application and Big Security. Third is the upgrade of service and empowerment. With the integration of next-generation information technologies such as 5G, cloud computing, Big Data, artificial intelligence (AI) and blockchain and the real economy, our capability to serve the digital government, digital society and digital economy was further enhanced. Fourth is the upgrade of our development philosophy. We changed from the traditional market-driven development model to one which is dually driven by both market and innovation. In particular, we increased investment on technological innovation and talents, unleashing unprecedented momentum of innovative development.

CHAIRMAN'S STATEMENT

FORWARD-LOOKING AND DEDICATED TO BUILDING UP BASIC CAPABILITIES

Network is the foundation of development, and service is the fundamental of the industry. Since the implementation of the new strategy, we have been making great efforts to construct intelligent and comprehensive digital information infrastructure, actively building an unobstructed information channel and a new digital base for economic and social development. We spared no effort to enhance our service quality and strived to build "fully integrated" high-quality service. We have won extensive praise for our service reputation that draws customers from afar.

Further cemented network foundation

In the past year, the Company continued to increase its investment in basic network capabilities, and the construction of "four premium networks" made remarkable progress. For 5G premium network, 310,000 5G mid-band base stations and 170,000 900M base stations were added, with the administrative village coverage reaching 96%. The scale and coverage of mid-band 5G were on par with the industry, which helped our mobile subscriber scale reach a new high. For broadband premium network, we maintained our leading advantage in Northern China. 2.14 million 10 G PON ports were added. Urban residential coverage³ in Southern China reached 80%, which laid a solid foundation for the rapid growth of broadband subscribers in the past two years. For government and enterprise premium network, 307 cities and nearly 150,000 commercial buildings were covered. The Company continued to consolidate its industry-leading leased line brand, with accelerating leased line revenue growth. For computing power premium network, the Company actively implemented the Eastern Data and Western Computing strategy, enhanced the "5 + 4 + 31 + X" multi-tier architecture, and strengthened its leading advantage in backbone network latency and multi-cloud collaboration. Computing power investment for the year amounted to RMB12.4



billion. Supply of resources was more abundant with "one resource pool per city" in 170 cities and over 400 MEC nodes. Deployment of computing power was improved with the number of IDC cabinets reaching 363,000 and 23 provinces covered by 1,000-cabinet IDCs. Our multi-cloud collaboration capability has been industry-leading, with the lowest backbone transmission latency in the industry and 336 internal and external cloud resources pools connected. In the future, the Company will continue to enhance its resource supply capacity in various aspects such as cloud computing, IDCs and backbone carrier network to further strengthen the foundation for the rapid development of the digital economy.

Our co-build co-share with China Telecom continued to deepen, with the number of shared 5G base stations reaching a million, accounting for 30% of the world's total 5G base stations. We vigorously promoted 700M base station roaming in remote rural areas, and has started commercial trial on live network. The number of shared 4G base stations reached 1.1 million, and cross-sector co-build co-share of infrastructure such as poles and pipelines was also being executed and advanced. Through 5G/4G co-build co-share, we have saved more than RMB270 billion in investment for the country on a cumulative basis, and can save operating costs of more than RMB30 billion a year and reduce carbon emissions by more than 10 million tonnes a year.

Further bolstered service quality

We have been adhering to the original aspiration of "people's post and telecommunications for the people". Being customer-centric, we insist on creating value for customers. The Company further leveraged its edges in unified and centralised operation as well as data integration. Resolution ratio of smart customer service exceeded 98%, and smart customer service ratio exceeded 83%. Customer perception improved significantly, and the valid complaint rate compiled by the Ministry of Industry and Information Technology (MIIT) hit another record low. The Company strengthened customer care. It launched the Elderly Exclusive Service Campaign and a brand-new youth-focused brand "Unicom WO Pai". It optimised hotline operations with industry-leading daily get-through rate in 31 provinces. It bolstered service system and shaped differentiated service reputation. It enhanced service effectiveness, with satisfactory resolution rate of customer issues improved by 22 percentage points.

CHAIRMAN'S STATEMENT

EMBRACING INNOVATION TO UNLOCK NEW GROWTH POTENTIAL

On the basis of ensuring stable development, we continued to promote in-depth and multi-dimensional innovation and transformation, striving to find a way of development with the characteristics of China Unicom. The Company achieved stable development in the personal and household markets with dual improvement in the scale and value of basic businesses, providing good support to overall growth. It accelerated innovation and transformation and consolidated unique advantages. Industry Internet, a new growth engine, brought brand-new vibrancy to the Company's development in the new era. In 2022, the Company's service revenue reached RMB319.3 billion, up by 7.8% year-on-year.

Solidified basic businesses

In 2022, the Company overcame the adverse impact of the pandemic and made new breakthroughs in the scale and value of Big Connectivity. The number of mobile billing subscribers exceeded 320 million. The penetration rate of 5G package subscribers reached 66%, signifying improved subscriber structure. The Company optimised the product mix of its basic businesses. Mobile subscriber ARPU increased for three consecutive years, evidencing further enhancement of subscriber value. Riding on industry development trends, the Company took advantage of "dual gigabit" network upgrade to build an integrated and segmented development model and create a foundation for the sustainable growth of broadband business. The number of fixed-line broadband subscribers exceeded 100 million. The net addition of subscribers exceeded 8 million for two consecutive years. The penetration rate of broadband subscribers reached 75%. The integrated ARPU exceeded RMB100 for the first time, further opening up the huge development potential of the household market. The Company strengthened the supply of 5G digital smart living and smart home application products by launching new products and services such as 5G New Calling, elderly exclusive service and "Unicom WO Pai", etc., vigorously leveraging differentiated advantages driven by product innovation, so as to build up the momentum of the innovative transformation and continuous growth of basic businesses.

Faster growth of innovative businesses

The Company's Industry Internet business continued to accelerate with revenue in 2022 exceeding RMB70 billion for the first time, representing a year-on-year growth of 29%. Both its scale and growth rate improved. The value of Big Connectivity grew, with the number of IoT connections reaching approximately 390 million. We had nearly 70% market share in new 5G connections. We were the first operator with IoT connections exceeding human connections. IoT revenue amounted to RMB8.6 billion, up by 42% year-on-year. Non-connection revenue grew by 63%, significantly outperforming the industry. The Company was building up momentum in Big Computing as "Unicom Cloud⁴" continued to double with revenue in 2022 reaching RMB36.1 billion, up by 121% year-on-year. We launched Unicom Cloud version 7.0. We further bolstered our "secure digital smart cloud" brand image, and further enhanced our proprietary R&D and innovation capability. The full stack of our proprietary and controllable cloud is 100% self-developed and is compatible with more than 90% of domestic mainstream software and hardware products, meeting customers' localisation needs. The overall rating of our government affairs cloud platform ranked no. 1 in the country. In 2022, we implemented more than 10 provincial government affairs cloud projects and more than 200 hospital cloudification projects. The Company maintained its leadership in Big Data, and achieved revenue of RMB4.0 billion, up by 58% year-on-year. In recent years, we have provided digital government development services to more than 20 provincial governments and 100 municipal governments, and have provided Big Data capability support to 25 ministries and commissions. We deeply participated in the digital and intelligent operation of governments at all levels, highlighting our advantages in data governance and data security. The Company is leading the way in Big Application. By the end of 2022, it has built over 16,000 large-scale 5G application projects on a cumulative basis, which were replicated among 52 major categories of the national economy. It built more than 1,600 fully 5G-connected factories, establishing the no. 1 brand in "5G + Industrial Internet" and setting sail for a new journey which travels steadily and far. In 2022, the Company won the "Enterprise 5G Leadership Award" at the 19th 5G World Summit. The Company accounted for 40% of the project nominations at the 5th "Blooming Cup" (5G application contest) organised by the MIIT and won the most awards in the industry. Big Security achieved rapid growth. The Company set up a dedicated network and information security department and a cybersecurity research institute, with over 1,200 security operation staffs. It operated the Cybersecurity Industry Innovation and Development Alliance of China, and worked with nearly 400 partners to fortify the "New Great Wall" for cybersecurity. Big Security revenue in 2022 grew by nearly 4 times. Our security capabilities have served over 10,000 customers cumulatively.



CHAIRMAN'S STATEMENT

Deepened Technological Innovation Transformation The Company has made milestone progress in achieving high-level independence and competence in technologies. We established China Unicom Science and Technology Association and engaged 16 fellows as special experts of the Technology Committee. Our technological innovation was strengthened with industry-leading R&D spending intensity. R&D expenses in 2022 increased by 43% year-on-year. The proportion of technological innovation talents reached 30%. We were granted 1,666 patents. Revenue of self-developed products increased by more than 70% year-on-year. We stepped up efforts in core technological R&D, and put into application 63 outcomes such as signal Big Data platform, 5G full connectivity platform and self-developed UPF, etc. With the upgrade of our smart brain, 402 kinds of online services have been made available in the China Unicom APP. enabling total online experience of core businesses. The Company was awarded the honorary title of "Outstanding Contribution Enterprise in Technological Innovation" by the SASAC for three consecutive years, and was awarded the 2022 World Internet Leading Technological Achievement Award as well as the First Prize at the 2022 World Artificial Intelligence Conference. These accolades proved the rapid improvement of China Unicom's technological innovation and strengthened our determination to make further inroads in technological innovation.

SHARING THE DEVELOPMENT BENEFITS OF THE ERA THROUGH OPEN COOPERATION

In the digital era, cross-sector collaboration is commonplace. With integration of factors such as technologies and production processes as well as commercial and market convergence, new vitality emerges in various industries. We continued to promote open cooperation ecosystem and actively lead collective efforts. Taking advantage of its pivotal position in the upstream and downstream value chain, the Company attracted more partners to join the ecosystem. It took the initiative to integrate into the development of the digital economy, and deepened integration and open cooperation. The Company fully promoted the capability generation model of "one China Unicom







with integrated capabilities and operating services" and established 10 industry forces covering 9 major sectors. It fully combined the systematic professional capabilities of 17 professional subsidiaries and 19 industrial Internet companies with the national four-tier operational system comprising the headquarters, provinces, cities, counties and villages to provide customers with integrated solutions and operating services. Synergy between domestic and international operations have been boosted. We have international Internet interconnection with more than 140 operators worldwide, with international interconnection bandwidth reaching 100 Tbps. Data roaming service covers nearly 250 countries and regions. We served and integrated into local economic and social development more proactively, and signed strategic cooperation agreements with 27 provincial governments and 109 large enterprises. We provided digital village services to more than 230,000 administrative villages, building the no. 1 brand in digital villages. Our cooperation with Tencent, Alibaba, JD.com, Baidu and other strategic investors was comprehensively upgraded as we worked with them to jointly promote value creation. We actively embraced the comprehensive registration system reform. China Unicom Smart Connection Technology Limited, a subsidiary of the Company, is proposed to be spun off and listed on the Sci-Tech Innovation Board to share the fruitful benefits and promising prospects of the Company's development with more investors. It will strive to contribute to the development of Transportation Superpower, Cyber Superpower and Digital China with the power of China Unicom.

SOCIAL RESPONSIBILITY AND CORPORATE GOVERNANCE

As a warm-hearted, responsible and bold enterprise, China Unicom always believes in extending kindness through technology and sharing warmth with actions. The Company actively devoted itself to the development of social welfare undertakings, and deeply focused on the four major areas of ideological continuity, social livelihood, environmental protection and pandemic safety. As always, China Unicom implemented national requirements with practical actions, fulfilled social responsibilities in return to people's trust, and contributed to the construction of a warm and harmonious society. We continued to provide love and assistance to diversified groups such as the elderly, left-behind children, labour workers and youth students. Believing in sustainable development, the Company cares deeply about environmental protection on an ongoing basis. By frequently carrying out various voluntary campaigns, we contributed to ecological protection and restoration. The Company actively responded to national initiatives and shouldered responsibilities as a central state-owned enterprise. Driven by the three major means, reducing the rent of small and medium-sized enterprises, clearing outstanding payables to private enterprises and reducing financing costs of small and medium-sized enterprises, the Company dedicated itself to helping small and medium-sized enterprises overcome difficulties, strongly underpinning the prosperity and development of market economy. We continued to strengthen the base for digital villages and consolidate the foundation for rural revitalisation and development, building an information highway for digital agriculture and smart village.

CHAIRMAN'S STATEMENT

We care about the realisation of capital market value and actively explore the reshaping and upgrade of valuation methodology. The Company took the lead in revamping the monthly disclosure metrics that had been used for 20 years, and joined hands with China Telecom and China Mobile to organise the first telco industry joint investor briefing. We are pleased to see the capital market's positive response to the Company's development prospects. As the first central SOE to echo attempt to reshape valuation methodology, the Company's performance in the capital market was outstanding with boosted share price and trading volume. Our share price has surged by over 90% from the trough⁵. Since November last year, China Unicom A Share, the controlling shareholder of the Company, has been the most traded stock in the A-share market during the period⁶. China Unicom actively responds to the reshaping of valuation methodology, and will continue to provide good return to shareholders and the market by enhancing corporate value.

The Company continued to improve its governance mechanism, enhance its execution, strengthen risk management and internal control to provide solid support for the sustainable and healthy development of the Company. It received numerous recognitions, including ranking 267th in "Fortune Global 500" for the year 2022, ranking 366th in "The Forbes Global 2000" for the year 2022 and being voted as "Asia's Most Honoured Telecom Company" by Institutional Investor for the seventh consecutive years.

OUTLOOK

Information is an important carrier for the evolution of human civilisation. Recently, new concepts such as Metaverse, digital twin and Al generated content (AIGC) have emerged and new technologies continuously redefine market perception, which has put forward greater challenges to the capacity and experience requirements of information pipelines and computing power network, while providing industry players with huge opportunities. By 2025, China's digital economy will exceed RMB60 trillion⁷. The huge market, the blue ocean of development and eye-catching technologies have created enormous prospects for future and imagination. Today, China Unicom is accelerating its transformation into a leading enterprise in digital technologies. We ride on the reshaping of valuation methodology to actively contribute to the high-quality development of a "Chinese modern capital market". In 2023, we will further step up investment. Capital expenditure will reach RMB76.9 billion, of which computing power network investment will account for more than 19% and grow by over 20% year-on-year, in an effort to solidify a digital base. We will further strengthen technological investment to develop more specialised and innovative products in the five main responsibilities and main businesses, so as to enhance our core competitiveness and innovation-driven capability. We will further build stronger operating service system. With a focus on strengthening county-level companies, we will bolster our marketing capabilities to enhance market-driven development. We will further

strengthen digital transformation, and comprehensively turn the Company's digital system from good to excellent, so as to enhance our digitally empowered production and operation capabilities. We will be a better "way-paver" to provide the "No. 1 connection" for the digital economy. We will be a better "enabler" to empower the digital transformation of thousands of industries. We will be a better "guard" to build the most reliable cybersecurity defence line for the development of the digital economy. We will continue to deeply implement the "1 + 9 + 3" strategic planning system, make new achievements in high-quality development with new morale and initiatives, and contribute to Chinese-style modernisation with digital, network-based and intelligent transformation. We will stabilise growth, enhance capability and create value, with an aim to maintain steady growth of service revenue, double-digit growth of net profit, and continuous improvement of return on equity in the year.

Last but not least, on behalf of the Board, I would like to express my sincere gratitude to all shareholders, customers and all sectors of society for their long-term care and support to the Company, and to all employees for their continued efforts and contributions.

Liu Liehong Chairman and Chief Executive Officer

Hong Kong, 8 March 2023

- Note 1: Excluding the one-off gain from the sale of CDMA network in 2008, the profit attributable to equity shareholders of the Company reached the highest since listing.
- Note 2: EBITDA represents profit for the year before finance costs, interest income, share of net profit of associates, share of net profit of joint ventures, other income-net, income tax expenses, depreciation and amortisation. As the telecommunications business is a capital-intensive industry, capital expenditure and finance costs may have a significant impact on the net profit of the companies with similar operating results. Therefore, the Company believes that EBITDA may be helpful in analysing the operating results of a telecommunications service operator like the Company. However, it is a non-GAAP financial measure which does not have a standardised meaning and therefore may not be comparable to similar measures presented by other companies.
- Note 3: Urban residential coverage rate in the 21 southern provinces.
- Note 4: Unicom Cloud revenue includes revenue of cloud resources, cloud platform, cloud service, cloud integration, cloud interconnection, cloud security, etc. generated from integrated innovative solutions.
- Note 5: Based on the intra-day lowest price of HK\$3.27 on 28 October 2022 and intra-day highest price of HK\$6.31 on 3 March 2023.
- Note 6: Cumulative trading volume for the period between 1 November 2022 and 3 March 2023.
- Note 7: Data were sourced from the China Academy of Information and Communications Technology.

BUSINESS **OVERVIEW**

2022 is the starting year for China Unicom to fully implement its new strategic plan. Adhering to the guidance of President Xi Jinping's Thought on Socialism with Chinese Characteristics in the new era, China Unicom resolutely implements the decision and deployment of the State Council. Sticking to its corporate positioning as the "national team in the operation and service of digital information infrastructure, key force in the establishment of Cyber Superpower, Digital China and Smart Society and frontline troop in the integration and innovation of digital technologies" and under the strategic guidance of "Strengthen and Solidify, Preserve and Innovate, Integrate and Open", the Company vigorously developed its five main responsibilities and main businesses, namely "Big Connectivity, Big Computing, Big Data, Big Application and Big Security", and steadily improved the effectiveness of the "1 + 9 + 3" strategic planning system, achieving a good start in the first year of the full implementation of its new strategy.

> CHEN ZHONGYUE Executive Director and President

In terms of "Big Computing", Unicom Cloud has been fully upgraded to version 7.0, with breakthroughs in core technologies. The core performance indicators of computing, storage and network were enhanced. The Company is the only operator that received excellent certification for its cloud-native container platform in financial scenarios. It successfully launched a self-developed operating system, CULinux, and a self-developed database. By deepening its "5 + 4 + 31 + X" cloud resource allocation and promoting further penetration of provincial nodes, the Company is gradually realising its deployment of computing power with one pool for one city. The new Unicom Cloud product system, which consists of industry cloud version, private cloud version and information technology innovation cloud version, comprehensively meets customers' needs for cloudification in all scenarios. The Company also supported the construction of digital government and smart city, provided technical support for pandemic prevention, and actively participated in the digital transformation of central state-owned enterprises.

In terms of "Big Data", the Company continued to upgrade its capabilities in integrated innovation of data, artificial intelligence, blockchain, consolidate its data governance, data security and data visualisation service capabilities, and improve its product system. The Company released the "Zizhi" Government Affairs Big Data Platform. 11 capabilities were included in the Data Governance Industry Map of the China Academy of Information and Communications Technology. In the fields of digital government, digital finance, smart culture and tourism, data security, etc., the Company has realised large-scale replication of provincial and municipal benchmark projects. China Unicom's Big Data business maintained rapid development, continuously led the industry in market share, and had the largest blockchain patent reserve among central state-owned enterprises.

In terms of "Big Connectivity", China Unicom seized the development opportunities of "dual-gigabit" and "IoT connections exceeding human connections", and adhered to coordinated development in terms of quantity, quality, structure, and efficiency. Strategic positioning, policy design, and resource allocation were all working in the same directions to achieve value-based operation based on scale, compliant development based on quality, integrated development based on structure, and effective development based on efficiency. The Company fully promoted the value-based operation with terminal-network-business synergy around the integration development of all subscribers, and focused on increasing the scale and value of connectivity. By December 2022, the subscriber scale reached a new record, with a cumulative total of 860 million "Big Connectivity" subscribers and broadband subscribers crossing the 100 million historical mark. 5G package subscribers reached a cumulative total of 210 million. The Company launched the "Gewu" device management platform, delving into the two major fields of smart cities and industrial internet, providing customers with convenient and professional device management services. China Unicom was the first operator in the industry with IoT connections exceeding human connections, with the cumulative number of IoT terminal connections reaching 386 million.

BUSINESS OVERVIEW

In terms of "Big Applications", the Company was committed to creating more diverse and user-friendly innovative products, deepening supply-side structural reform of products for individuals and households. China Unicom launched a 5G New Calling product series and constructed the "Unicom Smart Home" product system to bring new quality upgrade of experiences to its customers. China Unicom deeply implemented "one Unicom, integrated capability aggregation, and integrated operation service". It focused on vertical industries and honed its specialised and innovative abilities. The Company has independently developed more than 200 products in 14 fields including digital government, smart city, industrial Internet and medical and healthcare, with new contract value of more than RMB10 billion for the year, more than the previous 3 years combined. Based on the 5GC 2B three-dimensional network architecture featuring "One cloud with extensive network coverage", the Company continued its innovation of 5G private network PLUS, and won the "Enterprise 5G Leadership Award" at the 19th 5G World Summit hosted by Informa Tech. Furthermore, the Company released the 5G Private Network Product System 3.0 and created 50 innovative application products to serve more than 3,800 industry private network customers, with more than 16,000 "commodity flat" projects of large-scale 5G application. Taking the construction of fully 5G-connected factories for industrial enterprises in key industries, including steel, mining and equipment manufacturing as a means, the Company penetrated into the construction of application in 20 scenarios across the industry, creating more than 1,600 fully 5G-connected factory projects. It has preliminarily achieved scale application in auxiliary production processes such as on-site auxiliary assembly and intelligent logistics in the factory, etc. and is penetrating into core application scenarios such as remote equipment control and flexible production and manufacturing.





In terms of "Big Security", the Company leveraged the advantages of its basic network resources and four-level operation system to create a "cloud, network, data and service" integrated security product and operation service system. The Company launched "Mogong" security operation service platform and continuously upgraded Unicom Cloud Shield Anti-DDoS Pioneer, Large Network Situational Awareness and other advantageous products. The Company jointly created an industrial ecology and launched a security cloud market, thereby continuously meeting the diversified and scenario-based security needs of the government and large enterprises. China Unicom has provided services to more than 200 leading customers. In the provision of network security support services for major events such as the Beijing Winter Olympics, the National People's Congress, and the 20th National Congress of the Communist Party of China, the Company achieved zero accident, zero mistake and zero complaint.

In terms of marketing strategies, the Company pursued coordinated development of quantity, quality, structure and efficiency, with an aim to realise scale-based value management, compliant development based on quality, integrated development based on structure, and effective development based on efficiency. Firstly, the Company accelerated the development of "dual gigabit" in terms of scale, application and integration. It promoted 5G digital smart living to drive mobile business's new advancement in scale and value, and promoted 1000M smart home to drive broadband business to achieve new heights in terms of scale and value. It revamped brand operations, enhanced the scale and value of connectivity, so as to secure a leading position in customer perception. Secondly, the Company accelerated the innovation of products and modes of computing-network integration, focused on the new supply of large-scale integration products for key businesses and markets, and strengthened the operation of Unicom APP. It drove the new upgrade of 2I2C products and marketing models supported by three gigabit, deepened the transformation of "platform + cloud network + X" model, and accelerated the iteration of platform functions. It accelerated the construction of key market products, touchpoint systems, marketing organizations and responsibility systems, leading and promoting innovative transformation of marketing models in segmented markets. Thirdly, the Company accelerated total integration based on fixed-line and mobile integration as well as

BUSINESS OVERVIEW

high-quality structural upgrade of subscribers, realising the deep integration of all factors including fixed-line and mobile, cloud network, terminal, application, finance and account. With the integration and mutual promotion of all professions and integrated development of online and offline touchpoints, the Company achieved new value through the in-depth operation of all customers.

In terms of marketing channels, the Company further constructed the OMO digital marketing service system and strived to promote the transformation to the all-factor integrated operation system for targeted market segments. Firstly, a marketing service organisation for segmented markets has been initially established: focusing on the targeted market segments, the Company restructured its marketing service organisational structure, upgrading the channel management-oriented sales model to a new model of BU-based coordination involving multiple professions, so as to keep close to customers, integrate into the scenarios and drive the "platform + cloud network + X" marketing transformation. Secondly, physical channel deployment has been optimized by the dual revitalisation of channels and terminals: the Company actively implemented the plan for dual revitalisation of channels and terminals, focused on the construction of channel and terminal integration capabilities, enhanced the retail capabilities of terminal channels, and strengthened the cooperation with terminal manufacturers and outlets, so as to enable wider access of physical channels, keep close to customers and optimise channel deployment and structure. Thirdly, the Company made outstanding achievements in online and offline integration of five capabilities: it unified production tools to enable "one-screen handling", unified order





scheduling to efficiently support front-line production, unified production delivery to significantly improve production efficiency, unified traffic aggregation to maximise the value of big data, and unified resource visualisation to realise the digital display of "3+2" grids.

In terms of network capabilities, with a focus on its five main responsibilities and main businesses, while pursuing moderate advancement, promoting use through construction and combining construction with use, the Company unswervingly increased its investment to facilitate the construction of digital information infrastructure and accelerate the building of four premium networks of 5G, broadband, government and enterprise, and computing power. The Company made great efforts to enhance its core competitiveness, sustainable development capabilities and value creation capabilities, thereby promoting network quality to a new level and further laying a solid network foundation for the Company's high-quality development.

As at the end of 2022, the Company had 1 million mid-band 5G base stations, 170,000 newly built 900M low-band base stations, and 2,276,000 4G base stations in operation, including 1,696,000 self-built 4G base stations and sharing 580,000 of China Telecom's 4G base stations. 5/4G coverage in administrative villages reached 96%. As for the fixed-line network, the Company continued to expand network coverage in new regions and stepped up the network upgrade in PON + LAN areas. The total number of broadband access ports reached 250 million, of which FTTH ports accounted for 93.2%. The Company continued to optimise its international network deployment. As at the end of 2022, the international submarine cable capacity, international Internet outbound capacity and inbound bandwidth reached 79.5T, 5.96T and 4.83T, respectively. The Company's international roaming services covered 626 operators in 260 countries and regions.

FINANCIAL OVERVIEW

OVERVIEW

In 2022, the Company firmly progressed to the Company's "1 + 9 + 3" strategic planning, total revenue was RMB354.94 billion in 2022, up by 8.3% year-on-year. Service revenue reached RMB319.35 billion, up by 7.8% year-on-year. Net profit¹ was RMB16.74 billion, up by RMB2.37 billion year-on-year.

In 2022, the Company's net cash flow from operating activities was RMB100.54 billion. Capital expenditure was RMB74.20 billion. Liabilities-to-assets ratio was 46.5% as at 31 December 2022.

REVENUE

In 2022, the Company's revenue was RMB354.94 billion, up by 8.3% year-on-year, of which, service revenue was RMB319.35 billion, up by 7.8% year-on-year due to continuous optimisation of the revenue mix.

319.35

99.17

SERVICE REVENUE (RMB BIL)

0.46

EBITDA² (RMB BIL)

INDUSTRY INTERNET BUSINESS SERVICE REVENUE (RMB BIL)

024 / China Unicom (Hong Kong) Limited

The table below sets forth the composition of service revenue, and the percentage contribution of each service to total service revenue for the years of 2022 and 2021:


	2022		2021	
	As a			As a
	percentage		percentage	
	Total	of service	Total	of service
(RMB in billions)	amount	revenue	amount	revenue
Service revenue	319.35	100.0%	296.15	100.0%
Include: Basic business	248.89	77.9%	241.37	81.5%
Industry Internet business	70.46	22.1%	54.78	18.5%

Basic Business

In 2022, service revenue from basic business was RMB248.89 billion, up by 3.1% year-on-year.

Industry Internet Business

In 2022, service revenue from Industry Internet business was RMB70.46 billion, up by 28.6% year-onyear.



FINANCIAL OVERVIEW

COSTS AND EXPENSES

In 2022, total costs and expenses amounted to RMB342.60 billion, up by 8.0% year-on-year.

The table below sets forth the items of the costs and expenses and their respective percentage of the revenue for the years of 2022 and 2021:

	2022 2		021	
		As a		As a
	Total	percentage	Total	percentage
(RMB in billions)	amount	of revenue	amount	of revenue
Operating costs	342.60	96.5%	317.18	96.7%
Include: Interconnection charges	10.95	3.1%	11.56	3.5%
Depreciation and amortisation	86.83	24.4%	85.65	26.1%
Network, operation and support				
expenses	56.42	15.9%	53.09	16.2%
Employee benefit expenses	60.72	17.1%	58.94	18.0%
Include: salaries under				
employment contract	40.85	11.5%	39.75	12.1%
Costs of telecommunications				
products sold	34.72	9.8%	30.68	9.4%
Selling and marketing expenses	34.46	9.7%	32.21	9.8%
General, administrative and other				
operating expenses	58.50	16.5%	45.05	13.7%

Interconnection charges

The interconnection charges were RMB10.95 billion in 2022, down by 5.3% year-on-year and, as a percentage of revenue, changed from 3.5% in 2021 to 3.1% in 2022.

Depreciation and amortisation

Depreciation and amortisation charges were RMB86.83 billion in 2022, up by 1.4% year-on-year and, as a percentage of revenue, changed from 26.1% in 2021 to 24.4% in 2022.

Network, operation and support expenses

The Company expanded the scale of the basic network and relevant infrastructure. Network, operation and support expenses were RMB56.42 billion in 2022, up by 6.3% year-on-year and, as a percentage of revenue were basically stable, changed from 16.2% in 2021 to 15.9% in 2022.

Employee benefit expenses

The Company continued to optimise the operating results assessment to strengthen performance, effectiveness and the recruitment of innovative talents, employee benefit expenses were to RMB60.72 billion in 2022, up by 3.0% year-on-year and, as a percentage of revenue, changed from 18.0% in 2021 to 17.1% in 2022.

Cost of telecommunications products sold

Costs of telecommunications products sold were RMB34.72 billion and revenue from sales of telecommunications products were RMB35.59 billion in 2022. Gross profits on sales of telecommunications products was RMB0.87 billion.

Selling and marketing expenses

With the Company fully strengthening digital empowerment and accelerating O2O integrated operation development, selling and marketing expenses were RMB34.46 billion in 2022, up by 7.0% year-on-year and, as a percentage of revenue, decreased from 9.8% in 2021 to 9.7% in 2022.

General, administrative and other operating expenses

General, administrative and other operating expenses were RMB58.50 billion in 2022, up by 29.9% yearon-year, mainly due to the rapid growth of the Industry Internet business leading to increased related service costs.

FINANCIAL OVERVIEW

EARNINGS

	2022	2021	
	Total	Total	
(RMB in billions)	amount	amount	Change
Operating profits	12.34	10.67	15.7%
Net interest income/(finance costs)	0.66	-0.17	N/A
Share of net profit of associates	2.15	1.86	15.6%
Share of net profit of joint ventures	1.59	1.45	10.0%
Other income-net	3.85	4.12	-6.5%
Profit before income tax	20.59	17.93	14.8%
Income tax expenses	3.75	3.42	9.6%
Profit for the year	16.74	14.37	16.5%

Profit before income tax

In 2022, the Company benefited from continuous enhancement in growth quality and profitability, profit before income tax was RMB20.59 billion, up by 14.8% year-on-year.

COMMITTED TO SHARING THE FRUITS OF THE COMPANY'S LONG-TERM DEVELOPMENT WITH SHAREHOLDERS

Income tax expenses

In 2022, the Company's income tax expenses was RMB3.75 billion and the effective tax rate was 18.2%.

Profit for the year

In 2022, the Company's net profit¹ was RMB16.74 billion, increased by RMB2.37 billion year-on-year. Basic earnings per share was RMB0.547, up by 16.5% year-on-year.

EBITDA²

In 2022, the Company's EBITDA was RMB99.17 billion, up by 3.0% year-on-year. EBITDA as a percentage of service revenue was 31.1%, down by 1.4 percentage points year-on-year.

CAPITAL EXPENDITURE AND CASH FLOW

In 2022, capital expenditure of the Company totaled RMB74.20 billion, which mainly consisted of investments in mobile network, household internet and fixed-line voice, government, enterprise and innovative business etc. In 2022, the Company's net cash flow from operating activities was RMB100.54 billion. Free cash flow³ was RMB26.34 billion after the deduction of the capital expenditure.

The table below sets forth the major items of the capital expenditure in 2022:

	2022		
	Total		
(RMB in billions)	expenditure	As percentage	
Total	74.20	100.0%	
Include: Mobile network	26.41	35.6%	
Household internet and fixed-line voice	8.76	11.8%	
Government, enterprise and innovative business	14.12	19.0%	
Transmission network, infrastructure and others	24.91	33.6%	

BALANCE SHEET

The Company's total assets changed from RMB591.08 billion as at 31 December 2021 to RMB642.66 billion as at 31 December 2022. Total liabilities changed from RMB257.64 billion as at 31 December 2021 to RMB299.13 billion as at 31 December 2022. The liabilities-to-assets ratio changed from 43.6% as at 31 December 2021 to 46.5% as at 31 December 2022. The debt-to-capitalisation ratio increased from 9.7% as at 31 December 2021 to 14.3% as at 31 December 2022. The net debt-to-capitalisation ratio was 0.5% as at 31 December 2022.

Note 1: Net profit represented profit attribute to equity shareholders of the Company.

- Note 2: EBITDA represents profit for the year before finance costs, interest income, shares of net profit of associates, share of net profit of joint ventures, other income-net, income tax expense, depreciation and amortisation. As the telecommunications business is a capital intensive industry, capital expenditure and finance costs may have a significant impact on the net profit of the companies with similar operating results. Therefore, the Company believes that EBITDA may be helpful in analysing the operating results of a telecommunications service operator like the Company. However, it is a non-GAAP financial measure which does not have a standardised meaning and therefore may not be comparable to similar measures presented by other companies.
- Note 3: Free cash flow represents operating cash flow less capital expenditure. However, it is a non-GAAP financial measure which does not have a standardised meaning and therefore may not be comparable to similar measures presented by other companies.

RECOGNITION AND AWARDS

THE VE




-

DIRECTORS AND SENIOR MANAGEMENT

LIU LIEHONG Chairman and Chief Executive Officer

Aged 54, a postgraduate with a doctorate degree in Management, was appointed in September 2021 as Chairman and Chief Executive Officer of the Company, Mr. Liu served as Head of the Electronics Second Research Institute under the Ministry of Information Industry, Deputy General Manager of China Electronics Technology Group Corporation, President of China Electronics and Information Industry Development Research Institute and President of CCID Information Industry Group Corporation, Director and General Manager of China Electronics Corporation, Director and General Manager of China Electronics Technology Group Corporation, Vice Minister of the Office of the Central Cyberspace Affairs Commission, Vice Minister of the Cyberspace Administration of China, Vice Minister of the Ministry of Industry and Information Technology, and a Member of the 12th National Committee of the Chinese People's Political Consultative Conference. Mr. Liu is currently an Alternate Member of 20th Central Committee, the Chairman of China United Network Communications Group Company Limited ("Unicom Group"), China United Network Communications Limited ("A Share Company") and China United Network Communications Corporation Limited ("CUCL"). Mr. Liu has extensive experience in management and information industry.



CHEN ZHONGYUE Executive Director and President Aged 51, a university graduate with a master's degree in Economics, was appointed in February 2021 as an Executive Director and President of the Company. Mr. Chen served as Deputy General Manager of China Telecom Zhejiang branch, Managing Director of the Public Customers Department of China Telecom, General Manager of China Telecom Shanxi branch, Vice President of China Telecommunications Corporation, Executive Director and Executive Vice President of China Telecom Corporation Limited. Mr. Chen also serves as a Director and General Manager of Unicom Group, a Director and President of A Share Company as well as a Director and President of CUCL. Mr. Chen has extensive experience in management and the telecommunications industry.



DIRECTORS AND SENIOR MANAGEMENT



WANG JUNZHI

Executive Director

Aged 58, a postgraduate with a master's degree in Engineering, was appointed in December 2021 as an Executive Director of the Company. Mr. Wang served as Deputy Director General and Director General of the Department of Labor Protection of All-China Federation of Trade Unions ("ACFTU"), Chairman of the National Committee of the Trade Union of the Energy and Chemistry Sector of China, Director General of the Department of Labor and Economic Work of ACFTU, Secretary of the Secretariat of ACFTU, a member of the 15th and 16th Executive Committee of ACFTU as well as a member of the 16th Presidium of ACFTU. Mr. Wang is currently a Director of Unicom Group, a Director of A Share Company as well as a Director of CUCL. Mr. Wang has extensive experience in management.





LIANG BAOJUN

Senior Vice President

Aged 53, a university graduate with a master's degree in Engineering, was appointed in February 2018 as a Senior Vice President of the Company. Mr. Liang served as Deputy General Manager of Beijing Branch of China Telecom Corporation Limited, as well as General Mantager of Henan Branch of China Telecommunications Corporation, General Manager of Corporate Informatisation Department, General Manager of Government and Enterprise Customers Department of China Telecommunications Corporation. Mr. Liang also serves as Vice General Manager of Unicom Group, Senior Vice President of A Share Company, Director and Senior Vice President of CUCL, as well as Director of certain member of the Group. Mr. Liang has extensive experience in management and telecommunications industry.

DIRECTORS AND SENIOR MANAGEMENT



HE BIAO Senior Vice President

Aged 51, a university graduate with a doctorate degree of Business Administration, was appointed in June 2020 as a Senior Vice President of the Company. Mr. He served as Deputy General Manager and General Manager of Guangdong Branch of China Unicom as well as Chairman of China Unicom (Guangdong) Industrial Internet Co., Ltd.. Mr. He also serves as a Vice General Manager of Unicom Group, a Senior Vice President of A Share Company, a Director and Senior Vice President of CUCL, as well as Director of certain member of the Group. Mr. He has extensive experience in management and telecommunications industry.





TANG YONGBO

Senior Vice President

Aged 49, a postgraduate with a master's degree in Business Administration, was appointed in December 2021 as a Senior Vice President of the Company. Mr. Tang served as Deputy General Manager and General Manager of Hunan Branch of China Unicom, General Manager of Marketing Department of Unicom Group. He was a Deputy to the 13th National People's Congress. Mr. Tang is currently Vice General Manager of Unicom Group, Senior Vice President and General Counsel of A Share Company, Director, Senior Vice President and General Counsel of CUCL, as well as Director of certain member of the Group. Mr. Tang has extensive experience in management and the telecommunications industry.

DIRECTORS AND SENIOR MANAGEMENT



LI YUZHUO Executive Director and Chief Financial Officer

Aged 50, a postgraduate with a master's degree in Business Administration, was appointed in February 2022 as an Executive Director and Chief Financial Officer of the Company. Ms. Li served as Director of the Finance Department of China ENFI Engineering Corporation Limited, Vice President of China ENFI Engineering Corporation, Head of the Capital Department and Secretary of the Board of Directors of China Metallurgical Group Corporation (Metallurgical Corporation of China Limited), and Head of the Capital Operation Department of China Minmetals Corporation. Ms. Li is currently Chief Accountant of Unicom Group, the Chief Financial Officer, Board Secretary, etc. of A Share Company, the Director and the Chief Financial Officer of CUCL, as well as Director of certain member of the Group. Ms. Li has extensive experience in financial investment and capital operation.





CAO XINGXIN Senior Vice President

Aged 56, a postgraduate with a master's degree in Literature, was appointed in March 2023 as a Senior Vice President of the Company. Mr. Cao served as Deputy Director General of the Bureau of Officials of the CPC Central Committee and State Organs of the Organization Department of the CPC Central Committee (COD), Bureau-level official and Deputy Director of the Office of Civil Servants Administration of COD, Deputy Director General and Bureau-level official at level 1 of the (Third) Bureau of Civil Servants of COD, Deputy Head (Bureau Chief level) of the National Institute for Party Leadership of COD. Mr. Cao is currently Vice General Manager of Unicom Group, Senior Vice President of A Share Company as well as Director and Senior Vice President of CUCL. Mr. Cao has extensive experience in management.


DIRECTORS AND SENIOR MANAGEMENT



CHEUNG WING LAM LINUS Independent Non-Executive Director

Aged 74, was appointed in May 2004 as an Independent Non-Executive Director of the Company. Mr. Cheung is an Independent Non-Executive Director of HKR International Limited (listed on the Hong Kong Stock Exchange). Mr. Cheung was a member of the University of Hong Kong Council, Chairman of the University of Hong Kong School of Professional and Continuing Education, Chairman of Asia Television Limited, Deputy Chairman of PCCW Limited, Independent Non-Executive Directors of Taikang Life Insurance Company Limited and Sotheby's, as well as President of the Chartered Institute of Marketing (Hong Kong Region). Prior to the merger of Pacific Century Cyberworks Limited and Hong Kong Telecom Limited, Mr. Cheung was the Chief Executive of Hong Kong Telecom Limited and an Executive Director of Cable & Wireless plc in the United Kingdom. Mr. Cheung worked at Cathay Pacific Airways for 23 years, leaving as Deputy Managing Director. He was appointed an Official Justice of the Peace in 1990 and a Non-official Justice of the Peace in 1992. Mr. Cheung received a bachelor's degree in social sciences and a diploma in management studies from the University of Hong Kong. He is also an Honorary Fellow of the University of Hong Kong and of The Chartered Institute of Marketing in the United Kingdom.







WONG WAI MING Independent Non-Executive Director Aged 65, was appointed in January 2006 as an Independent Non-Executive Director of the Company. Mr. Wong is Executive Vice President and Chief Financial Officer of Lenovo Group Limited (listed on the Hong Kong Stock Exchange). Mr. Wong was previously an investment banker with over 15 years of experience in investment banking business in Greater China and was a member of the Listing Committee of The Stock Exchange of Hong Kong Limited. Mr. Wong is a chartered accountant and holds a bachelor's degree (with Honors) in management science from the Victoria University of Manchester in the United Kingdom.


DIRECTORS AND SENIOR MANAGEMENT



CHUNG SHUI MING TIMPSON Independent Non-Executive Director

Director of the Company. Mr. Chung is the Pro-Chancellor of the City University of Hong Kong. Besides, Mr. Chung is an Independent Non-Executive Director of The Miramar Hotel and Investment Company, Limited, China Overseas Grand Oceans Group Limited, China Everbright Limited, China Railway Group Limited, Orient Overseas (International) Limited and Postal Savings Bank of China Co., Limited (all listed on the Hong Kong Stock Exchange). From October 2004 to October 2008, Mr. Chung served as an Independent Non-Executive Director of China Netcom Group Corporation (Hong Kong) Limited. Formerly, he was the Chairman of China Business of Jardine Fleming Holdings Limited and the Deputy Chief Executive Officer of BOC International Limited. He was also the Director-General of Democratic Alliance for the Betterment and Progress of Hong Kong, the Chairman of the Advisory Committee on Arts Development, the Chairman of the Council of the City University of Hong Kong, the Chairman of the Hong Kong Housing Society, a member of the Executive Council of the Hong Kong Special Administrative Region, the Vice Chairman of the Land Fund Advisory Committee of Hong Kong Special Administrative Region Government, a member of the Managing Board of the Kowloon-Canton Railway Corporation, a member of the Hong Kong Housing Authority, a member of the Disaster Relief Fund Advisory Committee, a member of the National Committee of the 10th to 13th Chinese People's Political Consultative Conference, an Independent Non-Executive Director of Henderson Land Development Company Limited, Nine Dragons Paper (Holdings) Limited, China Construction Bank Corporation, Jinmao Hotel and Jinmao (China) Hotel Investments and Management Limited and Glorious Sun Enterprises Limited, an Independent Director of China Everbright Bank Company Limited and China State Construction Eng. Corp. Ltd. and an Outside Director of China Mobile Communications Corporation and China COSCO Shipping Corporation Limited. Mr. Chung holds a bachelor of science degree from the University of Hong Kong and a master's degree in business administration from the Chinese University of Hong Kong. Mr. Chung also received an honorary doctoral degree in Social Science from the City University of Hong Kong in 2010. Mr. Chung is a fellow member of the Hong Kong Institute of Certified Public Accountants.





LAW FAN CHIU FUN FANNY Independent Non-Executive Director

Aged 70, was appointed in November 2012 as an Independent Non-Executive Director of the Company. Mrs. Law is currently a Director of the Fan Family Trust Fund and the Honorary Principal of Ningbo Huizhen Academy. Besides, Mrs. Law is an Independent Non-Executive Director of CLP Holdings Limited, Nameson Holdings Limited, Minmetals Land Limited, China Taiping Insurance Holdings Company Limited and New World Development Company Limited (all listed on the Hong Kong Stock Exchange). Mrs. Law served as a Member of the Executive Council of the Government of the Hong Kong Special Administrative Region ("HKSAR"), a Deputy of HKSAR to the National People's Congress of the People's Republic of China, Chairman of the Board of Directors of Hong Kong Science and Technology Parks Corporation, an Independent Non-Executive Director of DTXS Silk Road Investment Holdings Company Limited and an External Director of China Resources (Holdings) Co., Limited. Prior to her retirement from the civil service in 2007, Mrs. Law was the Commissioner of the Hong Kong Independent Commission Against Corruption. During her 30 years as an Administrative Officer, Mrs. Law has worked in many fields, including medical and health, economic services, housing, land and planning, home affairs, social welfare, civil service, transport and education. Mrs. Law graduated from the University of Hong Kong with an Honours degree in Science, and in 2009 was named an outstanding alumnus of the Science Faculty of the University of Hong Kong. She received a Master degree in Public Administration from Harvard University and was named a Littauer Fellow of Harvard University. She also holds a Master degree in Education from the Chinese University of Hong Kong and is a Fellow of The Hong Kong Institute of Directors.



中國聯合網絡通信(香港)股份有限公司 China Unicom (Hong Kong) Limited 2022 年度業績發佈會 2022 Annual Results Announcement

> The Board believes that a healthy corporate culture is the core of good corporate governance. China Unicom persistently enhances the development of corporate culture, and has established China Unicom system of corporate culture philosophy guided by the new strategy. China Unicom follows the vision of "Strive to build a world-class enterprise with global competitiveness", fulfills the mission of "National team in the operation and service of digital information infrastructure, Key force in the establishment of Cyber Superpower, Digital China and Smart Society, Frontline troop in the integration and innovation of digital technologies", and practices the core values of "Customer-oriented, Employee-friendly, Attentive to quality service, Inherently innovative, Proud of endeavours, Adhering to integrity". It also adheres to the corporate style of "Rigorous, Pragmatic, Skillful, Meticulous, Efficient". The management philosophy of "Create value for customers, Dually driven by market and innovation, One China Unicom with integrated capabilities and operating services" has been established. The penetration and integration of China Unicom's corporate culture philosophy into production and operation, integrating the corporate culture into the entire process of production, operation and management, which help enhancing and improving the operational effectiveness and management efficiency while ensuring the ideal corporate culture has been reflected in the company's strategies, business models and operating practices.

044 / China Unicom (Hong Kong) Limited

香港)股份有限公司

中国联通



The Board is committed to high standards of corporate governance and recognises that good governance is vital for the long-term success and sustainability of the Company's business. The Board will persistently enhance the corporate governance of the Company by promoting corporate culture philosophy and core values at all levels of the Company. We hope all our executives, management and employees would implement the practice and integrate "integrity and self-discipline, uphold integrity and anticorruption" into the ideological foundation to serve as the basic code of conduct for practitioners, while complying with laws and regulations, operates in compliance with regulations and be honest and self-disciplined. And adhering to the ethical concept and code of conduct of honesty, trustworthiness and due diligence, and strive to maximize the interests of customers, shareholders, employees and society. The scope of the relevant basic code of conduct covers matters related to legislation, regulation and ethics, including but not limited to principles of honesty and trustworthiness, conflict of interest, handling of stakeholder relations, information disclosure and confidentiality, protection of company assets, reporting and punishment. As a company incorporated in Hong Kong, the Company adopts the Companies Ordinance (Chapter 622 of the Laws of Hong Kong), the Securities and Futures Ordinance of Hong Kong and other related laws and regulations as the basic guidelines for the Company's corporate governance. As a company listed in Hong Kong, the current articles of association are in compliance with the Rules Governing the Listing of Securities on The Stock Exchange of Hong Kong Limited. These rules serve as guidance for the Company to improve the foundation of its corporate governance, and the Company strives to comply with the relevant requirements of international and local corporate governance best practices. The Company has

State of the local division of the local div

regularly published statements relating to its risk management and internal control in accordance with relevant regulatory requirement to confirm its compliance with related risk management and corporate internal control requirements and other regulatory requirements. The Board is responsible for performing overall corporate governance duties. The Company has adopted a Corporate Governance Practice which sets out the key terms of reference of the Board on corporate governance functions, including, amongst others, developing and reviewing the Corporate Governance Policy and corporate governance practices of the Company; reviewing and monitoring the training and continuous professional development of Directors and senior management; reviewing and monitoring the Company's policies and practices on compliance with legal and regulatory requirements; developing, reviewing and monitoring the code of conduct and compliance manual applicable to employees and Directors; and reviewing the Company's compliance with the Corporate Governance Code and the disclosure in "Corporate Governance Report".

In 2022, the Company's continuous efforts in corporate governance gained wide recognition from the capital markets and the Company was accredited with a number of awards. The Company was voted as "Asia's Most Honored Telecom Company" for seven years in a row in "2022 All-Asia Executive Team" ranking organised by the authoritative financial magazine, Institutional Investor. Meanwhile, the Company was also honored with "Asia's Best ESG (Telecoms)" and "Asia's Best IR Team (Telecoms)". The Company was awarded "Asia's Best CSR" by Corporate Governance Asia. The Company was accredited with "Platinum Award - Excellence in Environmental, Social, and Governance" in "The Asset ESG Corporate Awards 2022".

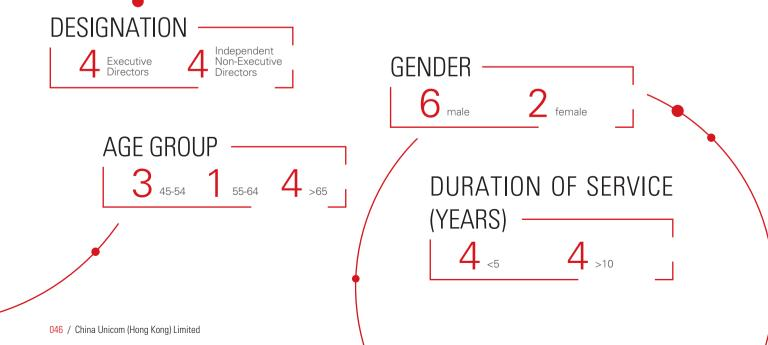
Part 2 of the Corporate Governance Code as set out in Appendix 14 of the Rules Governing the Listing of Securities on The Stock Exchange of Hong Kong Limited (the "Hong Kong Stock Exchange") (the "Listing Rules") provides for code provisions (the "Code Provisions") and recommended best practices with respect to (i) corporate purpose, strategy and governance, (ii) board composition and nomination, (iii) directors' responsibilities, delegation and board proceedings, (iv) audit, internal control and risk management, (v) remuneration and (vi) shareholders engagement. Other than the disclosures made in the section headed "Board of Directors" below, the Company confirms that for the year ended 31 December 2022, it complied with all the Code Provisions.

BOARD OF DIRECTORS

To serve the best interests of the Company and its shareholders, the Board is responsible for reviewing and approving major corporate matters, including, amongst others, business strategies and budgets, major investments, capital market operations, as well as mergers and acquisitions. The Board is also responsible for monitoring risk management and internal control, reviewing environmental, social and governance strategies, reviewing and approving the announcements periodically published by the Company regarding its business results and operating activities.

In order to achieve a sustainable and balanced development, the Company views Board diversity as a key element for supporting its strategic goals and maintaining sustainable development. The Board membership maintains wide representation. Members of the Board consist of outstanding individuals from different professions. Currently, the Board comprises eight Directors, including four executive Directors and four independent non-executive Directors. Particulars of the Directors are set out on pages 32 to 43 of this annual report. The Company believes that the Board currently comprises experts from diversified professions such as telecommunications, information industry, technology, banking, finance, investment and management, and is diversified in terms of gender, age, duration of service, educational background, professional experience, etc., which contributes to the enhanced management standard and more regulated operation of corporate governance of the Company, and results in a more comprehensive and balanced Board structure and decision-making process.

The below sets out the analysis of the current composition of the Board:



The roles and responsibilities of the Chairman and the Chief Executive Officer of the Company were performed by the same individual for the year ended 31 December 2022. The Company considers that, as all major decisions are made by the Board and relevant Board Committees after discussion, through supervision by the Board and the independent non-executive Directors together with effective internal control mechanism, the Company has achieved a balance of power and authority. In addition, the same individual performing the roles of the Chairman and the Chief Executive Officer can enhance the Company's efficiency in decision-making and execution, effectively capturing business opportunities.

All independent non-executive Directors of the Company possess good knowledge and experience in different areas. The Company has established various channels for independent nonexecutive Directors to express their views in an open and honest manner and, if necessary, in a confidential manner. The independent nonexecutive Directors have been making positive contributions to the development of the Company's strategies and policies through independent, constructive and informed advice. Apart from the regular Board meeting, the Chairman meets annually with independent non-executive Directors, without the presence of other Directors, which further promotes the exchange of diversified views and opinions. Non-executive Directors have maintained close contact with the management and actively express constructive opinions on matters relating to corporate governance, operation management, risk prevention and the capital market at board meetings. These views and opinions facilitate the Board in making their decisions in the shareholders' best interests. All independent nonexecutive Directors, except for their equity interests and remuneration disclosed in this annual report, do not have any business with or financial interests in the Company, its holding company or subsidiaries, and have confirmed their

independence to the Company upon appointment and annually. Such mechanisms enable independent views and inputs are available to the Board in an effective way, and the Board will review the implementation and effectiveness of such mechanisms on an annual basis. The functions of non-executive Directors include. amongst other things, attending board meetings, exercising independent judgements at meetings, playing a leading role in resolving any potential conflicts of interest, serving on committees by invitation and carefully examining whether the performance of the Company has reached the planned corporate targets and objectives, and monitoring and reporting on matters relating to the performance of the Company. With respect to the nomination and appointment of new directors and senior management members and the succession planning for Directors, the Nomination Committee would, after considering the Company's need for new directors and/or senior management members, identify a wide range of candidates from within the Company and the human resources market and make recommendations to the Board. The Nomination Committee will consider candidates on merit against objective criteria and with due regard to the benefits of diversity on the Board, including but not limited to gender, age, cultural and educational background, professional experience, skills, knowledge and duration of service. After having obtained the consent from candidates in relation to the relevant nomination and based on the Company's actual needs, the Board would convene a meeting, attendees of which include non-executive Directors, to consider the qualifications of the candidates. The Directors of the Company (including non-executive Directors) are not appointed for a specific term. However, pursuant to the Company's articles of association, one-third of the directors shall retire from office by rotation and shall be eligible for re-election at each annual general meeting.

Every newly appointed Director is provided with a comprehensive, formal and tailored induction on appointment, including but not limited to the "Guidelines on Directors' Duties" published by the Hong Kong Companies Registry and the "Guidelines for Directors" published by the Hong Kong Institute of Directors. Directors have fiduciary responsibilities to the Company. They must not exercise their powers for improper purposes. They must not use the Company's opportunities to serve their own interests. Their personal interests are not allowed to conflict with the Company's interests, and they must not abuse the Company's assets. The Director would subsequently receive all briefing and professional development necessary to ensure that he/she has proper understanding of the Company's operations and businesses, full understanding of his/her responsibilities under the statutes, the common law, the Listing Rules, applicable legal and regulatory requirements, and the Company's business and corporate governance policies. Furthermore, formal letters of appointment setting out the key terms and conditions of the Directors' appointment will be duly prepared.

Directors' training is an ongoing process. The Company regularly invites various professionals to provide trainings on the latest changes and development of the legal and regulatory requirements as well as the market and/or industrial environment to Directors. In 2022, the Directors as at 31 December 2022 have participated in various training and continuous professional development activities and the summary of which is as follows:

	Types of training
Executive Director	
Liu Liehong (Chairman)	А, В
Chen Zhongyue	А, В
Wang Junzhi	А, В
Li Yuzhuo	А, В
Independent Non-Executive Director	
Cheung Wing Lam Linus	А, В
Wong Wai Ming	А, В
Chung Shui Ming Timpson	А, В
Law Fan Chiu Fun Fanny	А, В

A: attending relevant seminars and/or conferences and/or forums; delivering speeches at relevant seminars and/or conferences and/or forums

B: reading or writing relevant newspapers, journals and articles relating to general economy, general business, telecommunications, corporate governance, business ethics or directors' duties

The Company has determined remuneration policy. The proposed remuneration package of Directors of the Company will be determined by the Remuneration Committee, subject to approval by the Board and in compliance with applicable laws, regulations and policies, and taking into account the responsibilities of such person in the Company, his experience and performance as well as the prevailing market conditions. The remuneration package for executive Directors includes salary and performance-linked annual bonuses. The remuneration of executive Directors is determined by reference to their respective duties and responsibilities in the Company, their respective experience, prevailing market conditions and applicable regulatory requirements while the award of the performance-linked annual bonuses is tied to the attainment of key performance indicators or targets set by the Company. The remuneration of non-executive Directors is determined by reference to prevailing market conditions and their respective responsibilities and workload from serving as nonexecutive Directors and members of the board committees of the Company. The Company also adopted share option scheme for the purpose of providing long term incentives to eligible participants, including Directors (details of such share option scheme are set out in the paragraph headed "Share Option Scheme of the Company" on pages 72 to 73 of this annual report). The remuneration for each Director and the remuneration of senior management by band are disclosed on pages 147 to 149 of this annual report. In addition to the remuneration, the Company has arranged appropriate insurance coverage in respect of legal action against the Directors.

The Board has provided clear guidelines for delegation of powers and responsibilities to management. However, certain important matters must be decided only by the Board, including, but not limited to, long-term objectives and strategies, annual budget, initial announcements on quarterly, interim and final results, dividends, major investments, equity-related capital market operations, mergers and acquisitions, major connected transactions and annual internal control evaluation. The arrangements on delegation of powers and responsibilities to management are reviewed by the Board periodically to ensure that they remain appropriate to the needs of the Company.

The Board convenes meetings regularly and all Directors have adequate opportunity to be present at the meetings and to include matters for discussion in the meeting agenda. Notices of regular board meetings are delivered to the Directors at least 14 days in advance of the meetings. The Company delivers, on a best endeavor basis, all documents for regular board meetings to the Directors for review at least one week prior to the meetings (and ensures that all documents are delivered to the Directors no less than three days prior to the regular meetings as required by the Code Provisions).

The Company Secretary, being an employee of the Company, has day-to-day knowledge of the Company's affairs and reports to the Chairman of the Board. The Company Secretary keeps close contact with all Directors and ensures that the operation of the Board and all board committees is in compliance with the procedures as set forth in the Company's articles of association and the charters of the board committees. Additionally, the Company Secretary is responsible for compiling and regularly submitting draft minutes of board meetings and committee meetings to the Directors and committee members for their review and comments, and final versions of minutes for their records, within a reasonable time after the relevant meetings. Each Director may obtain advice from and the services of the Company Secretary to ensure that board procedures, and all applicable rules and regulations, are followed. Physical board meetings will be held for the selection, appointment or



dismissal of the Company Secretary. To ensure the possession of up-to-date knowledge and market information to perform her duties, the Company Secretary attended over 15 hours of professional training in 2022.

The Directors may, upon request, obtain independent professional advice at the expense of the Company. In addition, if any substantial shareholder of the Company or any Directors has significant conflicts of interest in a matter to be resolved, the Board will convene a board meeting in respect of such matter and those Directors who have conflicts of interest must abstain from voting and will not be counted in the quorum of the meeting.

All Directors are required to devote sufficient time and attention to the affairs of the Company. A culture of openness and debate are promoted in the Board and the Directors are encouraged to express their views and concerns. The Company provides monthly operating update to the Directors, so as to ensure the Directors are familiar with the Company's latest operations. In addition, through regular board meetings and reports from management, the Directors are able to clearly understand the operations, business strategy and latest development of the Company and the industry. Besides formal board meetings. the Chairman also meets annually with independent non-executive Directors, without the presence of other Directors, which further promotes the exchange of diversified views and opinions. In order to ensure that all Directors have appropriate knowledge of the matters discussed at the meetings, adequate, accurate, clear, complete and reliable information regarding those matters is provided in advance and in a timely manner, and all Directors have the right to inspect documents and information in relation to matters to be decided by the Board. The Directors have frequently visited various branches in Mainland China to gain better understanding of the Company's daily operations. In addition, the Company has arranged relevant trainings for the Directors (which include training sessions conducted by professional advisers, such as lawyers and accountants, from time to time) in order to broaden their knowledge in the relevant areas and to improve their understanding of the Company's business, legal and regulatory requirements and the latest operational technologies. The Board also conducts annual evaluation of its performance. Such efforts have improved the corporate governance of the Company.

In 2022, the Board held five board meetings and passed two written resolutions for, amongst other things, discussion and approval of important matters such as the 2021 annual results, the 2022 annual budget, the 2022 interim results, the first and the first three quarters results for 2022, sustainability report, reports on risk management and internal control, approval to sign commercial pricing agreement and service agreement with China Tower Corporation Limited, renewal of continuing connected transactions, the appointment of executive Directors, the appointment of Company Secretary and the amendment of the audit committee charter.

Set forth below is an overview of the attendance during the year of 2022 by the Board members at various meetings:

	Meetings Attended/Held During Each Director's Tenure				
	Board Meeting	Audit Committee Meeting	Remuneration Committee Meeting	Nomination Committee Meeting	Shareholders Meeting
Executive Directors					
Liu Liehong (Chairman)	4/5	N/A	N/A	0/1	1/1
Chen Zhongyue	5/5	N/A	N/A	N/A	0/1
Wang Junzhi	5/5	N/A	N/A	N/A	1/1
Li Yuzhuo ¹	5/5	N/A	N/A	N/A	0/1
Mai Yanzhou ²	2/2	N/A	N/A	N/A	1/1
Independent Non-Executive Directors					
Cheung Wing Lam Linus	5/5	4/4	1/1	N/A	1/1
Wong Wai Ming	5/5	4/4	1/1	N/A	1/1
Chung Shui Ming Timpson	4/5	3/4	1/1	1/1	1/1
Law Fan Chiu Fun Fanny	4/5	3/4	N/A	1/1	1/1

Note 1: On 28 February 2022, Ms. Li Yuzhuo was appointed as executive Director of the Company.

Note 2: On 28 February 2022, Mr. Mai Yanzhou was appointed as executive Director of the Company. On 30 May 2022, Mr. Mai Yanzhou has resigned as executive Director of the Company.

Note 3: Certain Directors (including non-executive Director) did not attend the shareholders meeting and meetings of the Board and Committees due to other business commitments or being overseas.

In 2022, the Board performed their fiduciary duties and devoted sufficient time and attention to the affairs of the Company. The Board works effectively and performs its responsibilities efficiently with all key and appropriate issues being discussed and approved in a timely manner.

The Company has adopted the "Model Code for Securities Transactions by Directors of Listed Issuers" as set out in Appendix 10 to the Listing Rules (the "Model Code") to govern securities transactions by directors. Further to the specific enquiries made by the Company to the Directors, all Directors have confirmed their compliance with the Model Code for the year ended 31 December 2022.

The Directors acknowledge their responsibilities for preparing the financial statements for the year ended 31 December 2022, which give a true and fair view of the financial position of the Company as at the statement of financial position date and financial performance and cash flows of the Company for the year ended the statement of financial position date, are properly prepared on the going concern basis in accordance with relevant statutory requirements and applicable financial reporting standards. A statement of the independent auditors about their reporting responsibilities related to the financial statements is set out in the independent auditor's report on pages 92 to 96 of this annual report.

COMMITTEES UNDER THE BOARD

The Company has established three committees of the Board under the Board, the Audit Committee, the Remuneration Committee and the Nomination Committee. Each committee has a written charter, which is available on the websites of the Company and The Stock Exchange of Hong Kong Limited. From time to time as required by the Listing Rules, the Board also establishes independent board committee for the purpose of advising and providing voting recommendations to independent shareholders on connected transactions and transactions subject to independent shareholders' approval entered into by the Company and/or its subsidiaries. The committees are provided with sufficient resources, including, amongst others, obtaining independent professional advice at the expense of the Company, to perform their duties. The committees report their decisions or recommendations to the Board after meetings.

Audit Committee Composition

Currently the Audit Committee comprised Mr. Wong Wai Ming, Mr. Cheung Wing Lam Linus, Mr. Chung Shui Ming Timpson and Mrs. Law Fan Chiu Fun Fanny, all being independent nonexecutive Directors of the Company. The Chairman of the Audit Committee is Mr. Wong Wai Ming. All members of the Audit Committee have satisfied the "independence" requirements in relation to an Audit Committee member under applicable laws, regulations and rules. The Chairman of the Audit Committee is an accountant with expertise and experience in accounting and financial management. Another member of the Audit Committee is also an accountant with extensive accounting professional experience.

Major Responsibilities

The primary responsibilities of the Audit Committee include: as the key representative body, overseeing the Company's relationship with the independent auditor, considering and approving the appointment, resignation and removal of the independent auditor; pre-approval of services and fees to be provided by the independent auditor based on the established preapproval framework; supervising the independent auditor and determining the potential impact of non-audit services on such auditor's independence; reviewing quarterly and interim financial information as well as annual financial statements; coordinating and discussing with the independent auditor with respect to any issues identified and recommendations made during the audits; reviewing correspondences from the independent auditor to the management and responses of the management; discussing the risk management and internal control system with the management as well as reviewing the reports on the risk management and internal control procedures of the Company. The Audit Committee set up a whistle-blowing system to receive and handle cases of complaints regarding the Company's financial reporting, internal control or other matters. The whistle-blowers can use, in confidence and anonymity, to raise concerns about possible improprieties in any matter related to the Company through whistle-blowing channels. Any complaints on the aforementioned subject matters can be submitted by post (No. 21 Financial Street, Xicheng District, Beijing, 100033, China) or by phone (86-(010) 88091674). The Audit Committee is responsible to and regularly reports its work to the Board.

Work Completed in 2022

The Audit Committee meets the Board and management as well as independent auditor at least four times each year, and assists the Board in its review of the financial statements to ensure effective risk management and internal control as well as efficient audit. Besides, the Audit Committee meets the independent auditor at least two times each year, without the presence of other Directors and management.

The Audit Committee held four meetings in 2022 for, amongst other things, discussion and approval of the 2021 annual results, the 2022 interim results, and the first and the first three quarters results for 2022. In addition, the Audit Committee approved in the meetings the sustainability report, the report of the work of sustainability, the report on risk management, the report on internal audit and internal control, the report on continuing connected transaction, the amendment of audit fees and the audit plans of the independent auditor as well as the non-audit services provided by the independent auditor in 2022. The Audit Committee has performed its duties effectively, and enabled the Board to better monitor the financial condition of the Company, supervise the risk management and internal control (included but not limited to operational, financial, compliance, environmental, social and governance) of the Company, ensure the integrity and reliability of the financial statements of the Company, prevent significant errors in the financial statements and ensure the Company's compliance with the relevant requirements of the Listing Rules with respect to audit committee.

Remuneration Committee Composition

Currently the Remuneration Committee comprised Mr. Cheung Wing Lam Linus, Mr. Wong Wai Ming and Mr. Chung Shui Ming Timpson, all being independent non-executive Directors of the Company. The Chairman of the Remuneration Committee is Mr. Cheung Wing Lam Linus.

Major Responsibilities

The primary responsibilities of the Remuneration Committee include: making recommendations to the Board on the policies and structure for all Directors' and senior management's remuneration and on the establishment of a formal and transparent procedure for developing remuneration policy; reviewing and approving the management's remuneration proposals with reference to the corporate goals and objectives set by the Board; making recommendations to the Board on the remuneration packages of individual executive Directors and senior management (including benefits in kind, pension right and compensation payments, including any compensation payable for loss or termination of their office or appointment); making recommendations to the Board on the remuneration of non-executive Directors; consulting the Chairman about the remuneration proposals for other executive Directors;

considering salaries paid by comparable companies, time commitment and responsibilities and employment conditions elsewhere in the Group; considering any concrete plan proposed by the management of the Company for the grant of share which has not been granted, and any plan to amend any existing share scheme of the Company; reviewing and approving compensation payable to executive Directors and senior management for any loss or termination of office or appointment to ensure that it is consistent with contractual terms; reviewing and approving compensation arrangements relating to dismissal or removal of Directors for misconduct to ensure that they are consistent with contractual terms: and ensuring that no Director or any of his/her associates is involved in deciding his/her own remuneration.

Work Completed in 2022

The Remuneration Committee meets at least once a year. The Remuneration Committee held one meeting in 2022 for, amongst other things, discussion and approval of proposal for appraisal and remuneration of senior management.

The Remuneration Committee has performed its duties effectively on reviewing and approving the proposal of appraisal of senior management, as well as making recommendations to the Board with regards to the remuneration packages for senior management.

Nomination Committee Composition

Currently the Nomination Committee comprised Mr. Chung Shui Ming Timpson, Mr. Liu Liehong and Mrs. Law Fan Chiu Fun Fanny. Except for Mr. Liu Liehong, who is the Chairman and CEO of the Company, Mr. Chung Shui Ming Timpson and Mrs. Law Fan Chiu Fun Fanny are independent non-executive Directors of the Company. The Chairman of the Nomination Committee is Mr. Chung Shui Ming Timpson.

Major Responsibilities

The primary responsibilities of the Nomination Committee include: reviewing the structure, size and composition (including the skills, knowledge and experience) of the Board at least annually and making recommendations on any proposed changes to the Board to complement the corporate strategy of the Company; identifying individuals suitably qualified to become Board members and making recommendations to the Board; formulating, reviewing and implementing the board diversity policy; assessing the independence of independent non-executive Directors; making recommendations to the Board on the appointment or re-appointment of Directors and succession planning for Directors; providing advice to the Board on candidates of the senior management nominated by the CEO and on changes to the senior management of the Company.

Work Completed in 2022

The Nomination Committee meets at least once a year. The Nomination Committee held one meeting and passed one written resolutions in 2022 for, amongst other things, reviewing the structure, size and composition of the Board, reviewing the board diversity policy and its implementation, assessment of the independence of independent non-executive Directors, making recommendations to the Board on the proposed re-election of Directors and the appointment of executive Directors.

The Company has determined nomination policy. With respect to the nomination and appointment of new directors and senior management members and the succession planning for directors, the Nomination Committee would, after considering the Company's need for new directors and/or senior management members, identify a wide range of candidates from within the Company and the human resources market and make recommendations to the Board. The Nomination Committee will consider candidates on merit against objective criteria and with due regard to the benefits of diversity on the Board, including but not limited to gender, age, cultural and educational background, professional experience, skills, knowledge and duration of service. After having obtained the consent from candidates in relation to the relevant nomination and based on the Company's actual needs, the Board would convene a meeting, attendees of which include non-executive Directors, to consider the qualifications of the candidates. Pursuant to the Company's articles of association, one-third of the Directors shall retire from office by rotation and be eligible for re-election at each annual general meeting.

The Company has also determined a policy concerning diversity of board members. The Company recognises and embraces the benefits of having a diverse Board, and notes increasing diversity at Board level as an essential element in maintaining a competitive advantage. All Board appointments are made on merit on a selective basis, in the context of the skills and experience the Board as a whole requires to be effective. In reviewing Board composition, the Nomination



Committee will consider their professional knowledge, skills, experience and the balance of diversity of perspectives which are appropriate to the Company's business model and specific needs. In identifying suitable candidates for appointment to the Board, the Nomination Committee will give due regard to the benefits of diversity on the Board and base on a range of diversity perspectives including but not limited to gender, age, cultural and educational background, professional experience, skills, knowledge and duration of service. The ultimate decision will be based on merit and contribution that the selected candidates will bring to the Board. The Board and the Nomination Committee review the board diversity policy as well as its implementation and effectiveness every year to ensure that the board diversity policy continues to serve its purpose. Currently the Board comprises eight members. amongst which two members, accounting for 25% of the whole Board, are female directors. The Board considers that gender diversity is achieved in respect of the Board, and targets to maintain at least the current level of female representation. In addition, the gender proportion (Male/Female) of all employees of the Company is 1.63:1. The female representation in senior management has continuously increased, from 11.9% in 2019 to 12.8% in 2022. The Company targets to maintain at least the current level of female representation in the workforce (including senior management). The Company has formulated the "Human Resources Risk Prevention and Control Manual", adopted strict inspection and control procedures in recruitment and promotion and strictly prohibited any discrimination against employees in terms of age and gender. The Company also ensures that the recruitment and selection practices at all levels are appropriately structured so that a diverse range of candidates are considered. The Company cares about female employees. It protected the rights and interests of female employees and provided targeted and considerate services to them, to retain the female talents.

In addition, pursuant to the Company's articles of association, shareholder may propose other person for election as a director at general meeting. The proposal will be considered and approved in the general meeting. With regard to the procedure for shareholder to propose a person for election as a director, please visit the Company's website at https://www.chinaunicom.com.hk/en/esg/cg_report.php.

INDEPENDENT AUDITOR

Deloitte Touche Tohmatsu is the independent auditor of the Company. Apart from audit services, it also provides other assurance and non-audit services. The audit committees supervised the independent auditor and determined the potential impact of non-audit services on such auditor's independence, and pre-approved the services and fees to be provided by the independent auditor based on the established pre-approval framework. The remuneration paid/payable to the independent auditor for provision of services in 2022 is as follows:

		2022
Items	Note	(in RMB thousands)
Audit and other assurance services	(i)	47,775
Non-audit services	(ii)	3,611

Notes:

- (i) Audit and other assurance services in 2022 mainly included the provision of audit service for the Company's consolidated financial statements, and statutory audit services for the financial statements of its subsidiaries, as well as the provision of other assurance services.
- Non-audit services included other services that can be reasonably provided by the independent auditor. In 2022, the provisions of non-audit services mainly included tax compliance services and other advisory services.

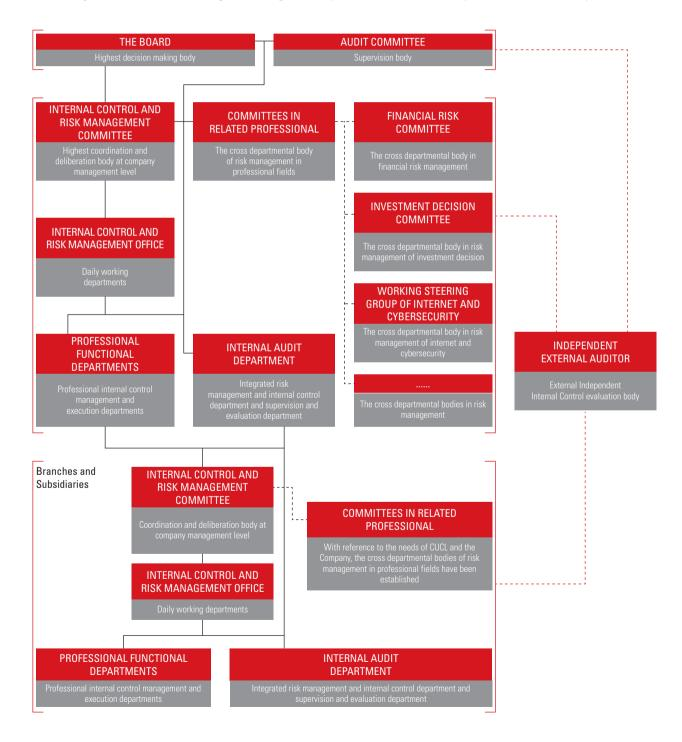
RISK MANAGEMENT AND INTERNAL CONTROL

The Board is responsible for evaluating and determining the nature and extent of the risks it is willing to take in achieving the Company's strategic objectives, and ensuring that the Company establishes and maintains appropriate and effective risk management and internal control systems (included but not limited to operational, financial, compliance, environmental, social and governance), promotes the sustainable and healthy development of the Company, and enhances the Company's operation management level and risk prevention ability. The Board should oversee management in the design, implementation and monitoring of the risk management and internal control systems, and management should provide a confirmation to the Board on the effectiveness of these systems. The Board acknowledges that it is its responsibility for the risk management and internal control systems and reviewing their effectiveness.

Risk management and internal control systems have been designed to monitor and facilitate the accomplishment of the Company's business objectives, safeguard the Company's assets against loss and misappropriation, ensure maintenance of proper accounting records for the provision of reliable financial information, ensure the Company's compliance with applicable laws, rules and regulations. Such systems are designed to manage rather than eliminate the risk of failure to achieve business objectives, and can only provide reasonable and not absolute assurance against material misstatement or loss.



The Company set up a group-wide risk management and internal control systems consisting of the Board, the Internal Control and Risk Management Committee, the Integrated Management Department and each relevant professional functional departments.



The Company has an internal audit department with 640 staff members, with officers stationed at various provincial branches. The internal audit department reports directly to the Audit Committee at least twice annually and is independent of the Company's daily operation and accounting functions. The internal audit department responsible for overall risk evaluation, special risk evaluation and internal control selftesting etc. It has also formulated targeted risk prevention and control measures, conducted risk follow-up inspections and has enhanced the risk awareness of the employees, all of which have played an active role in the Company's effective support and safeguard of its operation management and business development. Furthermore, with an emphasis on the effectiveness of internal control with respect to the efficiency of operations, accuracy of financial information, and compliance with rules and regulations, the internal audit department conducts, amongst others, internal control assessment and internal audit on economic accountability. In addition, the internal audit department also contributes to strengthening the operation and management, improving internal control systems, mitigating operational risks and increasing the economic efficiency of the Company.



Using the risk evaluation as fundamental with the adoption of Internal Control Integrated Framework issued by the Committee of Sponsoring Organisations of the Treadway Commission (the "COSO"), the Company established and improved internal control systems based on the following five fundamental components:

- Control Environment: Establishes the control environment which fulfill COSO requirements to provide the appropriate operating environment for the effective implementation of internal control
- Risk Evaluation: Establishes the Policy on Risk Evaluation Management and evaluation mechanism, evaluates the risks to the achievement of its objectives across the Company and identifies to the new risk due to the changes
- Control Activities: Deploys appropriate policies and control procedures over the Company's business activities, identifies key control procedures and policies of significant control activities through evaluation
- Information and Communication: Identifies relevant information and communication methods, establishes information and communication mechanisms to aggregate and delivers relevant information
- Monitoring Activities: Establishes the internal control monitoring mechanism, implements the monitoring procedures and adopted the before, during and extensive monitoring principles, and carries on the proper monitoring to the internal control

Risk evaluation and management

The Company has established and gradually improved its comprehensive closed-loop risk management system for the purpose of "integrating management of day-to-day general risks and spontaneous critical risks", achieved the closed-loop management by risk evaluation, early warning and follow-up inspections to ensure the effectiveness of operation management. The Company evaluated the adequacy and appropriateness on risk and control measures according to the new business model, management requirement, change of system, adjustment of duties and findings from internal and external inspections.

2022 Risk evaluation result

The followings were the major significant risks which the Company encountered and its countermeasures in 2022:

Cybersecurity risk

With the rapid development of digital economy and communication technology, Internet has entered thousands of households and integrated into thousands of industries which has a profound effect on the aspects of economy, society and living. The Company places great importance in cybersecurity. In strict accordance with the requirements of national laws and regulations, the Company has unswervingly practiced the overall national security concept, continued to build a strong network, and established a joint prevention and control technology system for cybersecurity, so as to strengthen active security protection and ensure the safe operation of communication networks. Customer information protection risk

China has successively launched the Data Security Law and the Personal Information Protection Law, indicating the extensive attention of the country and the society on the security of customer information held by telecom operators. The Company attaches great importance to the protection of customer information. In strict accordance with the requirements of national laws and regulations, the Company has continuously improved the data security and personal information protection system, ensured the safe and stable operation of the system, strengthened the protection of customer information, so as to prevent and crack down on telecom and network fraud crimes. The Company is committed to protecting the legitimate rights and property safety of the people, and has built a line of defense to protect customer information security.

Business transformation and development risk With the increasing new demand for digital, network-based and intelligent development and upgrading of the telecommunications industry, the research and development (R&D) of innovative products will become a long-term challenge for sustainable development. The Company attaches great importance to the R&D of innovative products and the reserve of innovative talents, continues to strengthen innovation-driven development, recruits more scientific and technological innovation personnel and R&D personnel, demonstrating its great efforts to build the core competitiveness and sustainable development capabilities for future business.

The scope of the 2022 overall risk evaluation covered the whole Group, which included headquarter, 31 provincial companies and its cities-level branch offices and subsidiaries. Through both the quantitative and qualitative analysis, the Company fully considered the changes in operating environment, business and policies, identified the potential risk to the Company's operation, and planned for the risk according to the quantitative result. After reporting to each professional departments and the management, the significant risks and the risk level of the year were finally determined. The annual risk management instructions from the management were implemented according to the Policy on Risk Management and the Company's risk management requirement. This included the formulation of relevant risk management strategies, solution and corresponding departments carried out interim follow-up inspection works. The negative impacts arising from the risks and risk events were controlled as planned and were within an acceptable range. There were no significant control failings or weaknesses that have been identified during the year.

Monitoring and Optimisation

To ensure the effectiveness of risk management and internal control designs, the Company carried out risk evaluation timely and compared the risk points, formulated or enhanced corresponding internal control measures according to the change in business and management. At the same time, the internal control manual will be updated timely through the assessment and review on applications on internal control workflow modification submitted by professional departments, risk evaluation reports and exceptional issues from internal control assessment etc., so as to provide the effective support for the development of the sustainable growth of the Company. Internal Control and Risk Management Office conducted inspections on effectiveness on risk management and internal control implementation in regular or irregular time interval, improved and enhanced risk management and internal control designs continuously. Our Internal Audit Department has continued to organise our branches and subsidiaries to conduct annual internal control self-assessment based on the actual conditions of each unit and improve the quality of such self-assessment tasks, so as to gradually develop a quantitative internal assessment regime governed by uniform standards. Through the effective rectification of issues identified during the audit, assessment of the internal control system and its implementation, improvements made to the system and process optimisation, a long-term mechanism for closed-loop management in internal control has been put in place. According to the internal control self-assessment reports from the branches and subsidiaries, self-assessment reports from each professional department, current year exceptional issues in internal control discovered during internal audit and the Company annual risk management report, the Group's Internal Control and Risk Management Office at its headquarter formed the Company's internal control self-assessment report, which acted as supporting document for the management to issue a statement of the effectiveness of internal control. Based on different disclosure requirements on Company's internal control assessment report from different listing regulatory body, the Company prepared internal control assessment report respectively.

As a telecommunications operator, the Company is subject to the regulations, e.g., relevant provisions in the Cybersecurity Law of the People's Republic of China, Data Security Law of the People's Republic of China and Personal Information Protection Law of the People's Republic of China, designed to protect critical information infrastructure. Personal privacy, information security, and data protection are increasingly significant issues in China and other jurisdictions in which the Company operate. For example, Cybersecurity Law of the People's Republic of China which sets forth the general framework regulating network products, equipment and services, as well as the operation and maintenance of information networks, the protection of personal data, and the supervision and administration of cybersecurity in China. Identification Methods for Illegal Collection and Use of Personal Information by Apps published in 2019, stipulating standards for determining illegal acts of collecting and using personal information through mobile applications. Information Security Technology — Personal Information Security Specification published in 2020 replaced the old version published in 2017. The Cyber Security Review Measures published in 2020 require that the procurement of network products and services that affect or may affect national security should be subject to a network security review. The Data Security Law of the People's Republic of China and Personal Information Protection Law of the People's Republic of China published in 2021 further regulate data and personal information processing activities, and protect the legitimate rights and interests of individuals and organisations from being infringed. The Company also devotes significant resources to network security, data security and other security measures to protect its systems and data and in response to the evolving cybersecurity laws and regulations. The Company also employs risk management and internal control systems. including, among other things, (i)continuously strengthening data security capabilities, such as

improving data encryption, protection of critical information infrastructure and security of supply chain of the information technology products and services; (ii) establishing data protection compliance policies and guidelines, including training on crisis management and compliance of cybersecurity laws and regulations; (iii) selfexamining potential risks and weakness of data system and updating private policy; (iv) enhancing the real-time monitoring and alarm reporting system and implementing an emergency action plan to allow the Company to act responsively and minimise losses in the event of an emergency: and (v) continuously improving compliance efforts through enhanced sharing of relevant knowledge internally and externally. The Company is required to perform a security assessment when transferring personal information and important data overseas if such personal information and important data are collected and generated from the operation in China.

Annual review

The Board oversees the Company's risk management and internal control systems on an ongoing basis and the Board conducted an annual review of the risk management and internal control systems of the Company and its subsidiaries for the financial year ended 31 December 2022, which covered all material controls including financial, operational and compliance controls. After receiving the reports from the Internal Audit Department, as well as the confirmation from the management to the Board on the effectiveness of these systems, the Board is of the view that the Company's risk management and internal control systems is effective and adequate. The review also ensure the adequacy of resources, staff qualifications and experience, training programmes and budget of the Company's accounting, internal audit, financial reporting function, as well as those relating to the Company's ESG performance and reporting.



Information Disclosure Controls and Procedural Standards

In order to further enhance the Company's system of information disclosure, and to ensure the truthfulness, accuracy, completeness and timeliness of its public disclosures (including inside information), the Company has adopted and implemented the Information Disclosure Control Policy. In an effort to standardise the principles for information disclosures, the Company established the Information Disclosure Review Committee under the management and formulated the procedures in connection with the compilation and reporting of the Company's financial and operational statistics and other information, as well as the procedures in connection with the preparation and review of the periodic reports. Moreover, the Company established detailed implementation rules with respect to the contents and requirements of financial data verification, in particular, the upward undertakings by the individual responsible officers at the major departments.

Policy and Work of Anti-corruption

China Unicom always adheres to integrity management and compliance while further implementing the three-year action plan for stateowned enterprise reform. China Unicom adopts systematic thinking and strives to synergistically integrate the three-year action plan for state-owned enterprise reform and the innovation and reform tasks determined by "1+9+3" strategic plan, aiming to promote high-quality corporate development. In 2022, China Unicom carried forward the spirit of integrity and honesty, unswervingly pushes forward the anti-corruption campaign.

China Unicom continuously improves the anti-corruption system. In 2022, the Company further improved the system and revised the relevant system and measures based on the actual situation. Focusing on strengthening toplevel supervision, practising integrity construction and strengthening external risk control, the Company formulated a number of policies and measures, such as the "Work Measures of China Unicom to Strengthen the Supervision of "Top Leaders" and Leading Team", the "Work Plan for China Unicom to Strengthen the Construction of Integrity Culture", the "Interim Provisions of China Unicom on Discipline Inspection and Supervision Suggestions" and the "Notice on the Correct Application of China Unicom's Measures for the Administration of Blacklist of Suppliers (Revised)".

China Unicom continuously enriches anti-corruption measures in many ways, including promoting risk classification, organising 48 secondary units to systematically identify integrity risk points, thoroughly investigating the causes from all aspects, and formulating targeted prevention and control and rectification measures. The completion rate of major investigation and rectification measures for integrity risk prevention and control reached 99.18%. The Company deepened anti-corruption education, and carried out 5 large-scale anti-corruption warning education programs throughout the system, covering more than 1,256,000 person-time. The Company innovated anti-corruption tools and improved supervision efficiency through informatisation.

In 2022, China Unicom's corporate integrity ecosystem continued to improve. The number of complaints and visits across the system decreased by 22.6% year-on-year in 2022, following year-on-year decreases for four consecutive years from 2018 to 2021. The strategic results of anti-corruption efforts continued to consolidate and expand, and the anti-corruption work has achieved remarkable results.

POLICY ON PAYMENT OF DIVIDEND

The objective of the dividend policy is to achieve a long-term, sustainable and steadily increasing dividend, with a view to maximising the shareholders' value. The declaration and payment of future dividends will depend upon, among other things, financial condition, business prospects, future earnings, cash flow, liquidity level and cost of capital. The Company believes such policy will provide the shareholders with a stable return in the long term along with the growth of the Company. Pursuant to the Companies Ordinance (Chapter 622 of the Laws of Hong Kong) and the Company's articles of association, the Company may only pay dividends out of profits available for distribution.

Taking into consideration the Company's good business development, the Board recommended the payment of a final dividend of RMB0.109 per share for the year ended 31 December 2022, together with an interim dividend of RMB0.165 per share already distributed during the year, total dividend for 2022 amounted to RMB0.274 per share. Going forward, the Company will continue to strive for enhancing its profitability and shareholders' returns.



CORPORATE TRANSPARENCY AND INVESTOR RELATIONS

In addition to publishing annual reports and interim reports, the Company discloses major unaudited financial information (including revenue, operating expenses, EBITDA, net profit) and other key performance indicators on a quarterly basis and announces key operational statistics on a monthly basis in order to enhance the Company's transparency and improve investors' understanding of the business operations of the Company.

Upon the announcement of interim and annual results or major transactions, the Company will generally hold analyst briefings, press conferences, and global conference with investors. During such conferences, the management of the Company would interact directly with analysts, fund managers, investors and journalists to provide them with relevant information and data of the Company. The Company's management would accurately and thoroughly respond to questions raised by analysts, fund managers, investors and journalists. Archived webcast of the investor presentation is also available on the Company's website to ensure wide dissemination of information and data.

The Company's investor relations department is responsible for providing information and services requested by investors, maintaining timely communications with investors and fund managers, including responding to investors' inquiries and meeting with company-visit investors, as well as gathering market information and passing views from shareholders to the Directors and management to ensure such views are properly communicated. The Company also arranges from time to time road shows and actively attends investor conferences arranged by investment banks, through which the Company's management meets and communicates with investors to provide them with opportunities to understand more accurately the Company's latest development and performance in various aspects, including business operations and management.



In 2022, the Company participated in the following investor conferences:

Date	Conferences
January 2022	UBS Greater China Conference 2022
January 2022	ICBCI Strategic Conference 2022
March 2022	25th Credit Suisse Asian Investment Conference
March 2022	ICA 2nd Annual Future of Asia Conference
May 2022	HSBC 9th Annual China Conference
June 2022	Nomura Investment Forum Asia 2022
July 2022	China Telecom Industry Investor Briefing
July 2022	ICA 3rd Annual Asia Pacific Opportunities Summit
September 2022	3rd Annual Jefferies Asia Forum
September 2022	29th Annual CITIC CLSA Flagship Investors' Forum
October–November 2022	13th Credit Suisse China Investment Conference
November 2022	Citi China Investor Conference 2022
November 2022	Daiwa Investment Conference Hong Kong 2022

In addition, through announcements, press releases and the Company website (www.chinaunicom.com.hk), the Company disseminates the latest information regarding any significant business development in a timely and accurate manner. In the perspective of investor relations, the Company's website not only serves as an important channel for the Company to disseminate press releases and corporate information to investors and the capital market, but also plays a significant role in the Company's valuation and our compliance with regulatory requirements for information disclosure. In 2022, the Company updated the content of its website on an ongoing basis to further enhance the functions of website and level of transparency in information disclosure, striving for achieving international best practices. Our website was honored with the Gold Award by an international institution, "iNova Awards", this year.

Furthermore, the Company has determined a Shareholders' Communication Policy which has been uploaded on the Company's website, so as to ensure that the shareholders of the Company are provided with readily, equal and timely access to balanced and understandable information about the Company, to enable shareholders to exercise their rights in an informed manner, and to enhance the shareholders' and the investment community's communication with the Company. The Company maintains as on-going dialogue with shareholders while gathering market information and passing views from shareholders to the Directors and management, through the different channels as set out in the Shareholders' Communication Policy, including but not limited to corporate communications, company's website, general meetings and investor conferences. The Board reviewed the Company's shareholders and investor engagement and communication activities conducted during the year and was satisfied with the implementation and effectiveness of the Shareholders' Communication Policy.

The Company's effort in investor relations is well recognised by the capital market, and accredited with a number of awards. The Company was voted as "Asia's Best IR Team (Telecoms)" in "2022 All-Asia Executive Team" ranking organised by Institutional Investor.

SHAREHOLDERS' RIGHTS

Annual General Meeting

The Board endeavors to maintain an on-going dialogue with shareholders, and in particular, to communicate with shareholders through annual general meetings. Notices of annual general meeting are sent to shareholders at least 21 days before the meeting. The Directors and representatives of the Board committees usually attend the meetings and treasure the opportunities to communicate with shareholders at such meetings. The independent auditor also attends the annual general meeting for the reporting to shareholders every year. At general meetings, the chairman of the meeting proposes individual resolutions in respect of each substantially separate matter. All matters at the Company's general meetings are resolved by poll and the relevant procedures are explained at the meeting. The Company also appoints external scrutineers to ensure that all votes are counted and recorded appropriately, and publishes the poll results in a timely manner.



The last annual general meeting of the Company was held on 12 May 2022, at which the following resolutions were passed and percentage of votes cast in favor of the resolutions are set out as follows:

- to receive and consider the financial statements and the Reports of the Directors and of the Independent Auditor for the year ended 31 December 2021 (over 99%)
- to declare a final dividend for the year ended
 31 December 2021 (over 99%)
- to re-elect Mr. Liu Liehong, Mr. Wang Junzhi, Mr. Mai Yanzhou, Ms. Li Yuzhuo, Mr. Cheung Wing Lam Linus and Mrs. Law Fan Chiu Fun Fanny as Directors, and to authorise the Board to fix remuneration of the Directors (over 99%)
- to re-appoint auditor and authorise the Board to fix their remuneration for the year ending 31 December 2022 (over 99%)
- to grant a general mandate for share buyback (over 99%)
- to grant a general mandate to issue new shares (over 96%)
- to extend the general mandate to issue new shares (over 96%)

The next annual general meeting will be held on 18 May 2023. Please refer to the circular, which sets out the details, that has been sent together with this Annual Report.

Putting Forward Resolutions at Annual General Meetings

Pursuant to Section 615 of the Companies Ordinance (Chapter 622 of the Laws of Hong Kong), the following persons may put forward a resolution at the next annual general meeting of the Company: (a) any number of shareholders, together holding not less than 2.5% of the total voting rights of all shareholders which have, as at the date of the requisition, a right to vote at the next annual general meeting, or (b) not less than 50 shareholders who have a right to vote on the resolution at the annual general meeting to which the requests relate.

The resolution must be one which may be properly moved and is intended to be moved at the next annual general meeting. The requisition must be signed by the requisitionists and deposited at the registered office of the Company at least six weeks or if later, the time at which notice is given of the annual general meeting before the annual general meeting, the Company has a duty to give notice of such proposed resolution to all shareholders who are entitled to receive notice of the next annual general meeting.

In addition, requisitionists may require the Company to circulate to shareholders entitled to receive notice of the annual general meeting a statement of not more than 1,000 words with respect to the resolution to be proposed. However, the Company is not required to circulate any statement if the court is satisfied that this right is being abused to secure needless publicity for defamatory matters. In such event, the requisitionists may be ordered to pay for the Company's expenses for application to the court. If the requisition signed by the requisitionists does not require the Company to give shareholders notice of a resolution, such requisition may be deposited at the registered office of the Company not less than one week before the next annual general meeting.

Convening Extraordinary General Meetings Pursuant to Section 566 of the Companies Ordinance, shareholder(s) holding not less than 5% of the total voting rights of all shareholders having a right to vote at general meetings of the Company as at the date of deposit of the requisition, may request the Directors of the Company to convene an extraordinary general meeting. The requisition must state the objects of the meeting and must be signed by the requisitionists and deposited at the registered office of the Company.

If the Directors do not, within 21 days from the date of deposit of the requisition, proceed duly to convene a meeting to be held not more than 28 days after the notice of the meeting, shareholder(s) requisitioning the meeting, or any of them representing more than half of their total voting rights, may themselves convene a meeting to be held within three months of such date.

Meetings convened by the requisitionists must be convened in the same manner, as nearly as possible, as meetings to be convened by Directors of the Company. Any reasonable expenses incurred by the requisitionists will be reimbursed by the Company due to the failure of the Directors duly to convene a meeting.

Putting Forward Resolutions at Extraordinary General Meetings

Shareholders may not put forward resolutions to be considered at any general meetings other than annual general meetings. However, shareholders may request an extraordinary general meeting to consider any such resolution as described in "Convening Extraordinary General Meetings" above.

Any queries relating to shareholders' rights on putting forward resolutions at general meetings and convening extraordinary general meetings should be directed to the Company Secretary of the Company. Requisitions should be deposited at the Company's registered office and marked for the attention of the Company Secretary.

CONTINUOUS EVOLUTION OF CORPORATE GOVERNANCE

The Company continuously analyses the corporate governance development of international advanced enterprises and the investors' desires, review and enhance corporate governance procedures and practices from time to time so as to meet our shareholders' expectations, commits to high standards of corporate governance and recognises that good governance is vital for the long-term success and sustainability of the Company's business.







See 中国联通 China unicom

2022 NET PROFIT* RMB16.7 bil +16.5% yoy

*Net profit represented profit attributable to equity shareholders of the Company

HKEX: 762 6.00 HKD (0.29 | 5.08%) 13 Mar 2023 16:08 (HKT) 15-min, delayed irasia.com

SCROLL DOWN

EN 繁 简 =

nex

ENQUIRY ON THE COMPANY

Shareholders may raise any enquiry on the Company at any time through the following channels:

China Unicom (Hong Kong) Limited

Address: 75th Floor, The Center, 99 Queen's Road Central, Hong Kong

Tel Fax Website Email

♦

: (852) 2126 2018 : (852) 2126 2016 : www.chinaunicom.com.hk : ir@chinaunicom.com.hk

These contact details are also available in the "Contact Us" section on the Company's website (www.chinaunicom.com.hk) designated to enable shareholders to send enquiries to the Company on a timely and effective manner.







https://www.chinaunicom.com.hk

REPORT OF THE DIRECTORS

The board of directors (the "Board") of China Unicom (Hong Kong) Limited (the "Company") is pleased to present its report together with the audited financial statements of the Company and its subsidiaries (the "Group") for the year ended 31 December 2022.

PRINCIPAL ACTIVITIES

The principal activity of the Company is investment holding. The principal activities of Company's subsidiaries are the provision of comprehensive telecommunications services.

RESULTS AND APPROPRIATION

The results of the Group for the year ended 31 December 2022 are set out on pages 97 to 98 of this annual report.

Taking into consideration the Company's good business development, the Board has resolved to recommend at the forthcoming shareholders' general meeting that the payment of a final dividend of RMB0.109 per ordinary share ("2022 Final Dividend") for the year ended 31 December 2022, totaling approximately RMB3,335 million. Together with the 2022 interim dividend payment of RMB0.165 per share during 2022, the total dividend payment for 2022 amounted to RMB0.274 per share, totaling approximately RMB8,384 million (2021: RMB6,609 million). Going forward, the Company will continue to strive for enhancing its profitability and shareholders' returns. If approved by shareholders at the forthcoming annual general meeting, the 2022 Final Dividend is expected to be paid in Hong Kong dollars on or about 15 June 2023 to those members registered in the Company's register of members as at 25 May 2023 (the "Final Dividend Record Date").

FINANCIAL INFORMATION

Please refer to the Financial Summary on pages 206 to 207 for the summary of the operating results, assets and liabilities of the Group for the five years ended 31 December 2022.

Please refer to the financial statements on pages 97 to 205 for the operating results of the Group for the year ended 31 December 2022 and the respective financial positions of the Group and the Company as at that date.

BUSINESS REVIEW

The business review of the Group for the year ended 31 December 2022 is set out in the sections headed "Chairman's Statement" on pages 8 to 17, "Business Overview" on pages 18 to 23, "Financial Overview" on pages 24 to 29, "Financial Statements" on pages 97 to 205, "Human Resources Development" on pages 90 to 91, "Corporate Governance Report" on pages 44 to 69 and "Report of the Directors" on pages 70 to 89 respectively of this annual report. All references herein to other sections or reports in this annual report form part of this Report of the Directors.

LOANS

Please refer to Notes 33, 39 and 45.3 to the consolidated financial statements for details of the borrowings of the Group.

PROMISSORY NOTES

Please refer to Note 34 to the consolidated financial statements for details of the promissory notes of the Group.

CORPORATE BONDS

Please refer to Note 35 to the consolidated financial statements for details of the corporate bonds of the Group.

COMMERCIAL PAPERS

Please refer to Note 40 to the consolidated financial statements for details of the commercial papers of the Group.

CAPITALISED INTEREST

Please refer to Note 15 to the consolidated financial statements for details of the interest capitalised by the Group for the year.

EQUITY-LINKED AGREEMENTS

Other than the share option scheme as disclosed in this Report of the Directors, as at 31 December 2022, no equity-linked agreements were entered into by the Group during the year or subsisted.

PROPERTY, PLANT AND EQUIPMENT

Please refer to Note 15 to the consolidated financial statements for movements in the property, plant and equipment of the Group for the year.

CHARGE ON ASSETS

As at 31 December 2022, no property, plant and equipment was pledged to banks as loan security (31 December 2021: Nil).

SHARE CAPITAL

Please refer to Note 30 to the consolidated financial statements for details of the share capital.

RESERVES

Please refer to page 102 and page 182 of this annual report for the movements in the reserves of the Group and the Company during the year ended 31 December 2022 respectively. As at 31 December 2022, the distributable reserve of the Company amounted to approximately RMB6,474 million (2021: approximately RMB5,368 million).

SUBSIDIARIES, ASSOCIATES AND JOINT VENTURES

Please refer to Notes 18, 19 and 20 to the consolidated financial statements for details of the Company's subsidiaries, the Group's associates and joint ventures.

CHANGES IN SHAREHOLDERS' EQUITY

Please refer to page 102 of this annual report for the Consolidated Statement of Changes in Equity and page 182 for the Statement of Changes in Equity.

EMPLOYEE BENEFIT EXPENSES

Please refer to Note 8 to the consolidated financial statements for details of the employee benefit expenses provided to employees of the Group.

PRE-EMPTIVE RIGHTS

There are no provisions for pre-emptive rights in the articles of association of the Company requiring the Company to offer new shares to the existing shareholders in proportion to their shareholdings.

REPORT OF THE DIRECTORS

MAJOR CUSTOMERS AND SUPPLIERS

The Group's sales to its five largest customers for the year ended 31 December 2022 did not exceed 30% of the Group's total turnover for the year.

The Group's purchases from its largest supplier for the year ended 31 December 2022 represented approximately 17% of the Group's total purchases for the year. The total purchases attributable to the five largest suppliers of the Group for the year ended 31 December 2022 accounted for approximately 42% of the total purchases of the Group for the year.

None of the Directors nor their respective close associates (as defined in the Rules Governing the Listing of Securities on The Stock Exchange of Hong Kong Limited (the "Listing Rules")) nor any shareholder of the Company (which to the knowledge of the Directors owns more than 5% of the Company's share capital) had any interests in the five largest suppliers of the Group for the year ended 31 December 2022.

SHARE OPTION SCHEME OF THE COMPANY

Pursuant to a resolution passed at the annual general meeting held on 16 April 2014, the Company adopted a new share option scheme (the "2014 Share Option Scheme"). The purpose of the 2014 Share Option Scheme was to recognise the contribution that certain individuals have made to the Company, to attract and retain the best available personnel and to promote the success of the Company. The 2014 Share Option Scheme is valid and effective for a period of 10 years commencing on 22 April 2014 and will expire on 22 April 2024. Following the expiry of the 2014 Share Option Scheme, no further share option can be granted under the 2014 Share Option Scheme, but the provisions of the 2014 Share Option Scheme will remain in full force and effect to the extent necessary to give effect to the exercise of any share options granted prior thereto or otherwise as may be required in accordance with the provisions of the 2014 Share Option Scheme. Under the 2014 Share Option Scheme:

- share options may be granted to employees including all Directors;
- (2) any grant of share options to a Connected Person (as defined in the Listing Rules) of the Company must be approved by the independent non-executive Directors of the Company (excluding any independent non-executive Director of the Company in the case such Director is a grantee of the options) and all grants to connected persons shall be subject to compliance with the requirements of the Listing Rules, including where necessary the prior approval of the shareholders;
- (3) the maximum aggregate number of shares in respect of which share options may be granted (the "Scheme Mandate Limit") shall be calculated in accordance with the following formula:

$$\mathsf{N}=\mathsf{A}-\mathsf{B}-\mathsf{C}$$

where:

- "N" is the maximum aggregate number of shares in respect of which share options may be granted pursuant to the 2014 Share Option Scheme;
- "A" is the maximum aggregate number of shares in respect of which shares options may be granted pursuant to the 2014 Share Option Scheme and any other share option schemes of the Company, being 10% of the aggregate of the number of shares in issue as at the date of adoption of the 2014 Share Option Scheme;

- "B" is the maximum aggregate number of shares underlying the share options already granted pursuant to the 2014 Share Option Scheme; and
- "C" is the maximum aggregate number of shares underlying the options already granted pursuant to any other share option schemes of the Company.

Shares in respect of share options which have lapsed in accordance with the terms of the 2014 Share Option Scheme and any other share option schemes of the Company will not be counted for the purpose of determining the maximum aggregate number of shares in respect of which options may be granted pursuant to the 2014 Share Option Scheme;

- the option period commences on any day after the date on which such share option is offered, but may not exceed 10 years from the offer date;
- (5) the subscription price shall not be less than the higher of:
 - the closing price of the shares on the Hong Kong Stock Exchange on the offer date in respect of the share options; and
 - (b) the average closing price of the shares on the Hong Kong Stock Exchange for the five trading days immediately preceding the offer date;

- (6) the total number of shares in the Company issued and to be issued upon exercise of the share options granted to a participant of the 2014 Share Option Scheme (including both exercised and outstanding share options) in any 12-month period must not exceed 1% of the issued share capital of the Company; and
- (7) an offer shall be deemed to have been accepted by the eligible participant and to have taken effect when the duplicate notice of grant comprising acceptance of the offer duly signed by the grantee together with a remittance in favour of the Company of HKD1.00 by way of consideration for the grant thereof is received by the Company within the time period specified in the offer.

No share options had been granted since adoption of the 2014 Share Option Scheme. As at 1 January 2022 and 31 December 2022, 1,777,437,107 options were available for grant under the Scheme Mandate Limit.

As at 31 December 2022, 1,777,437,107 shares were available for issue under the 2014 Share Option Scheme, representing approximately 5.81% of issued share capital of the Company as at the date of this annual report.

DIRECTORS', CHIEF EXECUTIVES' AND EMPLOYEES' INTERESTS UNDER THE SHARE OPTION SCHEME OF THE COMPANY

For the year ended 31 December 2022 and as at 31 December 2022, none of the Directors of the Company or chief executives or employees of the Company had any interests under any share option scheme of the Company.

DIRECTORS' AND CHIEF EXECUTIVES' INTERESTS AND SHORT POSITIONS IN SHARES, UNDERLYING SHARES AND DEBENTURES

As at 31 December 2022, the interests and short positions of Directors and chief executives of the Company in any shares, underlying shares and debentures of the Company or any of its associated corporations (as defined in Part XV of the Hong Kong Securities and Futures Ordinance (the "SFO")) as recorded in the register required to be kept under Section 352 of the SFO or as otherwise notified to the Company and the Stock Exchange of Hong Kong Limited pursuant to the Model Code for Securities Transactions by Directors of Listed Issuers (the "Model Code") as set out in Appendix 10 of the Rules Governing the Listing of Securities on the Hong Kong Stock Exchange (the "Listing Rules"), were as follows:

Long Positions in the Shares and Underlying Shares of the Company

Name of Director	Capacity	Ordinary Shares Held	Percentage of Issued Shares
Chung Shui Ming Timpson	Beneficial owner (Personal)	6,000	0.00%

Save as disclosed in the foregoing, as at 31 December 2022, none of the Directors or chief executives of the Company had any interests or short positions in any shares, underlying shares, or debentures of the Company or any of its associated corporations (as defined in Part XV of the SFO) as recorded in the register required to be kept pursuant to Section 352 of the SFO or as otherwise notified to the Company and the Hong Kong Stock Exchange pursuant to the Model Code.

Furthermore, save as disclosed in the foregoing, during the year ended 31 December 2022, none of the Directors or chief executives (including their spouses and children under the age of 18) of the Company had any interests in or was granted any right to subscribe in any shares, underlying shares, or debentures of the Company or any of its associated corporations, or had exercised any such rights.

MATERIAL INTERESTS AND SHORT POSITIONS OF SUBSTANTIAL SHAREHOLDERS IN SHARES AND UNDERLYING SHARES OF THE COMPANY

As at 31 December 2022, the following persons (other than disclosed under the section headed "Directors' and Chief Executives' Interests and Short Positions in Shares, Underlying Shares and Debentures") had the following interests and short positions in the shares or underlying shares of the Company as recorded in the register required to be kept pursuant to Section 336 of Part XV of the SFO:

Long Positions in the Shares and Underlying Shares of the Company

	Ordinary Sha	Percentage of	
me of Shareholders	Directly	Indirectly	Issued Shares
China United Network Communications Group Company Limited ("Unicom Group") ^{1,2}	_	24,683,896,309	80.67%
China United Network Communications Limited ("A Share Company")1	_	16,376,043,282	53.52%
China Unicom (BVI) Limited ("Unicom BVI")1	16,376,043,282	_	53.52%
Corporation (BVI) Limited	8.082.130.236	225.722.791	27.15%
	Limited ("Unicom Group") ^{1,2} China United Network Communications Limited ("A Share Company") ¹ China Unicom (BVI) Limited ("Unicom BVI") ¹ China Unicom Group	me of Shareholders Directly China United Network Communications Group Company Limited ("Unicom Group") ^{1,2} — China United Network — Communications Limited — ("A Share Company") ¹ — China Unicom (BVI) Limited — ("Unicom BVI") ¹ 16,376,043,282 China Unicom Group — Corporation (BVI) Limited —	China United Network Communications Group Company Limited ("Unicom Group") ^{1,2} — 24,683,896,309 China United Network Communications Limited ("A Share Company") ¹ — 16,376,043,282 China Unicom (BVI) Limited ("Unicom BVI") ¹ 16,376,043,282 — China Unicom Group Corporation (BVI) Limited

Notes:

- (1) Unicom Group and A Share Company directly or indirectly control one-third or more of the voting rights in the shareholders' meetings of Unicom BVI, and in accordance with the SFO, the interests of Unicom BVI are deemed to be, and have therefore been included in, the respective interests of Unicom Group and A Share Company.
- (2) Unicom Group BVI is a wholly-owned subsidiary of Unicom Group. In accordance with the SFO, the interests of Unicom Group BVI are deemed to be, and have therefore been included in, the interests of Unicom Group.
- (3) Unicom Group BVI holds 8,082,130,236 shares (representing 26.41% of the total issued shares) of the Company directly. In addition, Unicom Group BVI is also interested in 225,722,791 shares (representing 0.74% of the total issued shares) of the Company under the SFO, in which Unicom Group BVI had a preemptive right.

Apart from the foregoing, as at 31 December 2022, no person had any interest or short position in the shares or underlying shares in the Company as recorded in the register required to be kept under Section 336 of the SFO.

Please also refer to Note 30 to the consolidated financial statements for details of the share capital of the Company.

REPURCHASE, SALE OR REDEMPTION OF LISTED SHARES OF THE COMPANY

For the year ended 31 December 2022, neither the Company nor any of its subsidiaries had repurchased, sold or redeemed any of the Company's listed shares.

COMPOSITION OF THE BOARD

The following is the list of Directors during the year and up to date of this report.

Executive Directors: Liu Liehong *(Chairman and Chief Executive Officer)* Chen Zhongyue Wang Junzhi Li Yuzhuo (appointed on 28 February 2022) Mai Yanzhou (appointed on 28 February 2022 and resigned on 30 May 2022)

Independent Non-Executive Directors: Cheung Wing Lam Linus Wong Wai Ming Chung Shui Ming Timpson Law Fan Chiu Fun Fanny

Pursuant to the articles of association, Mr. Chen Zhongyue, Mr. Wong Wai Ming and Mr. Chung Shui Ming Timpson will retire at the forthcoming annual general meeting of the Company and, being eligible, offer themselves for re-election.

Please refer to Note 8 to the consolidated financial statements for details of the emoluments of the Directors.

INDEPENDENCE OF INDEPENDENT NON-EXECUTIVE DIRECTORS

The Company has received from each of its independent non-executive Directors the annual confirmation of his independence pursuant to Rule 3.13 of the Listing Rules and the Company considers that all independent non-executive Directors are currently independent.

DIRECTORS' INTEREST IN TRANSACTIONS, ARRANGEMENTS AND CONTRACTS

Save for the service agreements between the Company and the executive Directors subsisted during 2022 or as at 31 December 2022, the Directors or his/her connected entity(ies) did not have any material interest, whether directly or indirectly, in any significant transaction, arrangement or contract entered into by the Company.

None of the Directors for re-election at the forthcoming annual general meeting has an unexpired service agreement which is not determinable by the Company within one year without payment of compensation (other than statutory compensation).

DIRECTORS' INTEREST IN COMPETING BUSINESSES

Unicom Group and A Share Company are engaged in telecommunications business and other related businesses in China that are similar to and/or compete with those of the Company. Executive directors of the Company also hold executive positions with Unicom Group and A Share Company. Please refer to the section headed "Directors and Senior Management" on pages 32 to 43 of this annual report for further details. Mr. Mai Yanzhou (resigned from his position as an executive Director of the Company with effect from 30 May 2022) served as a non-executive director and the deputy chairman of the board of directors of PCCW Limited. Mr. Mai Yanzhou also served as a non-executive director of HKT Limited and HKT Management Limited (the trustee-manager of the HKT Trust).

Each of PCCW Limited, HKT Limited and HKT Management Limited is engaged in the telecommunications business and other related businesses that may compete with those of the Company.

Apart from the above, there are no competing interests of directors which are disclosable under Rule 8.10(2)(b) of the Listing Rules at any time during the year of 2022 up to and including the date of this annual report.

DIRECTORS OF SUBSIDIARIES

The names of all directors who have served on the boards of the subsidiaries of the Company during the year ended 31 December 2022 and up to the date of this report of directors are available on the Company's website (http://www.chinaunicom.com.hk).

PERMITTED INDEMNITY

Pursuant to the Company's articles of association, subject to the applicable laws and regulations, every Director shall be indemnified out of the assets of the Company against all costs, charges, expenses, losses and liabilities which he/she may sustain or incur in the execution of his/her office or otherwise in relation thereto. The Company has taken out insurance against the liability and costs associated with defending any proceedings which may be brought against directors of the Group.

EMPLOYEE AND REMUNERATION POLICY

As at 31 December 2022, the Group had approximately 243,586 employees, 723 employees and 349 employees in Mainland China, Hong Kong and other countries, respectively. Furthermore, the Group had approximately 10,345 temporary staff in Mainland China. For the year ended 31 December 2022, employee benefit expenses were approximately RMB60.73 billion (for the year ended 31 December 2021: RMB58.94 billion), of which the salary of the contract employees was approximately RMB40.85 billion (for the year ended 31 December 2021: RMB39.75 billion). The Group endeavors to maintain its employees' remuneration in line with the market trend and to remain competitive. Employees' remuneration is determined in accordance with the Group's remuneration and bonus policies based on their performance. The Group also provides comprehensive benefit packages and career development opportunities for its employees, including retirement benefits, housing benefits and internal and external training programmes, which are tailored in accordance with individual needs.

The Company has adopted share option schemes, under which the Company may grant share options to eligible employees for subscribing for the Company's shares.

CONTINUING CONNECTED TRANSACTIONS

On 21 October 2019, CUCL, a wholly-owned subsidiary of the Company, and Unicom Group entered into a comprehensive services agreement (the "2020–2022 Comprehensive Services Agreement") to renew certain continuing

connected transactions including (i) telecommunications resources leasing; (ii) property leasing; (iii) value-added telecommunications services; (iv) materials procurement services; (v) engineering design and construction services; (vi) ancillary telecommunications services; (vii) comprehensive support services; (viii) shared services; and (ix) financial services, including deposit services, lending and other credit services, and other financial services. Pursuant to the 2020-2022 Comprehensive Services Agreement, CUCL and Unicom Group shall provide certain services and facilities to each other and the receiving party shall pay the corresponding service fees in a timely manner. The 2020–2022 Comprehensive Services Agreement is valid for a term of three years starting from 1 January 2020 and expiring on 31 December 2022.

Unicom Group is the ultimate controlling shareholder of the Company and is therefore a connected person of the Company under the Listing Rules. Details of the continuing connected transactions under the 2020–2022 Comprehensive Services Agreement are as follows:

- (1) Telecommunications Resources Leasing Unicom Group agrees to lease to CUCL:
 - (a) certain international telecommunications resources (including international telecommunications channel gateways, international telecommunications service gateways, international submarine cable capacity, international land cables and international satellite facilities); and

 (b) certain other telecommunications facilities required by CUCL for its operations.

> The rental charges for the leasing of international telecommunications resources and other telecommunications facilities are based on the annual depreciation charges of such resources and telecommunications facilities provided that such charges would not be higher than market rates. CUCL shall be responsible for the on-going maintenance of such international telecommunications resources. CUCL and Unicom Group shall determine and agree which party is to provide maintenance service to the telecommunications facilities referred to in (b). Unless otherwise agreed by CUCL and Unicom Group, such maintenance service charges would be borne by CUCL. If Unicom Group is responsible for maintaining any telecommunications facilities referred to in (b), CUCL shall pay to Unicom Group the relevant maintenance service charges which shall be determined with reference to market rate, or where there is no market rate, shall be agreed between the parties and determined on a cost-plus basis. When determining the pricing standard or reasonable profit margin, to the extent practicable, management of the Company shall take into account the rates of at least two similar and

comparable transactions entered with or carried out by Independent Third Parties or relevant industry profit margins in the corresponding period of reference. CUCL and Unicom Group agree to settle the net rental charges and service charges due to Unicom Group on a quarterly basis.

For the year ended 31 December 2022, the total charges paid by CUCL to Unicom Group amounted to approximately RMB234 million.

(2) Property Leasing CUCL and Unicom Group agree to lease to each other properties and ancillary facilities owned by CUCL or Unicom Group (including their respective branch companies and subsidiaries).

> The rental charges for the leasing of each other properties and ancillary facilities are based on market rates. Where there is no market rate or it is not possible to determine the market rate, the rate shall be negotiated and agreed between the two parties. Market rates refer to the rates at which the same or similar type of products or services are provided by Independent Third Parties in the ordinary course of business and under normal commercial terms. Negotiated rates refer to the rates based on the reasonable costs plus the amount of the relevant taxes and reasonable profit margin. When determining the pricing standard or reasonable profit margin, to the extent

practicable, management of the Company shall take into account the rates of at least two similar and comparable transactions entered with or carried out by Independent Third Parties in the corresponding period of reference. The rental charges are payable quarterly in arrears.

For the year ended 31 December 2022, the rental charges paid by CUCL to Unicom Group amounted to approximately RMB1,056 million, and the rental charges paid by Unicom Group to CUCL was negligible.

(3) Value-added Telecommunications Services

> Unicom Group (or its subsidiaries) agrees to provide the customers of CUCL with various types of value-added telecommunications services.

> CUCL shall settle the revenue generated from the value-added telecommunications services with the branches of Unicom Group (or its subsidiaries) on the condition that such settlement will be based on the average revenue for independent valueadded telecommunications content providers who provide value-added telecommunications content to CUCL in the same region. The amount shall be settled on a monthly basis.

> For the year ended 31 December 2022, the total amount allocated to Unicom Group in relation to value-added telecommunications services amounted to approximately RMB130 million.

(4) Materials Procurement Services

Unicom Group agrees to provide comprehensive procurement services for i m p or t e d a n d d o m e s t i c telecommunications materials and other domestic non-telecommunications materials to CUCL. Unicom Group also agrees to provide services on management of tenders, verification of technical specifications, installation, consulting and agency services. In addition, Unicom Group will sell cable, modem and other materials operated by itself to CUCL and will also provide storage and logistics services in relation to the above materials procurement.

Charges for the provision of materials procurement services are calculated at the rate of:

- up to 3% of the contract value of those procurement contracts in the case of domestic materials procurement; and
- (b) up to 1% of the contract value of those procurement contracts in the case of imported materials procurement.

The charges for the provision of materials operated by Unicom Group, and the pricing and/or charging standard of various materials procurement services, and storage and logistics services commission relevant to the direct material procurement are based on the market rates. Where there is no market rate or it is not possible to determine the market rate, the rate will be negotiated and agreed between the two parties. Market rates refer to the rates at which the same or similar type of assets or services is provided by Independent Third Parties in the ordinary course of business and under normal commercial terms. Negotiated rates refer to the rates based on the reasonable costs incurred in providing the services plus the amount of the relevant taxes and reasonable profit margin. When determining the pricing standard or reasonable profit margin, to the extent practicable, management of the Company shall take into account the rates of at least two similar and comparable transactions entered into with Independent Third Parties in the corresponding period or the relevant industry profit margin for reference. The service charges due to Unicom Group will be settled on a monthly basis.

For the year ended 31 December 2022, the total charges paid by CUCL to Unicom Group amounted to approximately RMB137 million.

(5) Engineering Design and Construction Services

Unicom Group agrees to provide engineering design, construction and supervision services and IT services to CUCL. Engineering design services include planning and design, engineering inspection, telecommunications electronic engineering, telecommunications equipment engineering and corporate telecommunications engineering. Construction services include services relating to telecommunications equipment, telecommunications routing, power supplies, telecommunications conduit, and technical support systems. IT services include services relating to office automation, software testing, network upgrading, research and development of new business, and development of support systems.

The charges for the provision of engineering design and construction services are based on market rates. Market rates refer to the rates at which the same or similar type of products or services are provided by Independent Third Parties in the ordinary course of business and under normal commercial terms. When determining the pricing standard, to the extent practicable, management of the Company shall take into account the rates of at least two similar and comparable transactions entered with or carried out by Independent Third Parties in the corresponding period of reference. In the event the recipient will determine the specific provider of engineering design and construction services through tender, the provider will be no less qualified and equipped than the Independent Third Parties, and will participate in the tender procedure in a similar manner as the Independent Third Parties. Under such circumstances, the pricing will be determined by the final rate according to the tender procedure.

The service charges will be settled between CUCL and Unicom Group as and when the relevant services are provided.

For the year ended 31 December 2022, the total charges paid by CUCL to Unicom Group amounted to approximately RMB2,434 million.

(6) Ancillary Telecommunications Services Unicom Group agrees to provide to CUCL ancillary telecommunications services, including certain telecommunications presale, on-sale and after-sale services such as assembling and repairing of certain client telecommunications equipment, sales agency services, printing and invoice delivery services, maintenance of telephone booths, customers' acquisitions and servicing and other customers' services.

> The charges payable for the provision of ancillary telecommunications services are determined by the market rates between the two parties. Where there is no market rate or it is not possible to determine the market rates, the rate will be negotiated and agreed between the two parties. Market rates refer to the rates at which the same or similar type of assets or services are provided by Independent Third Parties under normal commercial terms. Negotiated rates refer to the rates based on the reasonable costs plus the amount of the relevant taxes and reasonable profit margin. When determining the pricing standard or reasonable profit margin, to the extent practicable, management of the Company shall take into account the rates of at least two similar and comparable transactions entered into with Independent Third Parties in the corresponding period or the relevant industry profit margin for reference. The service charges will be settled between CUCL and Unicom Group as and when the relevant services are provided.

> For the year ended 31 December 2022, the total services charges paid by CUCL to Unicom Group amounted to approximately RMB3,026 million.

Comprehensive Support Services (7) Unicom Group and CUCL agree to provide comprehensive support services to each other, including dining services, facilities leasing services (excluding those facilities which are provided under the Telecommunications Resources Leasing above), vehicle services, health and medical services, labour services, security services, hotel and conference services, gardening services, decoration and renovation services, sales services, construction agency, equipment maintenance services, market development, technical support services, research and development services, sanitary services, parking services, staff trainings, storage services, advertising services, marketing, property management services, information and communications technology services (including construction and installation services, system integration services, software development, product sales and agent services, operation and maintenance services, and consultation services).

> The service charges are determined by the market rates between the two parties. Where there is no market rate or it is not possible to determine the market rate, the rate will be negotiated and agreed between the two parties. Market rates refer to the rates at which the same or similar type of assets or services are provided by Independent Third Parties under normal commercial terms. Negotiated rates refer to the rates based on the reasonable costs plus the amount of the relevant taxes and reasonable profit margin. When determining the pricing standard or reasonable profit margin, to the extent practicable, management of the Company shall take into account the rates of at least

two similar and comparable transactions entered into with Independent Third Parties in the corresponding period or the relevant industry profit margin for reference. The service charges will be settled between CUCL and Unicom Group as and when the relevant services are provided.

For the year ended 31 December 2022, the total services charges paid by CUCL to Unicom Group amounted to approximately RMB1,638 million, and the total services charges paid by Unicom Group to CUCL amounted to approximately RMB121 million.

(8) Shared Services

Unicom Group and CUCL agree to provide shared services to each other, including, but not limited to, the following: (a) CUCL will provide headquarter human resources services to Unicom Group; (b) Unicom Group and CUCL will provide business support centre services to each other; (c) CUCL will provide hosting services related to the services referred to in (a) and (b) above to Unicom Group; and (d) Unicom Group will provide premises to CUCL and other shared services requested by its headquarters. In relation to the services referred to in (b) above, CUCL will provide support services, such as billing and settlement services provided by the business support centre and operational statistics reports. Unicom Group will provide support services, including telephone card production, development and related services, maintenance and technical support and management services in relation to the telecommunications card operational system.

Unicom Group and CUCL share the costs related to the shared services proportionately in accordance with their respective total assets value, except that the total assets value of the overseas subsidiaries and the listed company of Unicom Group will be excluded from the total asset value of Unicom Group. The shared costs proportion will be agreed between Unicom Group and CUCL in accordance with the total assets value set out in the financial statements provided to each other, as adjusted in accordance with their respective total assets value on an annual basis.

For the year ended 31 December 2022, the total services charges paid by CUCL to Unicom Group amounted to approximately RMB79 million, and the services charges paid by Unicom Group to CUCL was negligible.

(9) Financial Services

CUCL or its subsidiaries agrees to provide financial services to Unicom Group, including deposit services, lending and other credit services, and other financial services. Other financial services include settlement services, acceptance of bills, entrusted loans, credit verification, financial and financing consultation, consultation, agency business, approved insurance agent services, and other businesses approved by China Banking Regulatory Commission. The key pricing policies are follows:

(a) Deposit Services

- The interest rate for Unicom Group's deposit with CUCL or its subsidiaries will be no more than the maximum interest rate promulgated by the People's Bank of China for the same type of deposit, the interest rate for the same type of deposit offered to other clients and the applicable interest rate offered by the general commercial banks in PRC for the same type of deposit.
- (b) Lending and other credit services The lending interest rate will follow the interest rate standard promulgated by the People's Bank of China, and will be no less than the minimum interest rate offered by CUCL and its subsidiaries to other clients for the same type of loan, and the applicable interest rate offered to Unicom Group by the general commercial banks in PRC for the same type of loan. For the year ended 31 December 2022, the maximum daily lending and other credit services balance (including accrued interests) amounted to approximately RMB10,806 million.

(c) Other financial services

The fees to be charged by CUCL or its subsidiaries for the provision of the financial services to Unicom Group will comply with the relevant prescribed rates for such services as determined by the People's Bank of China or the China Banking Regulatory Commission. Where no relevant prescribed rate is applicable, the fee will be determined with reference to market rates of similar financial services charges and agreed between the parties.

The service charges will be settled between CUCL or its subsidiaries and Unicom Group as and when the relevant services are provided.

For the financial year ended 31 December 2022, the above continuing connected transactions have not exceeded their respective caps.

The Company has formulated and strictly implemented various systems including the Administrative Measures of Connected Transactions of China Unicom to ensure that connected transactions are properly entered into in accordance with pricing mechanisms and the terms of the transactions are fair and reasonable and are in the interests of the Company and the Shareholders as a whole.

The staff from the relevant business departments and the connected persons of the Company will negotiate the pricing terms of the continuing connected transactions. These pricing terms will be determined in accordance with the pricing policy principles set out in the 2020–2022 comprehensive services agreement, which should be fair and reasonable and subject to the review of the finance department. The legal department is responsible for the review of the agreement for connected transactions. The finance department takes the lead in the daily management and supervision of connected transactions, including liaising with the relevant business departments for account reconciliation with connected parties, monitoring the implementation of connected transactions together with business departments on a routine basis and performing supervisory examination. The finance department regularly reports the status of the implementation of connected transactions to the Audit Committee. The audit department includes review on connected transactions into the scope of annual internal control assessment and reports the results to the management.

Furthermore, the aforesaid continuing connected transactions have been reviewed by independent non-executive directors of the Company. The independent non-executive directors confirmed that the aforesaid continuing connected transactions were entered into (a) in the ordinary and usual course of business of the Group; (b) either on normal commercial terms or better or, if there are not sufficient comparable transactions to judge whether they are on normal commercial terms, on terms no less favourable to the Group than terms available to or from independent third parties; and (c) in accordance with the relevant agreements governing them on terms that are fair and reasonable and in the interests of the shareholders of the Company as a whole.

The Company's independent auditor was engaged to report on the Group's continuing connected transactions in accordance with Hong Kong Standard on Assurance Engagements 3000 "Assurance Engagements Other Than Audits or Reviews of Historical Financial Information" and with reference to Practice Note 740 "Auditor's Letter on Continuing Connected Transactions under the Hong Kong Listing Rules" issued by the Hong Kong Institute of Certified Public Accountants. The independent auditor has issued an unqualified letter containing his findings and conclusions in respect of the continuing connected transactions disclosed by the Group in pages 78 to 84 of this annual report in accordance with paragraph14A.56 of the Listing Rules. The independent auditors' letter has confirmed that nothing has come to their attention that cause them to believe that the continuing connected transactions:

- (A) have not been approved by the Board;
- (B) were not, in all material respects, in accordance with the pricing policies of the Group as stated in this annual report;
- (C) were not entered into, in all material respects, in accordance with the relevant agreements governing the continuing connected transactions; and
- (D) have exceeded their respective annual caps for the financial year ended 31 December 2022 set out in the previous announcements of the Company.

A copy of the independent auditor's letter has been provided by the Company to the Hong Kong Stock Exchange.

The Company confirms that it has complied with the requirements of Chapter 14A of the Listing Rules in relation to all connected transactions and continuing connected transactions to which any Group member was a party during 2022. Please refer to Note 45 to the consolidated financial statements for a summary of the related party transactions entered into by the members of the Group for the year ended 31 December 2022. Only the connected transactions set out in note 45.1 of the consolidated financial statements constitute continuing connected transactions under Chapter 14A of the Listing Rules, the details of which (except for fully exempt continuing connected transactions) have been disclosed in the paragraph "Continuing Connected Transactions" in the Report of the Directors above. Other related party transactions do not constitute connected transactions or continuing connected transactions under Chapter 14A of the Listing Rules.

On 28 October 2022, CUCL and Unicom Group entered into a 2023–2025 comprehensive services agreement (the "2023-2025 Comprehensive Services Agreement") and Finance Company and Unicom Group entered into a 2023-2025 financial services agreement (the "2023-2025 Financial Services Agreement"). Pursuant to the 2023-2025 Comprehensive Services Agreement, CUCL and Unicom Group agreed to provide services to each other or by one to the other, including (i) use of telecommunications resources; (ii) property leasing; (iii) value-added telecommunications services; (iv) materials procurement services; (v) engineering design and construction and IT services; (vi) ancillary telecommunications services; (vii) comprehensive support services and (viii) shared services. Pursuant to the 2023-2025 Financial Services Agreement, Finance Company agreed to provide financial services to Unicom Group. The above continuing connected transactions will be for a term of three years from 1 January 2023 to 31 December 2025.

MAJOR TRANSACTION — COMMERCIAL PRICING AGREEMENT AND SERVICE AGREEMENT WITH CHINA TOWER CORPORATION LIMITED

Reference is made to the announcements dated 8 July 2016 and 1 February 2018 issued by the Company in connection with the commercial pricing of the lease of telecommunications towers and related assets from China Tower Corporation Limited (the "Tower Company") through CUCL. The agreements expired on 31 December 2022. On 13 December 2022, the Board announced that it approved CUCL and the Tower Company to sign a commercial pricing agreement (the "Commercial Pricing Agreement") and a service agreement (the "Service Agreement"). On 18 January 2023, the Commercial Pricing Agreement and the Service Agreement have been signed, under which CUCL leases assets and receives services provided by the Tower Company, including tower products, indoor distribution system products, transmission products and service products. The term of each of the Commercial Pricing Agreement and the Service Agreement shall be five years, effective from 1 January 2023 to 31 December 2027. Details of the Commercial Pricing Agreement and the Service Agreement are set out in the circular dated 5 January 2023.

The Company is of the view that entering into the Commercial Pricing Agreement and the Service Agreement with the Tower Company will enable the Company to promote a quick, precise and effective 5G/4G network roll-out, while at the same time reduce capital expenditure and operating expenses. By co-using the telecommunications tower assets, the Company expects it will benefit from the advantages arising from the effective operation and sharing of resources in the long term, helping the Company build new digital information infrastructure capabilities and technological competitive advantages and further solidify the digital foundation for the Company's high-quality development.

CORPORATE GOVERNANCE REPORT

Report on the Company's corporate governance is set out in "Corporate Governance Report" on pages 44 to 69.

MATERIAL LEGAL PROCEEDINGS

As a company incorporated in Hong Kong and listed in Hong Kong, the Company adopts the Companies Ordinance of Hong Kong, the Securities and Futures Ordinance of Hong Kong, Rules Governing the Listing of Securities on The Stock Exchange of Hong Kong Limited, the Company's Articles of Association and other related laws and regulations as the basic guidelines for the Company's corporate governance.

The principal activities of Company's subsidiaries are the provision of comprehensive telecommunications services. The Company is required to comply with the Cybersecurity Law of the People's Republic of China, Telecommunications Regulations of the People's Republic of China, Administrative Regulations on Telecommunications Companies with Foreign Investments and other related laws and regulations. At the same time, oversea subsidiaries of the Company are also required to comply with the related laws and regulations where their business operations are located.

For the year ended 31 December 2022, the Company had not been involved in any material litigation, arbitration or administrative proceedings. So far as the Company is aware of, no such litigation, arbitration or administrative proceedings were pending or threatened as at 31 December 2022.

PUBLIC FLOAT

Based on publicly available information and so far as Directors are aware, the Company has maintained the specified amount of public float as required by the Hong Kong Stock Exchange during the year ended 31 December 2022 and as at the date of this annual report.

DONATIONS

For the year ended 31 December 2022, the Group made charitable and other donations in an aggregate amount of approximately RMB1.045 million.

CLOSURE OF REGISTER OF MEMBERS

For the purpose of ascertaining the shareholders' rights to attend and vote at the Annual General Meeting (and any adjournment thereof) on 18 May 2023, and entitlement to the 2022 Final Dividend, the register of members of the Company will be closed for registration of transfer of shares. Details of such closures are set out below:

 For ascertaining the shareholders' rights to attend and vote at the Annual General Meeting (and any adjournment thereof):

Latest time to lodge transfer documents for registration	4:30 p.m. of 10 May 2023
Closure of register of members	From 11 May 2023 to 18 May 2023
Record date	11 May 2023

(2) For ascertaining the shareholders' entitlement to the 2022 Final Dividend:

Latest time to lodge transfer documents for registration	4:30 p.m. of 24 May 2023
Closure of register of members	25 May 2023
Final Dividend Record date	25 May 2023

During the above closure periods, no transfer of shares will be registered. To be eligible to attend and vote at the Annual General Meeting, and to qualify for the 2022 Final Dividend, all transfers, accompanied by the relevant certificates, must be lodged with the Company's Share Registrar, Hong Kong Registrars Limited, at Shops 1712–1716, 17th Floor, Hopewell Centre, 183 Queen's Road East, Wan Chai, Hong Kong, by no later than the aforementioned latest times.

WITHHOLDING AND PAYMENT OF ENTERPRISE INCOME TAX FOR NON-RESIDENT ENTERPRISES IN RESPECT OF 2022 FINAL DIVIDEND

Pursuant to (i) the "Notice Regarding Matters on Determination of Tax Residence Status of Chinesecontrolled Offshore Incorporated Enterprises under Rules of Effective Management" (the "Notice") issued by the State Taxation Administration of the People's Republic of China (the "STA"); (ii) the "Enterprise Income Tax Law of the People's Republic of China" (the "Enterprise Income Tax Law") and the "Detailed Rules for the Implementation of the Enterprise Income Tax Law of the People's Republic of China" (the "Implementation Rules"); and (iii) information obtained from the STA, the Company is required to withhold and pay enterprise income tax when it pays the 2022 Final Dividend to its nonresident enterprise shareholders. The enterprise Income Tax"), and the withholding and payment obligation lies with the Company.

As a result of the foregoing, in respect of any shareholders whose names appear on the Company's register of members on the Final Dividend Record Date and who are not individuals (including HKSCC Nominees Limited, other custodians, corporate nominees and trustees such as securities companies and banks, and other entities or organisations), the Company will distribute the 2022 Final Dividend payable to them after deducting the amount of Enterprise Income Tax payable on such dividend. Investors who invest in the shares in the Company listed on the Main Board of The Stock Exchange of Hong Kong Limited through the Shanghai Stock Exchange or Shenzhen Stock Exchange (the Shanghai-Hong Kong Stock Connect or Shenzhen-Hong Kong Stock Connect investors) are investors who hold shares through HKSCC Nominees Limited, and in accordance with the above requirements, the Company will pay to HKSCC Nominees Limited the amount of the 2022 Final Dividend after deducting the amount of Enterprise Income Tax payable on such dividend.

In respect of any shareholders whose names appear on the Company's register of members on the Final Dividend Record Date and who are individual shareholders, there will be no deduction of Enterprise Income Tax from the dividend that such shareholder is entitled to.

Shareholders who are not individual shareholders listed on the Company's register of members and who (i) are resident enterprises of the People's Republic of China (the "PRC") (as defined in the Enterprise Income Tax Law), or (ii) are enterprises deemed to be resident enterprises of the PRC in accordance with the Notice, and who, in each case, do not desire to have the Company withhold Enterprise Income Tax from their 2022 Final Dividend, should lodge with the Company's Share Registrar, Hong Kong Registrars Limited, at Shops 1712–1716, 17th Floor, Hopewell Centre, 183 Queen's Road East, Wan Chai, Hong Kong, at or before 4:30 p.m. of 24 May 2023, and present the documents from such shareholder's governing tax authority within the territory of the PRC confirming that the Company is not required to withhold and pay Enterprise Income Tax in respect of the dividend that such shareholder is entitled to.

If anyone would like to change the identity of the holders in the register of members, please enquire about the relevant procedures with the nominees or trustees. The Company will withhold for payment of the Enterprise Income Tax for its nonresident enterprise shareholders strictly in accordance with the relevant laws and requirements of the relevant government agencies and adhere strictly to the information set out in the Company's register of members on the Final Dividend Record Date. The Company assumes no liability whatsoever in respect of and will not entertain any claims, arising from any delay in, or inaccurate determination of, the status of the shareholders, or any disputes over the mechanism of withholding and payment of Enterprise Income Tax.

MANAGEMENT CONTRACTS

Other than employment contracts, no contract concerning the management and administration of the whole or any substantial part of the Company's business was entered into or existed during 2022.

INDEPENDENT AUDITOR

At the close of the 2021 annual general meeting of the Company held on 13 May 2021, KPMG and KPMG Huazhen LLP retired as independent auditors of the Company upon expiration of their term of office. The Hong Kong financial reporting for the year ended 31 December 2021 and 31 December 2022 have been audited by Deloitte Touche Tohmatsu, which retire and, being eligible, offer itself for re-appointment at the 2023 annual general meeting. A resolution to re-appoint Deloitte Touche Tohmatsu and to authorise the Directors to fix its respective remuneration will be proposed at the 2023 annual general meeting.

By Order of the Board Liu Liehong Chairman and Chief Executive Officer

Hong Kong, 8 March 2023

HUMAN RESOURCES DEVELOPMENT



China Unicom focuses on its core value of "employee-friendly" and emphasises that employees are the fundamental cornerstone of corporate development. We always pay attention to the common growth of employees and the Company, and strive to maintain the comprehensive development and vitality of employees. In 2022, we managed human resources based on the strategic positioning of talent-led development, with the implementation of the "1 + 9 + 3" strategic planning system as a priority. The guidance opinion on strengthen the enterprise through talents was effectively implemented in the first year and provided a strong guarantee for the Company's high-quality development.

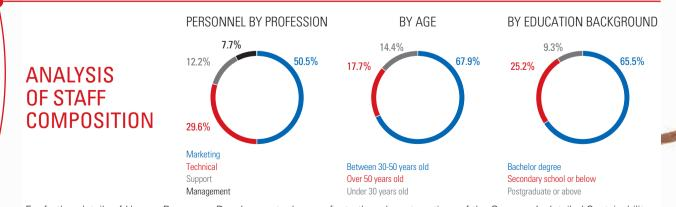
China Unicom insisted on improving efficiency and controlling the total number of employees. The Company implemented target management of employment efficiency, differentiated and controlled the total number of employees of organisations at all levels. In 2022, the labour productivity of the Company continued to improve and the total number of employees was basically stable while increasing investment in strategic resources. The Company also intensified its efforts in attracting talents for undergoing transformation and staffed new recruits precisely. In 2022, the number of new employees from campus recruitment increased by 25% year-onyear, which were mainly assigned to take on transformational positions in the innovation field. The Company implemented the "New Seedling Scheme" in a unified manner to build a training system by covering five stages from contract signing to the first anniversary of induction, with an aim to accelerating the growth of graduates.

China Unicom increased investment in strategic resources guided by its strategies. The Company implemented structural labour cost policies, and formed a new pattern of precise allocation of labour cost and resources as well as integrated development through a combination of policies consisting of "structural adjustment of existing employees + centralised coordination of new recruits + stimulating the vitality of frontline units + strategic resource guarantee + targeted support". The Company adopted performancebased compensation as the principal mechanism with a diversified remuneration structure, optimised its value creation based internal remuneration distribution mechanism, improved the rights protection mechanism for employees in difficulties, so as to coordinate and optimise the distribution and widen the gap in remuneration. The Company provided diversified incentives and flexibly offered mid and long-term incentives, which in turn enabled it to complete granting the second batch of the restricted shares of China United Network Communications Limited ("A Share Company") of 0.8 billion shares to 7,700 persons, thereby building a community of shared interests and risks

China Unicom conducted comprehensive analysis on the leadership team structure and the overall planning according to the needs of the Company's new strategy implementation by focusing on the top-level design. The Company continuously optimised the quality and ability of management personnel, promoted the development of the structure for the management personnel. strengthened the supervision of management personnel and further motivated managers at all levels to take new responsibilities and act in the new era. The Company regularly carried out talent exchanges and trainings for outstanding young managers in the northern and southern as well as eastern and western regions, despatched outstanding managers to provincial branches under difficulties to offer "group-based" support, with targeted support to provincial branches in Tibet and Xinjiang. In addition to the establishment of the industry corps and the selection of excellent persons to take charge of strategic business units, the Company also implemented the "Emerging Industry Cadre Project" to foster young and energetic talents for emerging industries, promoted the gradual optimisation of the professional structure and the continuous improvement of the overall function of the leadership at all levels. The Company continuously improved the appraisal and evaluation system, refined the mechanism for promotion and demotion of management personnel, comprehensively promoted the contractual management of managers' tenure system, coupled with intensifying its efforts in performance appraisals to continuously stimulate their vitality.

The Company actively implemented "the workforce development strategy" and sought to build a powerful enterprise with talents, optimised the structure of the talent team for scientific and technological innovation, improved the quality of the talent team, sped up the establishment of talent and innovation advantages to create a "strong magnetic field" for attracting talents. By implementing key talent projects such as 'gathering technological talents, emerging industry managers, introduction of young talents, and development of proprietary capabilities", the Company kept stepping up its efforts in the cultivation and introduction of outstanding talents. With the proportion of scientific and technological innovation talents exceeding 30%, the Company has built a four-level professional talent echelon that consists of 20,000 leaders, experts, backbones and cutting-edge talents. In response to the national policy for stabilising employment, the Company recruited more than 13,000 employees through campus recruitment and social recruitment, reaching a new high in recent years, and providing more strivers with a great place to start their careers. The Company was the only player in the industry being recognised as the "World's Best Employer 2022" by Forbes.

Focusing on the implementation of the Group's "1 + 9 + 3" strategic planning and prioritising the cultivation of various talent teams to strengthen strategic capabilities and improve innovation capabilities, the Group formulated the annual key training plans for management personnel and professionals. According to professional characteristics, the Group established competency standards, improved curriculum systems, empowered through training and provided capacity certification, all with a view to enabling independent cultivation of key capabilities systematically, and continuous to carry out digital empowerment for key groups to improve professional capabilities and quality.



For further details of Human Resources Development, please refer to the relevant sections of the Company's detailed Sustainability Report 2022. Please visit the Company's website at www.chinaunicom.com.hk.

INDEPENDENT AUDITOR'S REPORT





TO THE MEMBERS OF CHINA UNICOM (HONG KONG) LIMITED (incorporated in Hong Kong with limited liability)

OPINION

We have audited the consolidated financial statements of China Unicom (Hong Kong) Limited (the "Company") and its subsidiaries (collectively referred to as the "Group") set out on pages 97 to 205, which comprise the consolidated statement of financial position as at 31 December 2022, the consolidated statement of income, the consolidated statement of comprehensive income, the consolidated statement of changes in equity and the consolidated statement of cash flows for the year then ended, and notes to the consolidated financial statements, including a summary of significant accounting policies.

In our opinion, the consolidated financial statements give a true and fair view of the consolidated financial position of the Group as at 31 December 2022, and of its consolidated financial performance and its consolidated cash flows for the year then ended in accordance with Hong Kong Financial Reporting Standards ("HKFRSs") issued by the Hong Kong Institute of Certified Public Accountants (the "HKICPA") and have been properly prepared in compliance with the Hong Kong Companies Ordinance.

BASIS FOR OPINION

We conducted our audit in accordance with Hong Kong Standards on Auditing ("HKSAs") issued by the HKICPA. Our responsibilities under those standards are further described in the Auditor's Responsibilities for the Audit of the Consolidated Financial Statements section of our report. We are independent of the Group in accordance with the HKICPA's Code of Ethics for Professional Accountants (the "Code"), and we have fulfilled our other ethical responsibilities in accordance with the Code. We believe that the audit evidence we have obtained is sufficient and appropriate to provide a basis for our opinion.

KEY AUDIT MATTERS

Key audit matters are those matters that, in our professional judgment, were of most significance in our audit of the consolidated financial statements of the current period. These matters were addressed in the context of our audit of the consolidated financial statements as a whole, and in forming our opinion thereon, and we do not provide a separate opinion on these matters.

Key audit matter

How our audit addressed the key audit matter

Revenue recognition

We identified revenue recognition as a key audit matter because there is an inherent industry risk around the accuracy of revenue recorded by the IT billing systems given the complexity of the systems and the significance of volumes of data processed by the systems.

Revenue from the provision of telecommunications services are, in general, recognised as performance obligations are satisfied. Fees for telecommunications packages are recognised for each service type in the packages. The data records are captured and the revenue transactions are recorded by the IT billing systems.

Details of the accounting policies for revenue recognition and an analysis of revenue are disclosed in Notes 2.25 and 6, respectively, to the consolidated financial statements. Our procedures in relation to revenue recognition comprising both control testing and substantive procedures on a sample basis, included involving our internal IT specialists to assist with:

- Testing the IT environment in which the billing systems reside, including interface controls between different IT applications.
- Testing the key controls over the calculation of the amounts billed to customers and the capturing and recording of the revenue transactions.
- Testing the key controls over the authorisation of the rate changes and the input of such rates to the billing systems.
- Testing the end-to-end reconciliations from data records to the billing systems and to the general ledger.
- Testing the accuracy of customer bill calculations and the respective revenue transactions recorded.
- Testing revenue transactions by comparing the amounts recognised in general ledger to supporting documents, including customer bills, contracts and billing reports.

INDEPENDENT AUDITOR'S REPORT

Key audit matter

How our audit addressed the key audit matter

Impairment of goodwill and long-lived assets

We identified the impairment of goodwill and long-lived assets as a key audit matter because the impairment assessment of the cash-generating unit to which those assets belong requires the management to exercise significant judgments relating to the estimation of level of revenue, amount of operating costs and applicable discount rate.

Details of the accounting policies for impairment of goodwill and long-lived assets and the related accounting estimates are disclosed in Notes 2.8, 2.13 and 4.2, respectively, to the consolidated financial statements. Details of goodwill impairment assessment are disclosed in Note 17 to the consolidated financial statements.

Our procedures in relation to the impairment of goodwill and long-lived assets included:

- With the assistance of our internal valuation specialists, assessing the discount rate and assumptions used by the management in the value in use model and comparing the discount rate used by the management to externally derived data and our own assessments of key inputs used in deriving the discount rate.
- With the assistance of our internal valuation specialists, comparing the key inputs to the projected cash flows, such as the revenue growth rate and amount of operating costs, with corresponding historical data to evaluate the reasonableness of the management's projections.
- Assessing and challenging the significant judgments and estimates used in the management's impairment assessment and evaluating the sensitivity analysis performed by the management.

OTHER INFORMATION

The directors of the Company are responsible for the other information. The other information comprises the information included in the annual report, but does not include the consolidated financial statements and our auditor's report thereon.

Our opinion on the consolidated financial statements does not cover the other information and we do not express any form of assurance conclusion thereon.

In connection with our audit of the consolidated financial statements, our responsibility is to read the other information and, in doing so, consider whether the other information is materially inconsistent with the consolidated financial statements or our knowledge obtained in the audit or otherwise appears to be materially misstated. If, based on the work we have performed, we conclude that there is a material misstatement of this other information, we are required to report that fact. We have nothing to report in this regard.

RESPONSIBILITIES OF DIRECTORS AND THOSE CHARGED WITH GOVERNANCE FOR THE CONSOLIDATED FINANCIAL STATEMENTS

The directors of the Company are responsible for the preparation of the consolidated financial statements that give a true and fair view in accordance with HKFRSs issued by the HKICPA and the Hong Kong Companies Ordinance, and for such internal control as the directors determine is necessary to enable the preparation of consolidated financial statements that are free from material misstatement, whether due to fraud or error.

In preparing the consolidated financial statements, the directors are responsible for assessing the Group's ability to continue as a going concern, disclosing, as applicable, matters related to going concern and using the going concern basis of accounting unless the directors either intend to liquidate the Group or to cease operations, or have no realistic alternative but to do so.

Those charged with governance are responsible for overseeing the Group's financial reporting process.

AUDITOR'S RESPONSIBILITIES FOR THE AUDIT OF THE CONSOLIDATED FINANCIAL STATEMENTS

Our objectives are to obtain reasonable assurance about whether the consolidated financial statements as a whole are free from material misstatement, whether due to fraud or error, and to issue an auditor's report that includes our opinion solely to you, as a body, in accordance with section 405 of the Hong Kong Companies Ordinance, and for no other purpose. We do not assume responsibility towards or accept liability to any other person for the contents of this report. Reasonable assurance is a high level of assurance, but is not a guarantee that an audit conducted in accordance with HKSAs will always detect a material misstatement when it exists. Misstatements can arise from fraud or error and are considered material if, individually or in the aggregate, they could reasonably be expected to influence the economic decisions of users taken on the basis of these consolidated financial statements.

As part of an audit in accordance with HKSAs, we exercise professional judgment and maintain professional skepticism throughout the audit. We also:

- Identify and assess the risks of material misstatement of the consolidated financial statements, whether due to fraud or error, design and perform audit procedures responsive to those risks, and obtain audit evidence that is sufficient and appropriate to provide a basis for our opinion. The risk of not detecting a material misstatement resulting from fraud is higher than for one resulting from error, as fraud may involve collusion, forgery, intentional omissions, misrepresentations, or the override of internal control.
- Obtain an understanding of internal control relevant to the audit in order to design audit procedures that are appropriate in the circumstances, but not for the purpose of expressing an opinion on the effectiveness of the Group's internal control.
- Evaluate the appropriateness of accounting policies used and the reasonableness of accounting estimates and related disclosures made by the directors.

INDEPENDENT AUDITOR'S REPORT

- Conclude on the appropriateness of the directors' use of the going concern basis of accounting and, based on the audit evidence obtained, whether a material uncertainty exists related to events or conditions that may cast significant doubt on the Group's ability to continue as a going concern. If we conclude that a material uncertainty exists, we are required to draw attention in our auditor's report to the related disclosures in the consolidated financial statements or, if such disclosures are inadequate, to modify our opinion. Our conclusions are based on the audit evidence obtained up to the date of our auditor's report. However, future events or conditions may cause the Group to cease to continue as a going concern.
- Evaluate the overall presentation, structure and content of the consolidated financial statements, including the disclosures, and whether the consolidated financial statements represent the underlying transactions and events in a manner that achieves fair presentation.
- Obtain sufficient appropriate audit evidence regarding the financial information of the entities or business activities within the Group to express an opinion on the consolidated financial statements. We are responsible for the direction, supervision and performance of the group audit. We remain solely responsible for our audit opinion.

We communicate with those charged with governance regarding, among other matters, the planned scope and timing of the audit and significant audit findings, including any significant deficiencies in internal control that we identify during our audit.

We also provide those charged with governance with a statement that we have complied with relevant ethical requirements regarding independence, and to communicate with them all relationships and other matters that may reasonably be thought to bear on our independence, and where applicable, actions taken to eliminate threats or safeguards applied.

From the matters communicated with those charged with governance, we determine those matters that were of most significance in the audit of the consolidated financial statements of the current period and are therefore the key audit matters. We describe these matters in our auditor's report unless law or regulation precludes public disclosure about the matter or when, in extremely rare circumstances, we determine that a matter should not be communicated in our report because the adverse consequences of doing so would reasonably be expected to outweigh the public interest benefits of such communication.

The engagement partner on the audit resulting in the independent auditor's report is Ip Kan Wah.

Deloitte Touche Tohmatsu Certified Public Accountants Hong Kong 8 March 2023

CONSOLIDATED STATEMENT OF INCOME

For the year ended 31 December 2022

(All amounts in Renminbi ("RMB") millions, except per share data)

	Year ended 31 Dec			
	Note	2022	2021	
Revenue	6	354,944	327,854	
Interconnection charges		(10,947)	(11,557)	
Depreciation and amortisation		(86,829)	(85,652)	
Network, operation and support expenses	7	(56,425)	(53,087)	
Employee benefit expenses	8	(60,726)	(58,944)	
Costs of telecommunications products sold	9	(34,720)	(30,683)	
Other operating expenses	10	(92,957)	(77,263)	
Finance costs	11	(1,095)	(1,385)	
Interest income		1,747	1,215	
Share of net profit of associates		2,153	1,862	
Share of net profit of joint ventures		1,593	1,448	
Other income — net	12	3,850	4,119	
Profit before income tax		20,588	17,927	
Income tax expenses	13	(3,751)	(3,420)	
Profit for the year		16,837	14,507	
Profit attributable to:				
		10 745	14.000	
Equity shareholders of the Company		16,745	14,368	
Non-controlling interests		92	139	
Profit for the year		16,837	14,507	
Earnings per share for profit attributable to equity shareholders of the				
Company during the year:				
Basic earnings per share (RMB)	14	0.55	0.47	
Diluted earnings per share (RMB)	14	0.55	0.47	

The notes on pages 106 to 205 are an integral part of these consolidated financial statements.

CONSOLIDATED STATEMENT OF COMPREHENSIVE INCOME

For the year ended 31 December 2022 (All amounts in RMB millions)

	Year ended 31 Decembe	
	2022	2021
Profit for the year	16,837	14,507
Other comprehensive income		
Items that will not be reclassified to statement of income:		
Changes in fair value of financial assets measured at fair value through other comprehensive		
income ("FVOCI") (non-recycling)	(160)	135
Tax effect on changes in fair value of financial assets measured at FVOCI (non-recycling)	(2)	(3)
Changes in fair value of financial assets measured at FVOCI, net of tax (non-recycling)	(162)	132
Others	(5)	(23)
	(167)	109
Items that may be reclassified subsequently to statement of income:		
Changes in fair value of financial assets measured at FVOCI, net of tax (recycling)	(53)	(3)
Share of other comprehensive income of associates	2	_
Currency translation differences	408	(133)
	357	(136)
	400	(07)
Other comprehensive income for the year, net of tax	190	(27)
T	47.007	14.400
Total comprehensive income for the year	17,027	14,480
Total comprehensive income attributable to:		
Equity shareholders of the Company	16,940	14,341
Non-controlling interests	87	139
Total comprehensive income for the year	17,027	14,480

The notes on pages 106 to 205 are an integral part of these consolidated financial statements.

CONSOLIDATED STATEMENT OF FINANCIAL POSITION

At 31 December 2022

(All amounts in RMB millions)

		As at 31 D	December
	Note	2022	2021
ASSETS			
Non-current assets			
Property, plant and equipment	15	352,433	355,031
Right-of-use assets	16	59,227	32,866
Goodwill	17	2,771	2,771
Interest in associates	19	42,469	41,278
Interest in joint ventures	20	8,582	7,138
Deferred income tax assets	13	469	271
Contract assets	21	61	71
Contract costs	22	5,857	4,025
Financial assets measured at fair value	23	4,109	3,715
Other assets	25	20,442	17,682
		496,420	464,848
Current assets			
Inventories	26	1,882	1,846
Contract assets	21	271	406
Accounts receivable	27	26,331	17,957
Prepayments and other current assets	28	21,155	17,925
Amounts due from ultimate holding company	45	4,606	10,558
Amounts due from related parties	45	465	270
Amounts due from domestic carriers		1,944	2,007
Financial assets measured at fair value	23	19,593	29,011
Short-term bank deposits and restricted deposits	24	14,699	11,968
Cash and cash equivalents	29	55,297	34,280
		146,243	126,228
		140,240	120,220
Total assets		642,663	591,076

CONSOLIDATED STATEMENT OF FINANCIAL POSITION

At 31 December 2022 (All amounts in RMB millions)

		As at 31 D	ecember
	Note	2022	2021
EQUITY			
Equity attributable to equity shareholders of the Company			
Share capital	30	254,056	254,056
Reserves	31	(15,234)	(17,228
Retained profits			
— Proposed final dividend	32	3,335	2,937
- Others		99,462	92,572
		341,619	332,337
Non-controlling interests		1,917	1,096
Total equity		343,536	333,433
LIABILITIES			
Non-current liabilities			
Long-term bank loans	33	1,528	1,835
Lease liabilities	36	36,429	10,415
Deferred income tax liabilities	13	950	417
Deferred revenue	37	7,832	6,951
Amounts due to ultimate holding company	45	300	·
Amounts due to related parties	45	_	742
Other obligations	38	1,218	1,098
		48,257	21,458

		As at 31 D	ecember
	Note	2022	2021
Current liabilities			
Short-term bank loans	39	331	385
Commercial papers	40	5,025	6,875
Current portion of long-term bank loans	33	368	372
Current portion of promissory notes	34	-	1,004
Current portion of corporate bonds	35	-	2,039
Lease liabilities	36	12,495	12,144
Accounts payable and accrued liabilities	41	154,838	140,124
Bills payable		5,811	4,246
Taxes payable		2,197	1,435
Amounts due to ultimate holding company	45	1,759	4,028
Amounts due to related parties	45	18,326	12,926
Amounts due to domestic carriers		2,125	2,262
Current portion of other obligations	38	2,493	2,519
Contract liabilities	21	44,714	45,704
Advances from customers		388	122
		250,870	236,185
Total liabilities		299,127	257,643
Total equity and liabilities		642,663	591,076
Net current liabilities		(104,627)	(109,957
Total assets less current liabilities		391,793	354,891

The notes on pages 106 to 205 are an integral part of these consolidated financial statements.

Approved and authorised for issue by the Board of Directors on 8 March 2023 and signed on behalf of the Board by:

CONSOLIDATED STATEMENT OF CHANGES IN EQUITY

For the year ended 31 December 2022

(All amounts in RMB millions)

			Attr	ibutable to equi	ity shareholder	s of the Compa	any			
	_		General	Investment					Non-	
		Share	risk	revaluation	Statutory	Other	Retained		controlling	Total
	Notes	capital	reserve	reserve	reserves	reserves	profits	Total	interests	equity
Balance at 1 January 2021		254,056	850	(9,434)	31,431	(41,668)	91,352	326,587	933	327,520
Total comprehensive income for the year		_	_	132	_	(159)	14,368	14,341	139	14,480
Contribution from non-controlling										
interests		_	_	_	—	_	—	_	10	10
Addition of subsidiaries		_	-	-	-	_	-	-	14	14
Share of associate's other reserves		-	_	-	-	(56)	—	(56)	_	(56)
Appropriation to statutory reserves		_	_	-	1,384	-	(1,384)	-	_	_
Appropriation to other reserves		_	137	_	-	_	(137)	_	_	_
Dividends relating to 2020 final	32	_	_	_	_	_	(5,018)	(5,018)	_	(5,018)
Dividends relating to 2021 interim	32	_	_	_	_	_	(3,672)	(3,672)	_	(3,672)
Capital contribution relating to										
share-based payment borne by A										
Share Company (as defined in Note 1)	44	_	_	_	_	136	_	136	_	136
Others		_	_	_	_	19	_	19	_	19
Balance at 31 December 2021		254,056	987	(9,302)	32,815	(41,728)	95,509	332,337	1,096	333,433
Total comprehensive income for the year				(162)		357	16,745	16,940	87	17,027
Contribution from non-controlling										
interests						235		235	739	974
Share of associate's other reserves						38		38		38
Appropriation to statutory reserves					1,471		(1,471)			_
Dividends relating to 2021 final	32						(2,937)	(2,937)		(2,937)
Dividends relating to 2022 interim	32						(5,049)	(5,049)		(5,049)
Capital contribution relating to	02						(0)010)			(0)0107
share-based payment borne by										
A Share Company	44					55		55		55
A Share Company	44									55

Balance at 31 December 2022 254,056 987 (9,464) 34,286 (41,043) 102,797 341,619 1,917

The notes on pages 106 to 205 are an integral part of these consolidated financial statements.

Others

CONSOLIDATED STATEMENT OF CASH FLOWS

For the year ended 31 December 2022 (All amounts in RMB millions)

	Year ended a	31 December
Note	2022	2021
Cook flows from an exciting activities		
Cash flows from operating activities	102.205	114 414
Cash generated from operations	103,365	114,414
Interest received	1,747	1,215
Interest paid	(1,150)	(1,324
Income tax paid	(3,425)	(3,669
Net cash inflow from operating activities	100,537	110,636
Cash flows from investing activities		
Purchase of property, plant and equipment, right-of-use assets and		
other assets (a)	(72,470)	(72,047
Proceeds from disposal of property, plant and equipment and other assets	1,710	2,267
Acquisition of financial assets measured at fair value through profit or loss	1,710	2,207
("FVPL")	(1,741)	(2,294
Proceeds from disposal of financial assets measured at FVPL	1,876	(2,294
Acquisition of debt securities measured at FVOCI (recycling)		(28,930
Acquisition of depit securities measured at FVOCI (recycling) Acquisition of equity securities measured at FVOCI (non-recycling)	(17,630)	(20,930
Proceeds from disposal of debt securities measured at FVOCI (hon-recycling)	26,864	26,494
Proceeds from disposal of equity securities measured at FVOCI (recycling)	20,004	20,494
(non-recycling)	1	_
Net cash inflows from addition of subsidiaries		1.462
Acquisition of other financial assets measured at amortised cost	(21.220)	(61,463
Proceeds from disposal of other financial assets measured at amortised cost	(21,328) 22,028	60,762
Dividends received from financial assets measured at FVOCI (non-recycling)	149	179
Acquisition of interest in associates	(1)	(2,328
Acquisition of interest in joint ventures	(1)	(2,320
Proceeds from disposal of associates and joint ventures		(45
Dividends received from associates	998	813
Dividends received from joint venture	150	010
Increase in short-term bank deposits and restricted deposits		(400
	(2,518)	(400
Lending by Unicom Group Finance Company Limited ("Finance Company")	(11.000)	(11 400
to a related party Repayment of lease from a related party to Eigenee Company	(11,800)	(11,400
Repayment of loans from a related party to Finance Company	17,600	11,500
Net cash outflow from investing activities	(56,112)	(74,784

CONSOLIDATED STATEMENT OF CASH FLOWS

For the year ended 31 December 2022 (All amounts in RMB millions)

		Year ended 3	31 December
	Note	2022	2021
Cash flows from financing activities			
Contributions from non-controlling interests		867	10
Proceeds from short-term bank loans and other obligations		330	685
Proceeds from commercial papers		5,000	6,800
Loans from related parties		471	207
Repayment of short-term bank loans		(385)	(740)
Repayment of long-term bank loans		(420)	(763)
Repayment of commercial papers		(6,800)	(7,000)
Repayment of related party loans			(2,507)
Repayment of promissory notes		(1,000)	_
Repayment of corporate bonds		(2,000)	(1,000)
Capital element of lease rentals paid		(13,373)	(12,727)
Payment of issuing expense for commercial papers		(5)	(5)
Dividends paid to equity shareholders of the Company		(7,986)	(8,690)
Net deposits with Finance Company by related parties		621	980
Decrease in statutory reserve deposits placed by Finance Company		870	171
Net cash outflow from financing activities		(23,810)	(24,579)
		(20,010)	(21,070)
Net increase in cash and cash equivalents		20,615	11,273
Cash and cash equivalents, beginning of year		34,280	23,085
Effect of changes in foreign exchange rate		402	(78)
Cash and cash equivalents, end of year	29	55,297	34,280
Analysis of the balances of cash and cash equivalents:			
Cash balances			
Bank balances		55,297	34,280
		55,297	34,280

(a) Major non-cash transaction: On 13 December 2022, the Board of Directors of the Company approved China United Network Communications Corporation Limited ("CUCL") and China Tower Corporation Limited ("Tower Company") to sign a commercial pricing agreement and a service agreement, which constituted a lease modification under HKFRS 16, "Leases". The transaction has no impact on the consolidated statement of cash flows for the year ended 31 December 2022. Details of this transaction are set out in Note 16 and Note 45.

The notes on pages 106 to 205 are an integral part of these consolidated financial statements.

The reconciliation of profit before income tax to cash generated from operations is as follows:

	Year ended 31 December	
	2022	2021
Profit before income tax	20,588	17,927
Adjustments for:		
Depreciation and amortisation	86,829	85,652
Interest income	(1,747)	(1,215
Finance costs	1,046	1,308
Loss on disposal of property, plant and equipment	1,882	3,74
Impairment losses under expected credit loss ("ECL") model and write-down of inventories	6,918	3,30
Dividends from financial assets measured at FVOCI (non-recycling)	(149)	(17
Gains on disposal of financial assets measured at FVPL	(72)	(1)
Investment income from debt securities measured at FVOCI (recycling)	(438)	(85)
Fair value (gains)/losses on financial assets measured at FVPL	(24)	(00
Share of net profit of associates	(2,153)	(1,86
Share of net profit of joint ventures	(1,593)	(1,44
Expenses for restricted shares of A Share Company granted to the Group's employees	55	13
Changes in working capital:		
Increase in accounts receivable	(13,718)	(4,24
Decrease in contract assets	147	45
Increase in contract costs	(5,529)	(3,03
Increase in inventories	(338)	(35
(Increase)/decrease in restricted deposits	(1,083)	25
Increase in other assets	(1,108)	(82
Increase in prepayments and other current assets	(3,611)	(1,74
Decrease/(increase) in amounts due from ultimate holding company	188	(8
Increase in amounts due from related parties	(195)	(7
Decrease in amounts due from domestic carriers	63	1,65
Increase in accounts payable and accrued liabilities	14,866	7,05
Increase/(decrease) in other taxes payable	742	(30
Increase/(decrease) in advances from customers	266	(22
(Decrease)/increase in contract liabilities	(990)	3,06
Increase in deferred revenue	980	1,10
Increase in other obligations	83	7
(Decrease)/increase in amounts due to ultimate holding company	(2,440)	2,38
Increase in amounts due to related parties	4,037	2,76
Decrease in amounts due to domestic carriers	(137)	(2
Cash generated from operations	103,365	114,4

The notes on pages 106 to 205 are an integral part of these consolidated financial statements.

NOTES TO THE CONSOLIDATED FINANCIAL STATEMENTS

For the year ended 31 December 2022

(All amounts in RMB millions unless otherwise stated)

1. ORGANISATION AND PRINCIPAL ACTIVITIES

China Unicom (Hong Kong) Limited (the "Company") was incorporated as a limited liability company in the Hong Kong Special Administrative Region ("Hong Kong"), the People's Republic of China (the "PRC") on 8 February 2000. The principal activity of the Company is investment holding. The principal activities of the Company's subsidiaries are the provision of comprehensive telecommunications services. The Company and its subsidiaries are hereinafter referred to as the "Group". The address of the Company's registered office is 75th Floor, The Center, 99 Queen's Road Central, Hong Kong.

The shares of the Company were listed on The Stock Exchange of Hong Kong Limited ("SEHK") on 22 June 2000 and the American Depositary Shares ("ADS") of the Company were listed on the New York Stock Exchange on 21 June 2000. The New York Stock Exchange LLC filed Form 25 with the United States Securities and Exchange Commission on 7 May 2021 and the delisting of the Company's ADS has taken effective on 18 May 2021.

The substantial shareholders of the Company are China Unicom (BVI) Limited ("Unicom BVI") and China Unicom Group Corporation (BVI) Limited ("Unicom Group BVI"). The majority of equity interests in Unicom BVI is owned by China United Network Communications Limited (hereinafter referred to as "A Share Company"), a joint stock company incorporated in the PRC on 31 December 2001, with its A shares listed on the Shanghai Stock Exchange on 9 October 2002.

The directors of the Company consider Unicom BVI and China United Network Communications Group Company Limited (a state-owned enterprise established in the PRC, hereinafter referred to as "Unicom Group") as the immediate holding company and ultimate holding company, respectively.

2. SUMMARY OF SIGNIFICANT ACCOUNTING POLICIES

The principal accounting policies applied in the preparation of these consolidated financial statements are set out below. These policies have been consistently applied to all the years presented, unless otherwise stated.

2.1 Statement of compliance

The consolidated financial statements have been prepared in accordance with Hong Kong Financial Reporting Standards ("HKFRSs") issued by the Hong Kong Institute of Certified Public Accountants (the "HKICPA"), which collective term includes all applicable individual HKFRSs, Hong Kong Accounting Standards ("HKASs") and Interpretations issued by the HKICPA. The consolidated financial statements also comply with the applicable disclosure provisions of the Rules Governing the Listing of Securities on the SEHK (the "Listing Rules") and the Hong Kong Companies Ordinance.

2. SUMMARY OF SIGNIFICANT ACCOUNTING POLICIES (Continued)

2.2 Basis of preparation

The consolidated financial statements have been prepared under the historical cost basis, except for certain financial instruments that are measured at fair values at the end of each reporting period.

The consolidated financial statements prepared by the PRC subsidiaries for PRC statutory reporting purposes are based on Chinese Accounting Standards for Business Enterprises issued by the Ministry of Finance (the "MOF") of the PRC, which became effective from 1 January 2007 with certain transitional provisions. The Group also prepared consolidated financial statements in accordance with Chinese Accounting Standards for Business Enterprises ("PRC financial statements"). There are certain differences between the Group's HKFRS financial statements and PRC financial statements. The principal adjustments made to PRC financial statements to conform to HKFRSs include the following:

- reversal of the revaluation surplus or deficit and related amortisation charges arising from the revaluation of prepayments for the leasehold land performed by independent valuers for the purpose of reporting to relevant PRC government authorities, and adjustment for corresponding deferred taxation;
- recognition of goodwill associated with the acquisition of certain subsidiaries prior to 2005; and
- recognition of the dilution gain or loss of interest in equity method investees.

(a) Going Concern Assumption

As at 31 December 2022, current liabilities of the Group exceeded current assets by approximately RMB104.6 billion (2021: approximately RMB110.0 billion). Considering the current economic conditions and taking into account of the Group's expected capital expenditure in the foreseeable future, management has comprehensively considered the Group's available sources of funds as follows:

- The Group's continuous net cash inflows from operating activities;
- Approximately RMB193.5 billion of revolving banking facilities of which approximately RMB184.6 billion was unutilised as at 31 December 2022; and
- Other available sources of financing from domestic banks and other financial institutions in view of the Group's good credit history.

In addition, the Group believes that it has the ability to raise funds from short, medium and long-term perspectives and maintain reasonable financing costs through appropriate financing portfolio.

Based on the above considerations, the Board of Directors is of the opinion that the Group has sufficient funds to meet its working capital commitments, expected capital expenditure and debt obligations. As a result, the consolidated financial statements of the Group for the year ended 31 December 2022 have been prepared on a going concern basis.

NOTES TO THE CONSOLIDATED FINANCIAL STATEMENTS

For the year ended 31 December 2022

(All amounts in RMB millions unless otherwise stated)

2. SUMMARY OF SIGNIFICANT ACCOUNTING POLICIES (Continued)

2.2 Basis of preparation (Continued)

(b) Critical Accounting Estimates and Judgment

The preparation of the consolidated financial statements in conformity with HKFRSs requires management to make judgments, estimates and assumptions that affect the application of policies and reported amounts of assets, liabilities, income and expenses. The estimates and associated assumptions are based on historical experience and various other factors that are believed to be reasonable under the circumstances, the results of which form the basis of making the judgments about carrying values of assets and liabilities that are not readily apparent from other sources. Actual results may differ from these estimates.

The estimates and underlying assumptions are reviewed on an ongoing basis. Revisions to accounting estimates are recognised in the period in which the estimate is revised if the revision affects only that period, or in the period of the revision and future periods if the revision affects both current and future periods.

Judgments made by management in the application of HKFRSs that have significant effect on the consolidated financial statements and major sources of estimation uncertainty are discussed in Note 4.

(c) New Accounting Standards and Amendments

The HKICPA has issued a number of amendments to HKFRSs that are first effective for the current accounting period of the Group:

- Amendments to HKFRS 3, "Reference to the Conceptual Framework"
- Amendments to HKAS 16, "Property, Plant and Equipment Proceeds before Intended Use"
- Amendments to HKAS 37, "Onerous Contracts Cost of Fulfilling a Contract"
- Amendments to HKFRSs, "Annual Improvements to HKFRSs 2018–2020"

In addition, the Group applied the agenda decisions of the International Financial Reporting Standard Interpretations Committee of the International Accounting Standard Board (the "Committee"), including "Demand Deposits with Restrictions on Use arising from a Contract with a Third Party" (IAS 7, "Statement of Cash Flows") and "Lessor Forgiveness of Lease Payments" (IFRS 9, "Financial Instruments" and IFRS 16, "Leases"), which are relevant to the Group. Given that HKFRSs contain wordings that are almost identical to the equivalent IFRS Standards except for minor differences, the agenda decision of the Committee is equally applicable to the Group.

The application of the above amendments and agenda decisions have had no material effect on the Group's financial positions and performance for the current and prior periods and/or on the disclosures set out in these consolidated financial statements.

2. SUMMARY OF SIGNIFICANT ACCOUNTING POLICIES (Continued)

2.2 Basis of preparation (Continued)

(d) New standard and amendments to HKFRSs issued but not yet effective for the current year

The HKICPA has issued a number of new standard and amendments to HKFRSs which are not yet effective for the year ended 31 December 2022 and which have not been adopted in these consolidated financial statements.

	Effective for accounting periods beginning on or after
Amendments to HKAS 1,	1 January 2024
"Classification of Liabilities as Current or Non-current" and related amendments to	
Hong Kong Interpretation 5 (2020)	
Amendments to HKAS 1,	1 January 2024
"Non-current Liabilities with Covenants"	
Amendments to HKAS 1 and HKFRS Practice Statement 2,	1 January 2023
"Disclosure of Accounting Policies"	
Amendments to HKAS 8,	1 January 2023
"Definition of Accounting Estimates"	
HKFRS 17 (including the October 2020 and February 2022	1 January 2023
Amendments to HKFRS 17), "Insurance Contracts"	
Amendments to HKAS 12,	1 January 2023
"Deferred Tax related to Assets and Liabilities arising from a Single Transaction"	
Amendments to HKFRS 10 and HKAS 28,	to be determined
"Sale or Contribution of Assets between an Investor and its Associate or Joint	
Venture"	
Amendments to HKFRS 16,	1 January 2024
"Lease Liability in a Sale and Leaseback"	

The Group has not applied any new standard or amendments to HKFRSs that is not yet effective for the current accounting period. The Group is assessing the impact of such new standard and amendments to standards, and will adopt the relevant new standard and amendments in the subsequent periods as required. So far it has concluded that the adoption of them is unlikely to have a significant impact on the consolidated financial statements.

For the year ended 31 December 2022

(All amounts in RMB millions unless otherwise stated)

2. SUMMARY OF SIGNIFICANT ACCOUNTING POLICIES (Continued)

2.3 Subsidiaries and non-controlling interests

Subsidiaries are entities controlled by the Group. The Group controls an entity when it is exposed, or has rights to variable returns from its involvement with the entity and has the ability to affect those returns through its power over the entity. When assessing whether the Group has power, only substantive rights (held by the Group and other parties) are considered.

An investment in a subsidiary is consolidated into the consolidated financial statements from the date that control commences until the date that control ceases. Intra-group balances, transactions and cash flows and any unrealised profits arising from intra-group transactions are eliminated in full in preparing the consolidated financial statements. Unrealised losses resulting from intra-group transactions are eliminated in the same way as unrealised gains but only to the extent that there is no evidence of impairment.

The Group adopted the purchase method of accounting to account for business combination of entities and businesses under common control before 2005. Under the purchase method of accounting in force at the date of the acquisition, the cost of an acquisition was measured at the fair value of the assets given, equity instruments issued and liabilities incurred or assumed at the date of exchange. Identifiable assets acquired and liabilities and contingent liabilities assumed were measured initially at their fair values at the acquisition date, irrespective of the extent of any non-controlling interest. The excess of the cost of acquisition over the fair value of the Group's share of the identifiable net assets acquired was recorded as goodwill. If the cost of acquisition was less than the fair value of the Group's share of the identifiable net assets of the subsidiary acquired, the difference was recognised directly in the consolidated statement of income.

Under HKFRSs, business combination of entity and business under common control of the Group after 2005 was accounted for using merger accounting in accordance with the Accounting Guideline 5, "Merger accounting for common control combinations" ("AG 5") issued by the HKICPA in 2005.

Non-controlling interests represent the equity in a subsidiary not attributable directly or indirectly to the Company, and in respect of which the Group has not agreed any additional terms with the holders of those interests which would result in the Group as a whole having a contractual obligation in respect of those interests that meets the definition of a financial liability. For each business combination, the Group elects to measure non-controlling interests at the non-controlling interests' proportionate share of the subsidiary's net identifiable assets.

Non-controlling interests are presented in the consolidated statement of financial position within equity, separately from equity attributable to the equity shareholders of the Company. Non-controlling interests in the results of the Group are presented on the face of the consolidated statement of income and the consolidated statement of comprehensive income as an allocation of the total profit or loss and total comprehensive income for the year between non-controlling interests and the equity shareholders of the Company.

Loans from holders of non-controlling interests and other contractual obligations towards these holders are presented as financial liabilities in the consolidated statement of financial position in accordance with Note 2.20 depending on the nature of the liability.

2.3 Subsidiaries and non-controlling interests (Continued)

Changes in the Group's interests in a subsidiary that do not result in a loss of control are accounted for as equity transactions, whereby adjustments are made to the amounts of controlling and non-controlling interests within consolidated equity to reflect the change in relative interests, but no adjustments are made to goodwill and no gain or loss is recognised.

When the Group loses control of a subsidiary, it is accounted for as a disposal of the entire interest in that subsidiary, with a resulting gain or loss being recognised in profit or loss. Any interest retained in that former subsidiary at the date when control is lost is recognised at fair value and this amount is regarded as the fair value on initial recognition of a financial asset (see Note 2.12) or, when appropriate, the cost on initial recognition of an investment in an associate or a joint venture (see Note 2.4).

In the Company's statement of financial position, an investment in a subsidiary is stated at cost less impairment losses, unless the investment is classified as held for sale.

2.4 Associates, joint ventures and joint arrangement

An associate is an entity in which the Group has significant influence, but not control or joint control, over its management, including participation in the financial and operating policy decisions.

A joint arrangement is an arrangement of which two or more parties have joint control. Joint control is the contractually agreed sharing of control of an arrangement, which exists only when decisions about the relevant activities require the unanimous consent of the parties sharing control.

A joint venture is an arrangement whereby the Group and other parties contractually agree to share control of the arrangement, and have rights to the net assets of the arrangement.

An investment in an associate or a joint venture is accounted for in the consolidated financial statements under the equity method, unless it is classified as held for sale (or included in a disposal group that is classified as held for sale). Under the equity method, the investment is initially recorded at cost. On acquisition of the investment in an associate or a joint venture, any excess of the cost of the investment over the Group's share of the net fair value of the identifiable assets and liabilities of the investment includes purchase price, other costs directly attributable to the acquisition of the investment. The cost of the investment into the associate or joint venture that forms part of the Group's equity investment. Thereafter, the investment is adjusted for the post acquisition change in the Group's share of the post-acquisition post-tax results of the investees and any impairment loss are recognised in the consolidated statement of income, whereas the Group's share of the post-acquisition post-tax items of the investees' other comprehensive income in the consolidated statement of comprehensive income.

For the year ended 31 December 2022

(All amounts in RMB millions unless otherwise stated)

2. SUMMARY OF SIGNIFICANT ACCOUNTING POLICIES (Continued)

2.4 Associates, joint ventures and joint arrangement (Continued)

When the Group's share of losses exceeds its interest in the associate or the joint venture, the Group's interest is reduced to nil and recognition of further losses is discontinued except to the extent that the Group has incurred legal or constructive obligations or made payments on behalf of the investee. For this purpose, the Group's interest is the carrying amount of the investment under the equity method together with the Group's long-term interests that in substance form part of the Group's net investment in the associate or the joint venture (after applying the ECL model to such other long-term interests where applicable).

Unrealised profits and losses resulting from transactions between the Group and its associates and joint venture are eliminated to the extent of the Group's interest in the investee, except where unrealised losses provide evidence of an impairment of the asset transferred, in which case they are recognised immediately in profit or loss.

If an investment in an associate becomes an investment in a joint venture or vice versa, retained interest is not remeasured. Instead, the investment continues to be accounted for under the equity method.

In all other cases, when the Group ceases to have significant influence over an associate or joint control over a joint venture, it is accounted for as a disposal of the entire interest in that investee, with a resulting gain or loss being recognised in profit or loss. Any interest retained in that former investee at the date when significant influence or joint control is lost is recognised at fair value and this amount is regarded as the fair value on initial recognition of a financial asset. In addition, the Group accounts for all amounts previously recognised in other comprehensive income in relation to that associate or joint venture on the same basis as would be required if that associate or joint venture had directly disposed of the related assets or liabilities.

A joint operation is a joint arrangement whereby the Group and other parties that have joint control of the arrangement have rights to the assets, and obligations for the liabilities, relating to the joint arrangement.

The Group accounts for the assets, liabilities, revenues and expenses relating to its interest in a joint operation in accordance with HKFRSs applicable to the particular assets, liabilities, revenues and expenses.

To better share the risks and rewards associated with the construction, operation and maintenance of the 5G network infrastructure, the Group entered into a framework agreement with China Telecom Corporation Limited ("China Telecom") to build, maintain and share one nationwide 5G access network infrastructure (the "Cooperation Agreement"). In accordance with the Cooperation Agreement, each of the Group and China Telecom is responsible for the construction and maintenance of 5G network infrastructure in their respective designated regions, and bears the associated construction, maintenance and operating costs. Both parties have established a joint operation mechanism and key decisions including overall network planning, construction project commencement and completion acceptance and a unified standard on construction and maintenance services across all regions are subject to mutual agreement by both parties.

The Group has accounted for the arrangement as a joint operation that is not structured through a separate vehicle, and has recognised its share of assets, liabilities, revenues and expenses in accordance with the terms of the arrangement.

2.5 Segment reporting

Operating segments are reported in a manner consistent with the internal reporting provided to the Chief Operating Decision Maker (the "CODM"). The CODM, who is responsible for allocating resources and assessing performance of the operating segments regularly, has been identified as the Executive Directors of the Company that make strategic decisions.

2.6 Foreign currency translation

(a) Functional and presentation currency

Items included in the financial statements of each of the Group's entities are measured using the currency of the primary economic environment in which the entities operate (the "functional currency"). The consolidated financial statements are presented in RMB, which is the Company's functional and presentation currency.

(b) Transactions and balances

Foreign currency transactions are translated into the functional currency using the exchange rates prevailing at the dates of the transactions or valuation where items are re-measured. Foreign exchange gains and losses resulting from the settlement of such transactions and from the translation at year-end exchange rates of monetary assets and liabilities denominated in foreign currencies are recognised in the statement of income. Non-monetary items carried at fair value that are denominated in foreign currencies are retranslated at the rates prevailing on the date when the fair value was determined. When a fair value gain or loss on a non-monetary item is recognised in profit or loss, any exchange component of that gain or loss is also recognised in other comprehensive income, any exchange component of that are measured in other comprehensive income. Non-monetary items that are measured in terms of historical cost in a foreign currency are not retranslated.

(c) Group companies

The results and financial position of all the group entities (none of which has the currency of a hyperinflationary economy) that have a functional currency different from the presentation currency are translated into the presentation currency as follows:

- Assets and liabilities for each statement of financial position presented are translated at the closing rate at the statement of financial position date;
- Income and expenses for each statement presenting profit or loss and other comprehensive income are
 translated at average exchange rates (unless the use of the average rate for a period is not a reasonable
 approximation of the cumulative effect of the rates prevailing on the transaction dates, in which case
 income and expenses are translated at the dates of the transactions); and
- All resulting exchange differences are recognised in other comprehensive income and as a separate component of equity into other reserves.

On consolidation, exchange differences arising from the translation of the net investment in foreign operations are recognised in other comprehensive income. When a foreign operation is sold, such exchange differences attributable to the equity shareholders of the Company are reclassified to the statement of income as part of the gain or loss on disposal.

For the year ended 31 December 2022

(All amounts in RMB millions unless otherwise stated)

2. SUMMARY OF SIGNIFICANT ACCOUNTING POLICIES (Continued)

2.7 Property, plant and equipment

(a) Construction-in-progress

Construction-in-progress ("CIP") mainly represents buildings, plant and equipment under construction and pending installation, and is stated at cost less accumulated impairment losses. Costs include construction and acquisition costs, and interest charges arising from borrowings used to finance the assets during the construction period. No provision for depreciation is made on CIP until such time as the assets are completed and ready for its intended use. When the asset being constructed becomes available for use, the CIP is transferred to the appropriate category of assets.

(b) Property, plant and equipment

Property, plant and equipment held by the Group are stated at cost less accumulated depreciation and accumulated impairment losses, and are depreciated over their expected useful lives.

Property, plant and equipment comprise buildings, telecommunications equipment, leasehold improvements, office furniture, fixtures, motor vehicles and other equipment. The cost of an asset, except for those acquired in exchange for a non-monetary asset or assets, comprises its purchase price and any directly attributable costs of bringing the asset to its working condition and location for its intended use, including costs of testing whether the related assets is functioning properly.

If an item of property, plant and equipment is acquired in exchange for another item of non-monetary assets, the cost of such an item of property, plant and equipment is measured at fair value unless (i) the exchange transactions lacks commercial substance or (ii) the fair value of neither the asset received nor the asset given up is reliably measurable. If the acquired item is not measured at fair value, its cost is measured at the carrying amount of the asset given up.

Subsequent costs are included in the asset's carrying amount or recognised as a separate asset, as appropriate, only when it is probable at the time the costs are incurred that future economic benefits associated with the item will flow to the Group, and the cost of the item can be measured reliably. The carrying amount of the replaced part is derecognised. All other repairs and maintenance are charged to the consolidated statement of income during the financial period in which they are incurred.

(c) Depreciation

Depreciation on property, plant and equipment is calculated using the straight-line method to allocate their costs less their residual values over their estimated useful lives, as follows:

	Depreciable life	Residual rate	
Buildings	10–30 years	3%	
Telecommunications equipment	5–10 years	0-3%	
Office furniture, fixtures, motor vehicles and other equipment	5-10 years	3%	

2.7 Property, plant and equipment (Continued)

(c) Depreciation (Continued)

Leasehold improvements are depreciated over the shorter of their estimated useful lives and the lease terms.

The assets' residual values, useful lives and depreciation method are reviewed, and adjusted if appropriate, at each statement of financial position date. During the year, the Group adjusted the residual rate of certain transmission assets (mainly optical cable assets) to zero. The effect of such change in accounting estimate is disclosed in Note 15.

(d) Gain or loss on disposal of property, plant or equipment

Gains or losses on disposal of property, plant or equipment are determined by comparing the net sales proceeds with the carrying amounts, and are recognised in the consolidated statement of income.

2.8 Goodwill

Goodwill represents the excess of the cost of an acquisition over the fair value of the Group's share of the net identifiable assets of the acquired subsidiaries at the date of acquisition. Goodwill is tested at least annually for impairment and carried at cost less accumulated impairment losses. Impairment losses on goodwill are not reversed. Gain or loss on the disposal of an entity includes the carrying amount of goodwill relating to the entity sold.

Goodwill is allocated to a cash-generating unit (or group of cash-generating units) for the purpose of impairment testing, which are expected to benefit from the synergies of business combination in which the goodwill arose and represent the lowest level at which the goodwill is monitored for internal management purposes and not larger than an operating segment. If the recoverable amount is less than its carrying amount, the impairment loss is allocated first to reduce the carrying amount of any goodwill and then to the other assets on a pro-rata basis based on the carrying amount of each asset in the cash-generating unit (or group of cash-generating units).

2.9 Contract costs

Contract costs are either the incremental costs of obtaining a contract with a customer or the costs to fulfil a contract with a customer which are not capitalised as inventory (see Note 2.15), property, plant and equipment (see Note 2.7) or intangible assets.

Incremental costs of obtaining a contract are those costs that the Group incurs to obtain a contract with a customer that it would not have incurred if the contract had not been obtained, e.g. an incremental sales commission. Incremental costs of obtaining a contract are capitalised when incurred if the costs are expected to be recovered, unless the expected amortisation period is one year or less from the date of initial recognition of the asset, in which case the costs are expensed when incurred. Other costs of obtaining a contract are expensed when incurred.

For the year ended 31 December 2022

(All amounts in RMB millions unless otherwise stated)

2. SUMMARY OF SIGNIFICANT ACCOUNTING POLICIES (Continued)

2.9 Contract costs (Continued)

Costs to fulfil a contract are capitalised if the costs relate directly to an existing contract or to a specifically identifiable anticipated contract, generate or enhance resources that will be used to provide goods or services in the future and are expected to be recovered. Costs that relate directly to an existing contract or to a specifically identifiable anticipated contract may include direct labour, direct materials, allocations of costs, costs that are explicitly chargeable to the customer and other costs that are incurred only because the Group entered into the contract. Other costs of fulfilling a contract, which are not capitalised as inventory, property, plant and equipment or intangible assets, are expensed as incurred.

Capitalised contract costs are stated at cost less accumulated amortisation and impairment losses. Impairment losses are recognised to the extent that the carrying amount of an asset recognised in respect of contract costs exceeds the net of (i) remaining amount of consideration that the Group expects to receive in exchange for the goods or services to which the asset relates, less (ii) any costs that relate directly to providing those goods or services that have not yet been recognised as expenses.

Amortisation of capitalised contract costs is charged to profit or loss on a systematic basis that is consistent with the transfer to the customer of the goods or services to which the assets relate.

2.10 Contract assets and contract liabilities

A contract asset is recognised when the Group recognises revenue (see Note 2.25) before being unconditionally entitled to the consideration under the payment terms set out in the contract. Contract assets are assessed for ECL in accordance with the policy set out in Note 2.14 and are reclassified to receivables when the right to the consideration has become unconditional (see Note 2.16).

A contract liability represents the Group's obligation to transfer goods or services to a customer for which the Group has received consideration (or an amount of consideration is due) from the customer.

The Group provides subscriber points reward program, the transaction price of providing telecommunications services and the subscriber points reward is allocated based on their standalone selling price. The allocated portion of transaction price for the subscriber points reward is recorded as contract liability when the rewards are granted and recognised as revenue when the points are redeemed or expired.

For a single contract with the customer, either a net contract asset or a net contract liability is presented. For multiple contracts, contract assets and contract liabilities of unrelated contracts are not presented on a net basis.

When the contract includes a significant financing component, the contract balance includes interest accrued under the effective interest method (see Note 2.25).

2.11 Other assets

Other assets mainly represent (i) computer software; (ii) long-term prepaid services charges for transmission lines and electricity cables.

- (i) Acquired computer software licences are capitalised on the basis of the costs incurred to acquire and bring to use the specific software. These costs are amortised over their estimated useful lives on a straight-line basis.
- (ii) Long-term prepaid services charges for transmission lines and electricity cables are amortised using a straightline method over service period.

2.12 Financial assets and financial liabilities

The Group classifies its financial assets into two measurement categories: those measured at amortised cost and those measured at fair value. The determination is made at initial recognition and the classification depends on the entity's business model for managing its financial instruments and the contractual cash flow characteristics of the instrument.

Financial assets measured at amortised cost

Financial assets are classified under this category if they satisfy both of the following conditions:

- The assets are held within a business model whose objective is to hold assets in order to collect contractual cash flows on the financial assets, but not for the purpose of realising fair value gains; and
- The contractual terms of the financial assets give rise on specified dates to cash flows that are solely payments of principal and interest on the principal amount outstanding, with interest being the consideration for the time value of money and for the credit risk associated with the principal amount outstanding during a particular period of time.

Cash and cash equivalents, short-term bank deposits and restricted deposits, accounts receivable, certain financial assets included in prepayments and other current assets, amounts due from ultimate holding company, amounts due from related parties, amounts due from domestic carriers and certain other assets are classified under this category.

Financial assets under this category are carried at amortised cost using effective interest method less provision for impairment. The effective interest method is a method of calculating the amortised cost of a financial asset and of allocating interest income over the relevant period. Interest income is recognised in the consolidated statement of income using the effective interest method and disclosed as interest income.

The Group derecognises a financial asset only when the contractual rights to the cash flows from the asset expire, or when it transfers the financial asset and substantially all the risks and rewards of ownership of the asset to another entity. Gains and losses arising from derecognition of financial assets, being the differences between the net sales proceeds and the carrying values, are recognised in the consolidated statement of income.

For the year ended 31 December 2022

(All amounts in RMB millions unless otherwise stated)

2. SUMMARY OF SIGNIFICANT ACCOUNTING POLICIES (Continued)

2.12 Financial assets and financial liabilities (Continued)

Financial assets measured at fair value

Investments and other financial assets are classified under this category if they do not meet the conditions to be measured at amortised cost. Financial assets under this category are debt and equity investments carried at fair value.

Debt investments are classified as FVOCI (recycling), if the contractual cash flows of the investment comprise solely payments of principal and interest and the investment is held within a business model whose objective is achieved by both the collection of contractual cash flows and sale. Changes in fair value are recognised in other comprehensive income, except for the recognition in profit or loss of ECLs, interest income (calculated using the effective interest method) and foreign exchange gains and losses. When the investment is derecognised, the amount accumulated in other comprehensive income is recycled from equity to profit or loss.

An investment in equity securities is classified as FVPL unless the equity investment is not held for trading purposes and on initial recognition of the investment, the Group makes an irrevocable election to designate the investment at FVOCI (non-recycling) such that subsequent changes in fair value are recognised in other comprehensive income. Such irrevocable elections are made on an instrument-by-instrument basis at the time of initial recognition, but may only be made if the investment meets the definition of equity from the issuer's perspective. Where such an election is made, the amount accumulated in other comprehensive income remains in the investment revaluation reserve (nonrecycling) until the investment is disposed of. At the time of disposal, the amount accumulated in the investment revaluation reserve (non-recycling) is transferred to retained profits. It is not recycled through profit or loss. Fair value gains or losses of financial assets measured at FVPL and dividends from an investment in equity securities, irrespective of whether classified as at FVPL or FVOCI, are recognised in profit or loss as other income in accordance with the policy set out in Note 2.27.

Financial liabilities

The Group's financial liabilities are subsequently measured at amortised cost using the effective interest method or at FVPL.

The effective interest method is a method of calculating the amortised cost of a financial liability and of allocating interest expense over the relevant period.

The Group derecognises financial liabilities when, and only when, the Group's obligations are discharged, cancelled or have expired. The difference between the carrying amount of the financial liability derecognised and the consideration paid and payable is recognised in profit or loss.

Offsetting a financial asset and a financial liability

A financial asset and a financial liability are offset as a net amount presented in the consolidated statement of financial position when, and only when, the Group currently has a legally enforceable right to set off the recognised amounts; and intends either to settle on a net basis, or to realise the asset and settle the liability simultaneously.

2.13 Impairment of non-financial assets other than goodwill

At the end of the reporting period, the Group reviews the carrying amounts of its property, plant and equipment, rightof-use assets, intangible assets with finite useful lives and contract costs to determine whether there is any indication that these assets have suffered an impairment loss. If any such indication exists, the recoverable amount of the relevant asset is estimated in order to determine the extent of the impairment loss (if any). Intangible assets that are not yet available for use are not subject to amortisation and are tested for impairment at each statement of financial position date and whenever there is an indication that they may be impaired. For the purpose of assessing impairment, assets are estimated individually, or when it is not possible, grouped at the smallest levels for which there are largely independent identifiable cash inflows of those from other assets or groups of assets (the "cash-generating unit"). Before the Group recognises an impairment loss for assets capitalised as contract costs under HKFRS 15 "Revenue from contracts with customers" ("HKFRS 15"), the Group assesses and recognises any impairment loss on other assets related to the relevant contracts in accordance with applicable standards. Then, impairment loss, if any, for assets capitalised as contract costs is recognised to the extent the carrying amounts exceeds the remaining amount of consideration that the Group expects to receive in exchange for related goods or services less the costs which relate directly to providing those goods or services that have not been recognised as expenses. The assets capitalised as contract costs are then included in the carrying amount of the cash-generating unit to which they belong for the purpose of evaluating impairment of that cash-generating unit. An impairment loss is recognised for the amount by which the asset's (or the cash-generating unit's) carrying amount exceeds its recoverable amount. The recoverable amount is the higher of (i) fair value less costs of disposal and (ii) value in use.

2.14 Credit losses from financial instruments and contract assets The Group recognises a loss allowance for ECLs on the following items:

- financial assets measured at amortised cost (including cash and cash equivalents, short-term bank deposits and restricted deposits, accounts receivable, certain financial assets included in prepayments and other current assets, amounts due from ultimate holding company, amounts due from related parties, amounts due from domestic carriers and certain other assets);
- contract assets as defined in HKFRS 15 (see Note 2.10); and
- debt securities measured at FVOCI (recycling).

Financial assets measured at fair values, including financial assets measured at FVPL and financial assets measured at FVOCI (non-recycling), are not subject to the ECL assessment.

Measurement of ECLs

ECLs are a probability-weighted estimate of credit losses. Credit losses are measured as the present value of all expected cash shortfalls (i.e. the difference between the cash flows due to the Group in accordance with the contract and the cash flows that the Group expects to receive).

The maximum period considered when estimating ECLs is the maximum contractual period over which the Group is exposed to credit risk.

For the year ended 31 December 2022

(All amounts in RMB millions unless otherwise stated)

2. SUMMARY OF SIGNIFICANT ACCOUNTING POLICIES (Continued)

2.14 Credit losses from financial instruments and contract assets (Continued)

Measurement of ECLs (Continued)

In measuring ECLs, the Group takes into account reasonable and supportable information that is available without undue cost or effort. This includes information about past events, current conditions and forecasts of future economic conditions.

ECLs are measured on either of the following bases:

- twelve-month ECLs: these are losses that are expected to result from possible default events within the twelve months after the reporting date; and
- lifetime ECLs: these are losses that are expected to result from all possible default events over the expected lives of the items to which the ECL model applies.

Loss allowances for accounts receivable and contract assets are always measured at an amount equal to lifetime ECLs. ECLs on financial assets assessed on collective basis are estimated using a provision matrix based on the Group's historical credit loss experience, adjusted for factors that are specific to the debtors and an assessment of both the current and forecast general economic conditions at the reporting date.

For all other financial instruments, the Group recognises a loss allowance equal to twelve months ECLs unless there has been a significant increase in credit risk of the financial instrument since initial recognition, in which case the loss allowance is measured at an amount equal to lifetime ECLs.

Significant increases in credit risk

In assessing whether the credit risk of a financial instrument has increased significantly since initial recognition, the Group compares the risk of default occurring on the financial instrument assessed at the reporting date with that assessed at the date of initial recognition. The Group considers both quantitative and qualitative information that is reasonable and supportable, including historical experience and forward-looking information that is available without undue cost or effort.

In particular, the following information is taken into account when assessing whether credit risk has increased significantly since initial recognition:

- failure to make payments of principal or interest on their contractually due dates;
- an actual or expected significant deterioration in a financial instrument's external or internal credit rating (if available);
- an actual or expected significant deterioration in the operating results of the debtor; and
- existing or forecast changes in the technological, market, economic or legal environment that have a significant adverse effect on the debtor's ability to meet its obligation to the Group.

2.14 Credit losses from financial instruments and contract assets (Continued)

Significant increases in credit risk (Continued)

Depending on the nature of the financial instruments, the assessment of a significant increase in credit risk is performed on either an individual basis or a collective basis. When the assessment is performed on a collective basis, the financial instruments are grouped based on shared credit risk characteristics, such as past due status and credit risk ratings.

ECLs are remeasured at each reporting date to reflect changes in the financial instrument's credit risk since initial recognition. Any change in the ECL amount is recognised as an impairment gain or loss in profit or loss. Except for debt securities measured at FVOCI (recycling), the Group recognises an impairment gain or loss for all other financial instruments with a corresponding adjustment to their carrying amount through a loss allowance account, while corresponding adjustment of debt securities measured at FVOCI (recycling) is made to other comprehensive income without reducing its carrying amount.

Credit-impaired financial assets

At each reporting date, the Group assesses whether a financial asset is credit-impaired. A financial asset is credit-impaired when one or more events that have a detrimental impact on the estimated future cash flows of the financial asset have occurred. Evidence that a financial asset is credit-impaired includes the following observable events:

- significant financial difficulties of the debtor;
- a breach of contract, such as a default or delinquency in interest or principal payments;
- the lender(s) of the borrower, for economic or contractual reasons relating to the borrower's financial difficulty, having granted to the borrower a concession(s) that the lender(s) would not otherwise consider;
- it becoming probable that the borrower will enter into bankruptcy or other financial reorganisation;
- the disappearance of an active market for a security because of financial difficulties of the issuer.

Write-off policy

The gross carrying amount of a financial asset or contract asset is written off (either partially or in full) to the extent that there is no realistic prospect of recovery. Financial assets written off may still be subject to enforcement activities under the Group's recovery procedures, taking into account legal advice where appropriate. A write-off constitutes a derecognition event. Any subsequent recoveries are recognised in the consolidated statement of income.

2.15 Inventories

Inventories, which primarily comprise handsets and accessories, are stated at the lower of cost and net realisable value. Cost is based on the first-in-first-out method and comprises all costs of purchase and other costs incurred in bringing the inventories to their present location and condition. Net realisable value for all the inventories is determined on the basis of anticipated sales proceeds less estimated costs necessary to make the sale. Costs necessary to make the sale include incremental costs directly attributable to the sale and other costs necessary to sell inventories.

For the year ended 31 December 2022

(All amounts in RMB millions unless otherwise stated)

2. SUMMARY OF SIGNIFICANT ACCOUNTING POLICIES (Continued)

2.16 Accounts receivable

A receivable is recognised when the Group has an unconditional right to receive consideration. A right to receive consideration is unconditional if only the passage of time is required before payment of that consideration is due. If revenue has been recognised before the Group has an unconditional right to receive consideration, the amount is presented as a contract asset (see Note 2.10).

Receivables are stated at amortised cost using the effective interest method less allowance for credit losses (see Note 2.14).

2.17 Short-term bank deposits and restricted deposits

Short-term bank deposits are cash invested in fixed-term deposits with original maturities ranging from more than three months to one year.

Restricted deposits mainly included statutory reserve deposits with the People's Bank of China (the "PBOC") placed by Finance Company and customers deposit placed by Unicompay Company Limited for e-payment services.

2.18 Cash and cash equivalents

Cash and cash equivalents presented on the consolidated statement of financial position include:

- (a) cash, which comprises of cash on hand and demand deposits, excluding bank balances that are subject to regulatory restrictions that result in such balances no longer meeting the definition of cash; and
- (b) cash equivalents, which comprise of short-term (generally with original maturity of three months or less), highly liquid investments that are readily convertible to a known amount of cash and which are subject to an insignificant risk of changes in value. Cash equivalents are held for the purpose of meeting short-term cash commitments rather than for investment or other purposes.

For the purposes of the consolidated statement of cash flows, cash and cash equivalents consist of cash and cash equivalents as defined above.

2.19 Government grants

Government grants are recognised in the consolidated statement of financial position initially when there is reasonable assurance that they will be received and that the Group will comply with the conditions attaching to them. Grants that compensate the Group for expenses incurred are recognised in profit or loss on a systematic basis in the same period in which the expenses are incurred. Grants that compensate the Group for the cost of an asset are recognised as deferred revenue which consequently are effectively recognised in profit or loss over the useful life of the asset.

2.20 Borrowings

Borrowings including bank loans, commercial papers, promissory notes and corporate bonds are recognised initially at fair value, net of transaction costs incurred. Borrowings are subsequently stated at amortised cost, any difference between the proceeds (net of transaction costs) and the redemption value is recognised in the consolidated statement of income over the period of the instruments using the effective interest method.

Borrowings are classified as current liabilities unless the Group has an unconditional right to defer settlement of the liability for at least twelve months after the statement of financial position date.

2.21 Share capital

Ordinary shares are classified as equity.

Incremental costs directly attributable to the issuance of new shares are shown in equity as a deduction, net of tax, from the proceeds.

Where any group company purchases the Company's ordinary shares (treasury shares), the consideration paid, including any directly attributable incremental costs (net of tax) is deducted from equity attributable to equity shareholders of the Company and no gain or loss shall be recognised in the consolidated statement of income.

2.22 Employee benefits

(a) Retirement benefits

The Group participates in defined contribution pension schemes. For defined contribution plans, the Group pays contributions to publicly or privately administered pension insurance plans on a mandatory, contractual or voluntary basis. The Group is required to make contributions to the pension insurance plans at certain percentage of the employees' payroll. The contributions are recognised as employee benefit expenses when they are due. Prepaid contributions are recognised as an asset to the extent that a reduction in the future payments is available. For the years ended 31 December 2022 and 2021, no forfeited contributions may be used by the Group to reduce the existing level of contributions.

(b) Medical insurance

The Group's contributions to basic and supplementary medical insurances are expensed as incurred. The Group has no further payment obligations once the contributions have been paid.

(c) Housing benefits

One-off cash housing subsidies paid to PRC employees are charged to the consolidated statement of income in the year in which it is determined that the payment of such subsidies is probable and the amounts can be reasonably estimated.

The Group's contributions to the housing fund, special monetary housing benefits and other housing benefits are expensed as incurred. The Group has no further payment obligations once the contributions have been paid.

For the year ended 31 December 2022

(All amounts in RMB millions unless otherwise stated)

2. SUMMARY OF SIGNIFICANT ACCOUNTING POLICIES (Continued)

2.22 Employee benefits (Continued)

(d) Supplementary benefits

In addition to participating in local governmental defined contribution social insurance, individual subsidiaries of the Group also provide other post retirement supplementary benefits to their employees, including supplementary pension allowance, reimbursement of medical expenses and supplementary medical insurance. These post retirement supplementary benefits are accounted as defined benefit plan. For defined benefit plan, the Group's obligation for this benefit plan is determined using the projected unit credit method and recognised as liability, with actuarial valuation carried out at the end of each annual reporting period.

The actuarial valuation was carried out by Willis Towers Watson (Member of China Association of Actuaries), a qualified independent actuary. Actuarial assumptions mainly include discount rate and future mortality etc. This defined benefit plan does not have any plan assets. The present value of the defined benefit obligation is included in non-current other obligations and salary and welfare payables (current portion). As at 31 December 2022, the amount of the liability was RMB109 million (2021: RMB100 million). The remeasurement of liability is recognised in other comprehensive income, which is not allowed to reverse to profit or loss in subsequent period.

(e) Share-based compensation costs

The Group operates an equity-settled, share-based compensation plan. The fair value of the employee services received in exchange for the grant of the share options is recognised as an expense. The total amount to be expensed over the vesting period is determined by reference to the fair value of the share options granted at the grant date excluding the impact of any non-market vesting conditions (for example, revenue and profit targets) and is not subsequently remeasured. However, non-market vesting conditions are considered in determining the number of options that are expected to vest. At each statement of financial position date, the Group revises its estimates of the number of share options that are expected to vest. The Group recognises the impact of the revision of original estimates, if any, in the consolidated statement of income of the period in which the revision occurs, with a corresponding adjustment to equity.

The equity amount is recognised in other reserves until either the option is exercised (when it is included in the amount recognised in share capital for the shares issued) or the option expires (when it is released directly to retained profits).

(f) Restricted A-Share Incentive Scheme

Restricted shares granted by A Share Company to the employees of the Group is treated as a capital contribution. The fair value of the core employee services received in exchange for the grant of the restricted shares is recognised as an expense over the vesting period, with a corresponding credit to equity. The total amount to be expensed is determined by reference to the fair value of the granted shares measured as of the grant date less the subscription price.

At the end of each reporting period, the Group revises its estimates of the number of restricted shares that are expected to be vested. The impact of the revision of the original estimates, if any, is recognised in profit or loss, with a corresponding adjustment to equity.

2.23 Accounts payable

Accounts payable are obligations to pay for goods or services that have been acquired in the ordinary course of business from suppliers. Accounts payable are classified as current liabilities if payment is due within one year or less (or in the normal operating cycle of the business if longer). If not, they are presented as non-current liabilities.

Accounts payable are recognised initially at fair value and subsequently measured at amortised cost using the effective interest method.

2.24 Provisions

Provisions are recognised when the Group has present legal or constructive obligations as a result of past events, it is probable that an outflow of resources will be required to settle the obligation, and the amount has been reliably estimated. Where there are a number of similar obligations, the likelihood that an outflow will be required in settlement is determined by considering the class of obligations as a whole. A provision is recognised even if the likelihood of an outflow with respect to any one item included in the same class of obligations may be small (if the other recognition criteria are met).

Provisions are measured at the present value of the pre-tax amount of expenditures expected to be required to settle the obligation that reflects current market assessments of the time value of money and the risks specific to the obligation. The increase in the provision due to passage of time is recognised as interest expense.

2.25 Revenue recognition

Income is classified by the Group as revenue when it arises from the provision of services and the sale of goods in the ordinary course of the Group's business.

Revenue is recognised when a performance obligation is satisfied (i.e. when control over a product or service is transferred to the customer) at the amount of promised consideration to which the Group is expected to be entitled, excluding those amounts collected on behalf of third parties. Revenue excludes value added tax or other sales taxes and is after deduction of any trade discounts.

A performance obligation represents a good or service (or a bundle of goods or services) that is distinct or a series of distinct goods or services that are substantially the same. For contracts that contain more than one performance obligations, the Group allocates the transaction price to each performance obligation on a relative stand-alone selling price basis.

The stand-alone selling price of the distinct good or service underlying each performance obligation is determined at contract inception. It represents the price at which the Group would sell a promised good or service separately to a customer. If a stand-alone selling price is not directly observable, the Group estimates it using appropriate techniques such that the transaction price ultimately allocated to any performance obligation reflects the amount of consideration to which the Group expects to be entitled in exchange for transferring the promised goods or services to the customer.

For the year ended 31 December 2022

(All amounts in RMB millions unless otherwise stated)

2. SUMMARY OF SIGNIFICANT ACCOUNTING POLICIES (Continued)

2.25 Revenue recognition (Continued)

Where the contract contains a financing component which provides a significant financing benefit to the customer for more than twelve months, revenue is measured at the present value of the amount receivable, discounted using the discount rate that would be reflected in a separate financing transaction with the customer, and interest income is accrued separately under the effective interest method. Where the contract contains a financing component which provides a significant financing benefit to the Group, revenue recognised under that contract includes the interest expense accreted on the contract liability under the effective interest method. The Group takes advantage of the practical expedient in HKFRS 15 and does not adjust the consideration for any effects of a significant financing component if the period of financing is twelve months or less.

Control is transferred over time and revenue is recognised over time by reference to the progress towards complete satisfaction of the relevant performance obligation if one of the following criteria is met:

- the customer simultaneously receives and consumes the benefits provided by the Group's performance as the Group performs;
- the Group's performance creates or enhances an asset that the customer controls as the Group performs; or
- the Group's performance does not create an asset with an alternative use to the Group and the Group has an enforceable right to payment for performance completed to date.

Further details of the Group's revenue recognition policies are as follows:

- Voice usage and monthly fees are recognised when the services are rendered;
- Revenues from the provision of broadband and mobile data services are recognised when the services are provided to customers;
- Data and internet application service revenues, which mainly represent revenue from the provision of data storage and application, information communications technology and other internet related services, are recognised during the period of fulfillment of services obligation;
- Other value-added services revenues, which mainly represents revenue from the provision of services such as short message, cool ringtone, personalised ring, caller number display and secretarial services to subscribers etc., are recognised when services are rendered;
- Interconnection fees, which represent revenue from other domestic and foreign telecommunications operators for the use of the Group's telecommunications network, are recognised when services are rendered;

2.25 Revenue recognition (Continued)

- Revenue from transmission lines usage and associated services, which mainly represent income from offering transmission lines and customer-end equipment to customers for usage and related services, are recognised upon fulfillment of services obligation over the respective usage and service period;
- Standalone sales of telecommunications products, which mainly represent handsets and accessories, and telecommunications equipment, are recognised when control has been transferred to the buyers;
- The Group offers preferential packages to customers which include bundle sale of mobile handsets and provision of services. The total contract consideration of such preferential packages is allocated to service revenue and sales of handsets based on their standalone selling prices. Revenue relating to the sale of handset is recognised when the title is passed to the customer whereas service revenue is recognised based upon the actual usage of telecommunications services.

In general, revenue from rendering of telecommunication services are recognised over-time during the period of fulfillment of services obligation using output method, whereas revenue from sales of handsets and other telecommunications equipment are treated as separate performance obligations, are recognised at a point in time.

When another party is involved in providing goods or services to a customer, the Group determines whether the nature of its promise is a performance obligation to provide the specified goods or services itself (i.e. the Group is a principal) or to arrange for those goods or services to be provided by the other party (i.e. the Group is an agent).

The Group is a principal if it controls the specified good or service before that good or service is transferred to a customer.

The Group is an agent if its performance obligation is to arrange for the provision of the specified good or service by another party. In this case, the Group does not control the specified good or service provided by another party before that good or service is transferred to the customer. When the Group acts as an agent, it recognises revenue in the amount of any fee or commission to which it expects to be entitled in exchange for arranging for the specified goods or services to be provided by the other party.

2.26 Interest income

Interest income from deposits in banks or other financial institutions is recognised on a time proportion basis, using the effective interest method. For financial assets measured at amortised cost that are not credit-impaired, the effective interest rate is applied to the gross carrying amount of the asset. For credit impaired financial assets, the effective interest rate is applied to the amortised cost of the asset.

2.27 Dividend income

Dividend income is recognised when the right to receive payment is established.

For the year ended 31 December 2022 (All amounts in RMB millions unless otherwise stated)

2. SUMMARY OF SIGNIFICANT ACCOUNTING POLICIES (Continued)

2.28 Lease

At inception of a contract, the Group assesses whether the contract is, or contains, a lease. A contract is, or contains, a lease if the contract conveys the right to control the use of an identified asset for a period of time in exchange for consideration. Control is conveyed where the customer has both the right to direct the use of the identified asset and to obtain substantially all of the economic benefits from that use.

(a) As a lessee

At inception or on reassessment of a contract that contains a lease component, the Group allocates the consideration in the contract to each lease and non-lease component on the basis of their relative stand-alone prices.

At the lease commencement date, the Group recognises a right-of-use asset and a lease liability, except for short-term leases of primarily computers and office furniture that have a lease term of 12 months or less and do not contain a purchase option and leases of low-value assets. When the Group enters into a lease in respect of a low-value asset, the Group decides whether to capitalise the lease on a lease-by-lease basis. The lease payments associated with those leases which are not capitalised are recognised as an expense on a systematic basis over the lease term.

Where the lease is capitalised, the lease liability is initially recognised at the present value of the lease payments payable over the lease term, discounted using the interest rate implicit in the lease or, if that rate cannot be readily determined, using a relevant incremental borrowing rate. After initial recognition, the lease liability is adjusted by interest accretion and lease payments. Variable lease payments that do not depend on an index or rate are not included in the measurement of the lease liability and hence are charged to profit or loss in the accounting period in which they are incurred.

The right-of-use asset recognised when a lease is capitalised is initially measured at cost, which comprises the initial amount of the lease liability plus any lease payments made at or before the commencement date, and any initial direct costs incurred. Where applicable, the cost of the right-of-use assets also includes an estimate of costs to dismantle and remove the underlying asset or to restore the underlying asset or the site on which it is located, discounted to their present value, less any lease incentives received. The right-of-use asset is subsequently stated at cost less accumulated depreciation and impairment losses (see Note 2.13). Right-of-use assets are subsequently depreciated using the straight-line method from the commencement date to the earlier of the end of the useful life of the right-of-use asset or the end of the lease term. The estimated useful lives of right-of-use assets are determined on the same basis as those of property, plant and equipment.

The lease liability is remeasured when there is a change in future lease payments arising from a change in an index or rate, or there is a change in the Group's estimate of the amount expected to be payable under a residual value guarantee, or there is a change arising from the reassessment of whether the Group will be reasonably certain to exercise a purchase, extension or termination option. When the lease liability is remeasured in this way, a corresponding adjustment is made to the carrying amount of the right-of-use asset, or is recorded in profit or loss if the carrying amount of the right-of-use asset has been reduced to zero.

2.28 Lease (Continued)

(a) As a lessee (Continued)

The lease liability is also remeasured when there is a change in the scope of a lease or the consideration for a lease that is not originally provided for in the lease contract ("lease modification") that is not accounted for as a separate lease. In this case the lease liability is remeasured based on the revised lease payments and lease term using a revised discount rate at the effective date of the modification.

The Group accounts for the remeasurement of lease liabilities by making corresponding adjustments to the relevant right-of-use asset.

In the consolidated statement of financial position, the current portion of long-term lease liabilities is determined as the present value of contractual payments that are due to be settled within twelve months after the reporting period. The Group presents right-of-use assets and lease liabilities separately in the consolidated statement of financial position.

(b) As a lessor

When the Group acts as a lessor, it determines at lease inception whether each lease is a finance lease or an operating lease. A lease is classified as a finance lease if it transfers substantially all the risks and rewards incidental to the ownership of an underlying assets to the lessee. If this is not the case, the lease is classified as an operating lease.

When a contract contains lease and non-lease components, the Group allocates the consideration in the contract to each component on a relative stand-alone selling price basis. The rental income from operating leases is recognised in profit or loss in equal instalments over the periods covered by the lease term, except where an alternative basis is more representative of the pattern of benefits to be derived from the use of the lease dasset. Lease incentives granted are recognised in profit or loss as an integral part of the aggregate net lease payments receivable. Variable lease payments that do not depend on an index or a rate are recognised as income in the accounting period in which they are earned.

When the Group is an intermediate lessor, the sub-leases are classified as a finance lease or as an operating lease with reference to the right-of-use asset arising from the head lease. If the head lease is a short-term lease to which the Group applies the exemption described in Note 2.28(a), then the Group classifies the sub-lease as an operating lease.

2.29 Borrowing costs

Borrowing costs are expensed as incurred, except for interest directly attributable to the acquisition, construction or production of an asset that necessarily takes a substantial period of time to get ready for its intended use, in which case they are capitalised as part of the cost of that asset. Capitalisation of borrowing costs commences when expenditures for the asset and borrowing costs are being incurred and the activities to prepare the asset for its intended use are in progress. Borrowing costs are capitalised up to the date when substantially all the activities necessary to prepare the project is completed and ready for its intended use.

For the year ended 31 December 2022

(All amounts in RMB millions unless otherwise stated)

2. SUMMARY OF SIGNIFICANT ACCOUNTING POLICIES (Continued)

2.29 Borrowing costs (Continued)

To the extent that funds are borrowed specifically for the purpose of obtaining a qualifying asset, the amount of borrowing costs eligible for capitalisation is determined at the actual borrowing costs incurred on that borrowing during the period less any investment income on the temporary investment of those borrowings.

To the extent that funds are borrowed generally and used for the purpose of obtaining a qualifying asset, the amount of borrowing costs eligible for capitalisation is determined by applying a capitalisation rate to the expenditures on that asset. The capitalisation rate is the weighted average of the borrowing costs applicable to the borrowings of the Group that are outstanding during the period, other than borrowings made specifically for the purpose of obtaining a qualifying asset. The amount of borrowing costs capitalised during a period does not exceed the amount of borrowing costs incurred during that period. Other borrowing costs are recognised as expenses when incurred.

2.30 Taxation

(a) Current income tax

The current income tax charge is calculated on the basis of the tax laws enacted or substantially enacted at the statement of financial position date in the jurisdictions where the Company and its subsidiaries operate and generate taxable income. Management periodically evaluates positions taken in tax returns with respect to situations in which applicable tax regulation is subject to interpretation and establishes provisions where appropriate on the basis of the amount expected to be paid to the tax authorities.

(b) Deferred income tax

Deferred tax assets and liabilities arise from deductible and taxable temporary differences respectively, being the differences between the carrying amounts of assets and liabilities for financial reporting purposes and their tax bases. Deferred tax assets also arise from unused tax losses and unused tax credits.

Apart from certain limited exceptions, all deferred tax liabilities, and all deferred tax assets to the extent that it is probable that future taxable profits will be available against which the asset can be utilised, are recognised. Future taxable profits that may support the recognition of deferred tax assets arising from deductible temporary differences include those that will arise from the reversal of existing taxable temporary differences, provided those differences relate to the same taxation authority and the same taxable entity, and are expected to reverse either in the same period as the expected reversal of the deductible temporary difference or in periods into which a tax loss arising from the deferred tax asset can be carried back or forward. The same criteria are adopted when determining whether existing taxable temporary differences are taken into account if they relate to the same taxation authority and the same taxable entity, and are expected to reverse in a period, or periods, in which the tax loss or credit can be utilised.

2.30 Taxation (Continued)

(b) Deferred income tax (Continued)

The limited exceptions to recognition of deferred tax assets and liabilities are those temporary differences arising from goodwill not deductible for tax purposes, the initial recognition of assets or liabilities that affect neither accounting nor taxable profit (provided they are not part of a business combination), and temporary differences relating to investments in subsidiaries to the extent that, in the case of taxable differences, the Group controls the timing of the reversal and it is probable that the differences will not reverse in the foreseeable future, or in the case of deductible differences, unless it is probable that they will reverse in the future.

The carrying amount of a deferred tax asset is reviewed at the end of each reporting period and is reduced to the extent that it is no longer probable that sufficient taxable profits will be available to allow the related tax benefit to be utilised. Any such reduction is reversed to the extent that it becomes probable that sufficient taxable profits will be available.

Deferred tax assets and liabilities are offset when there is a legally enforceable right to set off current tax assets against current tax liabilities and when they relate to income taxes levied to the same taxable entity by the same taxation authority.

Current and deferred income tax are recognised in profit or loss, except when they relate to items that are recognised in other comprehensive income or directly in equity, in which case, the current and deferred income tax are also recognised in other comprehensive income or directly in equity respectively. Where current tax or deferred tax arises from the initial accounting for a business combination, the tax effect is included in the accounting for the business combination.

2.31 Dividend distribution

Dividend distribution to the Company's shareholders is recognised as a liability in the period in which the dividends are approved by the Company's shareholders.

2.32 Research and development expenditure

Expenditure on research activities is recognised as an expense in the period in which it is incurred. An internallygenerated intangible asset arising from development activities (or from the development phase of an internal project) is recognised if, and only if, all of the following have been demonstrated:

- the technical feasibility of completing the intangible asset so that it will be available for use or sale;
- the intention to complete the intangible asset and use or sell it;
- the ability to use or sell the intangible asset;
- how the intangible asset will generate probable future economic benefits;

For the year ended 31 December 2022

(All amounts in RMB millions unless otherwise stated)

2. SUMMARY OF SIGNIFICANT ACCOUNTING POLICIES (Continued)

2.32 Research and development expenditure (Continued)

- the availability of adequate technical, financial and other resources to complete the development and to use or sell the intangible asset; and
- the ability to measure reliably the expenditure attributable to the intangible asset during its development.

The amount initially recognised for internally-generated intangible asset is the sum of the expenditure incurred from the date when the intangible asset first meets the recognition criteria listed above. Where no internally-generated intangible asset can be recognised, development expenditure is recognised as an expense in the period in which it is incurred.

For the year ended 31 December 2022, research and development expenditure recognised as expense in the consolidated statement of income was RMB6,836 million (2021: RMB4,792 million).

2.33 Contingent liabilities and contingent assets

A contingent liability is a possible obligation that arises from past events and whose existence will only be confirmed by the occurrence or non-occurrence of one or more uncertain future events not wholly within the control of the Group. It can also be a present obligation arising from past events that is not recognised because it is not probable that outflow of economic resources will be required or the amount of obligation cannot be measured reliably.

A contingent liability is not recognised but is disclosed in the notes to the financial statements. When a change in the probability of an outflow of economic resources occurs so that outflow is probable, the liability will then be recognised as a provision.

A contingent asset is a possible asset that arises from past events and whose existence will be confirmed only by the occurrence or non-occurrence of one or more uncertain future events not wholly within the control of the Group.

A contingent asset is not recognised but is disclosed in the notes to the financial statements when an inflow of economic benefits is probable. When an inflow is virtually certain, an asset is recognised.

2.34 Earnings per Share

Basic earnings per share is computed by dividing the profit attributable to equity shareholders of the Company by the weighted average number of ordinary shares outstanding during the year.

Diluted earnings per share is computed by dividing the profit attributable to equity shareholders of the Company by the weighted average number of ordinary shares outstanding during the year, after adjusting for the effects of the dilutive potential ordinary shares.

2.35 Related parties

- (a) A person, or a close member of that person's family, is related to the Group if that person:
 - (i) has control or joint control over the Group;
 - (ii) has significant influence over the Group; or
 - (iii) is a member of the key management personnel of the Group or the Group's parent.
- (b) An entity is related to the Group if any of the following conditions applies:
 - The entity and the Group are members of the same group (which means that each parent, subsidiary and fellow subsidiary is related to the others);
 - One entity is an associate or joint venture of the other entity (or an associate or joint venture of a member of a group of which the other entity is a member);
 - (iii) Both entities are joint ventures of the same third party;
 - (iv) One entity is a joint venture of a third entity and the other entity is an associate of the third entity;
 - The entity is a post-employment benefit plan for the benefit of employees of either the Group or an entity related to the Group;
 - (vi) The entity is controlled or jointly controlled by a person identified in (a); or
 - (vii) A person identified in (a)(i) has significant influence over the entity or is a member of the key management personnel of the entity (or of a parent of the entity).

Close members of the family of a person are those family members who may be expected to influence, or be influenced by, that person in their dealings with the entity.

For the year ended 31 December 2022

(All amounts in RMB millions unless otherwise stated)

3. FINANCIAL RISK MANAGEMENT AND FAIR VALUES OF FINANCIAL INSTRUMENTS

3.1 Financial risk factors

The Group's operating activities expose it to a variety of financial risks: market risk (including foreign currency risk, price risk, cash flow and fair value interest rate risk), credit risk and liquidity risk. The Group's overall risk management program focuses on the unpredictability of financial markets and seeks to minimise potential adverse effects on the Group's financial performance.

Financial risk management is carried out by the Group's headquarter, following the overall direction determined by the Executive Directors of the Company. The Group's headquarter identifies and evaluates financial risks in close cooperation with the Group's operating units.

(a) Market risk

(i) Foreign exchange risk

The Group's major operational activities are carried out in Mainland China and a majority of the transactions are denominated in RMB. The Group is exposed to foreign exchange risk arising from various currency exposures, primarily with respect to United States dollars ("US dollars"), Hong Kong dollars ("HK dollars" or "HKD") and European dollars ("Euro"). Exchange risk mainly exists with respect to the financial assets and financial liabilities denominated in foreign currencies including balances with international carriers, cash and cash equivalents.

The Group's headquarter is responsible for monitoring the amount of monetary assets and liabilities denominated in foreign currencies. From time to time, the Group may consider entering into forward exchange contracts or currency swap contracts to mitigate the foreign exchange risk. During the years of 2022 and 2021, the Group had not entered into any forward exchange contracts or currency swap contracts.

The following table details the Group's exposure at the end of the reporting period to currency risk arising from recognised assets or liabilities denominated in a currency other than the functional currency of the entity to which they relate and have been translated to RMB at the applicable rates quoted by the PBOC as at 31 December 2022 and 2021.

3. FINANCIAL RISK MANAGEMENT AND FAIR VALUES OF FINANCIAL INSTRUMENTS (Continued)

- 3.1 Financial risk factors (Continued)
 - (a) Market risk (Continued)
 - (i) Foreign exchange risk (Continued)

Original currency		RMB			
currency		RIVID	Original		RMB
	Exchange	equivalent	currency	Exchange	equivalent
millions	rate	millions	millions	rate	millions
	0.00		07	0.00	70
					79
					3,743
					128
19			108		6
—	8.39		—	8.61	2
28	5.18	147	8	4.72	40
-	4.71	2	1	4.62	3
		5.4.4			4.004
		5,141			4,001
_	0.89		1	0.82	1
112	6.96	780	166	6.38	1,058
2	7.42	15	2	7.22	14
1,396	0.05	73	70	0.06	4
2	8.39	17	9	8.61	77
26	5.18	135	31	4.72	146
7	4.71	33	2	4.62	9
		1,053			1,309
0.43	7.49	4 04 0	0.77	7.00	4 700
217	7.42	1,613	247	7.22	1,786
		7 807			7,096
	- 112 1,396 2 26	692 6.96 19 7.42 19 0.05 - 8.39 28 5.18 - 4.71 - 0.89 112 6.96 2 7.42 1,396 0.05 2 8.39 26 5.18 7 4.71	$\begin{array}{c ccccccccccccccccccccccccccccccccccc$	$\begin{array}{c ccccccccccccccccccccccccccccccccccc$	$\begin{array}{c ccccccccccccccccccccccccccccccccccc$

For the year ended 31 December 2022

(All amounts in RMB millions unless otherwise stated)

3. FINANCIAL RISK MANAGEMENT AND FAIR VALUES OF FINANCIAL INSTRUMENTS (Continued)

- 3.1 Financial risk factors (Continued)
 - (a) Market risk (Continued)
 - (i) Foreign exchange risk (Continued)

2022				2021	
Original		RMB	Original		RMB
currency	Exchange	equivalent	currency	Exchange	equivalent
millions	rate	millions	millions	rate	millions
25	6.96	171	28	6.38	178
1	7.42	11	2	7.22	14
		182			192
400	0.89	357	_	0.82	_
61	6.96	425	46	6.38	293
1	7.42		1	7.22	7
-	0.05		155	0.06	9
1	8.39	8	_	8.61	_
6	5.18	31	_	4.72	
		828			309
		1 010			501
	currency millions 25 1 400 61 1 - 1	Original currency millions Exchange rate 25 6.96 1 7.42 400 0.89 61 6.96 1 7.42 - 0.05 1 8.39	Original currency Exchange Exchange rate RMB equivalent millions 25 6.96 171 1 7.42 11 25 6.96 171 1 7.42 11 400 0.89 357 61 6.96 425 1 7.42 7 0.05 1 1 8.39 8 6 5.18 31	Original currency millionsRMB Exchange equivalent millionsOriginal currency millions256.961712817.4211217.421124000.89357616.964254617.4271-0.0518.39865.183182888	Original currency Exchange Exchange RMB equivalent millions Original currency Exchange millions 25 6.96 171 28 6.38 1 7.42 11 2 7.22 11 7.42 11 2 7.22 12 7.42 11 2 7.22 13 7.42 11 2 7.22 14 7.42 11 2 7.22 15 0.06 425 46 6.38 1 7.42 7 1 7.22 1 7.42 7 1 7.22 1 7.42 7 1 7.22 1 7.42 7 1 7.22 1 8.39 8 - 8.61 1 8.39 81 - 4.72 828 81 - 4.72 4.72

The Group did not have and does not believe it will have any difficulties in exchanging its foreign currency cash into RMB at the exchange rates quoted by the PBOC.

As at 31 December 2022, if RMB had strengthened/weakened by 10% against foreign currencies, primarily with respect to US dollars, HK dollars, Euro, JPY, GBP, SGD and AUD, while all other variables are held constant, the effect on profit after tax would be approximately RMB389 million (2021: approximately RMB361 million) for cash and cash equivalents, accounts receivable, borrowings and accounts payable denominated in foreign currencies, and the effect on other comprehensive income would be approximately RMB161 million (2021: approximately RMB179 million) for financial assets denominated in foreign currency, which were recorded in FVOCI.

3. FINANCIAL RISK MANAGEMENT AND FAIR VALUES OF FINANCIAL INSTRUMENTS (Continued)

- 3.1 Financial risk factors (Continued)
 - (a) Market risk (Continued)

(ii) Price risk

The Group is exposed to equity securities price risk because investments held by the Group are classified in the consolidated statement of financial position as financial assets measured at FVOCI (non-recycling) or FVPL.

The financial assets measured at FVOCI (non-recycling) comprise primarily equity securities of Telefónica S.A. ("Telefónica"). As at 31 December 2022, if the share price of Telefónica had increased/decreased by 10%, while the exchange rate of RMB against Euro is held constant, the effect on other comprehensive income, would be approximately RMB161 million (2021: approximately RMB179 million). The financial assets measured at FVPL comprise primarily equity securities of certain PRC listed companies. As at 31 December 2022, if the price of the respective listed equity securities had increased/ decreased by 10%, the effect on profit after tax would be approximately RMB7 million (2021: approximately RMB7 million).

(iii) Cash flow and fair value interest rate risk

The Group's interest-bearing assets are mainly represented by bank deposits and debt securities measured at FVOCI (recycling). Management does not expect the changes in market deposit interest rates will have significant impact on the financial statements as the assets are mainly short-term in nature and the interest involved will not be significant.

The Group's interest rate risk mainly arises from interest-bearing borrowings including bank loans, commercial papers, promissory notes, corporate bonds, related party loans and lease liabilities. Borrowings issued at floating rates expose the Group to cash flow interest rate risk. Borrowings issued at fixed rates expose the Group to fair value interest rate risk upon renewal. The Group determines the amount of its fixed rate or floating rate borrowings depending on the prevailing market conditions. During the years of 2022 and 2021, the Group's borrowings were mainly at fixed rates and were mainly denominated in RMB.

Increases in interest rates will increase the cost of new borrowings and the interest expense with respect to the Group's outstanding floating rate borrowings, and therefore could have a material adverse effect on the Group's financial position. Management continuously monitors the interest rate position of the Group and makes decisions with reference to the latest market conditions. From time to time, the Group may enter into interest rate swap agreements to mitigate its exposure to interest rate risks in connection with the floating rate borrowings, although the Group did not consider it was necessary to do so in the years of 2022 and 2021.

As at 31 December 2022, the Group had approximately RMB12,598 million (2021: approximately RMB13,410 million) of long-term floating rate borrowings and short-term borrowings and approximately RMB51,562 million (2021: approximately RMB28,551 million) of long-term fixed rate borrowings and lease liabilities.

For the year ended 31 December 2022

(All amounts in RMB millions unless otherwise stated)

3. FINANCIAL RISK MANAGEMENT AND FAIR VALUES OF FINANCIAL INSTRUMENTS (Continued)

- 3.1 Financial risk factors (Continued)
 - (a) Market risk (Continued)
 - (iii) Cash flow and fair value interest rate risk (Continued)

For the year ended 31 December 2022, if interest rates on the long-term floating rate borrowings and short-term borrowings had increased/decreased 50 basic points while all other variables are held constant, the effect on profit after tax is approximately RMB47 million (2021: approximately RMB50 million).

(b) Credit risk

Credit risk refers to the risk that a counterparty will default on its contractual obligations resulting in a financial loss to the Group. Credit risk is managed on a group basis. Credit risk arises from cash and cash equivalents and short-term bank deposits with banks, as well as credit exposures to major corporate customers, individual subscribers and general corporate customers, related parties and other telecommunications operators.

To limit exposure to credit risk relating to cash and cash equivalents and short-term bank deposits, the Group primarily places cash and cash equivalents and short-term bank deposits only with large state-owned financial institutions in the PRC and other banks with acceptable credit ratings. Therefore, the Group expects that there is no significant credit risk and does not expect that there will be any significant losses from non-performance by these counterparties.

In addition, the Group has no significant concentrations of credit risk with respect to individual subscribers and corporate customers. The Group has policies to limit the credit exposure on receivables for services and sales of mobile handsets. The Group assesses the credit quality of all its customers and sets credit limits on them by taking into account their financial position, the availability of guarantee from third parties, their credit history and other factors such as current market conditions. The normal credit period granted by the Group to individual subscribers and general corporate customers is 30 days from the date of billing unless they meet certain specified credit assessment criteria. For major corporate customers, the credit period granted by the Group is based on the service contract terms, normally not exceeding 1 year. The utilisation of credit limits and settlement pattern of customers are regularly monitored by the Group. In respect of other receivables, individual credit evaluations are performed on all counterparties requiring credit over a certain amount. These evaluations focus on the counterparties' past history of making payments when due and current ability to pay, and take into account information specific to the counterparties as well as the economic environment in which the counterparties.

Credit risk relating to amounts due from related parties and other telecommunications operators is not considered to be significant as these companies are reputable and their receivables are settled on a regular basis.

3. FINANCIAL RISK MANAGEMENT AND FAIR VALUES OF FINANCIAL INSTRUMENTS (Continued)

3.1 Financial risk factors (Continued)

(c) Liquidity risk

Prudent liquidity risk management includes maintaining sufficient cash and availability of funds including the raising of bank loans and issuance of commercial papers, promissory notes and corporate bonds. Due to the dynamic nature of the underlying business, the Group's headquarter maintains flexibility in funding through having adequate amount of cash and cash equivalents and utilising different sources of financing when necessary.

The following tables show the undiscounted cash flows of the financial liabilities and lease liabilities (including interest expense) categorised by time from the end of the period under review to the contractual maturity date. To the extent that interest flows are floating rate, the undiscounted amount is derived based on management's best estimates at the end of the reporting period:

	Less than 1 year	Between 1 and 2 years	Between 2 and 5 years	Over 5 years	Carrying amounts
At 31 December 2022					
Long-term bank loans	388	370	719	692	1,896
Lease liabilities	12,750	11,055	28,272	1,313	48,924
Other obligations	2,497	256	872	92	3,711
Short-term bank loans	334	_	_	_	331
Commercial papers	5,083				5,025
Accounts payable and accrued liabilities	154,838				154,838
Bills payable	5,811				5,811
Amounts due to ultimate holding company	1,759		326		2,059
Amounts due to related parties	18,326				18,326
Amounts due to domestic carriers	2,125				2,125
	203,911	11,681	30,189	2,097	243,046

For the year ended 31 December 2022

(All amounts in RMB millions unless otherwise stated)

3. FINANCIAL RISK MANAGEMENT AND FAIR VALUES OF FINANCIAL INSTRUMENTS (Continued)

- 3.1 Financial risk factors (Continued)
 - (c) Liquidity risk (Continued)

		Between	Between		
	Less than	1 and	2 and	Over	Carrying
	1 year	2 years	5 years	5 years	amounts
At 31 December 2021					
Long-term bank loans	406	392	867	906	2,207
Promissory notes	1,033		_	_	1,004
Corporate bonds	2,073		_	_	2,039
Lease liabilities	12,395	4,458	5,882	1,317	22,559
Other obligations	2,519	134	17	962	3,617
Short-term bank loans	392	_	_	_	385
Commercial papers	6,894	_	_	_	6,875
Accounts payable and accrued liabilities	140,124	_	_	_	140,124
Bills payable	4,246	_	_	_	4,246
Amounts due to ultimate holding company	4,028	_	_	_	4,028
Amounts due to related parties	12,959	773	_	_	13,668
Amounts due to domestic carriers	2,262	_	_	_	2,262
	189,331	5,757	6,766	3,185	203,014

Regarding the Group's use of the going concern basis for the preparation of its financial statements, please refer to Note 2.2(a) for details.

3.2 Capital risk management

The Group's objectives when managing capital are:

- To safeguard the Group's ability to continue as a going concern in order to provide returns for shareholders and benefits for other stakeholders.
- To support the Group's stability and growth.
- To provide capital for the purpose of strengthening the Group's risk management capability.

In order to maintain or adjust the capital structure, the Group reviews and manages its capital structure actively and regularly to ensure optimal capital structure and shareholder returns, taking into account the future capital requirements of the Group and capital efficiency, prevailing and projected profitability, projected operating cash flows, projected capital expenditures and projected strategic investment opportunities.

3. FINANCIAL RISK MANAGEMENT AND FAIR VALUES OF FINANCIAL INSTRUMENTS (Continued)

3.2 Capital risk management (Continued)

The Group monitors capital on the basis of the debt-to-capitalisation ratio. This ratio is calculated as interest-bearing debts over interest-bearing debts plus total equity. Interest-bearing debts represent commercial papers, short-term bank loans, long-term bank loans, promissory notes, corporate bonds, lease liabilities, and amounts due to related parties, as shown in the consolidated statement of financial position. The interest-bearing debts do not include balance of deposits received by Finance Company from Unicom Group and its subsidiaries (as defined in Note 45.1) and an associate of RMB6,721 million and RMB50 million, respectively, as at 31 December 2022 (2021: RMB6,090 million and RMB60 million, respectively).

The Group's debt-to-capitalisation ratios are as follows:

	31 December	31 December
	2022	2021
Interest-bearing debts:		
— Short-term bank loans	331	385
— Long-term bank loans	1,528	1,835
— Commercial papers	5,025	6,875
— Lease liabilities (non-current portion)	36,429	10,415
— Amounts due to a related party	742	742
 Amounts due to ultimate holding company 	471	_
— Current portion of long-term bank loans	368	372
— Current portion of corporate bonds	-	2,039
— Current portion of promissory notes	-	1,004
- Lease liabilities (current portion)	12,495	12,144
	57,389	35,811
Total equity	343,536	333,433
Interest-bearing debts plus total equity	400,925	369,244
Debt-to-capitalisation ratio	14.3%	9.7%

3.3 Fair value estimation

Financial assets of the Group mainly include cash and cash equivalents, short-term bank deposits and restricted deposits, accounts receivable, the financial assets included in prepayments and other current assets, amounts due from ultimate holding company, related parties and domestic carriers, financial assets measured at fair value and certain other assets. Financial liabilities of the Group mainly include the financial liabilities included in accounts payable and accrued liabilities, bills payable, short-term bank loans, commercial papers, corporate bonds, promissory notes, long-term bank loans, other obligations and amounts due to ultimate holding company, related parties and domestic carriers.

For the year ended 31 December 2022

(All amounts in RMB millions unless otherwise stated)

3. FINANCIAL RISK MANAGEMENT AND FAIR VALUES OF FINANCIAL INSTRUMENTS (Continued)

- 3.3 Fair value estimation (Continued)
 - (a) Financial assets measured at fair value

The table below analyses financial instruments carried at fair value, by valuation method. The different levels have been defined as follows:

- Level 1 valuation: unadjusted quoted prices in active markets for identical assets or liabilities at the measurement date.
- Level 2 valuation: observable inputs which fail to meet Level 1, and not using significant unobservable inputs for which market data are not available.
- Level 3 valuation: fair value measured using significant unobservable inputs.

The following table presents the Group's assets that are measured at fair value as at 31 December 2022:

	Level 1	Level 2	Level 3	Total
Recurring fair value measurement:				
Equity securities measured at FVOCI (non-recycling)	1,733		114	1,847
Financial assets measured at FVPL	2,805	40	1,240	4,085
Debt securities measured at FVOCI (recycling)	17,770			17,770
Total	22,308	40	1,354	23,702

The following table presents the Group's assets that are measured at fair value as at 31 December 2021:

	Level 1	Level 2	Level 3	Total
Recurring fair value measurement:				
Equity securities measured at FVOCI (non-recycling)	1,903	—	103	2,006
Financial assets measured at FVPL	3,143	42	905	4,090
Debt securities measured at FVOCI (recycling)	26,630	—	—	26,630
Total	31,676	42	1,008	32,726

3. FINANCIAL RISK MANAGEMENT AND FAIR VALUES OF FINANCIAL INSTRUMENTS (Continued)

3.3 Fair value estimation (Continued)

(a) Financial assets measured at fair value (Continued)

The fair value of financial instruments traded in active markets is based on quoted market prices at the statement of financial position date. A market is regarded as active if quoted prices are readily and regularly available from an exchange, dealer, broker, industry group, pricing service, or regulatory agency, and those prices represent actual and regularly occurring market transactions on an arm's length basis. The quoted market price used for financial assets held by the Group is the current bid price. These instruments are included in level 1 and comprise primarily equity securities of Telefónica, debt securities issued by banks which are classified as financial assets measured at FVOCI and certain equity investments, investments in monetary funds that are classified as financial assets measured at FVPL.

During the years ended 31 December 2022 and 2021, there were no transfer between Level 1 and Level 2, or transfer into or out of Level 3. The Group's policy is to recognise transfers between levels of fair value hierarchy as at the end of the reporting period in which they occur.

(b) Fair value of financial instruments carried at other than fair value

As at 31 December 2022 and 2021, the carrying amounts, fair values and the level of fair values of the Group's long-term financial liabilities carried at amortised cost are disclosed below:

	Carrying amounts as at	Fair value as at				Carrying amounts as at	Fair value as at
	31 December	31 December	Fair val	ue measurement		31 December	31 December
	2022	2022	as at 31 December 2022 categorised into		2021	2021	
			Level 1	Level 2	Level 3		
Non-current portion of long-term bank loans Non-current portion of amounts due to ultimate	1,528	1,571		1,571		1,835	1,900
holding company	300	291	-	291	-	-	_

The fair values of the non-current portion of long-term bank loans and non-current portion of amounts due to ultimate holding company are based on the expected cash flows of principal and interests payment discounted at market rates ranging from 0.57% to 4.35% (2021: 0.57% to 4.35%) per annum.

Besides, the carrying amounts of the Group's other financial assets and liabilities carried at amortised cost approximated their fair values as at 31 December 2022 and 2021 due to the nature or short maturity of those instruments.

For the year ended 31 December 2022 (All amounts in RMB millions unless otherwise stated)

4. CRITICAL ACCOUNTING ESTIMATES AND JUDGMENTS

Estimates and judgments are continually evaluated and are based on historical experience and other factors, including expectations of future events that are believed to be reasonable under the circumstances.

The Group makes estimates and assumptions concerning the future. The resulting accounting estimates may not be equal to the related actual results. The estimates and assumptions that have a significant risk of causing a material adjustment to the carrying amounts of assets and liabilities within the next financial year are discussed below.

4.1 Depreciation on property, plant and equipment

Depreciation on the Group's property, plant and equipment is calculated using the straight-line method to allocate cost up to residual values over the estimated useful lives of the assets. The Group reviews the useful lives and residual values periodically to ensure that the method and rates of depreciation are consistent with the expected pattern of realisation of economic benefits from property, plant and equipment. The Group estimates the useful lives and residual values of property, plant and equipment based on historical experience, taking into account anticipated technological changes. If there are significant changes from previously estimated useful lives and residual values, the amount of depreciation expenses may change.

4.2 Impairment of goodwill and long-lived assets

The Group tests whether long-lived assets, including property, plant and equipment and right-of-use assets, have suffered from any impairment, in accordance with the accounting policy stated in Note 2.13. For goodwill, the impairment testing is performed annually at the end of each reporting period, in accordance with the accounting policy stated in Note 2.8. The recoverable amount of the cash-generating unit at the lowest level to which those assets belong has been determined based on a value in use calculation. Management estimates value in use based on estimated discounted pre-tax future cash flows of the cash generating unit. If there is any significant change in management's assumptions, including discount rate, the revenue growth rate or amount of operating costs in the future cash flow projection, the estimated recoverable amount of the cash-generating unit and the Group's results would be significantly affected. Such impairment losses are recognised in the consolidated statement of income. Accordingly, there will be an impact to the future results if there is a significant change in the recoverable amount of the cash-generating unit. Management uses all readily available information in determining an amount that is a reasonable approximation of recoverable amount.

No significant impairment loss on goodwill or long-lived assets was recognised for the years ended 31 December 2022 and 2021.

4.3 Allowance for ECLs

For collective assessment, management estimates ECL allowance on accounts receivable and contract assets using a provision matrix based on the Group's historical credit loss experience, and adjusted for factors that are specific to the debtors and an assessment of both the current and forecast general economic conditions at the reporting date. The Group monitored and reviewed the assumptions relating to ECL regularly. For the Group's detailed assessment of credit risk, please refer to Note 3.1(b).

5. SEGMENT INFORMATION

The Executive Directors of the Company have been identified as the CODM. Operating segments are identified on the basis of internal reports that the CODM reviews regularly in allocating resources to segments and in assessing their performances.

The CODM makes resources allocation decisions based on internal management functions and assesses the Group's business performance as one integrated business instead of by separate business lines or geographical regions. Accordingly, the Group has only one operating segment and therefore, no segment information is presented.

The Group primarily operates in Mainland China and accordingly, no geographic information is presented. No revenue from a single customer accounted for 10 percent or more of the Group's revenue in all periods presented.

6. REVENUE

Revenue from telecommunications services are subject to value-added tax ("VAT") at VAT rates applicable to various telecommunications services. The VAT rates for basic telecommunications services and value-added telecommunications services are 9% and 6%, respectively, while VAT rate for sales of telecommunications products is 13%. Basic telecommunications services include business activities for the provision of voice services, and transmission lines usage and associated services etc. Value-added telecommunications services include business activities for the provision of short message service and multimedia message service, broadband and mobile data services, and data and internet application services etc. VAT is excluded from the revenue.

Disaggregation of revenue by major services and products:

	2022	2021
Voice usage and monthly fees	21,303	22,039
Broadband and mobile data services	155,918	155,918
Data and internet application services	77,780	60,833
Other value-added services	26,170	22,444
Interconnection fees	12,947	12,542
Transmission lines usage and associated services	20,448	17,894
Other services	4,782	4,483
Total service revenue	319,348	296,153
Sales of telecommunications products	35,596	31,701
Total	354,944	327,854
Include: Revenue from contracts with customers within the scope of HKFRS 15	353,835	326,615
Revenue from other sources	1,109	1,239

For the year ended 31 December 2022

(All amounts in RMB millions unless otherwise stated)

6. REVENUE (Continued)

The Group's revenue is primarily generated from the provision of voice usage, broadband and mobile data services, data and internet application services, other value-added services, interconnection services, transmission lines usage and associated services and sale of telecommunication products. The Group bills the majority of its customers based on a fixed rate and service volume each month, and then has a right to consideration from the customers. Transaction prices that were allocated to unsatisfied performance obligations as of the end of the reporting period are expected to be recognised within one to five years when services are rendered. The Group has applied the practical expedient in paragraph 121 of HKFRS 15 and therefore the information about remaining performance obligations is not disclosed for contracts that have an original expected duration of one year or less and for those performance obligations which are satisfied as invoiced.

7. NETWORK, OPERATION AND SUPPORT EXPENSES

	Note	2022	2021
Repairs and maintenance		12,216	13,130
Power and water charges		15,088	13,806
Charges for use of network, premises, equipment and facilities	(i), (iii)	15,816	13,129
Charges for use of tower assets	(ii), (iii)	11,070	10,900
Others		2,235	2,122
		56,425	53,087

- (i) During the years ended 31 December 2022 and 2021, charges for use of network, premises, equipment and facilities mainly included the non-lease components charges and charges relating to short-term leases, leases of low-value assets and variable lease payments which are recorded in profit or loss as incurred.
- (ii) During the years ended 31 December 2022 and 2021, charges for use of tower assets included the non-lease components charges (maintenance service, certain ancillary facilities usage and other related support services charges) and variable lease payments which are recorded in profit or loss as incurred. For related party transactions with Tower Company, see Note 45.2.
- (iii) Expense relating to short-term leases, leases of low-value assets and variable lease payments not included in the measurement of lease liabilities:

	2022	2021
Expense relating to short-term leases and leases of low value assets	1,771	1,521
Variable lease payments not included in the measurement of lease liabilities*	7,243	5,660

* During the years ended 31 December 2022 and 2021, variable lease payments not included in the measurement of lease liabilities mainly included charges for use of tower assets and network, premises, equipment and facilities, which are measured based on revenue or usage and recorded in profit or loss when the event or condition that triggers those payments occurred.

8. EMPLOYEE BENEFIT EXPENSES

	Note	2022	2021
Salaries and wages		44,813	44,092
Contributions to defined contribution pension schemes		8,423	7,685
Contributions to medical insurance		3,239	3,257
Contributions to housing fund		4,174	3,750
Other housing benefits		22	24
Share-based compensation	44	55	136
		60,726	58,944

8.1 Directors' emoluments

The remuneration of each director for the year of 2022 is set out below:

Name of director	Note	Fees (RMB'000)	Salaries and allowance (RMB'000)	Bonuses paid and payable* (RMB'000)	Contributions to pension schemes (RMB'000)	Total (RMB'000)
Liu Liehong	(a)	_	364	352	140	856
Chen Zhongyue	(b)	-	591	352	140	1,083
Wang Junzhi	(C)	-	240	316	140	696
Li Yuzhuo	(d)	-	176	264	118	558
Mai Yanzhou	(e)	-	425	132	55	612
Cheung Wing Lam Linus		414				414
Wong Wai Ming		423				423
Chung Shui Ming Timpson		431				431
Law Fan Chiu Fun Fanny		397		_	_	397
		1,665	1,796	1,416	593	5,470

* In addition, according to the "Notice on the Compensation Information Disclosure of the Central Government Controlled Enterprises" (Guozifenpei [2016] No.339) (translated from《關於做好中央企業負責人薪酬信息披露工作的通知》(國資 分配[2016]339號)), certain directors were also entitled to deferred bonuses in relation to the years of 2019 to 2021. The deferred bonuses paid to Mr. Liu Liehong, Mr. Chen Zhongyue, Mr. Wang Junzhi and Mr. Mai Yanzhou were RMB74,000, RMB203,500, RMB16,600 and RMB586,000 respectively.

For the year ended 31 December 2022

(All amounts in RMB millions unless otherwise stated)

8. EMPLOYEE BENEFIT EXPENSES (Continued)

8.1 Directors' emoluments (Continued)

The remuneration of each director for the year of 2021 is set out below:

				Bonuses	Contributions	
			Salaries and	paid and	to pension	
		Fees	allowance	payable	schemes	Total
Name of director	Note	(RMB'000)	(RMB'000)	(RMB'000)	(RMB'000)	(RMB'000)
Liu Liehong	(a)	—	78	78	41	197
Wang Xiaochu	(f)	—	156	413	97	666
Chen Zhongyue	(b)	_	215	215	183	613
Wang Junzhi	(C)	_	18	18	22	58
Li Fushen	(g)	_	106	336	64	506
Zhu Kebing	(h)	_	106	300	65	471
Fan Yunjun	(i)	_	70	265	54	389
Cheung Wing Lam Linus		398	—	_	_	398
Wong Wai Ming		406	—	_	_	406
Chung Shui Ming Timpson		415	—	—	—	415
Law Fan Chiu Fun Fanny		381	_	_		381
		1,600	749	1,625	526	4,500

Notes:

- (a) Mr. Liu Liehong was appointed as executive director, chairman and chief executive officer on 3 September 2021.
- (b) Mr. Chen Zhongyue was appointed as executive director and president on 19 February 2021.
- (c) Mr. Wang Junzhi was appointed as executive director on 3 December 2021.
- (d) Ms. Li Yuzhuo was appointed as executive director and chief financial officer on 28 February 2022.
- (e) Mr. Mai Yanzhou was appointed as executive director on 28 February 2022 and resigned as executive director on 30 May 2022.
- (f) Mr. Wang Xiaochu resigned as executive director, chairman and chief executive officer on 27 August 2021.
- (g) Mr. Li Fushen resigned as executive director on 11 June 2021.
- (h) Mr. Zhu Kebing resigned as executive director on 18 June 2021.
- (i) Mr. Fan Yunjun resigned as executive director on 28 April 2021.

8. EMPLOYEE BENEFIT EXPENSES (Continued)

8.1 Directors' emoluments (Continued)During the years of 2022 and 2021, no share options were granted to the directors.

No directors waived the right to receive emoluments during the years ended 31 December 2022 and 2021.

During the years of 2022 and 2021, the Company did not incur any payment to any director for loss of office or as an inducement to any director to join the Company.

8.2 Senior management's emoluments

Of the seven (2021: seven) senior management of the Company for the year ended 31 December 2022, four (2021: three) of them are directors of the Company and their remuneration has been disclosed in Note 8.1. For the remuneration of the remaining three (2021: four) senior management, two fall within the band from RMB Nil to RMB1,000,000 and one falls within the band from RMB1,000,001 to RMB1,500,000 (2021: all fall within the band from RMB Nil to RMB1,000,000).

8.3 Five highest paid individuals

Of the five highest paid individuals for the year ended 31 December 2022, five of them are staffs and one falls within the band from RMB2,000,001 to RMB2,500,000, two fall within the band from RMB2,500,001 to RMB3,000,000, one falls within the band from RMB3,000,001 to RMB3,500,000, and one falls within the band from RMB4,000,001 to RMB4,500,000 (2021: five of them are staffs and three fall within the band from RMB3,000,001 to RMB3,500,000, and one falls within the band from RMB3,000,001 to RMB3,500,000, one falls within the band from RMB3,000,001 to RMB3,500,000 (2021: five of them are staffs and three fall within the band from RMB3,000,001 to RMB3,500,000, one falls within the band from RMB3,000,001 to RMB4,500,000.

The aggregate of the emoluments in respect of the five (2021: five) highest paid individuals are as follows:

	2022	2021
	(RMB'000)	(RMB'000)
Salaries and allowances	1,579	4,307
Bonuses paid and payable	12,334	11,893
Contributions to pension schemes	993	893
	14,906	17,093

During the years of 2022 and 2021, the Group did not incur any payment to the above five highest paid individuals for loss of office or as an inducement to these individuals to join or upon joining the Group.

For the year ended 31 December 2022

(All amounts in RMB millions unless otherwise stated)

9. COSTS OF TELECOMMUNICATIONS PRODUCTS SOLD

	2022	2021
Handsets and other telecommunication products	34,152	30,256
Others	568	427
	34,720	30,683

10. OTHER OPERATING EXPENSES

	Note	2022	2021
Impairment losses under ECL, net of reversal		6,552	2,809
Write-down of inventories		366	492
Commission and other service expenses		24,537	23,178
Advertising and promotion expenses		2,717	2,682
Internet access terminal maintenance expenses		2,267	2,053
Customer retention costs		3,370	3,203
Auditors' remuneration:			
— Audit and other assurance services		48	41
— Non-audit services		4	8
Property management fee		2,704	2,528
Office and administrative expenses		1,285	1,491
Transportation expense		786	1,460
Miscellaneous taxes and fees		1,395	1,426
Service technical support expenses		39,374	27,206
Repairs and maintenance expenses		628	783
Loss on disposal of property, plant and equipment	15	1,882	3,749
Others		5,042	4,154
		92,957	77,263

11. FINANCE COSTS

	Note	2022	2021
Finance costs:			
— Interest on bank loans repayable within 5 years		69	42
— Interest on corporate bonds, promissory notes and			
commercial papers repayable within 5 years		111	204
— Interest on lease liabilities		802	977
— Interest on related party loans repayable within 5 years		93	141
— Interest on bank loans repayable over 5 years		13	21
— Less: Amounts capitalised in CIP	15	(28)	(82
Total interest expense		1,060	1,303
— Net exchange (gain)/loss		(15)	8
- Others		50	74
		1,095	1,385

12. OTHER INCOME - NET

	2022	2021
Dividend from financial assets measured at FVOCI (non-recycling)	149	179
Government grants	872	613
Additional deduction for VAT	2,325	2,384
Investment income from debt securities measured at FVOCI (recycling)	438	850
Fair value gains/(losses) on financial assets measured at FVPL	24	(39)
Gains on disposal of financial assets measured at FVPL	72	15
Others	(30)	117
	3,850	4,119

For the year ended 31 December 2022

(All amounts in RMB millions unless otherwise stated)

13. TAXATION

Hong Kong profits tax has been provided at the rate of 16.5% (2021: 16.5%) on the estimated assessable profits for the year. Taxation on profits outside Hong Kong has been calculated on the estimated assessable profits for the year at the rates of taxation prevailing in the jurisdictions in which the Group operates. The Company's subsidiaries operate mainly in Mainland China and the applicable statutory enterprise income tax rate is 25% (2021: 25%). Taxation for certain subsidiaries in Mainland China was calculated at a preferential tax rate of 15% (2021: 15%).

	2022	2021
Provision for income tax on the estimated taxable profits for the year		
— Hong Kong	36	83
— Mainland China and other jurisdictions	3,422	2,625
Over provision in respect of prior years	(58)	(115)
	3,400	2,593
Deferred taxation	351	827
Income tax expenses	3,751	3,420

Reconciliation between actual income tax expense and accounting profit at PRC statutory tax rate:

	Note	2022	2021
Profit before income tax		20,588	17,927
Expected income tax expense at PRC statutory tax rate of 25%		5,147	4,482
Impact of different tax rates outside Mainland China		(40)	(29)
Tax effect of preferential tax rate	(i)	(155)	(259)
Additional deduction for qualified research and development costs	(i)	(662)	(333)
Tax effect of non-deductible expenses		329	503
Tax effect of non-taxable income from share of net profit of joint ventures		(398)	(362)
Tax effect of non-taxable income from share of net profit of associates		(473)	(400)
Over provision in respect of prior years		(58)	(115)
Tax effect of unused tax losses not recognised, net of utilisation	(ii)	61	(67)
Actual tax expense		3,751	3,420

13. TAXATION (Continued)

- (i) According to the PRC enterprise income tax law and its relevant regulations, entities that are qualified as High and New Technology Enterprise under the tax law are entitled to a preferential income tax rate of 15% (2021: 15%). Certain subsidiaries of the Group obtained the approval of High and New Technology Enterprise and were entitled to a preferential income tax rate of 15% (2021: 15%), and certain research and development costs of the Group's Mainland China subsidiaries are qualified for 75% for the first three quarters of 2022 and 100% for the fourth quarter of 2022 (2021: 75%) additional deduction for tax purpose.
- (ii) As at 31 December 2022, the Group did not recognise deferred tax assets in respect of tax losses amounting to approximately RMB446 million (2021: approximately RMB203 million), since it is not probable that future taxable profits will be available against which the deferred tax asset can be utilised. The tax losses can be carried forward for five to ten years from the year incurred and hence will be expired by the year of 2023 to 2032.

As at 31 December 2022, the Group did not recognise deferred tax assets in respect of fair value losses on financial assets through other comprehensive income (non-recycling) amounting to approximately RMB9,852 million (2021: approximately RMB9,679 million), since it is not probable that the related tax benefit will be realised.

	2022	2021
Net deferred tax assets after offsetting:		
— Beginning of year	271	745
— Deferred tax credited/(charged) to the consolidated statement of income	189	(474)
- Deferred tax credited to other comprehensive income	9	_
— End of year	469	271
Net deferred tax liabilities after offsetting:		
— Beginning of year	(417)	(64)
 Deferred tax charged to the consolidated statement of income 	(540)	(353)
- Deferred tax credited to other comprehensive income	7	_
— End of year	(950)	(417)

The movement of the net deferred tax assets/(liabilities) is as follows:

For the year ended 31 December 2022

(All amounts in RMB millions unless otherwise stated)

13. TAXATION (Continued)

The components of the deferred tax assets/(liabilities) recognised in the consolidated statement of financial position and the movements during the year are as follows:

Statement of income Credited to other comprehensive income	1,168 — 3,791	(47) - 1,162	(25) — 9	1,127 — 5,870	(65) — 185	(3,603) - (16,471)	(19) — 384	1,113 16 4,589	(351) 16 (481)
Credited/(charged) to the consolidated									
At 31 December 2021	2,623	1,209	34	4,743	250	(12,868)	403	3,460	(146)
Credited/(charged) to the consolidated statement of income	130	(49)	34	560	(67)	(1,769)	13	321	(827)
At 1 January 2021	2,493	1,258	_	4,183	317	(11,099)	390	3,139	681
Deferred tax arising from	Credit loss allowance	Unrecognised revaluation surplus on prepayments for the leasehold land determined under PRC regulation (Note (i))	Unused tax losses	Accruals of expenses not yet deductible for tax purpose	Unrealised profit from the transactions with Tower Company	Accelerated depreciation of property, plant and equipment (Note (iii))	Right-of-use assets/ lease liabilities	Others	Total

 The prepayments for the leasehold land were revalued for PRC tax purposes as at 31 December 2003 and 2004. However, the resulting revaluations of the prepayments for the leasehold land were not recognised under HKFRSs. Accordingly, deferred tax assets were recorded by the Group under HKFRSs.

(ii) According to "Announcement on Enterprise Income Tax Policy for Those Enterprise Involved in the Accelerated Depreciation of Property, Plant and Equipment" (Caishui [2014] No.75) issued by the MOF and the State Taxation Administration ("STA") of the PRC, starting from 2014, the Group's property, plant and equipment that comply with this tax policy are allowed to be depreciated under the accelerated depreciation method, or fully deducted for tax purpose in the year of purchase. Temporary differences arise from the different useful lives under tax basis and accounting basis have been recorded as deferred tax liabilities.

14. EARNINGS PER SHARE

Basic earnings per share for the years ended 31 December 2022 and 2021 were computed by dividing the profit attributable to equity shareholders of the Company by the weighted average number of ordinary shares outstanding during the years.

Diluted earnings per share for the years ended 31 December 2022 and 2021 were computed by dividing the profit attributable to equity shareholders of the Company by the weighted average number of ordinary shares outstanding during the years, after adjusting for the effects of the dilutive potential ordinary shares. There were no dilutive potential ordinary shares for the years ended 31 December 2022 and 2021.

14. EARNINGS PER SHARE (Continued)

The following table sets forth the computation of basic and diluted earnings per share:

	2022	2021
Numerator (in RMB millions):		
Profit attributable to equity shareholders of the Company used in computing		
basic/diluted earnings per share	16,745	14,368
Denominator (in millions):		
Number of ordinary shares outstanding used in computing		
basic/diluted earnings per share	30,598	30,598
Basic/Diluted earnings per share (in RMB)	0.55	0.47

15. PROPERTY, PLANT AND EQUIPMENT

The movements of property, plant and equipment for the years ended 31 December 2022 and 2021 are as follows:

	2022							
	Buildings	Tele- communications equipment	Office furniture, fixtures, motor vehicles and other equipment	Leasehold improvements	CIP	Total		
Cost:								
Beginning of year	78.179	831,045	19.825	3.336	43,411	975,796		
Additions	23	553	455	66	72,329	73,426		
Transfer from CIP	1,573	56,007	1,323	257	(59,160)			
Transfer to other assets					(7,959)	(7,959)		
Disposals	(491)	(59,885)	(1,948)	(566)	(41)	(62,931)		
End of year	79,284	827,720	19,655	3,093	48,580	978,332		
Accumulated depreciation and								
impairment:								
Beginning of year	(41,674)	(561,526)	(15,008)	(2,418)	(139)	(620,765)		
Charge for the year	(2,707)	(60,279)	(1,299)	(302)	(2)	(64,589)		
Disposals	408	56,927	1,710	369	41	59,455		
End of year	(43,973)	(564,878)	(14,597)	(2,351)	(100)	(625,899)		
Net book value:								
End of year	35,311	262,842	5,058	742	48,480	352,433		
Beginning of year	36,505	269,519	4,817	918	43,272	355,031		

For the year ended 31 December 2022

(All amounts in RMB millions unless otherwise stated)

15. PROPERTY, PLANT AND EQUIPMENT (Continued)

			202	21		
			Office furniture,			
		Tele-	fixtures, motor			
		communications	vehicles and	Leasehold		
	Buildings	equipment	other equipment	improvements	CIP	Tota
Cost:						
Beginning of year	76.658	841,394	20,255	3.701	48,251	990,259
Additions	30	903	468	299	67,870	69,570
Transfer from CIP	2,001	62,370	1,165	208	(65,744)	
Transfer to other assets	2,001	02,370	1,105		(6,966)	(6,966
Disposals	(510)	(73,622)	(2,063)	(872)		(77,067
End of year	78,179	831,045	19,825	3,336	43,411	975,796
Accumulated depreciation and						
impairment:						
Beginning of year	(39,243)	(568,173)	(15,641)	(2,908)	(107)	(626,072
Charge for the year	(2,822)	(61,346)	(1,279)	(340)	(32)	(65,819
Disposals	391	67,993	1,912	830	—	71,126
End of year	(41,674)	(561,526)	(15,008)	(2,418)	(139)	(620,765
Net book value:						
End of year	36,505	269,519	4,817	918	43,272	355,031
Beginning of year	37,415	273,221	4,614	793	48,144	364,187

For the year ended 31 December 2022, interest expense of approximately RMB28 million (2021: approximately RMB82 million) was capitalised in CIP. The capitalised borrowing rate represents the cost of capital for raising the related borrowings and varied from 2.29% to 2.71% for the year ended 31 December 2022 (2021: 2.01% to 3.48%).

Mainly as a result of the Group's ongoing modification of its telecommunications network and following subscribers' voluntarily cross network migration progress, the Group disposed certain property, plant and equipment with carrying amounts of RMB3,476 million (2021: RMB5,899 million) for consideration of RMB1,594 million (2021: RMB2,150 million) for the year ended 31 December 2022, resulting in a net loss of approximately RMB1,882 million for the year ended 31 December 2022 (2021: approximately RMB3,749 million).

In 2022, the Group adjusted the residual value of certain optical cable assets from 3% to 0% due to the increasing removal costs and decreasing recycling value. The change was accounted for as a change in accounting estimate in accordance with HKAS 8, "Accounting Policies, Changes in Accounting Estimates and Errors" effect from 1 December 2022 using the prospective application method. The depreciation and amortisation for the year ended 31 December 2022 increased by approximately RMB2,350 million as a result of the aforesaid changes in accounting estimates.

16. RIGHT-OF-USE ASSETS

		2022								
		Tele-								
		communications								
	Buildings	equipment	Land use rights	Others	Total					
Cost:										
Beginning of year	15,840	44,930	13,971	1,337	76,078					
Additions	4,876	34,478	248	643	40,245					
Disposals	(2,274)	(850)	(221)	(88)	(3,433)					
End of year	18,442	78,558	13,998	1,892	112,890					
Accumulated depreciation and impairment:										
Beginning of year	(8,104)	(29,691)	(5,037)	(380)	(43,212)					
Charge for the year	(3,806)	(8,788)	(300)	(542)	(13,436)					
Disposals	2,137	728	32	88	2,985					
End of year	(9,773)	(37,751)	(5,305)	(834)	(53,663)					
Net book value:										
End of year	8,669	40,807	8,693	1,058	59,227					
Beginning of year	7,736	15,239	8,934	957	32,866					

For the year ended 31 December 2022

(All amounts in RMB millions unless otherwise stated)

16. RIGHT-OF-USE ASSETS (Continued)

			2021						
		Tele-							
	с	communications							
	Buildings	equipment	Land use rights	Others	Total				
Cost:									
Beginning of year	15,867	42,456	13,709	1,133	73,165				
Additions	4,062	3,511	330	338	8,241				
Disposals	(4,089)	(1,037)	(68)	(134)	(5,328				
End of year	15,840	44,930	13,971	1,337	76,078				
Accumulated depreciation and impairment:									
Beginning of year	(8,197)	(21,898)	(4,802)	(308)	(35,205				
Charge for the year	(3,677)	(8,563)	(280)	(206)	(12,726				
Disposals	3,770	770	45	134	4,719				
End of year	(8,104)	(29,691)	(5,037)	(380)	(43,212				
Net book value:									
End of year	7,736	15,239	8,934	957	32,866				
Beginning of year	7,670	20,558	8,907	825	37,960				

Details of total cash outflow for leases and the maturity analysis of lease liabilities are set out in Note 36.

On 13 December 2022, the Board of Directors of the Company approved CUCL and Tower Company to sign the commercial pricing agreement and the service agreement, which constituted a lease modification under HKFRS 16, "Leases". In accordance with HKFRS 16, the lease liabilities are remeasured based on the lease term of the modified lease by discounting the revised lease payments using revised discount rates at the effective date of the modification. The Group recognised an increase in lease liabilities amounting to approximately RMB31.0 billion and a corresponding adjustment to the carrying amount of the right-of-use assets. Details of this transaction are set out in Note 45.

17. GOODWILL

Goodwill arising from the acquisitions of Unicom New Century Telecommunications Co., Ltd. and Unicom New World Telecommunications Co., Ltd. by the Group in 2002 and 2003, respectively, represented the excess of the purchase consideration over the Group's share of the fair values of the separately identifiable net assets acquired prior to the adoption of AG 5 in 2005.

Goodwill is allocated to the Group's cash-generating unit (the "CGU"). The recoverable amount of the CGU with goodwill is determined based on value in use calculations. These calculations use pre-tax cash flow projections for 5 years based on financial budgets approved by management, and extrapolated using a steady 1% growth rate (2021: 1%), the applicable discount rate of 11% (2021: 11%). Management determined expected growth rate and operating results based on past performance and its expectations in relation to market developments. The discount rate used is pre-tax and reflects specific risks relating to the CGU. Based on management's assessment results, there was no impairment of goodwill as at 31 December 2022 and 2021, any reasonably possible change in the assumptions used in the calculation of recoverable amount would not result in impairment losses.

18. INVESTMENTS IN SUBSIDIARIES

As at 31 December 2022, the details of the Company's subsidiaries are as follows:

	Place and date of incorporation/ establishment and nature of	Percentage of equity interests held		Particular of issued share	Principal activities and
Name	legal entity	Direct	Indirect	capital/paid up capital	place of operation
CUCL	The PRC, 21 April 2000, limited liability company	100%	_	RMB213,044,797,828	Telecommunications operation in the PRC
China Unicom Global Limited	Hong Kong, 29 May 2015, limited company	100%	-	HKD2,625,097,491	Investment holding
China Unicom (Hong Kong) Operations Limited	Hong Kong, 24 May 2000, limited company	_	100%	HKD1,510,100,000	Telecommunications service in Hong Kong
China Unicom (Americas) Operations Limited	USA, 24 May 2002, limited company	_	100%	5,000 shares, USD100 each	Telecommunications service in the USA
China Unicom (Europe) Operations Limited	The United Kingdom, 8 November 2006, limited company	_	100%	4,861,000 shares, GBP1 each	Telecommunications operation in the United Kingdom
China Unicom (Japan) Operations Corporation	Japan, 25 January 2007, limited company	_	100%	1,000 shares, JPY366,000 each	Telecommunications operation in Japan
China Unicom (Singapore) Operations Pte Limited	Singapore, 5 August 2009, limited company	_	100%	80,000,000 shares, RMB1 each	Telecommunications operation in Singapore
China Unicom (South Africa) Operations (Pty) Limited	South Africa, 19 November 2012, limited liability company	_	100%	200 shares in total: 100 shares, ZAR1 each; 100 shares, ZAR512,063.34 each	Telecommunications operation in South Africa

For the year ended 31 December 2022

(All amounts in RMB millions unless otherwise stated)

18. INVESTMENTS IN SUBSIDIARIES (Continued)

	Place and date of incorporation/ establishment and nature of	Percent equity inte	•	Particular of issued share	Principal activities and	
Vame	legal entity	Direct	Indirect		place of operation	
China Unicom (MYA) Operations Company Limited	The Republic of the Union of Myanmar ("Myanmar"), 7 June 2013, limited liability company	-	100%	2,150,000 shares, USD1 each	Communications relevant services in Myanmar	
China Unicom (Australia) Operations Pty Limited	Australia, 27 May 2014, limited liability company	_	100%	17,685,920 shares, AUD1 each	Telecommunications operation in Australia	
China Unicom (Russia) Operations Limited Liability Company	Russia, 28 December 2016, limited liability company	_	100%	RUB127,435,000	Telecommunications servi in Russia	
China Unicom (Brazil) Telecommunications Limited	Brazil, 23 June 2016, limited liability company	_	100%	R\$21,165,840	Telecommunications servi in Brazil	
China Unicom (Brazil) Holdings Ltda.	Brazil, 27 October 2017, limited liability company	-	100%	R\$21,277,298	Investment holding	
China Unicom Operations (Thailand) Limited	Thailand, 20 November 2017, limited liability company	_	100%	1,040,000 shares, Baht100 each	Telecommunications servi in Thailand	
China Unicom Operations (Malaysia) Sdn. Bhd.	Malaysia, 10 November 2017, limited liability company	_	100%	3,200,000 shares, MYR1 each	Telecommunications servi in Malaysia	
China Unicom Operations Korea Co., Ltd	Korea, 24 November 2017, limited liability company	_	100%	60,000 shares, KRW5,000 each	Telecommunications servi in Korea	
China Unicom (Vietnam) Operations Company Limited	Vietnam, 19 April 2018, limited liability company	_	100%	VND2,276,000,000	Telecommunications servi in Vietnam	
China Unicom (Cambodia) Operations Co. Ltd	Cambodia, 11 May 2018, limited liability company	_	100%	10,000 shares, Riels4,000 each	Telecommunications servi in Cambodia	
PT China Unicom Indonesia Operations	Indonesia, 25 October 2019, limited liability company	-	100%	20,000,000,001 shares, Rp1 each	Telecommunications servi in Indonesia	
China Unicom (Philippines) Operations Inc	Philippines, 6 November 2019, limited liability company	_	100%	103,012 shares, Php100 each	Telecommunications servi in Philippines	
China Unicom (Mexico), S.A.DE C.V.	Mexico, 29 October 2021, limited liability company	-	100%	Peso88,000,000	Telecommunications servi in Mexico	
Unicom Vsens Telecommunications Company Limited	The PRC, 19 August 2008, limited liability company	-	100%	RMB610,526,532	Sales of handsets, telecommunications equipment and provision of technical services in	

the PRC

	Place and date of incorporation/ establishment and nature of	Percen equity inte	-	Particular of issued share	Principal activities and	
Name	legal entity	Direct	Indirect	capital/paid up capital	place of operation	
China Unicom Digital Technology Co., Ltd	The PRC, 30 April 2006, limited liability company	-	100%	RMB8,243,177,616	Provision of information communications technology services in the PRC	
China Unicom Online Information Technology Company Limited	The PRC, 29 March 2006, limited liability company	_	100%	RMB400,000,000	Provision of internet and value-added telecommunications services in the PRC	
Beijing Telecom Planning and Designing Institute Company Limited	The PRC, 25 April 1996, limited liability company	_	100%	RMB264,227,115	Provision of consultancy, survey, design and contract services relating to information projects and construction projects in the telecommunications industry in the PRC	
China Information Technology Designing & Consulting Institute Company Limited	The PRC, 11 November 1991, limited liability company	_	75%	RMB544,666,668	Provision of consultancy, survey, design and contract services relating to information projects and construction projects in the telecommunications industry in the PRC	
China Unicom Information Navigation Company Limited	The PRC, 17 September 1998, limited liability company	-	100%	RMB6,825,087,800	Provision of telecommunications customer services in the PRC	
Huaxia P&T Project Consultation and Management Company Limited	The PRC, 5 March 1998, limited liability company	_	100%	RMB50,100,000	Provision of project consultation and monitoring and project bidding agency services in the PRC	
Zhengzhou Kaicheng Industrial Company Limited	The PRC, 21 December 2005, limited liability company	-	100%	RMB2,200,000	Provision of property services in the PRC	
Unicompay Company Limited	The PRC, 11 April 2011, limited liability company	-	100%	RMB250,000,000	Provision of e-payment services in the PRC	

For the year ended 31 December 2022

(All amounts in RMB millions unless otherwise stated)

	Place and date of incorporation/ establishment and nature of	Percent equity inte	•	Particular of issued share	Principal activities and
Name	legal entity	Direct	Indirect	capital/paid up capital	place of operation
Beijing Wo Digital Media Advertising Co., Ltd	The PRC, 21 July 2006, limited liability company	-	100%	RMB20,000,000	Provision of advertising design, production, agency and publication in the PRC
Guangdong Unicom Communication Construction Co., Ltd	The PRC, 28 May 2013, limited liability company	-	100%	RMB30,000,000	Provision of telecommunications network construction, maintenance and technical services in the PRC
China Unicom Intelligence Security Technology Corporation Limited	The PRC, 15 August 2007, limited liability company	-	100%	RMB150,000,000	Provision of technical development and consultation in the PRC
Unicom Cloud Data Company Limited	The PRC, 4 June 2013, limited liability company	_	100%	RMB4,000,000,000	Provision of technology development, transfer and consulting service in the PRC
Unicom Innovation Investment Company Limited	The PRC, 29 April 2014, limited liability company	-	100%	RMB3,540,000,000	Venture capital investment business in the PRC
Xiaowo Technology Co. Ltd	The PRC, 24 October 2014, limited liability company	_	100%	RMB200,000,000	Provision of internet and value-added telecommunications services in the PRC
China Unicom Smart Connection Technology Company Limited	The PRC, 7 August 2015, limited liability company	_	68.88%	RMB246,796,148	Auto informatisation in the PRC
Unicom Intelligent Network Ruixing Technology (Beijing) Co., Ltd.	The PRC, 26 September 2018, limited liability company	-	55.10%	RMB10,000,000	Provision of technology promotion service of intelligent transportation system's products in the PRC
Finance Company	The PRC, 17 June 2016, limited liability company	_	91%	RMB3,000,000,000	Provision of financial services in the PRC
China Unicom Innovation Investment Company (Shenzhen) Limited	The PRC, 28 January 2016, limited liability company	-	100%	RMB200,000	Venture capital investment business in the PRC

	Place and date of incorporation/ establishment and nature of	Percent equity inte	•	Particular of issued share	Principal activities and
Name	legal entity	Direct	Indirect	capital/paid up capital	place of operation
Lianchuangqianxian (Guizhou) Technology Service Co., Ltd.	The PRC, 8 October 2016, limited liability company	-	60%	RMB1,000,000	Venture capital investment business in the PRC
China Unicom Innovation Investment (Shenzhen) Investment Centre	The PRC, 1 February 2016, limited partnership	_	100%	RMB68,074,936	Venture capital investment business in the PRC
Unicom Big Data Co., Ltd.	The PRC, 24 August 2017, limited liability company	_	100%	RMB500,000,000	Provision of data processing service in the PRC
Liantong Travel Service (Beijing) Company Limited	The PRC, 30 September 2017, limited liability company	-	100%	RMB100,000,000	Provision of tourism and information services in the PRC
China Unicom (Guangdong) Industrial Internet Company Limited	The PRC, 5 January 2017, limited liability company	_	100%	RMB150,000,000	Provision of information communications technology business in the PRC
China Unicom (Zhejiang) Industry Internet Company Limited	The PRC, 20 June 2017, limited liability company	_	100%	RMB61,000,000	Provision of information communications technology business in the PRC
China Unicom (Shandong) Industrial Internet Company Limited	The PRC, 3 March 2017, limited liability company	-	100%	RMB100,000,000	Provision of information communications technology business in the PRC
China Unicom (Fujian) Industrial Internet Company Limited	The PRC, 23 February 2018, limited liability company	_	100%	RMB50,000,000	Provision of information communications technology business in the PRC
China Unicom (Shanxi) Industrial Internet Company Limited	The PRC, 21 March 2018, limited liability company	-	100%	RMB100,000,000	Provision of information communications technology business in the PRC

For the year ended 31 December 2022

(All amounts in RMB millions unless otherwise stated)

	Place and date of incorporation/ establishment and nature of	Percent equity inte	-	Particular of issued share	Principal activities and
Name	legal entity	Direct	Indirect	capital/paid up capital	place of operation
China Unicom Xiongan Industrial Internet Company Limited	The PRC, 25 April 2018, limited liability company	-	100%	RMB724,342,600	Provision of information communications technology business in the PRC
China Unicom (Sichuan) Industrial Internet Company Limited	The PRC, 29 March 2018, limited liability company	_	100%	RMB100,000,000	Provision of information communications technology business in the PRC
China Unicom (Liaoning) Industrial Internet Company Limited	The PRC, 28 March 2018, limited liability company	-	100%	RMB50,000,000	Provision of information communications technology business in the PRC
China Unicom (Jiangsu) Industrial Internet Company Limited	The PRC, 9 May 2018, limited liability company	_	100%	RMB26,200,000	Provision of information communications technology business in the PRC
China Unicom (Shanghai) Industrial Internet Company Limited	The PRC, 13 March 2018, limited liability company	_	100%	RMB70,000,000	Provision of information communications technology business in the PRC
China Unicom (Heilongjiang) Industrial Internet Company Limited	The PRC, 14 March 2018, limited liability company	_	100%	RMB50,000,000	Provision of information communications technology business in the PRC
Henan Industrial Interconnection & Technology Co, Ltd	The PRC, 30 May 2019, limited liability company	-	40%	RMB90,000,000	Provision of information communications technology business in the PRC
China Unicom Video Technology Co., Ltd.	The PRC, 17 January 2018, limited liability company	_	100%	RMB100,000,000	Provision of technology research and development of TV and mobile video, consultation disposal, promotion and value- added telecommunications services

18. INVESTMENTS IN SUBSIDIARIES (Continued)

	Place and date of incorporation/ establishment and nature of	Percent equity inte	•	Particular of issued share	Principal activities and
Name	legal entity	Direct	Direct Indirect capital/paid up capital		place of operation
China Unicom Internet of Things Corporation Limited	The PRC, 16 March 2018, limited liability company	-	100%	RMB261,516,703	Provision of internet of things technology consultation and services in the PRC
China Unicom High-tech Big Data Artificial Intelligence Technology (Chengdu) Co., Ltd.	The PRC, 29 March 2018, limited liability company	_	51%	RMB10,000,000	Provision of big data service cloud computation and infrastructure service in the PRC
China Unicom iRead Science and Culture Co., Ltd.	The PRC, 28 April 2018, limited liability company	_	100%	RMB51,000,000	Provision of internet and value-added telecommunications services in the PRC
China Unicom WO Music & Culture Co., Ltd.	The PRC, 8 May 2018, limited liability company	-	100%	RMB100,000,000	Provision of internet information technology services in the PRC
China Unicom Leasing Co., Ltd.	The PRC, 11 April 2018, limited liability company	25%	75%	RMB2,500,000,000	Provision of finance leasing business in the PRC
Yunjing Culture And Tourism Technology Co., LTD	The PRC, 27 February 2019, limited liability company	-	60%	RMB25,000,000	Provision of tourism, big data business, data analysis, processing and application services in the PRC
Yundun Intelligent Security Technology Co., Ltd	The PRC, 11 November 2019, limited liability company	-	51%	RMB100,000,000	Provision of software development, technology promotion and development in the PRC
Wobaifu Information Technology (Tianjin) Co., LTD	The PRC, 17 April 2020, limited liability company	-	100%	RMB1,000,000	Provision of software and information technology services in the PRC
Changchun FAW Communications Technology Co., Ltd.	The PRC, 27 September 2002, limited liability company	_	51%	RMB86,458,636	Telecommunications operation in the PRC
Yichun Digital Economy Industry Operation Co., Ltd	The PRC, 14 December 2020, limited liability company	-	51%	RMB22,650,000	Provision of telecommunication, television broadcasting

and satellite transmission services in the PRC

For the year ended 31 December 2022

(All amounts in RMB millions unless otherwise stated)

18. INVESTMENTS IN SUBSIDIARIES (Continued)

	Place and date of incorporation/ establishment and nature of	Percent equity inte	•	Particular of issued share	Principal activities and	
Name	legal entity	Direct Indirect		capital/paid up capital	place of operation	
Lianchuang Weilai (Wuhan) Intelligent Manufacturing Industry Investment Partnership (Limited Partnership)	The PRC, 29 July 2020, limited liability company	-	50.98%	RMB1,760,000,000	Provision of investment business in the PRC	
Hebei Sign Technology Co., Ltd.	The PRC, 22 October 2021, limited liability company	-	70%	RMB10,000,000	Provision of other technology promotion service in the PRC	
China Unicom Spirit Realm Video (Jiangxi) Technology Company Limited	The PRC, 9 July 2021, limited liability company	_	100%	RMB500,000	Provision of internet and value-added telecommunications services in the PRC	
China Unicom Innovation Investment Company (Shanghai), Ltd	The PRC, 6 June 2014, limited liability company	_	70%	RMB40,000,000	Venture capital investment business in the PRC	
China Unicom Western Innovation Institute	The PRC, 6 September 2021, limited liability company	-	100%	RMB50,000,000	Provision of information technology consultation services	
China Unicom Zhiyu (Shanghai) Information Service and Technology Co., Ltd	The PRC, 5 June 2018, limited liability company	-	70%	RMB1,000,000	Provision of business incubator management in the PRC	
China Unicom Zhiyu (Shanghai) Innovation Incubator Management Co., Ltd	The PRC, 2 April 2019, limited liability company	-	70%	RMB400,000	Provision of business incubator management in the PRC	
Lian Kuan (Wuhan) Investment Center (Limited Partnership)	The PRC, 24 July 2020, limited liability company	_	72.60%	RMB10,500,000	Provision of investment business in the PRC	
Lingang Data Intelligence Technology (Shanghai) Co., Ltd.	The PRC, 29 December 2021 limited liability company	_	100%	RMB237,450,000	Provision of internet data and security services; cloud computing services in the PRC	
China Unicom Intelligence Technology Industrial Co., Ltd	The PRC, 30 May 2022, limited liability company	_	100%	RMB169,250,000	Provision of internet data services, 5G Communications technology services and Al industry application	

services in the PRC

	Place and date of incorporation/ establishment and nature of	Percent equity inte	•	Particular of issued share	Principal activities and	
Name	legal entity	Direct	Indirect	capital/paid up capital	place of operation	
China Unicom (Beijing) Industrial Internet Co., Ltd	The PRC, 21 November 2022, limited liability company	-	100%	Not Applicable	Provision of information communications technology business in the PRC	
China Unicom (Jilin) Industrial Internet Company Limited	The PRC, 8 August 2022, limited liability company	_	100%	RMB50,000,000	Provision of information communications technology business in the PRC	
China Unicom (Anhui) Industry Internet Company Limited	The PRC, 13 July 2022, limited liability company	_	100%	Not Applicable	Provision of information communications technology business in the PRC	
Unicom (Jiangxi) Industrial Internet Co., Ltd	The PRC, 16 November 2022, limited liability company	-	100%	Not Applicable	Provision of information communications technology business in the PRC	
China Unicom (Hubei) Industrial Internet Company Limited	The PRC, 26 September 2022, limited liability company	-	100%	RMB50,000,000	Provision of information communications technology business in the PRC	
China Unicom (Hunan) Industrial Internet Co., Ltd	The PRC, 13 September 2022, limited liability company	_	100%	Not Applicable	Provision of information communications technology business in the PRC	
China Unicom (Henan) Industrial Internet Company Limited	The PRC, 22 August 2022, limited liability company	_	100%	Not Applicable	Provision of information communications technology business in the PRC	
China Unicom (Hainan) Industrial Internet Company Limited	The PRC, 19 July 2022, limited liability company	-	100%	RMB50,000,000	Provision of information communications technology business in the PRC	
Yunjin Intelligence Technology Corporation Limited	The PRC, 6 June 2022, limited liability company	-	45%	RMB42,500,000	Provision of internet data services and technolog development in the PR	

For the year ended 31 December 2022

(All amounts in RMB millions unless otherwise stated)

18. INVESTMENTS IN SUBSIDIARIES (Continued)

	Place and date of incorporation/ establishment and nature of legal			Particular of issued share	Principal activities and place
Name	entity			capital/paid up capital	of operation
Chongqing Digital Intelligence Integration Innovation Technology Co., LTD	The PRC, 8 August 2022, limited liability company	-	70%	RMB84,000,000	Provision of technology development and application, integrated innovation and operation in the PRC
Unicom (Langfang) Cloud Data Company Limited	The PRC, 31 October 2022, limited liability company	-	100%	RMB5,000,000	Provision of type 1 value-added telecommunications services and internet information services etc. in the PRC
Unicom (Zhejiang) Cloud Data Company Limited	The PRC, 25 May 2022, limited liability company	-	100%	RMB40,000,000	Provision of big data services and information technology services in the PRC

None of the subsidiaries had issued any debt securities at the end of the year except for CUCL, which has issued short-term commercial papers, in which the Group has no interest. Details of the issued debt securities are disclosed in Note 40.

19. INTEREST IN ASSOCIATES

	2022	2021
Share of net assets	42,469	41,278

The following list contains the particulars of a material associate as at 31 December 2022:

Name	Form of business structure	Place of incorporation and business	Proportion of ownership interest held by a subsidiary	Paid up capital	Principal activities
Tower Company	Incorporated	The PRC	20.65%	RMB176,008,471,024	Construction, maintenance and operation of communications towers in the PRC (Note 45.2)

The above associate is accounted for using the equity method in the consolidated financial statements.

19. INTEREST IN ASSOCIATES (Continued)

Summarised financial information of the material associate, adjusted for any differences in accounting policies, and reconciled to the carrying amount in the consolidated financial statements, are disclosed below:

	Tower	Tower Company	
	2022	2021	
Current assets	49,706	48,344	
Non-current assets	255,854	274,915	
Current liabilities	(65,158)	(76,182)	
Non-current liabilities	(46,811)	(57,723)	
Equity	(193,591)	(189,354)	
Revenue	92,170	86,585	
Profit for the year	8,787	7,328	
Total comprehensive income for the year	8,787	7,327	
Reconciled to the Group's interest in the associate:			
Net assets of the associate	193,591	189,354	
The Group's effective interest	20.65%	20.65%	
	39,977	39,102	
Adjustment for the remaining balance of the deferred gain from			
the transactions with Tower Company	(740)	(1,001)	
Carrying amount in the consolidated financial statements	39,237	38,101	

The fair values of the interests in Tower Company is based on quoted market prices (level 1: quoted price (unadjusted) in active markets) at the financial position date without any deduction for transaction costs and disclosed as follows:

	As at 31 Dec	As at 31 December 2022		mber 2021
	Carrying		Carrying	
	amount	Fair value	amount	Fair value
Interest in listed associate				
— Tower Company	39,237	27,273	38,101	25,556

For the year ended 31 December 2022

(All amounts in RMB millions unless otherwise stated)

19. INTEREST IN ASSOCIATES (Continued)

Aggregate information of associates that are not individually material:

	2022	2021
The Group's share of profit	(5)	88
The Group's share of other comprehensive income	2	
The Group's share of total comprehensive income	(3)	88
Aggregate carrying amount of the Group's interest in these associates	3,232	3,177

20. INTEREST IN JOINT VENTURES

	2022	2021
Share of net assets	8,582	7,138

The following list contains the particulars of a material joint venture, which is an unlisted corporate entity and has no available quoted market price as at 31 December 2022:

Name	Form of business structure	Place of incorporation and business	Proportion of ownership interest held by a subsidiary		Principal activities
Merchants Union Consumer Finance Company Limited ("MUCFC")	Incorporated	The PRC	50%	RMB10,000,000,000	Consumer finance consulting in the PRC

20. INTEREST IN JOINT VENTURES (Continued)

Summarised financial information of the material joint venture, adjusted for any differences in accounting policies, and reconciled to the carrying amount in the consolidated financial statements, are disclosed below:

	Μ	UCFC
	2022	2021
Assets	164,346	149,698
Liabilities	(147,279)	(135,661)
Equity	(17,067)	(14,037)
Revenue	17,501	15,933
Profit for the year	3,329	3,063
Total comprehensive income for the year	3,329	3,063
Included in above income:		
Interest income	22,079	20,598
Interest expense	(4,175)	(4,555)
Income tax expense	(500)	(477)
Reconciled to the Group's interests in the joint venture:		
Net assets of the joint venture	17,067	14,037
The Group's effective interest	50%	50%
Carrying amount in the consolidated financial statements	8,533	7,019

Aggregate information of joint ventures that are not individually material:

	2022	2021
The Group's share of profit	(70)	(84)
The Group's share of other comprehensive income	-	
The Group's share of total comprehensive income	(70)	(84)
Aggregate carrying amount of the Group's interest in these joint ventures	49	119

For the year ended 31 December 2022

(All amounts in RMB millions unless otherwise stated)

21. CONTRACT ASSETS AND CONTRACT LIABILITIES

(a) Contract assets

	2022	2021
Contract assets from bundle sales of mobile handsets and provision of service,		
net of allowance	263	408
Others	69	69
Sub-total	332	477
Less: Current portion	(271)	(406)
	61	71

The Group offers preferential packages to the customers which include the bundle sales of mobile handsets and provision of service. The total contract consideration of such preferential packages is allocated to service revenue and sales of handsets based on their standalone selling prices. The revenue relating to the sale of the handsets is recognised when the customers obtain the control and the consideration allocated to the sales of mobile handsets is gradually received during the contract period when the customers pay the monthly package fee.

(b) Contract liabilities

	Note	2022	2021
Advances received from customers for future services	(i)	43,437	44,446
Others		1,277	1,258
		44,714	45,704

(i) Contract liabilities primarily relate to the considerations received from customers before the Group satisfying performance obligations. It would be recognised as revenue upon the rendering of services. Almost all of the contract liability balance as at 31 December 2021 was recognised as revenue for the year ended 31 December 2022.

22. CONTRACT COSTS

	Note	2022	2021
Direct incremental costs of broadband and internet protocol television			
("IPTV") service	(i)	5,557	3,277
Sales commissions	(ii)	300	748
		5,857	4,025

- (i) Direct incremental costs for activating broadband and IPTV service mainly include the costs of installing broadband and IPTV terminals at customer's homes for the provision of broadband and IPTV services, and are amortised over the expected service period. The amount of capitalised direct incremental costs for activating broadband and IPTV service recognised in profit or loss during the year was RMB3,659 million (2021: RMB2,688 million). There was no significant impairment in relation to the capitalised costs as at 31 December 2022 (2021: Nil).
- (ii) Sales commissions are paid to agents whose selling activities resulted in new customers entering into contracts with the Group. The amount of capitalised sales commissions recognised in profit or loss during the year was RMB450 million (2021: RMB939 million). There was no significant impairment in relation to capitalised costs as at 31 December 2022 (2021: Nil).

23. FINANCIAL ASSETS MEASURED AT FAIR VALUE

	Note	2022	2021
Non-current portion:			
Equity securities measured at FVOCI (non-recycling)	(i)	1,847	2,006
Financial assets measured at FVPL	(ii)	1,130	803
Debt securities measured at FVOCI (recycling)	(iii)	1,132	906
		4,109	3,715
Current portion:			
Financial assets measured at FVPL	(ii)	2,955	3,287
Debt securities measured at FVOCI (recycling)	(iii)	16,638	25,724
		19,593	29,011
		23,702	32,726

For the year ended 31 December 2022

(All amounts in RMB millions unless otherwise stated)

23. FINANCIAL ASSETS MEASURED AT FAIR VALUE (Continued)

(i) Equity securities measured at FVOCI (non-recycling):

	Note	2022	2021
Listed in the PRC		120	117
Listed outside the PRC	42	1,613	1,786
Unlisted		114	103
		1,847	2,006

- (ii) Financial assets measured at FVPL represent certain equity investments, investments in monetary funds and wealth management products.
- (iii) Debt securities measured at FVOCI (recycling) represent certain debt investments issued by banks and the investments are held within a business model whose objective is achieved by both the collection of contractual cash flows and sale.

24. SHORT-TERM BANK DEPOSITS AND RESTRICTED DEPOSITS

	20	022 2021
Short-term bank deposits	9,9	921 7,403
Restricted deposits	4,7	778 4,565
	14,	699 11,968

25. OTHER ASSETS

	Note	2022	2021
Intangible assets	(i)	16,469	13,367
Prepaid services charges for transmission lines and electricity cables and			
other services		2,049	1,361
VAT recoverable	(ii)	186	171
Others		1,738	2,783
		20,442	17,682

25. OTHER ASSETS (Continued)

(i) Intangible assets

	Computer		
	software	Others	Total
Cost:			
At 1 January 2021	32,004	3,887	35,891
Additions	692	34	726
Transfer from CIP	6,004	340	6,344
Disposals	(5,735)	(466)	(6,201)
At 31 December 2021	32,965	3,795	36,760
Additions	393	158	551
Transfer from CIP			
Disposals	4,109	3,475	7,584
Disposais	(1,920)	(263)	(2,183)
At 31 December 2022	35,547	7,165	42,712
Accumulated amortisation and impairment:			
At 1 January 2021	(22,657)	(2,260)	(24,917)
Amortisation charge for the year	(3,491)	(476)	(3,967)
Disposals	5,171	320	5,491
At 31 December 2021	(20,977)	(2,416)	(23,393)
		(=) · · · ·)	(
Amortisation charge for the year	(3,631)	(1,335)	(4,966)
Disposals	1,886	230	2,116
A+ 01 D	(00 700)	(0.504)	(00.040)
At 31 December 2022	(22,722)	(3,521)	(26,243)
Net book value:			
At 31 December 2022	12,825	3,644	16,469
At 31 December 2021	11,988	1,379	13,367
	11,000	1,070	10,007

(ii) VAT recoverable includes input VAT and prepaid VAT which is expected to be deducted beyond one year. VAT recoverable which is expected to be deducted within one year are included in "Prepayments and other current assets". See Note 28(i).

For the year ended 31 December 2022

(All amounts in RMB millions unless otherwise stated)

26. INVENTORIES

	2022	2021
Handsets and other telecommunication products	1,450	1,410
Others	432	436
	1,882	1,846

27. ACCOUNTS RECEIVABLE

	2022	2021
Accounts receivable	40,769	28,127
Less: Credit loss allowance	(14,438)	(10,170)
	26,331	17,957

The gross carrying amount of accounts receivable from contracts with customers amounted to RMB40,670 million as at 31 December 2022 (2021: RMB28,062 million).

The aging analysis of accounts receivable, based on the billing date and net of credit loss allowance, is as follows:

	2022	2021
Within one month	10,609	10,620
More than one month to three months	5,135	3,061
More than three months to one year	9,070	3,519
More than one year	1,517	757
	26,331	17,957

The normal credit period granted by the Group to individual subscribers and general corporate customers is thirty days from the date of billing unless they meet certain specified credit assessment criteria. For major corporate customers, the credit period granted by the Group is based on the service contract terms, normally not exceeding one year.

There is no significant concentration of credit risk with respect to customers receivables, as the Group has a large number of customers. The Covid-19 pandemic since early 2020 has brought about additional uncertainties in the operations and financial positions of the Group's customers. The Group considered the impact of Covid-19 when evaluating the forward-looking information used in the ECL model and reassessed expected loss provisions including assessing the risk factors associated with various customer sectors.

27. ACCOUNTS RECEIVABLES (Continued)

The Group measures loss allowances for accounts receivable at an amount equal to lifetime ECLs, which is calculated using a provision matrix for those assessed on collective basis. As the Group's historical credit loss experience indicate that there are different loss patterns for different customer types, the loss allowance based on past due status is distinguished between the Group's different customer types.

The following table provides information about the Group's exposure to credit risk and ECLs for accounts receivable as at 31 December 2022:

For individual subscribers and general corporate customers

	Expected loss rate %	Gross carrying amount	Loss allowance
	70		
Current (not past due)	7	3,018	(211)
1–90 days past due	41	1,406	(583)
91–180 days past due	90	729	(656)
More than 180 days past due	100	2,333	(2,333)
		7,486	(3,783)

For major corporate customers

	Expected loss rate %	Gross carrying amount	Loss allowance
	/0		
Current (not past due)	3	8,108	(221)
Within 1 year past due	21	16,666	(3,436)
1-2 years past due	65	4,347	(2,836)
2–3 years past due	100	1,674	(1,674)
More than 3 years past due	100	2,488	(2,488)
		33,283	(10,655)

For the year ended 31 December 2022

(All amounts in RMB millions unless otherwise stated)

27. ACCOUNTS RECEIVABLES (Continued)

The following table provides information about the Group's exposure to credit risk and ECLs for accounts receivable as at 31 December 2021:

For individual subscribers and general corporate customers

	Expected loss rate	Gross carrying amount	Loss allowance
	%		
Current (not past due)	6	2,719	(162)
1–90 days past due	49	1,154	(563)
91–180 days past due	85	611	(522)
More than 180 days past due	100	1,985	(1,985)
		6,469	(3,232)

For major corporate customers

	Expected loss rate %	Gross carrying amount	Loss allowance
Current (not past due)	4	8,538	(304)
Within 1 year past due	28	7,954	(2,206)
1–2 years past due	71	2,107	(1,500)
2–3 years past due	88	1,132	(1,001)
More than 3 years past due	100	1,927	(1,927)
		21,658	(6,938)

Expected loss rates are based on actual loss experience over past years. These rates are adjusted to reflect differences between economic conditions during the period over which the historic data has been collected, current conditions and the Group's view of economic conditions over the expected lives of the receivables.

The movement in the credit loss allowance in respect of accounts receivable during the year, is as follows:

	2022	2021
Balance, beginning of year	10,170	9,722
Allowance for the year	5,519	2,564
Written-off during the year	(1,251)	(2,116)
Balance, end of year	14,438	10,170

27. ACCOUNTS RECEIVABLES (Continued)

The creation and release of credit loss allowance for receivables have been recognised in the consolidated statement of income. Amounts charged to the allowance account are generally written-off when there is reliable evidence to indicate no expectation of recovering the receivable.

The maximum exposure to credit risk as of the statement of financial position date is the carrying value of accounts receivable mentioned above.

28. PREPAYMENTS AND OTHER CURRENT ASSETS

The nature of prepayments and other current assets, net of credit loss allowance, are as follows:

	Note	2022	2021
Prepaid services charges for transmission lines and electricity cables and			
other services		3,962	3,935
Prepaid power and water charges		778	766
Deposits and prepayments		4,628	3,581
VAT recoverable	(i)	8,285	6,193
Prepaid enterprise income tax		70	25
Others		3,432	3,425
		21,155	17,925

(i) VAT recoverable includes the input VAT and prepaid VAT that is expected to be deducted within one year.

Prepayments and other current assets are expected to be recovered or recognised as expenses within one year.

As at 31 December 2022 and 2021, there was no significant impairment for the prepayments and other current assets.

29. CASH AND CASH EQUIVALENTS AND OTHER CASH FLOW INFORMATION

(a) Cash and cash equivalents

	2022	2021
Cash at bank and in hand	55,297	34,280

Cash and cash equivalents refer to all cash on hand and demand deposits, short-term highly liquid investments that are readily convertible to known amounts of cash and which are subject to an insignificant risk of changes in value.

Cash and cash equivalents include demand deposits and short term deposits with original maturity of three months or less for the purpose of meeting the Group's short term cash commitments, which carry interest at market rates ranging from 0.01% to 1.50% (2021: 0.01% to 1.50%).

For the year ended 31 December 2022

(All amounts in RMB millions unless otherwise stated)

29. CASH AND CASH EQUIVALENTS AND OTHER CASH FLOW INFORMATION (Continued)

(b) Reconciliation of liabilities arising from financing activities

The table below details changes in the Group's liabilities from financing activities, including both cash and non-cash changes. Liabilities arising from financing activities are liabilities for which cash flows were, or future cash flows will be, classified in the Group's consolidated statement of cash flow as cash flows from financing activities.

	Short-term bank loans (Note 39)	Long-term bank loans (Note 33)	Commercial papers (Note 40)	Promissory notes (Note 34)	Corporate bonds (Note 35)	Lease liabilities (Note 36)	Other borrowings	Total
At 1 January 2022	385	2,207	6,875	1,004	2,039	22,559	7,755	42,824
Changes from financing cash flows:								
Proceeds from short-term bank loans	330							330
Proceeds from commercial papers	-		5,000					5,000
Loans from a related party	-						471	471
Repayment of short-term bank loans	(385)							(385)
Repayment of commercial papers	-		(6,800)					(6,800)
Repayment of promissory notes	-			(1,000)				(1,000)
Repayment of corporate bonds	-				(2,000)			(2,000)
Repayment of long-term bank loans	-	(420)						(420)
Payment of issuing expense for commercial papers	-							
Capital element of lease rentals paid	-					(13,373)		(13,373)
Net deposits with Finance Company by								
related parties	-						621	621
Total changes from financing cash flows	(55)	(420)	(1,805)	(1,000)	(2,000)	(13,373)	1,092	(17,561)
Exchange adjustments	-							
Other changes:								
Increase in lease liabilities from entering into new								
leases/lease modifications during the year	_					39,997		39,997
Decrease due to termination of lease contracts	_					(259)		(259)
Others	1	109	(45)	(4)	(39)	-	-	22
Total other changes	1	109	(45)	(4)	(39)	39,738	_	39,760
At 31 December 2022	331	1,896	5,025	_	_	48,924	8,847	65,023

29. CASH AND CASH EQUIVALENTS AND OTHER CASH FLOW INFORMATION (Continued)

(b) Reconciliation of liabilities arising from financing activities (Continued)

	Short-term bank loans (Note 39)	Long-term bank loans (Note 33)	Commercial papers (Note 40)	Promissory notes (Note 34)	Corporate bonds (Note 35)	Lease liabilities (Note 36)	Other borrowings	Total
At 1 January 2021	740	2,900	7,000	998	2,999	27,961	8,212	50,810
Changes from financing cash flows:								
Proceeds from short-term bank loans and								
other obligations	385	_	_	_	_	_	300	685
Proceeds from commercial papers	_	_	6,800	_	_	_	_	6,800
Loans from a related party	_	_	—	_	_	_	207	207
Repayment of short-term bank loans	(740)	_	_	_	_	_	_	(740)
Repayment of commercial papers	_	_	(7,000)	_	_	_	_	(7,000)
Repayment of corporate bonds	_	_	—	_	(1,000)	_	_	(1,000)
Repayment of long-term bank loans	_	(763)	—	_	_	_	_	(763)
Repayment of related party loans	_	_	_	_	_	_	(2,507)	(2,507)
Payment of issuing expense for commercial papers	_	_	(5)	_	_	_	_	(5)
Capital element of lease rentals paid	_	_	_	_	_	(12,727)	_	(12,727)
Net deposits with Finance Company by								
related parties	_	_	_	_	-	_	980	980
Total changes from financing cash flows	(355)	(763)	(205)		(1,000)	(12,727)	(1,020)	(16,070)
Exchange adjustments	_	(31)	_	_	_	_	_	(31)
Other changes:								
Increase in lease liabilities from entering into new								
leases during the year	_	—	—	_	_	7,911	_	7,911
Decrease due to termination of lease contracts	_	_	—	_	_	(586)	_	(586)
Others	_	101	80	6	40	_	563	790
Total other changes	_	101	80	6	40	7,325	563	8,115
At 31 December 2021	385	2,207	6,875	1,004	2,039	22,559	7,755	42,824

For the year ended 31 December 2022

(All amounts in RMB millions unless otherwise stated)

30. SHARE CAPITAL

	Number of	
	shares	Share
Issued and fully paid:	millions	capital
At 1 January 2021, at 31 December 2021 and at 31 December 2022	30,598	254,056

31. RESERVES

(a) Movement in components of equity The Company

		Investment			
	Share	revaluation	Other	Retained	Total
	capital	reserve	reserve	profits	equity
Balance at 1 January 2021	254,056	(9,486)	572	22,593	267,735
Total comprehensive income for the year	—	114	—	265	379
Dividends relating to 2020 final	—	_	—	(5,018)	(5,018)
Dividends relating to 2021 interim	—	—	—	(3,672)	(3,672)
Balance at 31 December 2021	254,056	(9,372)	572	14,168	259,424
Total comprehensive income for the year		(173)		9,265	9,092
Dividends relating to 2021 final				(2,937)	(2,937)
Dividends relating to 2022 interim				(5,049)	(5,049)
Balance at 31 December 2022	254,056	(9,545)	572	15,447	260,530

(b) Nature and purpose

(i) Statutory reserves

CUCL is registered as a foreign investment enterprise in the PRC. In accordance with the Articles of Association, it is required to provide for statutory reserves, which are appropriated from profit after tax but before dividend distribution.

CUCL is required to allocate at least 10% of its profit after tax determined under the PRC Company Law to the statutory reserve fund until the cumulative amounts reach 50% of the registered capital. The statutory reserve can only be used, upon approval obtained from the relevant authority, to offset accumulated losses or increase capital.

31. **RESERVES** (Continued)

(b) Nature and purpose (Continued)

(i) Statutory reserves (Continued)

Accordingly, CUCL appropriated approximately RMB1,471 million (2021: approximately RMB1,384 million) to the statutory reserve fund for the year ended 31 December 2022.

Appropriation to the staff bonus and welfare fund is made at the discretion of the Board of Directors. The staff bonus and welfare fund can only be used for special bonuses or the collective welfare of the employees and cannot be distributed as cash dividends. Under HKFRSs, the appropriations to the staff bonus and welfare fund are charged to the consolidated statement of income as expenses incurred since any assets acquired through this fund belong to the employees. For the years ended 31 December 2022 and 2021, no appropriation to staff bonus and welfare fund has been made by CUCL.

According to the PRC tax approval document issued by the MOF and the STA of the PRC, the upfront connection fees were not subject to the PRC enterprise income tax and an amount equal to the upfront connection fees recognised in the retained profits shall be transferred to the statutory reserve. As at 31 December 2011, an accumulated appropriation of approximately RMB12,289 million was made to the statutory reserve and no more upfront connection fees are recognised afterwards.

(ii) General risk reserve

CUCL and Unicom Group established the Finance Company to provide certain financial services. Pursuant to "Requirements on Impairment Allowance for Financial Institutions" (Caijin [2012] No. 20) issued by the MOF which effective on 1 July 2012 (the "Document"), the Finance Company establishes a general risk reserve within the shareholders' equity, through appropriation of retained profits, to address unidentified potential losses relating to risk assets. The general risk reserve balance should not be less than 1.5% of the ending balance of risk assets, as defined in the Document.

(iii) Investment revaluation reserve

The investment revaluation reserve represents the changes in fair value of financial assets measured at FVOCI(non-recycling), net of tax, until the financial assets are derecognised.

(iv) Other reserves

Other reserve mainly represents the difference between the consideration and the net assets value for business combination of entities and businesses under common control, the effect of CUCL's capitalisation of retained profits, and capital contribution relating to share-based payment borne by A Share Company.

For the year ended 31 December 2022

(All amounts in RMB millions unless otherwise stated)

32. DIVIDENDS

At the annual general meeting held on 13 May 2021, the shareholders of the Company approved the payment of a final dividend of RMB0.164 per ordinary share for the year ended 31 December 2020, totaling approximately RMB5,018 million which has been reflected as a reduction of retained profits for the year ended 31 December 2021.

At the annual general meeting held on 12 May 2022, the shareholders of the Company approved the payment of a final dividend of RMB0.096 per ordinary share for the year ended 31 December 2021, totaling approximately RMB2,937 million which has been reflected as a reduction of retained profits for the year ended 31 December 2022.

At a meeting held on 8 August 2022, the Board of Directors of the Company declared the payment of 2022 interim dividend of RMB0.165 per ordinary share to the shareholders totalling approximately RMB5,049 million. At a meeting held on 8 March 2023, the Board of Directors of the Company proposed the payment of a final dividend of RMB0.109 per ordinary share to the shareholders for the year ended 31 December 2022 totaling approximately RMB3,335 million. The proposed dividend has not been reflected as a dividend payable in the consolidated financial statements as at 31 December 2022, but will be reflected in the consolidated financial statements 2023.

	2022	2021
Declared and paid interim dividend:		
RMB0.165 (2021: RMB0.120) per ordinary share by the Company	5,049	3,672
Proposed final dividend:		
RMB0.109 (2021: RMB0.096) per ordinary share by the Company	3,335	2,937
	8,384	6,609

Pursuant to the PRC enterprise income tax law, a 10% withholding income tax is levied on dividends declared on or after 1 January 2008 by foreign investment enterprises to their foreign enterprise shareholders unless the enterprise investor is deemed as a PRC Tax Resident Enterprise ("TRE"). On 11 November 2010, the Company obtained an approval from the STA of the PRC, pursuant to which the Company qualifies as a PRC TRE from 1 January 2008. Therefore, as at 31 December 2022, the Company's subsidiaries in the PRC did not accrue for withholding tax on dividends distributed to the Company and there has been no deferred tax liability accrued in the Group's consolidated financial statements for the undistributed profits of the Company's subsidiaries in the PRC.

For the Company's non-PRC TRE shareholders (including HKSCC Nominees Limited), the Company would distribute dividends after deducting the amount of enterprise income tax payable by these non-PRC TRE shareholders thereon and reclassify the related dividend payable to withholding tax payable upon the declaration of such dividends. The requirement to withhold tax does not apply to the Company's shareholders appearing as individuals in its share register.

33. LONG-TERM BANK LOANS

Interest rates and final maturity	2022	2021
Fixed interest rates ranging from 1.08% to 1.20%		
(2021: 1.08% to 1.20%) per annum with maturity		
through 2036 (2021: maturity through 2036)	1,714	2,015
Fixed interest rates ranging from Nil to 1.55%		
(2021: Nil to 1.55%) per annum with maturity		
through 2039 (2021: maturity through 2039)	171	178
Fixed interest rates ranging from 1.10% to 2.50%		
(2021: 1.10% to 2.50%) per annum with maturity		
through 2034 (2021: maturity through 2034)	11	14
	1,896	2,207
	(368)	(372)
	1 528	1,835
	 Fixed interest rates ranging from 1.08% to 1.20% (2021: 1.08% to 1.20%) per annum with maturity through 2036 (2021: maturity through 2036) Fixed interest rates ranging from Nil to 1.55% (2021: Nil to 1.55%) per annum with maturity through 2039 (2021: maturity through 2039) Fixed interest rates ranging from 1.10% to 2.50% (2021: 1.10% to 2.50%) per annum with maturity 	Fixed interest rates ranging from 1.08% to 1.20% (2021: 1.08% to 1.20%) per annum with maturity through 2036 (2021: maturity through 2036)1,714Fixed interest rates ranging from Nil to 1.55% (2021: Nil to 1.55%) per annum with maturity through 2039 (2021: maturity through 2039)171Fixed interest rates ranging from 1.10% to 2.50% (2021: 1.10% to 2.50%) per annum with maturity through 2034 (2021: maturity through 2034)111,896

As at 31 December 2022, long-term bank loans of approximately RMB42 million (2021: approximately RMB42 million) were guaranteed by third parties.

The repayment schedule of the long-term bank loans is as follows:

	2022	2021
Balances due:		
— No later than one year	368	372
— More than one year and no later than two years	354	362
— More than two years and no later than five years	691	830
— More than five years	483	643
	1,896	2,207
Less: Portion classified as current liabilities	(368)	(372)
	1,528	1,835

For the year ended 31 December 2022

(All amounts in RMB millions unless otherwise stated)

34. PROMISSORY NOTES

On 18 November 2019, CUCL issued tranche one of 2019 promissory notes in an amount of RMB1 billion, with a maturity period of 3 years from the date of issue and which carries interest at 3.39% per annum, and was fully repaid in November 2022.

35. CORPORATE BONDS

On 7 June 2016, CUCL issued RMB1 billion 5-year corporate bonds, bearing interest at 3.43% per annum, and was fully repaid in June 2021.

On 19 June 2019, CUCL issued RMB2 billion 3-year corporate bonds, bearing interest at 3.67% per annum, and was fully repaid in June 2022.

36. LEASE LIABILITIES

At 31 December 2022 and 2021, the lease liabilities were repayable as follows:

	2022		2021	
	Present value		Present value	
	of the	Total	of the	Total
	minimum	minimum	minimum	minimum
	lease	lease	lease	lease
	payments	payments	payments	payments
Within 1 year	12,495	12,750	12,144	12,395
After 1 year but within 2 years	10,437	11,055	4,210	4,458
After 2 years but within 5 years	25,026	28,272	5,228	5,882
After 5 years	966	1,313	977	1,317
	36,429	40,640	10,415	11,657
Total lease liabilities	48,924	53,390	22,559	24,052
Less: total future interest expenses		(4,466)		(1,493)
Present value of lease liabilities		48,924		22,559

The total cash outflow for leases incurred by the Group for the year ended 31 December 2022 was RMB23,048 million (2021: RMB20,753 million).

37. DEFERRED REVENUE

Deferred revenue mainly represents the unamortised portion of government grants.

	2022	2021
Balance at beginning of the year	6,951	5,927
Additions for the year		
— government grants	1,278	937
— others	1,170	1,795
Sub-total	2,448	2,732
Reductions for the year		
— recognition of government grants in profit or loss	(925)	(721)
— others	(642)	(987)
Sub-total	(1,567)	(1,708)
Balance at end of the year	7,832	6,951

38. OTHER OBLIGATIONS

	Note	2022	2021
One-off cash housing subsidies	(a)	2,493	2,493
Others	(b)	1,218	1,124
Sub-total		3,711	3,617
Less: Current portion		(2,493)	(2,519)
		1,218	1,098

For the year ended 31 December 2022 (All amounts in RMB millions unless otherwise stated)

38. OTHER OBLIGATIONS (Continued)

(a) One-off cash housing subsidies

Certain staff quarters, prior to 1998, were sold to certain of the Group's employees at preferential prices, subject to a number of eligibility requirements. In 1998, the State Council issued a circular which stipulated that the sale of quarters to employees at preferential prices should be terminated. In 2000, the State Council issued a further circular stating that cash subsidies should be made to certain eligible employees following the withdrawal of the allocation of staff quarters. However, the specific timetable and procedures for the implementation of these policies were to be determined by individual provincial or municipal governments based on the particular situation of the provinces or municipality.

Based on the relevant detailed local government regulations promulgated, certain entities within the Group adopted cash housing subsidy plans. In accordance with these plans, for those eligible employees who had not been allocated with quarters or who had not been allocated with quarters up to the prescribed standards before the discounted sales of quarters were terminated, the Group determined to pay them one-off cash housing subsidies based on their years of service, positions and other criteria. Based on the available information, the Group estimated the required provision for these cash housing subsidies amounted to RMB4,142 million, which was charged to the consolidated statement of income for the year ended 31 December 2000 (the year in which the State Council circular in respect of cash subsidies was issued).

In January 2009, through the absorption of China Netcom (Group) Company Limited ("CNC China") by CUCL and the absorption of China Network Communications Group Corporation ("Netcom Group") by Unicom Group, the rights and obligations formerly undertaken by CNC China and Netcom Group were taken over by CUCL and Unicom Group separately. As at 31 December 2022, the Group's unpaid one-off cash housing subsidies amounted to approximately RMB2,493 million (31 December 2021: RMB2,493 million). If the actual payments required for these one-off housing subsidies differ from the amount provided, Unicom Group will bear any additional payments required. If the actual payments are lower than the amount provided, the difference will be paid to Unicom Group.

(b) Others mainly include the contributions from other investors of a subsidiary established by the Group in the form of limited partnership with fixed life. The balance of the contributions was classified as financial liabilities by the Group.

39. SHORT-TERM BANK LOANS

	Interest rates and final maturity	2022	2021
RMB denominated bank loans	Fixed interest rates ranging from 1.65%- 2.00%		
	(2021: 1.80%–1.85%) per annum with maturity		
	through 2023 (2021: maturity through 2022)	331	385

At 31 December 2022 and 2021, all short-term bank loans were unsecured.

40. COMMERCIAL PAPERS

On 15 July 2020, CUCL issued tranche one of 2020 super short term commercial papers in an amount of RMB2 billion, with a maturity period of 180 days from the date of issue and which carries interest at 1.89% per annum, and was fully repaid in January 2021.

On 15 July 2020, CUCL issued tranche two of 2020 super short term commercial papers in an amount of RMB3 billion, with a maturity period of 180 days from the date of issue and which carries interest at 1.89% per annum, and was fully repaid in January 2021.

On 5 November 2020, CUCL issued tranche four of 2020 super short term commercial papers in an amount of RMB2 billion, with a maturity period of 90 days from the date of issue and which carries interest at 2.17% per annum, and was fully repaid in February 2021.

On 23 June 2021, CUCL issued tranche one of 2021 super short term commercial papers in an amount of RMB2 billion, with a maturity period of 270 days from the date of issue and which carries interest at 2.80% per annum, and was fully repaid in March 2022.

On 27 July 2021, CUCL issued tranche two of 2021 super short term commercial papers in an amount of RMB3 billion, with a maturity period of 180 days from the date of issue and which carries interest at 2.23% per annum, and was fully repaid in January 2022.

On 27 July 2021, CUCL issued tranche three of 2021 super short term commercial papers in an amount of RMB1.8 billion, with a maturity period of 180 days from the date of issue and which carries interest at 2.23% per annum, and was fully repaid in January 2022.

On 2 September 2022, CUCL issued tranche one of 2022 short term commercial papers in an amount of RMB5 billion, with a maturity period of 365 days from the date of issue and which carries interest at 1.73% per annum.

For the year ended 31 December 2022

(All amounts in RMB millions unless otherwise stated)

41. ACCOUNTS PAYABLE AND ACCRUED LIABILITIES

	2022	2021
Payables to contractors and equipment suppliers	85,475	75,014
Payables to telecommunications products suppliers	3,966	4,281
Customer/contractor deposits	4,975	5,128
Repair and maintenance expense payables	6,808	6,587
Salary and welfare payables	12,379	13,196
Amounts due to technical support services and		
other service providers/content providers	8,402	5,822
VAT received from customer in advance	2,311	3,709
Accrued expenses	20,177	19,098
Others	10,345	7,289
	154,838	140,124

The aging analysis of accounts payable and accrued liabilities based on the billing date is as follows:

	2022	2021
Less than six months	131,253	119,332
Six months to one year	8,018	7,199
More than one year	15,567	13,593
	154,838	140,124

42. MUTUAL INVESTMENT OF THE COMPANY AND TELEFÓNICA IN EACH OTHER

On 6 September 2009, the Company announced that in order to strengthen the cooperation between the Company and Telefónica, the parties entered into a strategic alliance agreement and a subscription agreement, pursuant to which each party conditionally agreed to invest an equivalent of US dollars 1 billion in each other through an acquisition of each other's shares.

On 23 January 2011, the Company entered into an agreement to enhance the strategic alliance with Telefónica that: (a) Telefónica would purchase ordinary shares of the Company for a consideration of US dollars 500 million through acquisition from third parties; and (b) the Company would acquire from Telefónica 21,827,499 ordinary shares of Telefónica held in treasury ("Telefónica Treasury Shares") for an aggregate purchase price of Euro374,559,882.84. On 25 January 2011, the Company completed the purchase of Telefónica Treasury Shares in accordance with the strategic agreement. During 2011, Telefónica completed its investment of US dollars 500 million in the Company.

42. MUTUAL INVESTMENT OF THE COMPANY AND TELEFÓNICA IN EACH OTHER (Continued)

On 14 May 2012, Telefónica declared a dividend. The Company chose to implement it by means of a scrip dividend and received 1,646,269 ordinary shares of approximately RMB146 million.

As at 31 December 2022, the related financial assets measured at FVOCI amounted to approximately RMB1,613 million (2021: approximately RMB1,786 million). For the year ended 31 December 2022, the decrease in fair value of the financial assets measured at FVOCI was approximately RMB173 million (2021: increase of approximately RMB114 million), has been recorded in the consolidated statement of comprehensive income.

43. EQUITY-SETTLED SHARE OPTION SCHEMES

On 16 April 2014, the Company adopted a new share option scheme (the "2014 Share Option Scheme"). The 2014 Share Option Scheme is valid and effective for a period of 10 years commencing on 22 April 2014 and will expire on 22 April 2024. Under the 2014 Share Option Scheme, the share options may be granted to employees including all directors; any grant of share options to a Connected Person (as defined in the Listing Rules) of the Company must be approved by the independent non-executive directors of the Company (excluding any independent non-executive director of the Company in the case such director is a grantee of the options) and all grants to connected persons shall be subject to compliance with the requirements of the Listing Rules, including where necessary the prior approval of the shareholders. As at 31 December 2022, 1,777,437,107 options were available for issue under the 2014 Share Option Scheme. Pursuant to the 2014 Share Option Scheme, the consideration payable by a participant for the grant of share options will be HK dollars 1.00. The exercise price payable by a participant upon the exercise of an option will be determined by the Board of Directors at their discretion at the date of grant, except that such price may not be set below a minimum price which is the higher of:

- (i) The closing price of the shares on the SEHK on the offer date in respect of the share options; and
- (ii) The average closing price of the shares on the SEHK for the five trading days immediately preceding the offer date.

The option period commences on any day after the date on which such share option is offered, but may not exceed 10 years from the offer date. No share options had been granted since adoption of the 2014 Share Option Scheme.

No options are outstanding as at 31 December 2022 and 2021.

44. RESTRICTED A-SHARE INCENTIVE SCHEME

The Phase I Restricted A-Share Incentive Scheme

Pursuant to the share incentive scheme (Phase I) of A Share Company (the "Phase I Restricted A-Share Incentive Scheme"), not more than 848 million restricted shares of A Share Company (the "Phase I Restricted Shares") were approved for granting to the core employees of the Group, the first batch granted Phase I Restricted Shares of 793,861,000 and second batch granted Phase I Restricted Shares of 13,156,000 were subscribed by them ("the participants", including certain core employees of the Company's subsidiaries) on 21 March 2018 and 1 February 2019 (the "Grant Dates"), respectively, with a subscription price of RMB3.79 per share. The fair value of the Phase I Restricted Shares granted under the respective Grant Dates is RMB2.34 and RMB1.57 per share, respectively, as determined based on the difference between the market price of A Share Company of RMB6.13 per share and RMB5.36 per share at the respective Grant Dates, and the subscription price of RMB3.79 per share.

For the year ended 31 December 2022

(All amounts in RMB millions unless otherwise stated)

44. RESTRICTED A-SHARE INCENTIVE SCHEME (Continued)

The Phase I Restricted A-Share Incentive Scheme (Continued)

The Phase I Restricted Shares are subject to various lock-up periods (the "Lock-Up Period") of approximately 2 years, 3 years and 4 years, respectively, immediately from the Grant Dates. During the Lock-Up Period, these shares are not transferrable, nor subject to any guarantee or indemnity. The Phase I Restricted Shares shall be unlocked (or repurchased and cancelled by A Share Company) separately in three tranches in proportion of 40%, 30% and 30% of the total number of the Phase I Restricted Shares granted upon the expiry of each of the Lock-Up Period.

Subject to fulfilment of all service and performance conditions under the Phase I Restricted A-Share Incentive Scheme which include the achievement of certain revenue and profit targets of A Share Company, the participants' individual performance appraisal, etc. (collectively referred to as "vesting conditions"), the restriction over the Phase I Restricted Shares will be removed after the expiry of the corresponding Lock-Up Period for each tranche and the participants will be fully entitled to these incentive shares. If the vesting conditions are not fulfilled and hence the Phase I Restricted Shares cannot be unlocked, A Share Company shall repurchase the Phase I Restricted Shares based on the respective subscription price from the participants.

Pursuant to the Phase I Restricted A-Share Incentive Scheme, the second Lock-Up Period of approximately 3 years for the first batch as well as the first Lock-Up Period of approximately 2 years for the second batch have expired in April 2021, the third Lock-Up Period of approximately 4 years for the first batch as well as the second Lock-Up Period of approximately 3 years for the second batch have expired in April 2022. During the year ended 31 December 2022, with the fulfilment of the vesting conditions, the Phase I Restricted Shares of 206,767,725 (2021: 218,379,125) in aggregate were approved for unlocking after the expiry of the Lock-Up Period by the Board of Directors of A Share Company.

During the year ended 31 December 2022, the Phase I Restricted Shares of 25,296,975 (2021: 24,202,275) were forfeited and repurchased.

The Phase II Restricted A-Share Incentive Scheme

Pursuant to the share incentive scheme (Phase II) of A Share Company (the "Phase II Restricted A-Share Incentive Scheme"), approximately 838 million restricted shares of A Share Company (the "Phase II Restricted Shares") were approved for granting to the core employees of the Group, the granted Phase II Restricted Shares of 838,340,000 were subscribed by the participants on 1 November 2022 (the "Grant Date"), with a subscription price of RMB2.48 per share. The fair value of the Phase II Restricted Shares granted under the Grant Date is RMB0.93 per share, as determined based on the difference between the market price of A Share Company of RMB3.41 per share at the Grant Date, and the subscription price of RMB2.48 per share.

The Phase II Restricted Shares are subject to various Lock-Up Periods of approximately 2 years, 3 years and 4 years, respectively, immediately from the Grant Date. During the Lock-Up Period, these shares are not transferrable, nor subject to any guarantee or indemnity. The Phase II Restricted Shares shall be unlocked (or repurchased and cancelled by A Share Company) separately in three tranches in proportion of 40%, 30% and 30% of the total number of the Phase II Restricted Shares granted upon the expiry of each of the Lock-Up Period.

44. RESTRICTED A-SHARE INCENTIVE SCHEME (Continued)

The Phase II Restricted A-Share Incentive Scheme (Continued)

Subject to fulfilment of all service and performance conditions under the Phase II Restricted A-Share Incentive Scheme which include the achievement of certain revenue and profit targets of A Share Company, the participants' individual performance appraisal, etc. (collectively referred to as "Phase II vesting conditions"), the restriction over the Phase II Restricted Shares will be removed after the expiry of the corresponding Lock-Up Period for each tranche and the participants will be fully entitled to these incentive shares. If the Phase II vesting conditions are not fulfilled and hence the Phase II Restricted Shares cannot be unlocked, A Share Company shall repurchase the Phase II Restricted Shares based on the lower of the subscription price from the participants and the market price at the time of repurchase.

For the year ended 31 December 2022, the Group recognised share-based payment expenses and other reserves of RMB55 million under the Phase I and Phase II Restricted A-Share Incentive Schemes (2021: RMB136 million).

45. MATERIAL RELATED PARTY TRANSACTIONS

Unicom Group is a state-owned enterprise directly controlled by the PRC government. The PRC government is the Company's ultimate controlling party. Neither Unicom Group nor the PRC government publishes financial statements available for public use.

The PRC government controls a significant portion of the productive assets and entities in the PRC. The Group provides telecommunications services as part of its retail transactions, thus, is likely to have extensive transactions with the employees of other state-owned enterprises, including their key management personnel and their close family members. These transactions are carried out on commercial terms that are consistently applied to all customers.

Management considers certain state-owned enterprises have material transactions with the Group in its ordinary course of business, which include but not limited to 1) rendering and receiving telecommunications services, including interconnection revenue/charges; 2) sharing certain telecommunications network infrastructure; 3) purchasing of goods, including use of public utilities; and 4) placing of bank deposits and borrowing money. The Group's telecommunications network depends, in large part, on interconnection with the network and on transmission lines service provided by other domestic carriers. These transactions are mainly carried out on terms comparable to those conducted with third parties or standards promulgated by relevant government authorities and have been reflected in the financial statements. Amounts due from domestic carriers are all derived from contracts with customers.

For the year ended 31 December 2022

(All amounts in RMB millions unless otherwise stated)

45. MATERIAL RELATED PARTY TRANSACTIONS (Continued)

Management believes that meaningful information relating to related party transactions has been disclosed below.

45.1 Connected transactions with Unicom Group and its subsidiaries other than the Group ("Unicom Group and its subsidiaries")

(a) Recurring transactions

The following is a summary of significant recurring transactions carried out by the Group with Unicom Group and its subsidiaries. In the directors' opinion, these transactions were carried out in the ordinary course of business.

	Note	2022	2021
Transactions with Unicom Group and its subsidiaries:			
Charges for value-added telecommunications services	(i), (ii)	130	274
Rental charges for short-term property leasing and			
related services	(i), (iii)	1,056	1,039
Charges for use of telecommunications resources and			
related services	(i), (i∨)	234	270
Charges for engineering design and construction and			
IT services	(i), (v)	2,434	2,337
Charges for shared services	(i), (vi)	79	86
Charges for materials procurement services	(i), (vii)	137	28
Charges for ancillary telecommunications services	(i), (∨iii)	3,026	2,587
Charges for comprehensive support services	(i), (ix)	1,638	1,224
Income from comprehensive support services	(i), (i×)	121	193
Lending by Finance Company to Unicom Group and			
its subsidiaries	(i), (×i)	11,800	11,400
Repayment of loans lending by Finance Company to			
Unicom Group and its subsidiaries	(i), (×i)	17,600	11,500
Interest income from lending services	(i), (xi)	323	357

45. MATERIAL RELATED PARTY TRANSACTIONS (Continued)

- 45.1 Connected transactions with Unicom Group and its subsidiaries other than the Group ("Unicom Group and its subsidiaries") (Continued)
 - (a) Recurring transactions (Continued)
 - (i) On 21 October 2019, CUCL and Unicom Group entered into the "2020–2022 Comprehensive Services Agreement" to renew certain continuing connected transactions. "2020–2022 Comprehensive Services Agreement" has a term of three years commencing on 1 January 2020 and expired on 31 December 2022.

On 28 October 2022, CUCL and Unicom Group entered into the "2023–2025 Comprehensive Services Agreement", and Finance Company and Unicom Group entered into the "2023–2025 Financial Services Agreement". Pursuant to the "2023–2025 Comprehensive Services Agreement", CUCL and Unicom Group agreed to provide services to each other or by one to the other, including (i) use of telecommunications resources; (ii) property leasing; (iii) value-added telecommunications services; (iv) materials procurement services; (v) engineering design and construction and IT services. Pursuant to the "2023–2025 Financial Services Agreement", Finance Company agreed to provide financial services to Unicom Group.

(ii) UNISK (Beijing) Information Technology Corporation Limited ("UNISK") agreed to provide the mobile subscribers of CUCL with various types of value-added services through its cellular communications network and data platform. The Group retains a portion of the revenue generated from the value-added services provided to the Group's subscribers (and actually received by the Group) and allocates a portion of such fees to UNISK for settlement, on the condition that such proportion allocated to UNISK does not exceed the average proportion allocated to independent value-added telecommunications content providers who provide value-added telecommunications content to the Group in the same region. The percentage of revenue to be allocated to UNISK by the Group varies depending on the types of valueadded service provided to the Group.

For the year ended 31 December 2022

(All amounts in RMB millions unless otherwise stated)

45. MATERIAL RELATED PARTY TRANSACTIONS (Continued)

- 45.1 Connected transactions with Unicom Group and its subsidiaries other than the Group ("Unicom Group and its subsidiaries") (Continued)
 - (a) Recurring transactions (Continued)
 - (iii) CUCL and Unicom Group agreed to mutually lease properties and ancillary facilities from each other.
 Rentals are based on the lower of the market rates and the depreciation costs and taxes.
 - (iv) Unicom Group agreed to lease to CUCL certain international telecommunications resources (including international telecommunications channel gateways, international telecommunications service gateways, international submarine cable capacity, international land cables and international satellite facilities) and certain other telecommunications facilities for its operations. The rental charges for the leasing of international telecommunications resources and other telecommunications facilities are based on the annual depreciation charges of such resources and facilities provided that such charges would not be higher than market rates. For maintenance service to the telecommunications facilities aforementioned, unless otherwise agreed by CUCL and Unicom Group, such maintenance service charges would be borne by CUCL and determined with reference to market rates or a cost-plus basis if there are no market rates.
 - (v) Unicom Group agreed to provide engineering design, construction and supervision services and IT services to CUCL. The charges payable by CUCL for the above services are determined with reference to the market price and are settled when the relevant services are provided.
 - (vi) Unicom Group and CUCL agreed to provide shared services to each other and would share the costs related to the shared services proportionately in accordance with their respective total assets value with certain adjustments. For the years ended 31 December 2022 and 2021, the services charges paid by Unicom Group to CUCL was negligible.

45. MATERIAL RELATED PARTY TRANSACTIONS (Continued)

- 45.1 Connected transactions with Unicom Group and its subsidiaries other than the Group ("Unicom Group and its subsidiaries") (Continued)
 - (a) Recurring transactions (Continued)
 - (vii) Unicom Group agreed to provide comprehensive procurement services for imported and domestic telecommunications materials and other domestic non-telecommunications materials to CUCL. Unicom Group has also agreed to provide services on management of tenders, verification of technical specifications, installation, consulting and agency services. In addition, Unicom Group will sell cable, modem and other materials operated by itself to CUCL and will also provide storage and logistics services in relation to the above materials procurement. The charges payable by CUCL to Unicom Group are based on contract values, market rates, government guidance price or cost-plus basis where applicable.
 - (viii) Unicom Group agreed to provide ancillary telecommunications services to CUCL. These services include certain telecommunications pre-sale, on-sale and after-sale services such as assembling and repairing of certain telecommunications equipment, sales agency services, printing and invoice delivery services, maintenance of telephone booths, customers acquisitions and servicing and other customers' service. The charges are based on market rates, government guidance price or cost-plus basis and are settled as and when the relevant services are provided.
 - (ix) Unicom Group and CUCL agreed to provide comprehensive support services to each other, including dining services, short-term facilities leasing services (excluding those facilities mentioned in (iv) above), vehicle services, health and medical services, labour services, security services, hotel and conference services, gardening services, decoration and renovation services, sales services, construction agency, equipment maintenance services, market development, technical support services, advertising services, marketing, property management services, information and communications technology services (including construction and installation services, system integration services, and consultation services). The charges are based on market rates, government guidance price or cost-plus basis and are settled as and when the relevant services are provided.

For the year ended 31 December 2022

(All amounts in RMB millions unless otherwise stated)

45. MATERIAL RELATED PARTY TRANSACTIONS (Continued)

45.1 Connected transactions with Unicom Group and its subsidiaries other than the Group ("Unicom Group and its subsidiaries") (Continued)

(a) Recurring transactions (Continued)

- (x) Unicom Group is the registered proprietor of the "Unicom" trademark in English and the trademark bearing the "Unicom" logo, which are registered at the PRC State Trademark Bureau. Pursuant to an exclusive PRC trademark licence agreement between Unicom Group and the Group, the Group has been granted the right to use these trademarks on a royalty free and renewal basis.
- (xi) Finance Company has agreed to provide financial services to Unicom Group and its subsidiaries, including deposit services, lending and other credit services, and other financial services.

For the lending services from Finance Company to Unicom Group and its subsidiaries, the interest rate will follow the interest rate standard promulgated by the PBOC, and will be no less than the minimum interest rate offered to other clients for the same type of loan, and the applicable interest rate offered to Unicom Group by the general commercial banks in the PRC for the same type of loan.

(b) Amounts due from Unicom Group and its subsidiaries

Amount due from Unicom Group as at 31 December 2022 included loans from Finance Company to Unicom Group of RMB4,600 million in total with maturity period of one year and respective floating interest rate of Loan Prime Rate ("LPR") published by the National Interbank Funding Center ("NIFC") (2021: RMB10,400 million in total with maturity period of one year and respective floating interest rate of LPR published by the NIFC).

45. MATERIAL RELATED PARTY TRANSACTIONS (Continued)

45.2 Related party transactions with Tower Company

(a) Related party transactions

(i) Lease of the tower assets and other related services

On 8 July 2016, CUCL and Tower Company entered into a framework agreement to confirm the pricing and related arrangements in relation to the usage of certain telecommunications towers and related assets (the "Agreement"). The Agreement finalised terms including assets categories, pricing basis for usage charges, and relevant service period etc. Provincial service agreements and detailed lease confirmation for specified towers have been signed subsequently.

On 31 January 2018, after further arm's length negotiations and discussions, CUCL and Tower Company agreed on certain supplementary provisions based on the Agreement dated 8 July 2016, which mainly relate to a reduction in cost-plus margin of Tower Company which forms the benchmark for pricing and an increase in co-tenancy discount rates offered to the Group regarding towers under co-sharing arrangements. The new terms applicable to the leased tower portfolio as confirmed by both parties are effective from 1 January 2018 for a period of five years.

On 13 December 2022, the Board of Directors of the Company approved CUCL and Tower Company to sign the Commercial Pricing Agreement and the Service Agreement, and the material terms of the Commercial Pricing Agreement and the Service Agreement have been agreed and finalised, in which CUCL leases assets and receives services provided by Tower Company, including tower products, indoor distribution system products, transmission products and service products. The agreements further reduced the products pricing and increased the co-tenancy discount rates offered to the Group. The term of each of the Commercial Pricing Agreement and the Service Agreement is five years, effective from 1 January 2023 to 31 December 2027.

For the year ended 31 December 2022

(All amounts in RMB millions unless otherwise stated)

45. MATERIAL RELATED PARTY TRANSACTIONS (Continued)

45.2 Related party transactions with Tower Company (Continued)

(a) Related party transactions (Continued)

(i) Lease of the tower assets and other related services (Continued)

Based on HKFRS 16, the minimum amount of lease payments payable by the Group under the terms of the arrangement in connection with its use of telecommunications towers and related assets had resulted in recognition of a lease liability with the balance of RMB37,814 million (2021: RMB12,407 million), and a right-of-use asset with the balance of RMB37,617 million (2021: RMB11,807 million) as of 31 December 2022. In addition, the Group recognised additions of right-of-use assets in 2022 amounting to RMB33,773 million (2021: RMB2,737 million), recorded depreciation of right-of-use asset of RMB7,840 million (2021: RMB7,480 million), interest expense of RMB368 million (2021: RMB575 million), and variable lease payments and other related service charges of RMB11,070 million (2021: RMB10,900 million) in the consolidated statement of income for the year ended 31 December 2022.

The related accounts payable and bills payable balance (exclude lease liabilities) to Tower Company included in the balance of amounts due to related parties as at 31 December 2022 was RMB8,522 million (2021: RMB6,102 million).

(ii) Income from data and internet application services and engineering design and construction services

The Group provided data and internet application services and engineering design and construction services, including system integration and engineering design services to Tower Company.

Except as mentioned in Note 45.2(a)(i), amounts due from/to Tower Company are unsecured, interestfree, repayable on demand/on contract terms with Tower Company as described above.

45. MATERIAL RELATED PARTY TRANSACTIONS (Continued)

- 45.3 Other related party transactions with Unicom Group and its subsidiaries
 - (a) Related party transactions

	Note	2022	2021
Transactions with Unicom Group and its subsidiaries:			
Interest expenses on unsecured entrusted loan	(i)	32	61
Lending of loan	(i)	471	207
Repayment of loan	(i)	-	2,507
Net deposits with Finance Company	(ii)	631	978
Interest expenses on the deposits in Finance Company	(ii)	73	80

(i) On 26 December 2018, the Group borrowed an unsecured entrusted loan from A Share Company of RMB3,042 million with a maturity period of 5 years and interest rate at 4.28% per annum. The Group partially repaid this loan amounting to RMB2,300 million in June 2021.

On 21 May 2021, the Group borrowed an unsecured entrusted loan from Unicom Group BVI of HK dollars 250 million (equivalent to RMB207 million) with a maturity period of 1 year and floating interest rate at six-month Hong Kong Interbank Offered Rate plus 0.9%. The Group fully repaid this loan in September 2021.

On 27 December 2022, the Group borrowed an unsecured entrusted loan from Unicom Group of RMB300 million with a maturity period of 3 years and interest rate at 2.90% per annum.

On 28 December 2022, the Group borrowed an unsecured entrusted loan from Unicom Group of RMB171 million with a maturity period of 1 year and interest rate at 2.90% per annum.

(ii) Finance Company has agreed to provide financial services to Unicom Group and its subsidiaries. For the deposit services, the interest rate for deposits placed by Unicom Group and its subsidiaries will be no more than the maximum interest rate promulgated by the PBOC for the same type of deposit, the interest rate for the same type of deposit offered to other clients and the applicable interest rate offered by the general commercial banks in the PRC for the same type of deposit.

For the year ended 31 December 2022

(All amounts in RMB millions unless otherwise stated)

45. MATERIAL RELATED PARTY TRANSACTIONS (Continued)

- 45.3 Other related party transactions with Unicom Group and its subsidiaries (Continued)
 - (b) Amounts due to Unicom Group and its subsidiaries

Amounts due to Unicom Group and its subsidiaries as at 31 December 2022 included a balance of deposits received by Finance Company from Unicom Group and its subsidiaries of RMB6,721 million (2021: RMB6,090 million) with interest rates ranging from 0.42% to 2.75% per annum for saving and deposits of different terms.

Amounts due to Unicom Group and its subsidiaries as at 31 December 2022 included an unsecured entrusted loan from A Share Company of RMB742 million (2021: RMB742 million) with a maturity period of 5 years and interest rate at 4.28% per annum, unsecured entrusted loans from Unicom Group of RMB300 million (2021: Nil) with a maturity period of 3 years and interest rate at 2.90% per annum and an unsecured entrusted loan from Unicom Group of RMB171 million with a maturity period of 1 year and interest rate at 2.90% per annum (2021: Nil).

46. CONTINGENCIES AND COMMITMENTS

46.1 Capital commitments

As at 31 December 2022 and 2021, the Group had capital commitments, mainly in relation to the construction of telecommunications network, as follows:

	2022			2021		
	Land and			Land and		
	buildings	Equipment	Total	buildings	Equipment	Total
Authorised and contracted for	3,405	30,193	33,598	2,192	23,921	26,113
Authorised but not contracted for	7,119	36,327	43,446	8,154	45,654	53,808
	10,524	66,520	77,044	10,346	69,575	79,921

46.2 Contingent liabilities

As at 31 December 2022, the Group had no material contingent liabilities and no material financial guarantees issued.

47. COMPANY-LEVEL STATEMENT OF FINANCIAL POSITION

	As at 3	As at 31 December		
	2022	2 2021		
ASSETS				
Non-current assets				
Equipment		2 1		
Investments in subsidiaries	237,420	6 237,426		
Loan to a subsidiary	12,230	11,644		
Right-of-use assets	28	3 43		
Financial assets measured at fair value	1,613	3 1,786		
	251,299	250,900		
Current assets				
Amounts due from subsidiaries	150	6 161		
Dividend receivable	8,774	4 7,670		
Prepayments and other current assets	27	7 52		
Cash and cash equivalents	32	1 764		
	9,278	8 8,647		
Total assets	260,57	7 259,547		
EQUITY				
Share capital	254,050			
Reserves	(8,973	3) (8,800		
Retained profits				
— Proposed final dividend	3,33!			
- Others	12,112	2 11,231		
Total equity	260,530	259,424		

For the year ended 31 December 2022

(All amounts in RMB millions unless otherwise stated)

47. COMPANY-LEVEL STATEMENT OF FINANCIAL POSITION (Continued)

	As at 31	As at 31 December		
	2022	2021		
LIABILITIES				
Non-current liabilities				
Lease liabilities	18	16		
Other non-current liabilities	4	4		
	22	20		
Current liabilities				
Lease liabilities	9	24		
Accounts payable and accrued liabilities	16	79		
	25	103		
Total liabilities	47	123		
Total equity and liabilities	260,577	259,547		
Net current assets	9,253	8,544		
Total assets less current liabilities	260,552	259,444		

The Company's statement of financial position was approved and authorised for issue by the Board of Directors on 8 March 2023 and signed on behalf of the Board of Directors by:

Liu Liehong Chairman and Chief Executive Officer Li Yuzhuo Executive Director and Chief Financial Officer

48. NON-ADJUSTING EVENT AFTER THE REPORTING PERIOD

Proposed final dividend After the statement of financial position date, the Board of Directors proposed a final dividend for the year of 2022. For details, please refer to Note 32.

49. APPROVAL OF FINANCIAL STATEMENTS

The consolidated financial statements were approved by the Board of Directors on 8 March 2023.

FINANCIAL SUMMARY

For the five-year ended 31 December 2022 (All amounts in RMB millions, except per share data)

Selected financial summary for 2018 to 2022, including selected consolidated statement of income data and consolidated statement of financial position data for 2018, 2019, 2020, 2021 and 2022 were prepared in accordance with HKFRSs.

RESULTS

Selected Statement of Income Data

	2022	2021	2020	2019	2018
Revenue	354,944	327,854	303,838	290,515	290,877
Interconnection charges	(10,947)	(11,557)	(10,574)	(11,513)	(12,579)
Depreciation and amortisation	(86,829)	(85,652)	(83,017)	(83,080)	(75,777)
Network, operation and support					
expenses	(56,425)	(53,087)	(46,286)	(43,236)	(55,077)
Employee benefit expenses	(60,726)	(58,944)	(55,740)	(50,516)	(48,143)
Costs of telecommunications products					
sold	(34,720)	(30,683)	(26,862)	(26,412)	(27,604)
Other operating expenses	(92,957)	(77,263)	(70,237)	(64,480)	(62,561)
Finance costs	(1,095)	(1,385)	(1,747)	(2,123)	(1,625)
Interest income	1,747	1,215	1,366	1,272	1,712
Share of net profit of associates	2,153	1,862	1,588	1,359	2,477
Share of net profit of joint ventures	1,593	1,448	787	646	598
Other income — net	3,850	4,119	2,911	1,735	783
Profit before income tax	20,588	17,927	16,027	14,167	13,081
Income tax expenses	(3,751)	(3,420)	(3,450)	(2,795)	(2,824)
Profit for the year	16,837	14,507	12,577	11,372	10,257
Profit attributable to:					
Equity shareholders of the Company	16,745	14,368	12,493	11,330	10,197
Non-controlling interests	92	139	84	42	60
Profit for the year	16,837	14,507	12,577	11,372	10,257
Earnings per share for profit					
attributable to equity shareholders					
of the Company:					
Basic earnings per share (RMB)	0.55	0.47	0.41	0.37	0.33
Diluted earnings per share (RMB)	0.55	0.47	0.41	0.37	0.33

RESULTS (Continued)

Selected Statement of Financial Position Data

	2022	2021	2020	2019	2018
Property, plant and equipment	352,433	355,031	364,187	367,401	384,475
	59,227	32,866	37,960		564,475
Right-of-use assets	/	,	,	43,073	4.072
Financial assets measured at fair value	23,702	32,726	27,682	4,093	4,673
Current assets	146,243	126,228	108,636	83,595	75,909
Accounts receivable	26,331	17,957	16,287	17,233	14,433
Cash and cash equivalents	55,297	34,280	23,085	34,945	30,060
Total assets	642,663	591,076	580,616	562,499	540,320
Lease liabilities (non-current portion)	36,429	10,415	16,458	21,535	—
Current liabilities	250,870	236,185	222,028	205,190	214,910
Accounts payable and accrued liabilities	154,838	140,124	134,437	117,525	122,458
Short-term bank loans	331	385	740	5,564	15,085
Lease liabilities (current portion)	12,495	12,144	11,503	10,790	—
Commercial papers	5,025	6,875	7,000	8,995	—
Current portion of promissory notes	_	1,004	—	—	—
Current portion of corporate bonds	_	2,039	1,000	—	16,994
Current portion of long-term bank loans	368	372	418	437	441
Long-term bank loans	1,528	1,835	2,482	2,869	3,173
Promissory notes	_	—	998	998	—
Corporate bonds	_	—	1,999	2,998	999
Total liabilities	299,127	257,643	253,096	241,744	226,034
Total equity	343,536	333,433	327,520	320,755	314,286

CORPORATE INFORMATION

BOARD OF DIRECTORS (As At 8 March 2023)

Executive Directors Liu Liehong Executive Director, Chairman and Chief Executive Officer Chen Zhongyue Executive Director and President Wang Junzhi Executive Director Li Yuzhuo Executive Director and Chief Financial Officer

Independent Non-Executive Directors Cheung Wing Lam Linus Wong Wai Ming Chung Shui Ming Timpson Law Fan Chiu Fun Fanny

Audit Committee Wong Wai Ming *(Chairman)* Cheung Wing Lam Linus Chung Shui Ming Timpson Law Fan Chiu Fun Fanny

Remuneration Committee Cheung Wing Lam Linus *(Chairman)* Wong Wai Ming Chung Shui Ming Timpson

Nomination Committee Chung Shui Ming Timpson *(Chairman)* Liu Liehong Law Fan Chiu Fun Fanny

COMPANY SECRETARY Chan Ngar Wai

AUDITOR Deloitte Touche Tohmatsu Registered Public Interest Entity Auditors

LEGAL ADVISORS Freshfields Bruckhaus Deringer

REGISTERED OFFICE

75th Floor, The Center, 99 Queen's Road Central, Hong Kong Tel: (852) 2126 2018

MAJOR SUBSIDIARY

China United Network Communications Corporation Limited No. 21 Financial Street, Xicheng District, Beijing 100033, P.R.C. Tel: (86) 10 6625 9550

SHARE REGISTRAR

Hong Kong Registrars Limited Shops 1712-1716, 17th Floor, Hopewell Centre 183 Queen's Road East, Wanchai, Hong Kong Tel: (852) 2862 8555 Fax: (852) 2865 0990 Website: www.computershare.com/hk/contact

PUBLICATIONS

Financial reports, announcements, press releases and other investor information on the Company are available to access electronically via the Company's website.

STOCK CODE Hong Kong Stock Exchange: 762

COMPANY WEBSITE www.chinaunicom.com.hk

OUR VISION

Strive to build a world-class enterprise with global competitiveness

OUR MISSION

National team in the operation and service of digital information infrastructure Key force in the establishment of Cyber Superpower, Digital China and Smart Society Frontline troop in the integration and innovation of digital technologies

OUR CORE VALUES

Customer-oriented Employee-friendly Attentive to quality service Inherently innovative Proud of endeavours Adhering to integrity

CORPORATE STYLE

Rigorous, Pragmatic, Skillful, Meticulous, Efficient

OPERATION AND MANAGEMENT PHILOSOPHIES

Create value for customers Driven by both market and innovation One China Unicom with integrated capabilities and operating services

CHINA UNICOM (HONG KONG) LIMITED

75th Floor, The Center, 99 Queen's Road Central, Hong Kong Tel : (852) 2126 2018 Fax : (852) 2126 2016

www.chinaunicom.com.hk



