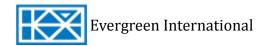


Evergreen International Holdings Limited Stock code: 238

Interim Results 2012 August 2012



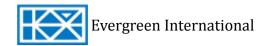


The presentation is prepared by Evergreen International Holdings Limited (the "Company") and is solely for the purpose of corporate communication and general reference only. The presentation is not intended as an offer to sell, or to solicit an offer to buy or to for any basis of investment decision for any class of securities of the Company in any jurisdiction. All such information should not be used or relied on without professional advice. The presentation is a brief summary in nature and does not purport to be a complete description of the Company, its business, its current or historical operating results or its future business prospects.

This presentation is provided without any warranty or representation of any kind, either expressed or implied. The Company specifically disclaims all responsibilities in respect of any use or reliance of any information, whether financial or otherwise, contained in this presentation.

This presentation and subsequent discussion may contain certain forward-looking statements with respect to the financial condition, results of operations and business of the Company. These forward-looking statements represent the Company's expectations or beliefs concerning future events and involve known and unknown risks and uncertainties which could cause actual results, performance or events to differ materially from those expressed or implied in such statements.

AGENDA

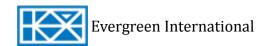


- FINANCIAL HIGHLIGHTS
- BUSINESS & OPERATIONAL REVIEW
- PROSPECTS & STRATEGIES

1:2

Q&A

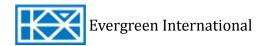
RESULTS HIGHLIGHTS

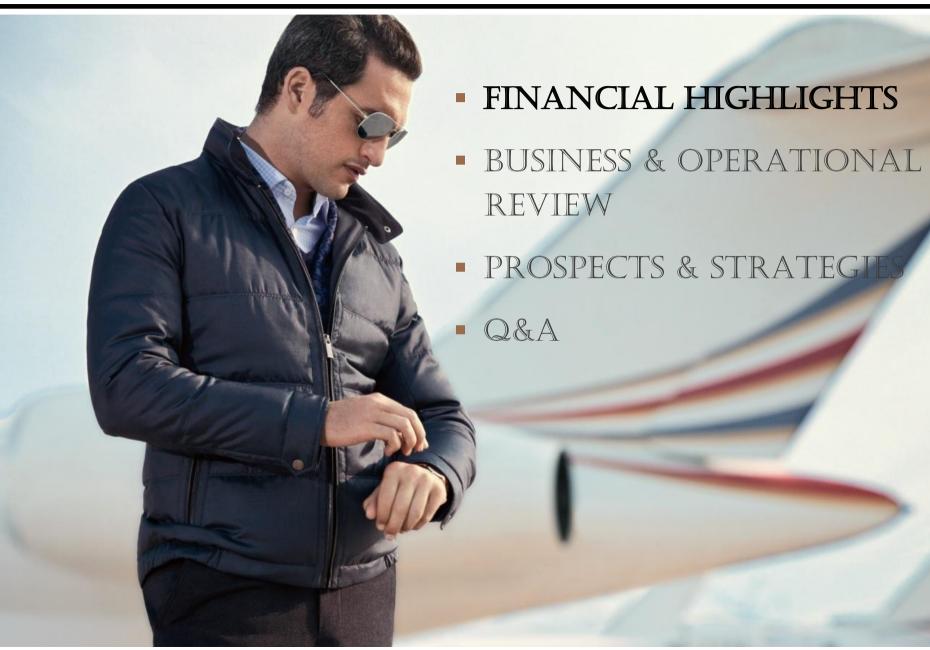


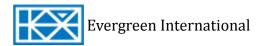
- Revenue amounted to RMB338.0 M, up 1.8% y-o-y
- Gross profit margin increased by 1.4 percentage points to 68.3%
- Profit attributable to shareholders decreased by 19.5% to RMB71.1M, mainly due to the decrease in sales to distributors and increase in selling and distribution expenses of self-operated stores
- Net cash of RMB822.8 M as at 30 Jun 2012
- Total number of stores increased by 23 to 445 stores
- Turnover of self-operated stores increased by 26.0%, contributing 64.8% of the total turnover
- The Board declared an interim dividend of HK5.0 cents (equivalent to RMB4.1 cents) per share for the six months ended June 2012












(DMP million)	Six months ended 30 June		
(RMB million)	2012	2011	Change
Revenue	338.0	332.0	+1.8%
Gross profit	230.7	222.2	+3.8%
Gross profit margin (%)	68.3%	66.9%	+1.4 ppt
Operating profit	79.5	97.0	-18.0%
Operating profit margin (%)	23.5%	29.2%	-5.7ppt
Profit attributable to shareholders	71.1	88.4	-19.5%
Net profit margin (%)	21.0%	26.6%	-5.6 ppt
EPS* – Basic (RMB cents)	7.5	9.0	-16.7%
Dividend per share - Interim (HK cents)	5.0	4.4	+13.6%
Dividend payout ratio	54.7%	41.2%	+13.5ppt
Effective tax rate	27.9%	24.3%	+3.6ppt

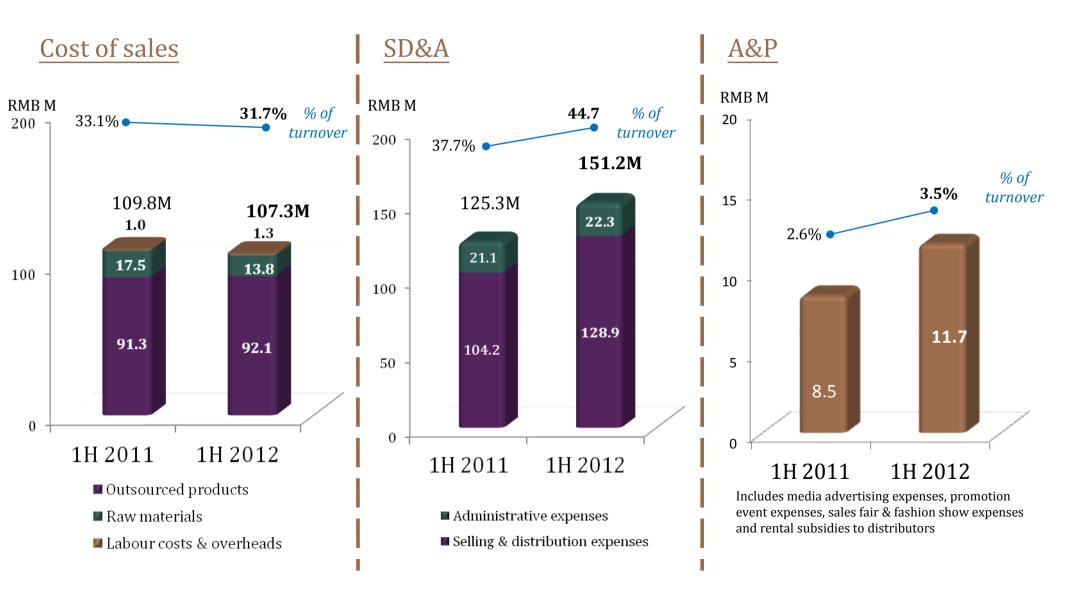
REVENUE ANALYSIS




By Brand	1H 2012 (RMB million)		% Change
V.E. DELURE	264.7	265.5	-0.29%
- Self-operated stores	180.3	151.7	+18.9%
-Distributors	83.5	107.0	-22.1%
-Corporate sales	1.0	6.8	-85.3%
TESTANTIN	57.8	42.7	+35.3%
- Self-operated stores	38.8	22.2	+74.5%
- Distributors	19.0	20.5	-7.4%
LICENSED brands	15.4	23.8	-34.9%
Total	338.0	332.0	+1.8%

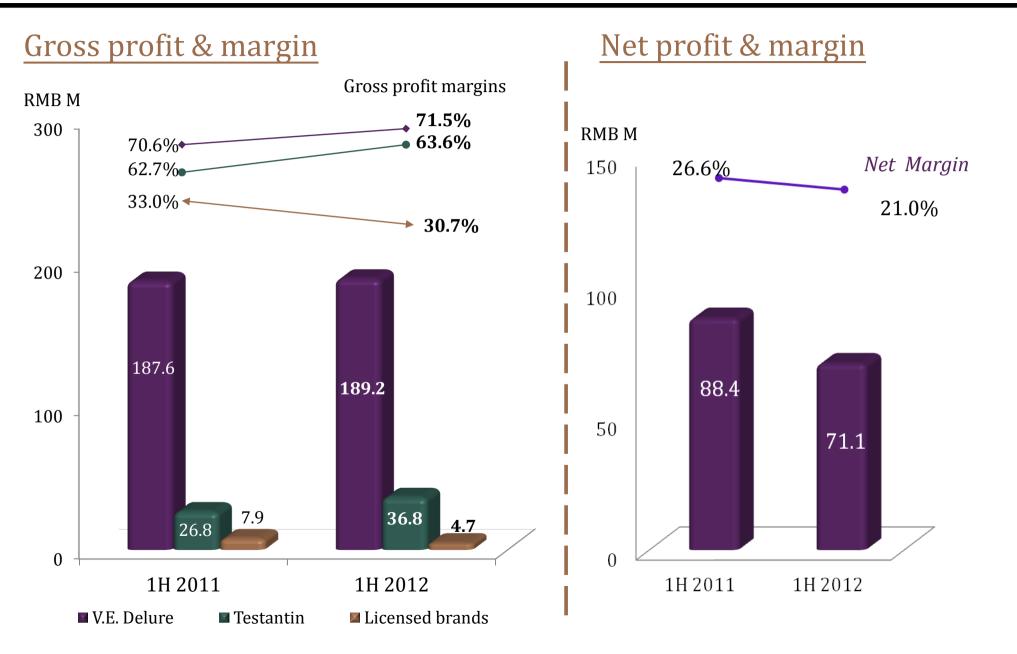






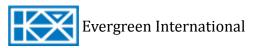
PROFIT & MARGIN





9

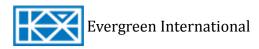
KEY FINANCIAL INDICATORS



Financial position

	30 June 2012	31 December 2011	Change
Trade receivables turnover days	71	70	+1 day
Trade payables turnover days	75	79	-4 days
Inventory turnover days Exclude licensed brands	430 417	325 317	+ 105days <i>+ 100days</i>
Inventory balance (RMB Million)	228.7	284.6	-19.6%
Net working capital turnover days	426	316	+110days
Cash and cash equivalents (RMB Million)	716.3	940.7	-23.9%
NAV per share (HK\$)	1.75	1.87	-6.4%
Net cash per share (HK\$)	1.04	1.36	-23.5%

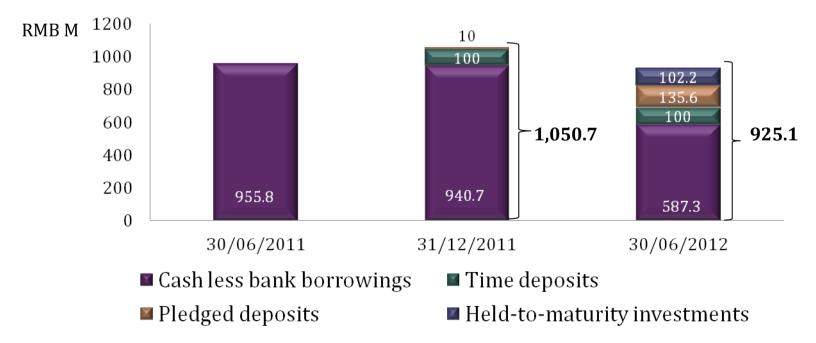
KEY FINANCIAL INDICATORS (CONT'D)

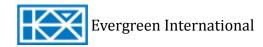


Cashflows

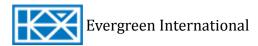
	For the six months ended 30 June		
(RMB Million)	2012	2011	
Operating cashflow	14.9	70.2	
Investing cashflow	(234.9)	(105.5)	
Financing cashflow	(4.1)	(143.9)	
Net cash flow	(224.1)	(179.2)	

Net Cash Position



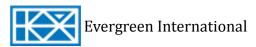


		Amount of net	As at 30 June 2012	
	Planned %	proceeds (RMB M)	Utilized amount (RMB M)	Remaining amount (RMB M)
Expansion and improvement of retail network	45%	457.8	350.5	107.3
Developing independent lines of branded apparels and accessories	10%	101.7	15.0	86.7
Acquisitions or licensing of additional brands	20%	203.5	-	203.5
Marketing and promotion activities	7%	71.2	9.5	61.7
Upgrade of ERP system and database management system	5%	50.9	1.6	49.3
Hiring international design talent and design consultant firms	5%	50.9	1.0	49.9
General working capital	8%	81.4	-	81.4
TOTAL	100%	1,017.4	377.6	639.8



Self-operated stores only

ASP of the apparel products (RMB)	Six months ended 30 June		
	2012	2011	Change(%)
V.E. DELURE	2,197	2,085	+5.4%
TESTANTIN	1,339	1,289	+3.9%
	Six months ended 30 June		
Sales volume of apparel products (pcs)	2012	2011	Change(%)
V.E. DELURE	75,066	71,028	+5.7%
TESTANTIN	26,819	16,296	+64.6%
SSSG	1	H 2012	FY 2011
V.E. DELURE		6.6%	18.5%
TESTANTIN	8.5%		10.7%



• FINANCIAL HIGHLIGHTS

BUSINESS & OPERATIONAL REVIEW

- PROSPECTS & STRATEGIES
- Q&A



NATIONWIDE RETAIL NETWORK

- 445 stores of V.E. DELURE and TESTANTIN in 33 provinces, municipalities & autonomous regions with the coverage of 196 cities
- Net stores opened in 1H 2012: 23

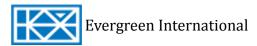
	No. of shops		Revenue	
Region	As at 30 Jun 2012	As at 31 Dec 2011	1H 2012 (RMB '000)	1H 2011 (RMB '000)
Central	34	34	21,610	25,993
North Eastern	41	43	28,019	18,700
East	77	70	44,923	44,062
North Western	50	46	36,845	30,453
North	71	72	67,813	59,068
South Western	69	61	34,458	40,843
South	98	91	72,206	78,749
Hong Kong & Macau	5	5	16,653	10,356
TOTAL	445	422	322,527	308,224





V.E. DELURE and TESTANTIN stores in Venetian Macao



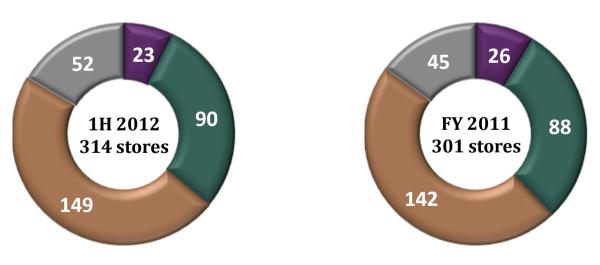






	30 Jun 2012	31 Dec 2011	Change (no. of stores)
Self-operated	138	127	+11
Franchised	176	174	+2
TOTAL	314	301	+13

Total number of stores by tier of cities

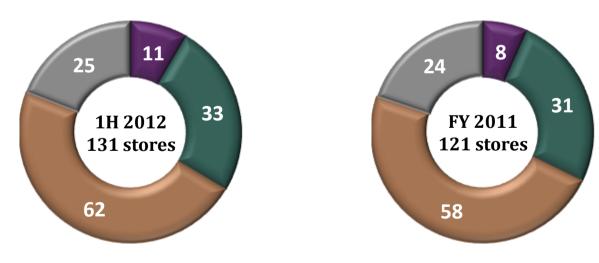


Tier 1: Beijing, Shanghai, Guangzhou, Hong Kong & Macau
Tier 2: Provincial capital cities excl. Beijing, Shanghai & Guangzhou
Tier 3: Prefecture-level cities excl. provincial capital cities
Tier 4: County-level cities

NATION-WIDE RETAIL NETWORK BY BRANDS (CONT' D)



Total number of stores by tier of cities

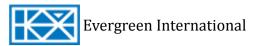


Tier 1: Beijing, Shanghai, Guangzhou, Hong Kong & Macau
Tier 2: Provincial capital cities excl. Beijing, Shanghai & Guangzhou
Tier 3: Prefecture-level cities excl. provincial capital cities
Tier 4: County-level cities

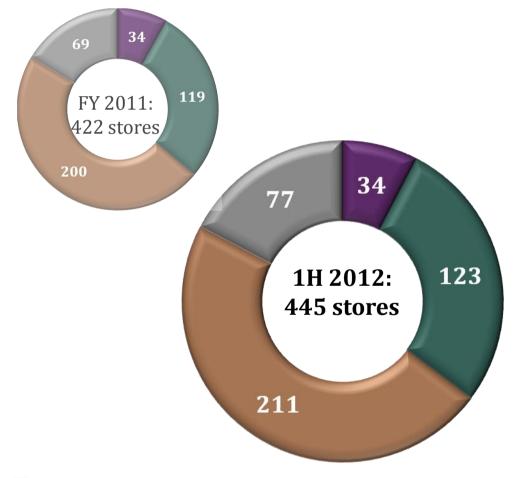




NATION-WIDE RETAIL NETWORK BY TIER OF CITIES



Total number of stores by tier of cities



Tier 1: Beijing, Shanghai, Guangzhou, Hong Kong & Macau
Tier 2: Provincial capital cities excl. Beijing, Shanghai & Guangzhou
Tier 3: Prefecture-level cities excl. provincial capital cities
Tier 4: County-level cities



Yanshan Youyi, Beijing



iSquare, Hong Kong



Springland, Wuxi



Hisense Shopping Plaza Qingdao



Gingko, Kunming

Golden Eagle, Nanjing

Charter Shopping Center

Shenyang

Dream Island, Nanning



North Mall, Shijiazhuang



Maison Mode, Chongqing



Hangzhou Tower Hangzhou





Franchised stores only

(RMB)	Order Amount	Delivery commences
Fall/Winter 2012	156.1M	August 2012
(RMB)	Order Amount	Delivery commences
Spring/Summer 2013	110.6M	January 2013





- Continued commitment to innovative product designs and strict quality control, and launched unique product portfolios for its dual proprietary brands, V.E. DELURE and TESTANTIN
- Design team at the Guangzhou headquarters expanded from 20 staff to 22 staff during the period under review, which is led by an experienced chief supervisor with substantial design experience in the industry

New "V.E. Series" under V.E. DELURE to be launched in 2012 F/W



NEW RETAIL LAYOUT & DESIGN



- The Group considers stores as one of the important channels to promote and enhance brand image
- During the period, the two brands continued to carry out retail shop image upgrade work, broaden the display space, to further enhance its high-end brand image in order to more effectively promote the brands and attract more customers



Various TESTANTIN shops renovated in China displaying new design and layout



New V.E. DELURE shop in Venetian Macao

MARKETING & PROMOTION

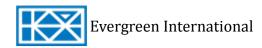
Events

E. DELURE

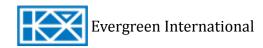
- Exclusive sponsorships of formal attire of the PRC national table tennis team and badminton team with sponsorship period until 2015
 - Sponsored the **"25th Table Tennis Asia Cup 2012**" which was held in Guangzhou in April 2012
- Collaborated with China National Badminton Team and famous shopping malls to organise "V.E. DELURE Torch Relay Love Journey" ("迪萊火炬傳遞愛心之旅") in Wuhan in May 2012
- The event will continue to take place in other cities in China with an aim to gather social force to participate in the charity activities







AGENDA



- FINANCIAL HIGHLIGHTS
- BUSINESS & OPERATIONAL REVIEW
- PROSPECTS & STRATEGIES

Q&A

PROSPECTS




SALES NETWORK EXPANSION

- Plans to open approximately 55 new retail stores in the second half of 2012 (FY 2012: 78 stores), of which approximately 25 would be self-operated stores, while the remaining 30 will be franchised stores
- Self-operated stores in higher-tier cities help enhance brand influence in lower-tier cities
- **Overall strategy**: open self-operated stores in high-tier cities, while penetrating into the market of low-tier cities through franchised stores



PROSPECTS (cont'd)



OTHER STRATEGIES

- will continue to enhance our brand image
- Strengthen VIP programs to establish long-term relationship
- Organise various specific marketing initiatives to strengthen the brand recognition and value



Become the **leading operator** in the mid to high-end menswear market



