F A N T A S I A



花样年控股集团有限公司



花样年

2016 Interim Results Presentation ——August 2016

Disclaimer



花样年

This presentation has been prepared by Fantasia Holdings Group Co., Limited (the "Company") solely for use at the presentation regarding the Company and its subsidiaries (collectively, the "Group").

No representation or warranty (whether express or implied) is made as to the fairness, accuracy, completeness or correctness of, and no reliance should be placed on, such information or opinions contained herein. None of the Company, any member of the Group, nor any of their respective affiliates or any of their directors, officers, employees, advisers or representatives shall have any liability whatsoever (for negligence or misrepresentation or in tort or under contract or otherwise) for any loss howsoever arising from any use of information presented at this presentation or otherwise arising in connection with this presentation.

This presentation does not constitute an offer to sell or the solicitation of an offer to buy any securities in the United States or any other jurisdiction in which such offer, solicitation or sale would be unlawful prior to registration or qualification under the securities laws of any such jurisdiction. No securities may be offered or sold in the United States absent registration or an applicable exemption from registration requirements. Any public offering of securities to be made in the United States will be made by means of a prospectus. Such prospectus will contain detailed information about the company making the offer and its management and financial statements. No public offer of securities is to be made by the Company in the United States.

This presentation contains statements that reflect the current beliefs and expectations of the Group and the Company about the future as of the respective dates indicated. These forward-looking statements are based on a number of assumptions about the operations of the Company and the Group and factors beyond the control of the Group and the Company and are subject to significant risks and uncertainties, and accordingly, actual results may differ materially from these forward-looking statements and no reliance should be placed on these forward-looking statements. The Group and the Company undertake no obligation to update these forward-looking statements for events or circumstances that occur subsequent to such dates.

Agenda



1. Business Review

2. Financial Review

3. Market Outlook for 2H2016

4. Appendix

Adhered to the "Community+" Business Ecosystem Strategy, Develop the "Industry Financial Group"

花样年

Retirement Communities for Senior Citizens

- In 1H2016, Futainian continued its exploration in subsidizing food & beverage for the elderly, with the great effort to provide low-price but high quality nutritious meals, as well as to establish service stickiness with the elderly.
- Take health management as value-added service, Futainian will link all high quality medical resources, utilize smart elderly care facilities and build big data platform for smart elderly care, with an aim to achieve full coverage for all senior citizens.

Community Cultural Tourism

In 1H2016, the Cultural Tourism Group completed distance integration. Taking "Hotel + Tourism" as the core of development, it focuses on cultivating key business including hotel development and management, tailormade tourism, to achieve the transformation to a light-asset business model

Community Finance

 Backed by the Group's community service operating platform as well as a diversified financial services landscape, to provide tailormade, convenient and valuable financial services for the community, thereby developed into a warm connection to community family wealth

Business Community

The Business management team has been proactively developing commercial light-asset model projects, taking east, south, central, north, and southeast China as a fulcrum to leverage the national market. It has exported management expertise to 20 projects, covering key provinces in the country

Community Education

- With a family-focus, to develop a new modern education services platform and a growth experience platform for children through integration of the internal and external education, business and community resources under Fantasia, Colour Life and Home E&E
- On 31 May 2016, the Group signed a cooperation agreement with Virscend Education Company Ltd.

Residential Community / Colour Life

- In Feb 2015, Colour Life acquired Kaiyuan International for RMB330 million, facilitating its plan in the high-end market
- Colour Life continued to maintain its position as the world's largest community services operator, with GFA under its management aggregating over 360 million sq.m. by 1H2016



Manufacturer of Communities

■ For the year ended at 30 June 2016, the Group achieved contracted sales of approximately RMB4.8 billion with approximately 448,271 sq.m. in aggregate sold GFA



Commercial Community / Home E&E

- Home E&E's added 4.7 million in area under management during the year, while its city projects extended reach to 35 cities in China. Also, it has expanded into provision of shortterm resort rental value-added services, thereby established a strategic countrywide footprint covering core regions in the country
- In June 2016, Home E&E was included in the "innovation firms" category in NEEQ, with its high profitability based on high quality property management service and innovative business model





Colour Life: Establish ecosystems, persistently nurture a concept that puts residential communities on the top priority



Open to Vertical Cooperation

.

- In 2016, the online platform of Colour Life also achieved significant development. Through essential functions that are frequently used, including property management fees payment, complaints handling and cardswipe entrance access. interactions and communications among community. Thus, the stickiness of residents to the Caizhivun APP increased, which boosted Colour Life's capability in exploring and constructing access and scene in communities, thereby facilitated seamless integration of its online and ffline businesses
- As of 30 June 2016, registered users under Caizhiyun aggregated 2.15 million, with 1.13 million or 53% were active users
- Results of third-party usage for Caizhiyun were remarkable with records of satisfying operating data, showing that the Colour Life ecosystem was gradually taking shape. For example, by 1H2016, the daily order count of E Master's averaged 8,000, up 33% from end-2015

Shoulder the Group's Core <u>Mission</u>

- Colour Life is one of the important platforms in Fantasia's community strategies, shouldering the Group's core mission of becoming the largest community service operator in China
- By the end of June 2016, Colour Life had contracted management area of over 360 million sq. m., completing a countrywide footprint and thereby maintained its position as the largest property management service operator in the world
- Colour Life ranked 6th among China Top 100 Property Service Companies with highest satisfaction by the China Index Academy in 2016
- Established ecosystems in the second listing anniversary (ongoing deepening of "E-series"), persistently nurture a concept that puts residential communities in the top prioritiy

Achieve Mutually Beneficial Compound Growth

- The Group's smart community platform "Caizhivun 3.3 version" was officially launched on 30 June 2016. Based on the original community service platform, this 3.3 version has accomplished a comprehensive upgrade that brings most products online, presents "Colour Life Property" projects better, establishes micro business communities construction and enhances functionalities of Colour Wealth Life. Meanwhile, Colour Life's community ecosystem achieved an expansion in capacity, optimizing service in terms of customization. personalization and online and offline integration
- Colour Life has launched ecosystem projects. Further to maintaining good property management service, Colour Life will fully integrate online and offline resources by utilizing internet and modern technology, to enhance the quality of community products. Colour Life will continuously enrich the O2O community service ecosystem, and prosper the community culture and economy, to become a new benchmark for smart communities in China

Core Values Attracted Top Talents

- In 2015, industry talents including former top management from Cisco, Alibaba and Haidilao joined Colour Life
- The inclusion of cross-industry talents not only brings into Colour Life's team valuable experiences and resources, but also stimulates creative thinking among team members, contributing to the Group's competitiveness and ongoing industry leadership in the Internet era

Reputation accenturated Lateral Expansion

花样年

- In Feb 2015, Colour Life completed a strategic acquisition, which enabled the Group and Kaiyuan International to strengthen essential community services
- Kaiyuan International is one of the established property management companies in the industry. It is also the first to adopt operation model of "oriental housekeeper" and "home sectary"
- Currently, Kaiyuan International has covered more 150 projects in 10 cities in China, including Shenzhen, Beijing and shanghai, with the focus on high-end residential property management services

Home E&E: Included in the "innovation firms" category in NEEQ, Established New Platforms for Community Expansion



NEEQ Listing

- On 9 Dec 2015, Home E&E officially listed its shares on the NEEQ under the stock code: 834669, making it the first listed company in the business of short-term rentals and resort property operation
- Home E&E will tap opportunities to accelerate the integration of a onlineto-offline resort reservation sharing system backed by its existing business management and operating services. It will also speed up project expansions and network construction in order to develop a project network covering major resort areas in the country

Warmly received by the Capital Market

- As a pioneer in this industry in the capital market, Home E&E naturally attracts market attention. After listing, Home E&E initiated its first top-up placing, and raised RMB205 million
- Home E&E has entered into 35 cities across China with establishment of 45 subsidiaries, forming a strategic countrywide footprint that covers the core regions by end-2016
- In June 2016, Home E&E was included in the "innovation firms" category in NEEQ, with its high profitability based on high quality property management service and innovative business model

Online and Offline Expansion

- Home E&E is currently expanding in both online and offline directions. It has been positioned as a worldwide resort exchange platform which targets at end-customers, catering to needs for short-term rentals of families, business travelers and couples. It provides a wide-range of tourism services, and functions such as interactive community, bonus points and exchange programmes, to realise in-depth travelling experiences via apartment booking and sharing
- In offline areas, the network of Home E&E's tourism businesses covers core districts including south, east, and southwest China, which include 10 cities like Shenzhen, Guangzhou, Huizhou, Zhengzhou, Jiaxing, Chengdu, Dali, Lijiang and Haikou. The number of tourism projects is expected to rise rapidly in 2016
- In 1H2016, the Group continued to expand via various capital methods, and successfully acquired Wanda property, which is the largest acquisition in terms of size and amount in China's property management sector, thereby increased the area under management and opportunity to serve more property owners.

Home E&E undertook some commercial property and high-end apartment projects from Wanda Property, representing the recognition of the Group's community service concept and service capacity, setting to bring significant growth to Home E&E



Contracted Sales Overview





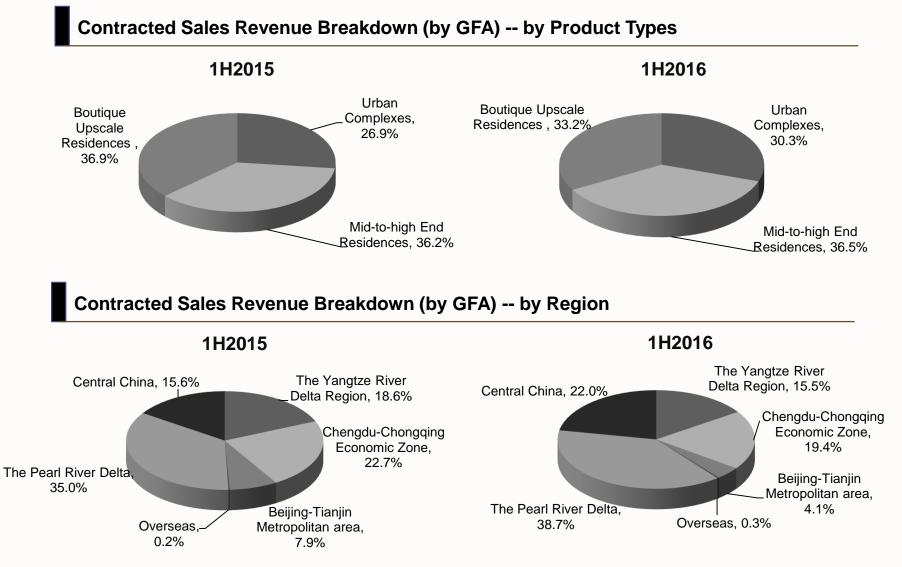
- ✓ Ccontracted sales for 1H2016 reached RMB4.81 billion, up by 18.9% y-o-y
- ✓ Aggregate sold GFA for 1H2016 reached 448,271 sq.m.

	Amount		GFA	
	(RMB million)	%	(sq.m.)	%
Chengdu-Chongqing Economic Zone	691.6	14.4	87,030	19.4
The Pearl River Delta	2,310.2	48.0	173,206	38.7
The Yangtze River Delta region	708.6	14.7	69,609	15.5
Beijing-Tianjin Metropolitan Area	285.4	5.9	18,487	4.1
Central China	675.0	14.0	98,655	22.0
Overseas	140.0	2.9	1,284	0.3
Total	4,810.8	100.0	448,271	100.0

More Diversified Revenue



花样年

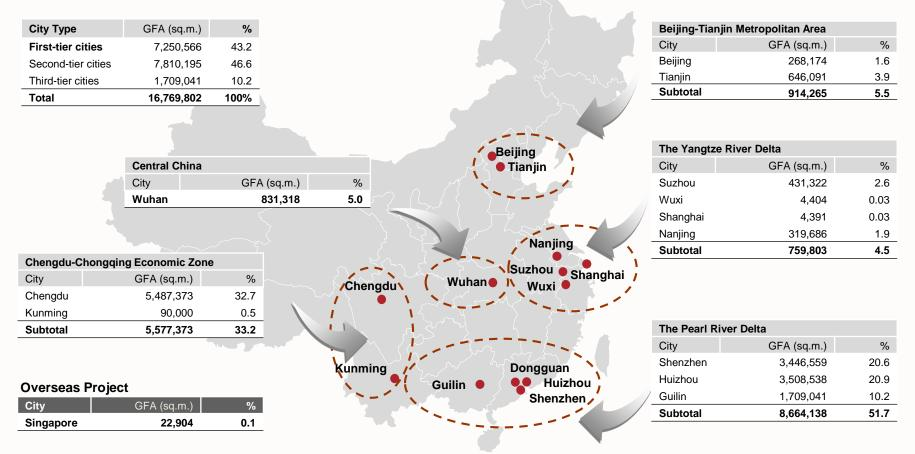


High Quality Land Bank



花样年

- ✓ During the reporting period, the Group continued to adhere to its prudent investment strategy and development direction of acquiring land in first-tier cities, e.g., Beijing, Shanghai and Shenzhen, which enjoy strong market potential and are capable of delivering prosperous return
- ✓ As at 30 June 2016, the Group's land bank aggregated approximately 16.77 million sq.m. in planned GFA, including planned GFA of properties with framework agreements signed aggregated 9.95 million sq.m.. Total land bank in first-tier cities⁽¹⁾ accounted for 43.2% of the total



(1) First -tier cities including Beijing, Shanghai, Great Shenzhen (including Huizhou projects) and Singapore.

Agenda



1. Business Review

2. Financial Review

3. Market Outlook for 2H2016

4. Appendix

Key Financial Highlights



花样年

	Profitability				
Gross profit <i>RMB1,480 million,</i> Y-o-Y up 27.5%	Net profit <i>RMB331 million,</i> Y-o-Y up 18.4%		Net profit attributable to Shareholders <i>RMB266 million,</i> Y-o-Y up 28.1%		
	Financial position				
Cash on hand <i>RMB5.46 billon</i>		Net gearing ⁽¹⁾ 78.06%			

Financing activities in 1H2016

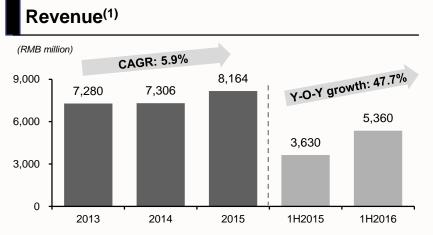
-In January 2016, completed a RMB1.1 billion 5-year domestic corporate bond issue at 7.29% coupon
-In May 2016, completed a RMB600 million 3-year offshore senior note issue at 9.50% coupon
-In May 2016, completed a RMB500 million 3-year domestic non-public bond issue at 7.50% coupon

(1) The calculation is (total interest bearing liabilities - total cash and bank deposits including restricted deposits) / Total Equity

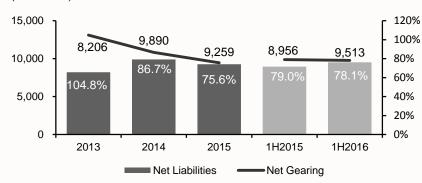
Steady Track Record of Financial



花样年

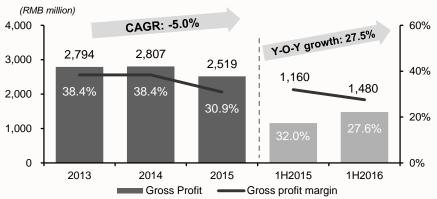


Net Liabilities and Net Gearing

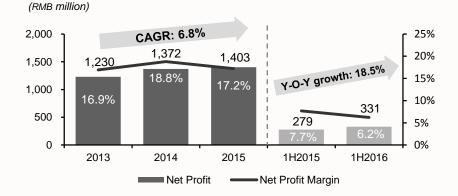


(RMB million)

Gross Profit and Gross Margin



Net Profit and Net Profit Margin



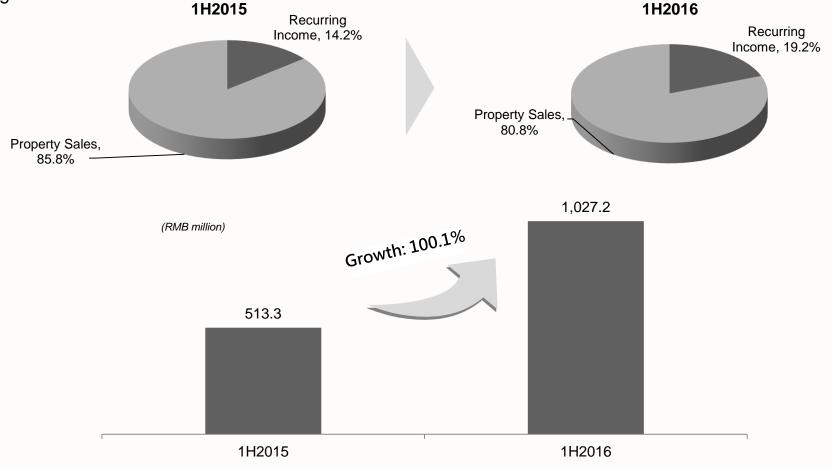
Persistent Enhancement of Property Services and Business Operating Capability



花样年

Recurring Revenue from Rental Income, Hotels and Community Services

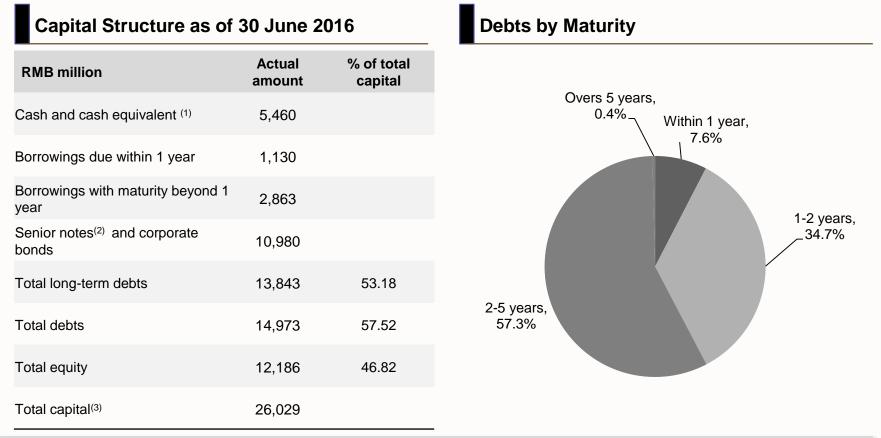
In 1H2016, our other businesses such as property operation and hotel services achieved sustainable growth.



Capital Structure and Debt Position



花样年



The net gearing of 1H2016 is 78.1%, decreased by 8.4 pts compared to that of end-2015. (The net gearing was 86.5% by end-2015 if the RMB710 million perpetual bonds issued last year were reclassified as debt). Our financial position remains robust with an appropriate debt profile

(2) Senior notes refer to 2012 senior notes, 2013 January senior notes, 2014 senior notes, 2015 senior notes and 2016 senior notes

(3) Total capital include total long-term borrowings and total equity

⁽¹⁾ Cash and cash equivalents included restricted bank deposits of RMB1.38 billion

Agenda



1. Business Review

2. Financial Review

3. Market Outlook for 2H2016

4. Appendix

Fantasia is about to Step Into the Second Stage of its Five-Year Strategic Transformation to Become a Financial Holding Group

"Two-step" Strategy:

To build an organic ecosystem by integrating internal and external resources and to transformed from rigid to flexible, from asset-heavy to asset-light business model during eight years from 2012 to 2020.

(2012 - 2015)

While building, adjusting and facilitating its business structure, the Group will achieve gradual transformation of its business system and model to eventually evolve into a financial holding group focusing on living spaces and experiences through strategic partnerships, mergers and acquisitions.

The second stage – a period of comprehensive expansion and rapid growth(2016-2020)

花样年

Early stage of development: traditional community manufacturer By establishing financial service engine as well as improving and building the two service platform of Colour Life and Home E&E to complete the strategic transformation of property and commercial business to foster and build unique cultural tourism, senior citizen services and education business model of Fantasia. The Group has completed the establishment of the two service platforms and the strategic transformation of development model. It has already established a co-existing, interdependent and sustainable community business ecosystem.

The first stage of "Two-step" strategic transformation



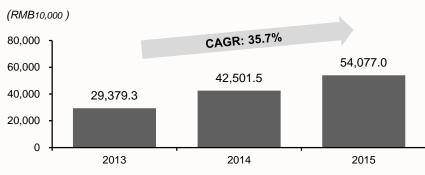


By 2020, a community service/financial organic ecosystem will be formed through integrating resources from internal and outside
To build, adjust and refine business structure, as well as to promote a platform that incubates self-started businesses and improve and cultivate "Community+" industries
Through strategic cooperation and M&As to achieve the Group's business system transformation, helping Fantasia become a financial holding group focuses on living

Enormous business opportunities of Chinese property management industry with positive outlook

花样年

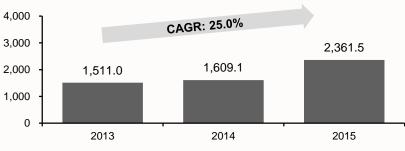
Operating Revenues from Property Service Enterprises Continued to Grow



Average No. of total operating revenue - China Top 100 Property Service Companies

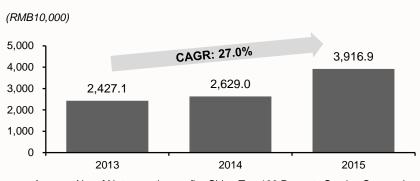


(10,000 sq.m.)



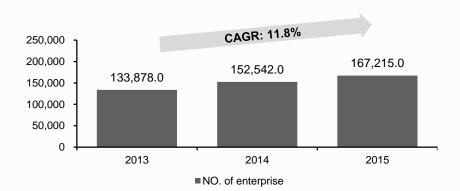
Average No. of GFA - China Top 100 Property Service Companies

Property Company Had a Positive Outlook in Profits

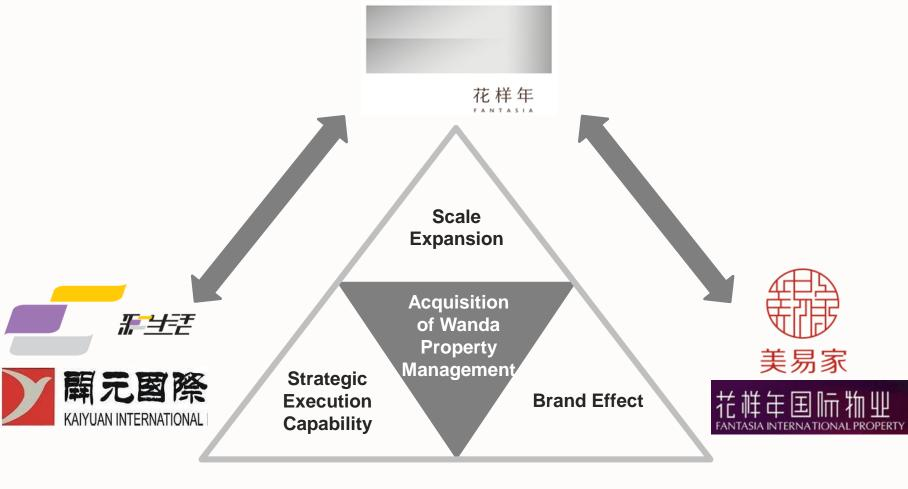


Average No. of Net operating profit - China Top 100 Property Service Companies

Newcomers into Property Service Industry Increased



Acquisition of Wanda Property Management – A combination of self-owned brand + external assets industry and finance



花样年

Agenda

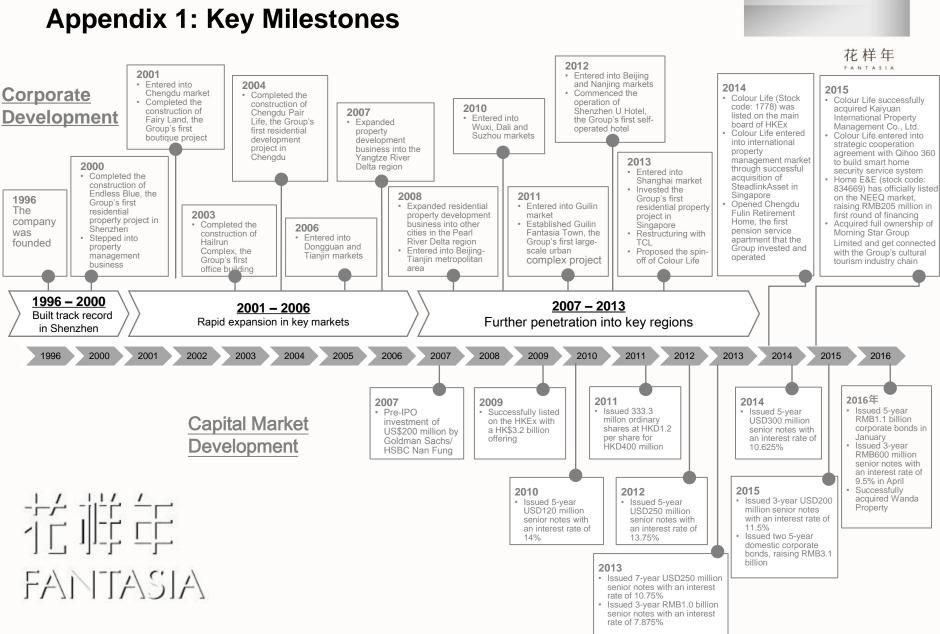


1. Business Review

2. Financial Review

3. Market Outlook for 2H2016

4. Appendix



Appendix 2: High Quality Land Bank

Land Bank Under Development



花样年

City	Project	GFA (sq.m.)	Land Use
Shenzhen			
	Lenian Plaza	127,123	Industrial Plant & Car Park
Huizhou			
	Huizhou TCL Kangchengsiji	146,318	Residential & Commercial
	Building 15# of Phase 2 of Kangchengsiji	22,966	Residential & Commercial
	Phase 3 of Kangchengsiji	200,163	Residential & Commercial
Guilin			
	B Block, North Coast of Guilin Lakeside Eden (excluding Building1&8#)	190,970	Residential & Commercial
	Block C2 of Guilin Lakeside Eden Community (excluding Building 3#)	89,060	Residential & Commercial
	Remaining Ancillary facilities of Block D of Guilin Lakeside Spring Dawn	17,326	Residential & Commercial
	Block E of Guilin Lakeside Spring Dawn	93,009	Residential & Commercial
Chengdu			
	Phase 2 of Meinian International Plaza	482,759	Residential, Commercial & Educationa
	Phase 1.2 and 1.3 of Longnian International Center	74,776	Residential & Commercial
	Phase 2.2 of Longnian International Center	171,234	Residential & Commercial
	Phase 3 of Grande Valley	42,640	Residential
	Land Plot 3# of Longnian Center of Pi County	141,504	Residential & Commercial
	Grande Valley 12-1	3,497	Residential & Commercial
Fianjin			
	Ancillary facilities of Phase 1.3 of Love Forever	2,679	Residential
	Phase 1 of Huaxiang	16,479	Residential
	Phase 5 of Love Forever	45,336	Residential
	Meinian International Plaza	99,803	Offices
Suzhou			
	Lago Paradise Land Plot 3#	10,700	Residential
	Suzhou Hailrun Plaza	255,868	Residential & Commercial
Nanjing			
A / l	Hailrun Plaza	319,686	Commercial
Vuhan	Dhase 2 of Louis Farming	CO 450	Desidential & Osman suist
	Phase 3 of Love Forever	68,458	Residential & Commercial
Singanara	Phase 2 of Wuhan Fantasia Town	186,860	Residential
Singapore	Love Forever	22.004	Residential & Commercial
		22,904	Residential & Commercial
otal		2,836,510	

High Quality Land Bank (Cont'd)



Land Bank Held for Future Development

Project	GFA (sq.m.)	Land Use
Xinghua Industrial Project Jiatianxia Project	40,000 251,018	Commercial & Financial Residential & Commercial
Remaining phases of Kangchengsiji	164,095	Residential & Commercial
Qiuchang Project	184,996	Residential
Land Plot Haoge	108,500	Residential & Commercial
Remaining phases of Wuxi Love Forever	4,404	Residential & Commercial
	4 0 4 0 0 7 0	
Remaining phases of Lakeside Eden	1,318,676	Residential & Commercial
Remaining phases of Belle Epoque	397,204	Residential, Commercial and Ancillary
Remaining phases of Grande Valley	684,448	Residential & Commercial
Phase 2.3 of Chengdu Longnian International Center	82,630	Residential & Commercial
Yaxinke Project	268,174	Commercial, Office & Carpark
Remaining phases of Love Forever	52,755	Residential
Remaining phases of Huaxiang	260,700	Residential
Yingcheng Lake Project	168,339	Residential, Commercial & Tourism
	3,985,939	
	Xinghua Industrial Project Jiatianxia Project Remaining phases of Kangchengsiji Qiuchang Project Land Plot Haoge Remaining phases of Wuxi Love Forever Remaining phases of Lakeside Eden Remaining phases of Belle Epoque Remaining phases of Belle Epoque Remaining phases of Grande Valley Phase 2.3 of Chengdu Longnian International Center Yaxinke Project Remaining phases of Love Forever Remaining phases of Love Forever Remaining phases of Huaxiang	Xinghua Industrial Project40,000 251,018Remaining phases of Kangchengsiji164,095 184,996Qiuchang Project164,095 184,996Land Plot Haoge108,500Remaining phases of Wuxi Love Forever4,404Remaining phases of Lakeside Eden1,318,676Remaining phases of Belle Epoque397,204Remaining phases of Grande Valley684,448 82,630Phase 2.3 of Chengdu Longnian International Center268,174Remaining phases of Huaxiang 260,700 Yingcheng Lake Project260,700 168,339

Strategic Project Planning and Execution



花样年

1H2016 Newly Commenced Projects

Region	Project	GFA (sq.m.)	Land Use
Yangtze River Delta region	Phase 2 of Nanjing Hailrun Plaza	3,429	Commercial
	Shanghai Aidu Apartment	4,391	Commercial
Chengdu-Chongqing economic zone	Phase 3 of Grande Valley	42,640	Residential
Pearl River Delta	Phase 4 of Huizhou Kangchengsiji	146,318	Residential & Commercial
Total		196,779	

1H2016 Completed Projects

Region	Project	GFA (sq.m.)
Yangtze River Delta region	West Residential Block of Suzhou Hailrun Complex	74,721
	Suzhou Lago Paradise Land Plot 4#	19,693
	Building 8# of Phase 1 of Huizhou Kangchengsiji	38,882
	Building 1# & 2# of Phase 1 of Huizhou Kangchengsiji	31,842
	Building 16# of Phase 2 of Huizhou Kangchengsiji	17,173
	Shenzhen Phase 2 of Able	85,428
Pearl River Delta	Building 1# of E1 Block, North Coast of Guilin Lakeside Eden	26,700
	Guangzhou Wonderland Kindergarten	4,270
	Building 1# & 8# of B Block, North Coast of Guilin Lakeside Eden	52,240
	Building 3# of Block C of Guilin Lakeside Eden	60,610
	Building 21-24# of Phase 3 of Guilin Fantasia Town	72,345
Total		483,904



花样年

Fantasia Creates Value

Please contact our IR team (Christy Zheng, <u>zhengjy@cnfantasia.com</u>) for further information or visit www.cnfantasia.com