

花样年

2017 Annual Results Presentation March 2018

Disclaimer



This presentation has been prepared by Fantasia Holdings Group Co., Limited (the "Company") solely for use at the presentation regarding the Company and its subsidiaries (collectively, the "Group").

No representation or warranty (whether express or implied) is made as to the fairness, accuracy, completeness or correctness of, and no reliance should be placed on, such information or opinions contained herein. None of the Company, any member of the Group, nor any of their respective affiliates or any of their directors, officers, employees, advisers or representatives shall have any liability whatsoever (for negligence or misrepresentation or in tort or under contract or otherwise) for any loss howsoever arising from any use of information presented at this presentation or otherwise arising in connection with this presentation.

This presentation does not constitute an offer to sell or the solicitation of an offer to buy any securities in the United States or any other jurisdiction in which such offer, solicitation or sale would be unlawful prior to registration or qualification under the securities laws of any such jurisdiction. No securities may be offered or sold in the United States absent registration or an applicable exemption from registration requirements. Any public offering of securities to be made in the United States will be made by means of a prospectus. Such prospectus will contain detailed information about the company making the offer and its management and financial statements. No public offer of securities is to be made by the Company in the United States.

This presentation contains statements that reflect the current beliefs and expectations of the Group and the Company about the future as of the respective dates indicated. These forward-looking statements are based on a number of assumptions about the operations of the Company and the Group and factors beyond the control of the Group and the Company and are subject to significant risks and uncertainties, and accordingly, actual results may differ materially from these forward-looking statements and no reliance should be placed on these forward-looking statements. The Group and the Company undertake no obligation to update these forward-looking statements for events or circumstances that occur subsequent to such dates.

Content

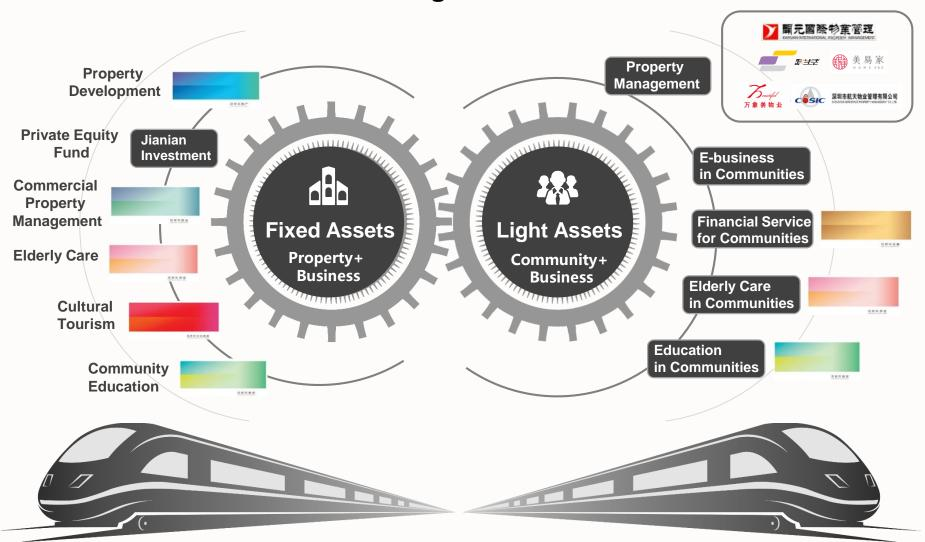
花样年

- 1. Business Review
- 2. Financial Review
- 3. Market Outlook for 2018
- 4. Appendix

Building an "industrial & financial group" of community-based integrated businesses, driven by two "locomotives" in the form of fixed assets & service businesses with asset-light model



花样年



Contracted sales in FY2017



- ✓ Recorded contracted sales of RMB20.16 billion, a significant increase of 65.2% and exceeded the full-year target of RMB15.0 billion
- ✓ Recorded contracted GFA of 1,909,998 sq.m., a significant increase of 44.1%

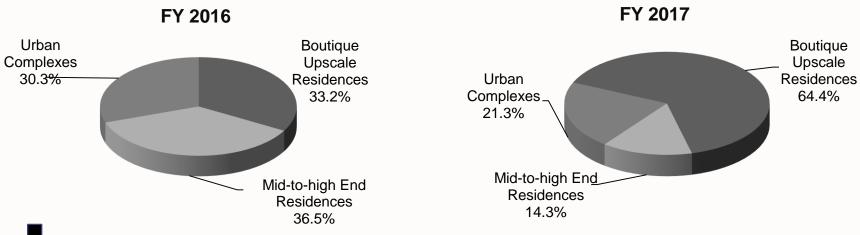
	Amount		GFA		
	(RMB million)	%	(sq.m.)	%	
Pearl River Delta	6,814.5	33.8	656,343	34.4	
Chengdu-Chongqing Economic Zone	3,809.4	18.9	507,561	26.6	
Beijing-Tianjin Metropolitan Area	191.0	0.9	25,401	1.3	
Yangtze River Delta Region	4,146.8	20.6	361,780	18.9	
Central China	4,408.1	21.9	352,478	18.5	
Overseas	794.5	3.9	6,435	0.3	
Total	20,164.3	100	1,909,998	100	

Diversified revenue

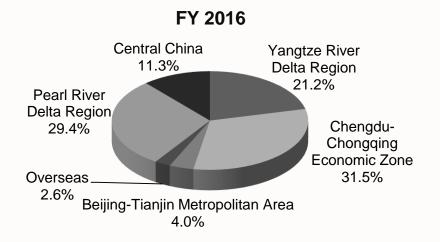


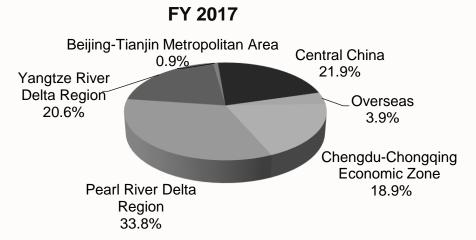
花样年

Contracted sales breakdown -- by products

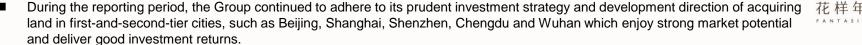


Contracted sales revenue breakdown -- by regions





High-quality land bank



As at 31 December 2017, the Group's land bank totaled approximately 19.79 million sq.m. in planned GFA. In which 15.61 million sq.m. was attributable to Fantasia Property Group, including 6.63 million sq.m. of planned GFA of properties under framework agreements. Land bank in first-tier cities (1) accounted for 25.9%, while second-tier cities accounted for 65.8% of the total land bank. Planned GFA of 4,187,233 sq .m. was attributable to the Parent Company's Fund⁽²⁾.

City Type	GFA (sq.m.)	%				Beijing-Tianjin	Metropolitan area	
First-tier cities	4,016,702	25.8				City	GFA (sq.m.)	%
Second-tier cities	10,273,828	65.8				Beijing	309,433	2.0
Third-tier cities	1,316,684	8.4				Tianjin	462,368	2.9
Total	15,607,211	100.00				Subtotal	771,801	4.9
Parent Co's Fund Projects Chengdu Ximei Project	GFA (sq.m.) 357,950	Central China						
Shanghai Guangfa Apartment Qingdao Jiaozhou Project	13,580 1,764,538	City	GFA (sq.m.)		ijing	Yangtze River	Delta region	
Qingdao Jimo Project	2,051,165	Wuhan	1,402,817	9.0	Tianjin \	City	GFA (sq.m.)	%
Γotal	4,187,233	Ganzhou	91,198	0.6		Suzhou	508,730	3.3
		Subtotal	1,494,015	9.6		Shanghai	5,766	0.1
						Nanjing	1,007,174	6.3
Chengdu-Chongqing	Economic Zo	ne	3 3		Naniina	Subtotal	1,521,669	9.7
	A (sq.m.)	%		2	Nanjing	1	1,021,000	
		12.4	5		Suzhou	an <mark>ghai</mark>		
Kunming 2	269,317	1.8	Chengdu	Wuhan	Suzilou			
Subtotal 6,8	392,738	14.2		4 5 5 VM		Pearl River De	lta ragion	
	7				3, 4	City	GFA (sq.m.)	%
			LUIN TUS		Ganzhoù	Shenzhen	2,135,176	13.7
				34.		Huizhou	1,566,327	10.0
				12 - 10 mg	Huizhou	Guilin		7.9
				Guilin		Guilli	1,225,486	
			Kunming /			Subtotal	4,926,988	31.6

- First-tier cities include Beijing, Shanghai and Greater Shenzhen (including projects in Huizhou)
- Projects which are not included in the balance sheet

The world's largest community services provider















Advanced Business Model

Advanced Business Expansion Service Quality

Advanced

Advanced **Human Resources**

Establish the community service ecosystem with comprehensive range of community-based services

Home E&E



Established in 2012, Home E&E mainly engaged in commercial properties and was listed on NEEQ in 2015 (delisted now). As of mid-2017, the contracted GFA under management was over 35 million sq.m.

###

Colour Life(1778)

Established in 2002. Colour Life has become the world's largest community services operator after over 10 years of development. As of end-2017, contracted GFA area under management was over 440 million sq.m.

Aerospace Property



CASIC 深圳市航天物业管理有限公司

In 2017, Home E&E acquired Aerospace Property Management, which operates and manages schools, industrial parks, government offices, cultural exhibition halls, hospitals, airports and wetland parks, etc., The contracted GFA under management is over 12 million sq.m.

Kaiyuan International



Kaiyuan International set the paragon of high-end residential property management, possessing more than 170 property management projects

Wanxiangmei (formerly Wanda Property)

In 2016, Fantasia acquired the office buildings, residential and commercial properties of Wanda Property (excluding shopping malls) with combined area of more than 40 million m2 under property management

Colour Life's successful consolidation of Wanxiangmei



花样年



Colour Life (As at 31 Dec 2017)

Revenue	1,628,698
Gross Profit	730,678
GP Margin	44.9%
Net Profit	350,649
	(RMB'000)

Wanxiangmei (As at 31 Oct 2017)

Revenue	1,235,986
Gross Profit	412,224
GP Margin	33.4%
Profit Before Tax	235,029
	(RMB'000)

Content



- 1. Business Review
- 2. Financial Review
- 3. Market Outlook for 2018
- 4. Appendix

Key financial highlights



花样年

Profitability

Gross Profit

RMB2.898 billion

Gross Profit Margin 29.6%

Net Profit

RMB1.410 billion

Financial Position

Cash on Hand

RMB16.442 billion

Net Gearing⁽¹⁾

76%

2017 Financing Activities

On 23 Jan 2017: Early redeemed USD300 million 10.625% senior notes due 2019

On 6 Jun 2017: Issued USD350 million 5.5% senior notes due 2018

On 28 Jun 2017: Issued USD300 million 7.95% senior notes due 2022

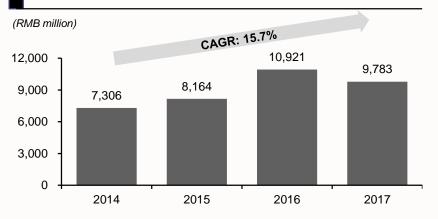
On 21 Dec 2017: Colour Life completed its first share placement since listing with proceeds

of HKD435 million

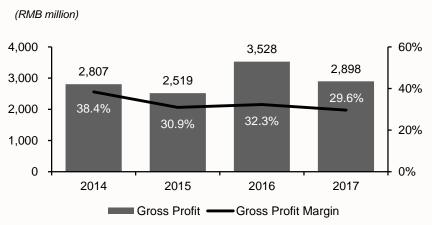
Steady & healthy financial track record

花样年

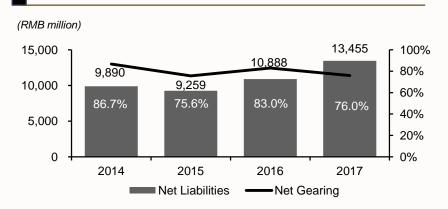
Revenue



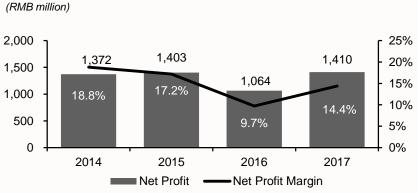
Gross profit & margin



Net liabilities & net gearing



Net profit & margin



Sustained growth in property management service & operation capabilities



花样年

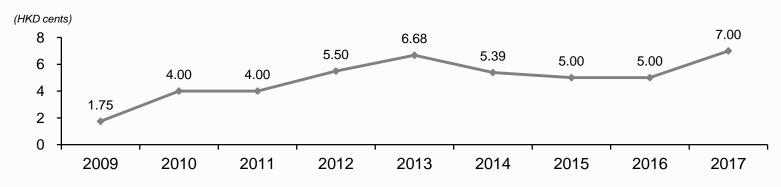
Recurring income from rental income, hotels and community services

In 2017, business segments (such as the operation of properties and hotels) which generated recurring income continued the growth momentum of the first half of the year well into the rest of the year, accounting for about one third of the Group's total revenue. The proportion represented an increase of 9.1 percentage points compared with that for the previous year.



Stable dividend payment since its HKEx listing

Maintained dividend payment every year since its listing on HKEx in 2009. Proposes the payment of a final dividend of 7 HKD cents per share in 2017.



Capital structure & debt position



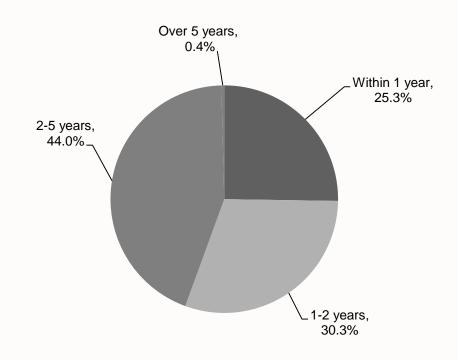
Capital structure as at 31 Dec 2017

RMB million	Actual amount	% of total capital
Cash and cash equivalent(1)	16,442	
Borrowings due within 1 year	3,022	
Borrowings with maturity beyond 1 year	6,842	
Senior notes ⁽²⁾ & onshore bonds	19,805	
Asset-backed securitization	228	
Total long-term debts	22,347	55.8
Total debts	29,896	74.7
Total equity	17,698	44.2
Total capital ⁽³⁾	40,045	

Net gearing at end-2017 was 76.0%, a significant decrease of 13 percentage points compared to first half 2017.

Maintained healthy financial position and debt management

Debts by maturity



⁽¹⁾ Cash and cash equivalents included restricted bank deposits of RMB2.107 billion

²⁾ Senior notes refer to 2012 senior notes, Jan 2013 senior notes, 2015 senior notes, May 2016 senior notes, Oct 2016 senior notes and Jun 2017 short-term senior notes

⁽³⁾ Total capital includes total long-term debts and total equity

Content



- 1. Business Review
- 2. Financial Review
- 3. Market Outlook for 2018
- 4. Appendix

Fixed assets: "Real Estate+" business that form a closed-loop system for real estate development



Pilot projects for real estate development

Properties for education


Education +
Real Estate

Health care +
Real Estate

Properties for Properties for

tourism +
Aviation
Industry Park

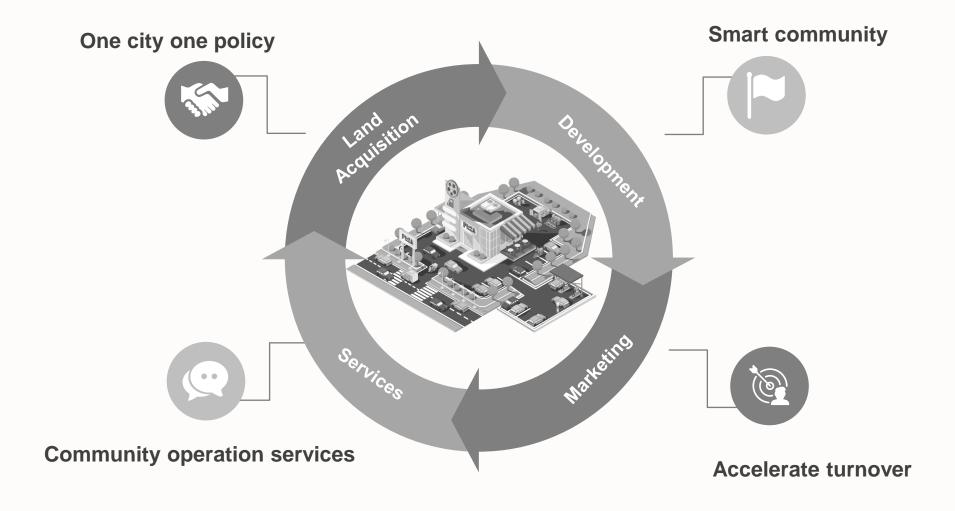
Properties for health and elderly care Smart community / Integration of various types of businesses into property development / Small towns with distinguishing features, etc.



Fixed assets: "Real Estate+" business that form a closed-loop system for real estate development



花样年



Asset-light model: "Community+" business, building a closed-loop system of community-based services



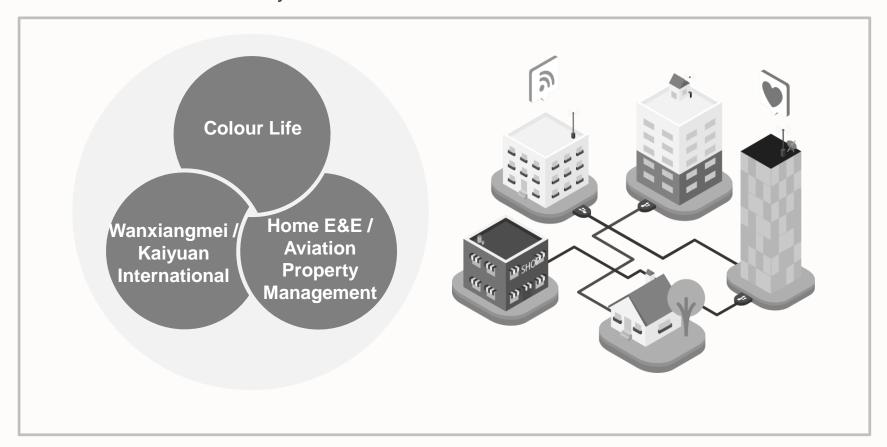
花样年

Properties with community-based services as pilot projects

Online community ecosystem / offline service brand system



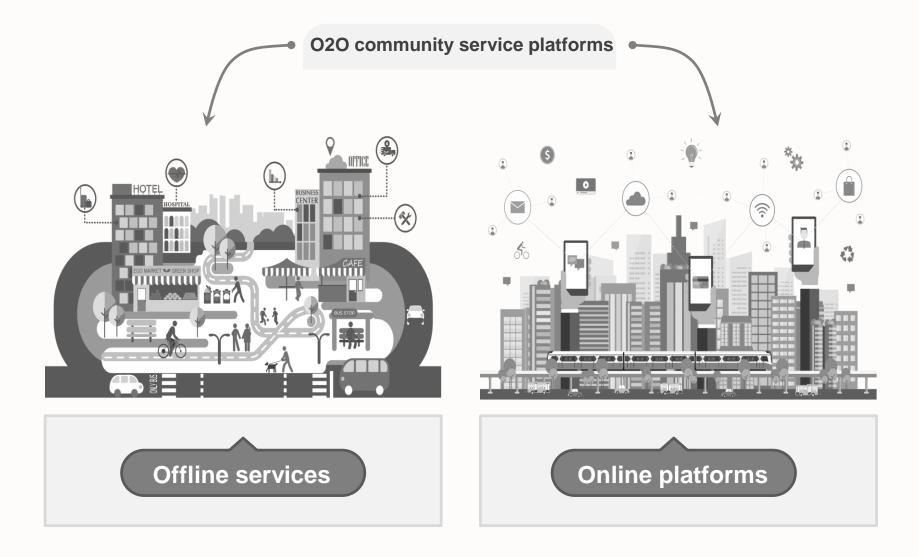
Elderly care, community business, education, etc.



Asset-light model: "Community+" business, building a closed-loop system of community-based services



花样年



Building up capabilities to operate internationalized businesses through integration of assets, financing & capital operation



Capabilities to operate internationalized businesses



Assets (investment / operation)



Funds (investment / financing)



Capital (capital operation)



Investment in & operation of properties



Asset management business



Aviation & tourism business



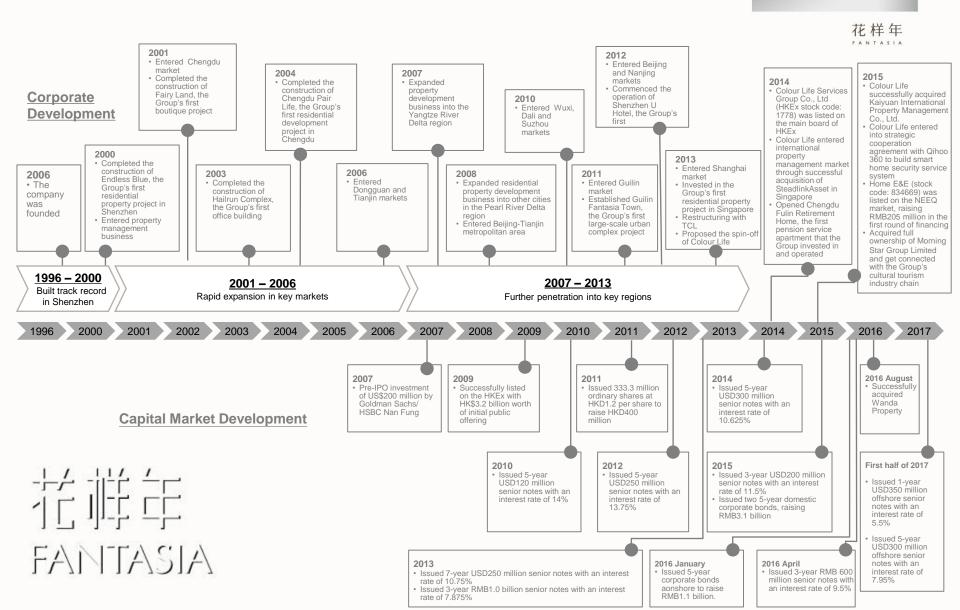
Assets & capabilities for providing community-based services

Content



- 1. Business Review
- 2. Financial Review
- 3. Market Outlook for 2018
- 4. Appendix

Appendix 1: key milestones



Appendix 2: high-quality land bank



Land bank under development

City	Project	GFA (sq.m.)	Land Use
Shenzhen	1 10,000	Or A (54.111.)	Lana 030
0.1.011.	Jiatianxia	64,241	Residential & Commercial
Huizhou		- '	
	Huizhou Kangchengsiji	171,108	Residential & Commercial
Guilin			
	Guilin Lakeside Eden	501,521	Residential & Commercial
Chengdu			
	Grand Valley	20,208	Residential & Commercial
	Longnian International Center	134,117	Residential & Commercial
	Xiangmendi	323,248	Residential & Commercial
	Shuangliu Jiatianxia	332,864	Residential & Commercial
Tianjin			
	Love Forever	2,679	Residential
	Huaxiang	15,916	Residential
Suzhou			
	Lago Paradise	152,006	Residential
	Taicang Taigucheng	63,741	Commercial/ Office
	Ningbo Cixi Yue Fu	236,729	Residential
Wuhan			
	Jinxiu Town	235,746	Residential & Commercial
Nanjing			
	Hailrun Complex	206,029	Commercial
	Love Forever	274,999	Residential & Commercial
Ganzhou			
	Yunding Mansion	91,198	Residential & Commercial
Total		2,926,349	

Appendix 2: high-quality land bank (cont'd)



Land bank held for future development

City	Project	GFA(sq.m.)	Land Use
Shenzhen			
	Jiatianxia	187,240	Residential & Commercial
	Huaxing Industrial Project	75,130	Commercial & Financial
Huizhou			
	Remaining of Kangchengsiji	25,806	Residential & Commercial
	Qiuchang Project	188,967	Residential
	Zijin Hua Fu	80,546	Residential
Shanghai	·	,	
	Guobang Huayuan	5,766	Office
Guilin			
	Lakeside Eden	723,965	Residential & Commercial
Chengdu			
	Belle Epoque	397,204	Residential, Commercial & Ancillary
	Grande Valley	667,737	Residential & Commercial
	Xiangmendi	166,752	Residential & Commercial
	Jiatianxia	456,354	Residential & Commercial
	Longnian International	23,289	Residential & Commercial
	Zhihui City	707,784	Residential & Commercial
	Ziyang Project	477,183	Residential & Commercial

Appendix 2: high-quality land bank (cont'd)



Land bank held for future development

City	Project	GFA(sq.m.)	Land Use
Beijing			
	Yaxingke Project	268,174	Residential
Nanjing			
	Love Forever Project	78,491	Residential
	Jiatianxia	347,655	Residential & Commercial
Tianjin			
	Love Forever	37,107	Residential
	Huaxiang	238,327	Residential
	Yingcheng Lake Project	168,339	Residential, Commercial & Tourism
Wuhan			
	Hankou Xingfu Wanxiang	50,417	Commercial
	No.1 Hanzhengjie	338,700	Commercial
	Flower Garden	180,000	Residential & Commercial
	Wuhan Pair Life	55,600	Residential
	Baishazhou Jinxiu Town Phase II	107,504	Residential & Commercial
Total		6,054,036	

Appendix 3: strategic project planning & execution



Projects started in 2017

Region	Project	GFA (sq.m.)	Land Use
	Gaochun Love Forever	374,999	Residential
	Taicang Taigucheng	63,741	Commercial / Office
Yangtze River Delta Region	Suzhou Lago Paradise	152,006	Residential
g	Jiangxi Ganzhou Yunding Mansion	91,198	Residential & Commercial
	Ningbo Cixi Yue Fu	236,729	Residential
Chengdu-Chongqing Economic Zone	North Xiangmendi	323,248	Residential & Commercial
	Shuangliu Jiatianxia	332,864	Residential & Commercial
	Chengdu Longnian International	59,341	Residential & Commercial
	Shenzhen Jiatianxia	64,241	Residential & Commercial
Pearl River Delta Region	Huizhong Kangchengsiji	171,108	Residential & Commercial
	Guilin Lakeside Eden	143,417	Residential & Commercial
Central China Region	Jinxiu City	235,746	Residential & Commercial
Total		2,248,638	

Appendix 4: strategic project planning & execution





Projects completed in 2017

Region	Project	GFA (sq.m.)
Yangtze River Delta Region	Suzhou Hailrun Business and Apartment Project	250,690
	Suzhou Lago Paradise	10,712
	Nanjing Hailrun	89,847
Pearl River Delta Region	Huizhou Kangchengsiji	308,711
	Guilin Lakeside Eden	73,768
Central China Region	Wuhan Fantasia Town	108,031
Chengdu-Chongqing	Chengdu Grand Valley	42,639
Economic Zone	Chengdu Longnian International	141,450
Total		1,025,848

花样年

Fantasia Creates Value

Please contact our IR team (<u>ir@cnfantasia.com</u>) for further information or visit www.cnfantasia.com