



## The **QUITY** 極致人生 of Life

### GLORIOUS PROPERTY HOLDINGS LIMITED

(Incorporated in the Cayman Islands with limited liability)

Stock Code: 00845

**ANNUAL REPORT 2021** 

## Contents

2	Corporate	Information

### **Management Discussion and Analysis**

- Annual Highlights
- Market Review
- Business Review
- Future Outlook
- Financial Review
- Biographies of Directors and Senior Management
- Corporate Governance Report
- Report of the Directors
- 66 Independent Auditor's Report
- Consolidated Balance Sheet
- Consolidated Statement of Comprehensive Income
- 73 Consolidated Statement of Changes in Equity
- 74 Consolidated Statement of Cash Flows
- Notes to the Consolidated Financial Statements
- Five-Year Financial Summary
- Particulars of Major Properties Held

## **Corporate Information**

### **BOARD OF DIRECTORS**

### **Executive Directors**

Mr. Ding Xiang Yang (Chairman and Chief Executive Officer) Mr. Xia Jing Hua (Chief Financial Officer) Mr. Yan Zhi Rong

### **Independent Non-Executive Directors**

Prof. Liu Tao Dr. Hu Jinxing Mr. Han Ping

### **AUDIT COMMITTEE**

Prof. Liu Tao *(Chairman)* Dr. Hu Jinxing Mr. Han Ping

### REMUNERATION COMMITTEE

Dr. Hu Jinxing *(Chairman)* Mr. Ding Xiang Yang Prof. Liu Tao

### NOMINATION COMMITTEE

Mr. Ding Xiang Yang *(Chairman)*Dr. Hu Jinxing
Mr. Han Ping

## CORPORATE GOVERNANCE COMMITTEE

Mr. Ding Xiang Yang *(Chairman)* Prof. Liu Tao Mr. Xia Jing Hua

### FINANCE COMMITTEE

Mr. Ding Xiang Yang Mr. Xia Jing Hua

### **COMPANY SECRETARY**

Ms. Leung Yin Fai

### **AUDITOR**

PricewaterhouseCoopers Certified Public Accountants and Registered Public Interest Entity Auditor

### **LEGAL ADVISERS**

Paul Hastings Conyers Dill & Pearman

### REGISTERED OFFICE

Cricket Square Hutchins Drive P.O. Box 2681 Grand Cayman KY1-1111 Cayman Islands

## HEADQUARTER AND PRINCIPAL PLACE OF BUSINESS IN HONG KONG

Suites 1508-10, 15/F Shui On Centre 6-8 Harbour Road Wanchai Hong Kong

## PRINCIPAL PLACE OF BUSINESS IN THE PRC

41st Floor, Shanghai Sunglow Riverfront Center No. 899 Ruining Road Xuhui District Shanghai, China

### **Corporate Information**

### PRINCIPAL SHARE REGISTRAR

Conyers Trust Company (Cayman) Limited Cricket Square, Hutchins Drive P.O. Box 2681 Grand Cayman KY1-1111 Cayman Islands

### HONG KONG SHARE REGISTRAR

Computershare Hong Kong Investor Services Limited Shops 1712–1716, 17th Floor Hopewell Centre 183 Queen's Road East Wanchai, Hong Kong

### **CONTACT**

Investor Relations Department Glorious Property Holdings Limited Suites 1508-10, 15/F Shui On Centre 6-8 Harbour Road Wanchai Hong Kong

Telephone: (852) 3101 4888 Facsimile: (852) 3101 4688 Email: ir@gloriousphl.com.cn

### **KEY DATES**

Closure of Register of Members 29 August 2022 to 1 September 2022

Annual General Meeting
1 September 2022

### CHOICE OF LANGUAGE OR MEANS OF RECEIPT OF CORPORATE INFORMATION

This annual report is now available in printed form and on the website of the Company. If shareholders who have received or chosen to receive this annual report by electronic means and

- wish to receive a printed copy; or
- 2. for any reason have difficulty in receiving or gaining access to this report on the Company's website,

they may obtain a printed copy free of charge by sending a request to the Company's Hong Kong Share Registrar by email at gloriousphl.ecom@computershare.com.hk or by post to 17M Floor, Hopewell Centre, 183 Queen's Road East, Wanchai, Hong Kong.

For shareholders who wish to change their choice of language or means of receipt of the Company's future corporate communications, free of charge, they could at any time notify the Company's Hong Kong Share Registrar by email or by post.

### **WEBSITE**

www.gloriousphl.com.cn

### STOCK CODE

00845

# Management Discussion and Analysis Annual Highlights

### **ANNUAL HIGHLIGHTS**

- In 2021, the Group recorded a revenue of RMB3,317.6 million and the delivered gross floor area ("GFA") was 349,820 sq.m.
- In 2021, the Group achieved property sales of RMB6,838.0 million and the GFA sold was 334,612 sq.m.
- In 2021, the Group recorded a loss attributable to the owners of the Company of RMB5,150.0 million
- As at 31 December 2021, total borrowings was RMB20,084.0 million and gearing ratio was 6,483.4%
- As at 31 December 2021, the Group had a total land bank of 6.3 million sq.m. and the average land cost was RMB1,571 per sq.m.

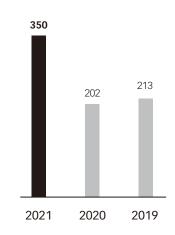
### **RESULTS HIGHLIGHTS**

	2021	2020
Revenue (RMB'000)	3,317,582	2,807,674
GFA sold and delivered (sq.m.)	349,820	202,019
Gross (loss)/profit (RMB'000)	(1,091,106)	1,148,882
(Loss)/profit attributable to the owners of the Company (RMB'000)	(5,150,032)	81,003
Basic (loss)/profit per share attributable to the owners of the Company (RMB per share)	(0.66)	0.01

### Revenue RMB (million)

# 3,318 2,808 2021 2020 2019

## GFA sold and delivered ('000 sq.m.)



### Management Discussion and Analysis Annual Highlights

### **BUSINESS INFORMATION HIGHLIGHTS**

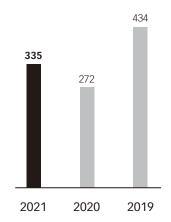
	2021	2020
Property sales (RMB'000)	6,838,002	6,811,667
GFA sold (sq.m.)	334,612	272,116
Total land bank (sq.m.)	6,267,738	6,568,615
Average land cost (RMB per sq.m.)	1,571	1,543

### Property sales

RMB (million)

## GFA sold ('000 sq.m.)





### OTHER KEY FINANCIAL INFORMATION

RMB'000	2021	2020
Total assets	49,889,156	51,813,827
Total liabilities	(49,464,515)	(46,225,337)
Total equity	424,641	5,588,490
Current borrowings	20,084,005	20,263,735
Non-current borrowings	_	_
Total borrowings	20,084,005	20,263,735
Gearing ratio <sup>(1)</sup>	6,483.4%	347.9%

### Note:

<sup>(1)</sup> Gearing ratio is calculated as net debt (calculated as total borrowings (excluding loans from a non-controlling interest) less cash and bank balances) divided by total equity attributable to the owners of the Company.

# Management Discussion and Analysis Market Review

### **MARKET REVIEW**

2021 was the third year of the global spread of the COVID-19 pandemic. Globally, the pandemic has not been effectively controlled, and the number of newly confirmed cases overseas is still hovering at a high level. However, the worldwide use of vaccines plays a decisive role in curbing the spread of the pandemic and has a revolutionary significance in curbing its impact. Under the dual pressure of coordinating economic growth with pandemic prevention and control, the world's major economies saw very fragile economic recovery. In contrast, the Chinese government's proactive and targeted anti-pandemic measures and macro policies have helped China's economy take the lead in getting out of the shadow of the pandemic. The complete industrial system and strong human and technical foundation have guaranteed the stability of the domestic industrial production level. The Chinese economy is still recovering steadily with long-term sound growth momentum consolidated. The Sino-US game is also showing a long-term trend.

The transaction volume of new homes and second-hand homes in the first- and second-tier Chinese cities saw a significant year-on-year increase in the first guarter of 2021. The figure remained volatile at high levels in the second quarter. The sales area in the Yangtze River Delta region stayed high. From the perspective of the whole country, the central government further adhered to the principle of "houses should be for living in, not for speculation" at the national real estate policy level. It stepped up efforts to push municipal governments to fulfill their primary responsibility, established a real estate linkage mechanism and took actions to achieve the goals of stabilising land prices, home prices and market expectations. In addition, a number of tight policies for property developers' financing were released, making property developers fall into a dilemma of tight liquidity. Some property developers got caught in negative credit events. The "three red lines" regulating property developers' financing and the management system of real estate loan concentration entered a normal implementation stage. With the continuous tightening of real estate financing and the frequent release of regulatory policies, the development of the real estate sector across China became more varied due to differentiation in population and resources in the second half of 2021. The expectations on home buying in the first- and second-tier cities have eased. The rise of central cities and city clusters increased the policy preference for talent competition. The development of rental housing is again on the agenda. Without phased benefits, the third- and fourth-tier cities saw declining activeness. After the local governments tightened administrative restrictions and market oversight, the long-acting regulation mechanism for the real estate sector has been guided and supplemented again.

The Group's contracted property sales saw a significant year-on-year rise in the first half of 2021, largely because of the smooth launch and effective sales of Tower 16 of Shanghai Bay Project. It satisfied the property buyers' goals of improving living quality and the appreciation on high-end investments. Both the project sales and payment collection ratio achieved relatively satisfactory results, which effectively supported the Group's operating performance requirements and capital operation needs in the first half of 2021. As two other projects whose sales may take up a large share failed to be launched in the second half of 2021, and the increased government regulation caused uncertainty in the acquisition of pre-sale permits. Consequently, the Group failed to meet the full-year sales targets and the payment collection target. Despite financial strain, the Group was able to complete most of the scheduled construction of projects and launch the pre-sale of certain projects as scheduled. However, one of the Group's current priorities is to cutting debt and adjusting structure, increasing targeted sales efforts and effectiveness, and making up for daily cash flow gaps.

In 2021, the Group further strengthened operation control, optimised organisational structure and curbed costs, etc. Starting from control efficiency, the Group went on front line and adjusted and increased marketing support for projects to achieve targets. In the meantime, it enhanced the cutting-edge capability of real estate design and development to enable brand building and design for products and projects to fit more urban aesthetics. The Group will continuously focus on strengthening management to make a sale and collect payments, and accelerate business invitation and sales, aiming to achieve the target of structure adjustment and debt reduction. Efforts will be made to balance and improve cash flows, in a bid to promote its healthy and steady development.

### **BUSINESS REVIEW**

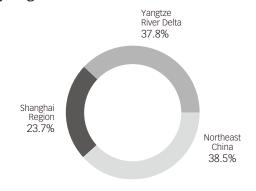
### I. Revenue

For the year ended 31 December 2021, the Group recorded a consolidated revenue of RMB3,317.6 million, representing an increase of 18.2% from RMB2,807.7 million in 2020. The sold and delivered GFA increased by 73.2% to 349,820 sq.m. in 2021 from 202,019 sq.m. in 2020. The average selling price recognised decreased by 29.3% to RMB9,421 per sq.m. in 2021 from RMB13,317 per sq.m. in 2020.

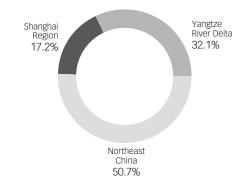
In 2021, the Group recognised revenue (including revenue from property sales and interior decoration) from a total of 17 projects and the recognised revenue was largely attributable to the projects in the Yangtze River Delta (excluding Shanghai) and Northeast China. In 2021, 23.7% of the revenue was contributed by projects in the Shanghai Region, 37.8% by projects in the Yangtze River Delta (excluding Shanghai), 38.5% by projects in the Northeast China, while projects in the Pan Bohai Rim had no revenue contribution in the current year. In 2021, the 10 projects located in the second- and third-tier cities accounted for 76.3% of the Group's total revenue, while the proportion of revenue attributable to the seven projects located in the first-tier cities (Shanghai and Beijing) decreased to 23.7%.

In 2021, the Group only had new phase of properties completed and delivered from two projects namely Hefei Bashangjie Project and Changchun Villa Glorious, for which the average selling price was much lower than the projects in Shanghai. On the other hand, the Group continued to apply extra effort the current year in selling the stock of carpark units and the remaining residential units in different cities, the average selling price of carpark units were substantially lower than the residential units. Certain of the Group's property projects that had completed and delivered in earlier years only had revenue derived from the sale of carpark units in the current year, thus the average recognised selling prices were substantially lower than the prices of residential units in the local market. Due to the aforementioned reasons, the Group's overall average recognised selling price to further decrease from RMB13,317 per sq.m. in 2020 to RMB9,421 per sq.m. in 2021. The proportion of recognised revenue from the properties of the projects in Shanghai Region decreased in the current year, which contributed 23.7% of the Group's recognised revenue (including revenue from property sales and interior decoration) and 17.2% of the sold and delivered GFA, respectively. All these recognised revenue were all derived from the sale of remaining units and carpark units. The delivery of properties from Tower 15 and Tower 16 of Shanghai Bay in Shanghai is expected in 2022, thus such revenue was not recognised in current year and it continued to sell the remaining units and carpark units in 2020, giving rise to total recognised revenue (excluding revenue from interior decoration of properties) of RMB467.3 million, in which the average selling price of residential units sold was more than RMB100,000 per sq.m.. In the current year, the last two towers of residential units of Hefei Bashangjie Project was completed and delivered, together with its remaining units, it delivered a total GFA of approximately 81,400 sq.m., which contributed recognised revenue of RMB1,169.6 million for the Yangtze River Delta. On the other hand, Changchun Villa Glorious also completed a new phase of residential properties in the second half of the current year. Together with the sale of remaining units and carpark units, Changchun Villa Glorious delivered properties of approximately 173,500 sq.m. in 2021, for which contributed RMB1,266.9 million to the Northeast China Region's recognised revenue for 2021. During 2021 projects in Pan Bohai Rim only had property pre-sales activities (see details in "II. Property Sales") and had no revenue contribution in the current year.

### Percentage of Revenue by Region in 2021



## Percentage of GFA sold and delivered by region in 2021



### BUSINESS REVIEW (Continued)

### I. Revenue (Continued)

Projects sold and delivered in 2021 and 2020 included:

			2021			2020	
Property projects	City	Revenue	GFA sold and delivered	Average selling price recognised	Revenue	GFA sold and delivered	Average selling price recognised
		(RMB'000)	(sq.m.)	(RMB per sq.m.)	(RMB'000)	(sq.m.)	(RMB per sq.m.)
Sunshine Venice	Shanghai	150,809	14,726	10,241	1,790	225	7,956
Shanghai Bay	Shanghai	467,263	17,832	26,204	1,240,274	24,858	49,894
Shanghai City Glorious	Shanghai	42,321	5,148	8,221	22,695	3,376	6,722
Chateau De Paris	Shanghai	10,163	740	13,734	6,460	494	13,077
Shanghai Park Avenue	Shanghai	3,282	340	9,653	_	_	N/A
Royal Lakefront	Shanghai	54,254	13,112	4,138	_	_	N/A
Holiday Royal	Shanghai	36,754	8,400	4,735	23,182	663	34,965
Sunshine Bordeaux	Beijing	_	_	N/A	31,242	5,625	5,554
Sunshine Holiday	Tianjin	_	_	N/A	419	59	7,102
No.1 City Promotion	Wuxi	30,776	11,910	2,584	449,362	40,562	11,078
Nantong Villa Glorious	Nantong	10,623	3,507	3,029	4,174	1,252	3,334
Nantong Royal Bay	Nantong	21,155	3,299	6,413	7,909	887	8,917
Nantong Glorious Chateau	Nantong	229	40	5,725	746	318	2,346
Hefei Bashangjie Project	Hefei	1,169,602	81,409	14,367	11,184	1,763	6,344
Hefei Royal Garden	Hefei	20,587	12,053	1,708	10,558	5,549	1,903
Sunny Town	Shenyang	3,367	644	5,228	37,854	6,927	5,465
Harbin Royal Garden	Harbin	7,103	2,964	2,396	10,713	3,432	3,122
Changchun Villa Glorious	Changchun	1,266,909	173,571	7,299	823,218	104,582	7,872
Dalian Villa Glorious	Dalian	619	125	4,952	8,581	1,447	5,930
Sub-total		3,295,816	349,820	9,421	2,690,361	202,019	13,317
Interior decoration for properties sold:							
Shanghai Bay	Shanghai	21,766			117,313		
Total		3,317,582			2,807,674		

### **BUSINESS REVIEW** (Continued)

### **II. Property Sales**

In 2021, the Group achieved property sales of RMB6,838.0 million, representing a YOY increase of 0.4%. The GFA sold was 334,612 sq.m., representing a YOY increase of 23.0%.

During the year, the Group's property sales amount was largely attributable to the projects in Shanghai Region, while the GFA sold was more evenly distributed among the four regions. During 2021, projects in Shanghai Region continued to contribute the most substantial amount to the Group's property sales, totaled RMB4,718.2 million, of which was mainly derived from Shanghai Bay project. Following the launch of Tower 15 of Shanghai Bay project in the first half of 2020, the Group launched properties from Tower 16 in the first half of 2021 and the sales was also strong. The high-end properties from Shanghai Bay Project contributed property sales (including Tower 16 and the other remaining units and carpark units) of RMB4,364.7 million for 2021, and represented 63.8% of the Group's total property sales for 2021. The property sales amounts for the Group's other three regions were evenly distributed, comprised RMB799.6 million for Yangtze River Delta, RMB523.2 million for Pan Bohai Rim and RMB797.1 million for the Northeast China, respectively, and represented 11.7%, 7.6% and 11.7% of the Group's total property sales. Apart from Tower 16 of Shanghai Bay project in Shanghai, the Group also had new launches of properties from three projects, namely Changchun Villa Glorious in the Northeast China, Nanjing Royal Bay in the Yangtze River Delta and Tianjin Royal Bay Seaside in the Pan Bohai Rim, which achieved property sales of RMB789.3 million, RMB542.6 million and RMB252.7 million for the year, respectively. Apart from the abovementioned four projects that had new launch of properties, the Group also sped up to sell the remaining property units and carpark units of the other projects. During the year ended 31 December 2021, these other projects achieved aggregate property sales of RMB888.7 million.

During the year ended 31 December 2021, the Group's overall average selling price was RMB20,436 per sq.m., which was 18.4% lower than RMB25,032 per sq.m. for 2020, mainly due to larger proportion of property sales arising from properties from projects in the second- and third-tier cities as well as due to the promotion of sales of inventory carpark units also dragged down the overall selling prices.

Property sales for 2021 from the first-tier cities (Shanghai and Beijing) and second- and third-tier cities amounted to RMB4,988.6 million and RMB1,849.4 million respectively, which accounted for 73.0% and 27.0% of the Group's total property sales for 2021 respectively.

### BUSINESS REVIEW (Continued)

### II. Property Sales (Continued)

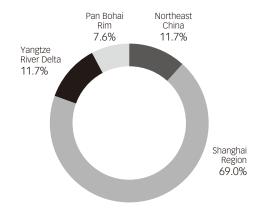
Property sales and GFA sold by region in 2021 and 2020 were as follows:

Region	Property sales (RMB'000)			GFA sold (sq.m.)		
	2021	2020	Change (%)	2021	2020	Change (%)
Shanghai Region	4,718,182	5,022,082	-6.1%	101,410	75,516	34.3%
Yangtze River Delta <sup>(2)</sup>	799,558	631,969	26.5%	73,777	71,908	2.6%
Pan Bohai Rim	523,177	587,875	-11.0%	45,224	58,405	-22.6%
Northeast China	797,085	569,741	39.9%	114,201	66,287	72.3%
Total	6,838,002	6,811,667	0.4%	334,612	272,116	23.0%

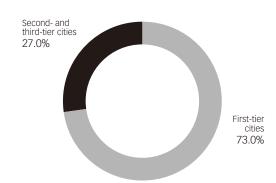
Note:

(2) Includes property sales attributable to a joint venture for all years presented.

## Percentage of property sales by region in 2021



## Percentage of property sales in first-, second- and third-tier cities in 2021

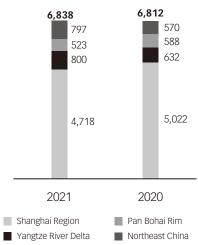


### BUSINESS REVIEW (Continued)

### II. Property Sales (Continued)

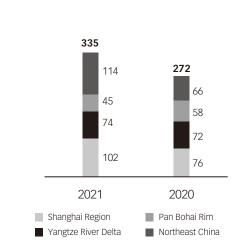
### Property sales by region

RMB (million)



### GFA sold by region

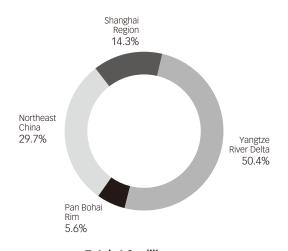
('000 sq.m.)



In 2022, the Group expects to launch properties from 12 projects to the market for sale with a saleable GFA of approximately 1.3 million sq.m..

Shanghai Region, Yangtze River Delta, Pan Bohai Rim and Northeast China account for 14.3%, 50.4%, 5.6% and 29.7% respectively of the Group's saleable GFA which are expected to be available for sale in 2022.

### Resources available for sale in 2022



Total: 1.3 million sq.m.

### BUSINESS REVIEW (Continued)

### II. Property Sales (Continued)

Details of the projects which are expected to be available for sale in 2022 are as follows:

City		Project	Saleable GFA (sq.m.)	Interests attributable to the Group
Shar	nghai Region			
1	Shanghai	Shanghai Bay	75,640	100%
2	Shanghai	Shanghai City Glorious	11,482	100%
3	Shanghai	Sunshine Venice	37,113	100%
4	Shanghai	Caohejing Project	61,641	100%
	Subtotal		185,876	
Yang	gtze River Delta			
5	Nanjing	Nanjing Royal Bay	42,965	60%
6	Nantong	Nantong Glorious Chateau	165,802	100%
7	Nantong	Nantong Royal Bay	238,215	100%
8	Hefei	Hefei Bashangjie Project	153,650	100%
9	Wuxi	No.1 City Promotion	55,185	100%
	Subtotal		655,817	
Pan	Bohai Rim			
10	Beijing	Royal Mansion	2,802	100%
11	Tianjin	Tianjin Royal Bay Seaside	69,353	100%
	Subtotal		72,155	
Nort	heast China			
12	Changchun	Changchun Villa Glorious	386,765	100%
	Subtotal		386,765	
Tota	ıl		1,300,613	

### **BUSINESS REVIEW** (Continued)

### III. Construction and Development

In 2021, the total GFA completed by the Group was approximately 301,000 sq.m. and approximately 149,000 sq.m. was added to the new construction area. As at 31 December 2021, the Group had projects with a total area under construction of 2.3 million sq.m..

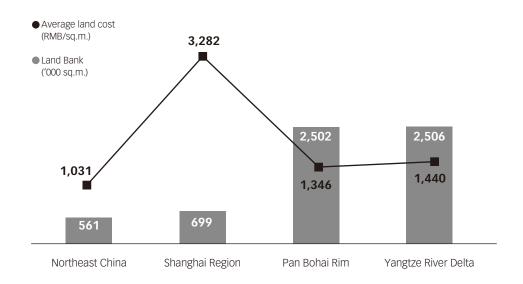
### IV. Land Bank

The Group maintained a prudent investment strategy in acquiring land and acquired new land based on the condition of cash flow and financial resources.

The Group did not acquire any new land parcel during 2021.

Distribution of land bank by region as at 31 December 2021 was as follows:

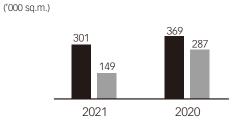
### Distribution of land bank by region



As at 31 December 2021, the total land bank of the Group for which land use right certificates had been obtained or land acquisition agreements had been signed was 6.3 million sq.m. and the average land cost was RMB1,571 per sq.m.. The relatively low-cost land bank provided the Group with a strong guarantee in maintaining its sustainable development and generating higher profit margins in the future.

The Group's land bank was evenly distributed over first-, second- and third-tier cities, of which 12.6% was in first-tier cities and 87.4% in second- and third-tier cities.

### GFA completed/newly started



CompletedNewly started

### BUSINESS REVIEW (Continued)

### IV. Land Bank (Continued)

Details of land bank by project as at 31 December 2021 were as follows:

Proje	ct	City	Location	Use	Land bank (sq.m.)	Average land cost (RMB per sq.m.)	Interests attributable to the Group
Shan	ghai Region						
1	Shanghai Bay	Shanghai	Xuhui District	Residential, serviced apartment, office and commercial	312,885	611	100%
2	Sunshine Venice	Shanghai	Putuo District	Residential, office and commercial	83,421	554	100%
3	Royal Lakefront	Shanghai	Fengxian District	Residential and commercial	112,290	1,870	100%
4	Caohejing Project	Shanghai	Xuhui District	Office, hotel and commercial	99,319	9,703	100%
5	Zhongcao Xincun Project	Shanghai	Xuhui District	Serviced apartment and commercial	91,000	9,703	100%
	Subtotal				698,915	3,282	
Yang	tze River Delta						
6	Nantong Glorious Chateau	Nantong	New District, Rugao Port Zone	Residential and commercial	869,029	460	100%
7	Nantong Glorious Plaza	Nantong	New District	Hotel, office and commercial	297,486	348	70%
8	Nantong Royal Bay	Nantong	Chongchuan District	Residential, office and commercial	381,814	4,719	100%
9	Hefei Bashangjie Project	Hefei	Yaohai District	Residential, hotel, office and commercial	849,701	881	100%
10	Hefei Royal Garden	Hefei	Luyang District	Residential, hotel and commercial	20,000	1,207	100%
11	Nanjing Royal Bay	Nanjing	Gulou District	Residential and commercial	88,148	6,013	60%
	Subtotal				2,506,178	1,440	

### BUSINESS REVIEW (Continued)

### IV. Land Bank (Continued)

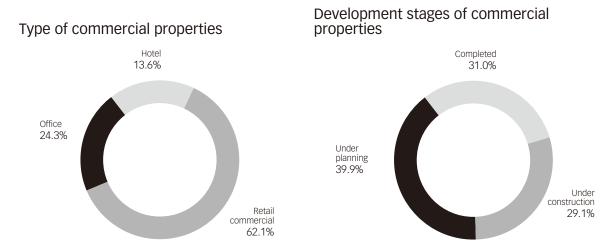
Proje	ect	City	Location	Use	<b>Land bank</b> (sq.m.)	Average land cost (RMB per sq.m.)	Interests attributable to the Group
Pan E	Bohai Rim						
12	Tianjin Royal Bay Seaside	Tianjin	Dagang District	Residential, hotel and commercial	841,727	1,396	100%
13	Tianjin Royal Bay Lakeside	Tianjin	Tuanbohu District	Residential and commercial	1,567,303	1,225	70%
14	Royal Mansion	Beijing	Haidian District	Residential and commercial	78,102	3,395	100%
15	Sunshine Bordeaux	Beijing	Daxing District	Residential and commercial	14,522	493	100%
	Subtotal				2,501,654	1,346	
Nortl	heast China						
16	Sunny Town	Shenyang	Yuhong District	Residential and commercial	119,391	1,133	100%
17	Changchun Villa Glorious	Changchun	New and High-tech District	Residential and commercial	441,600	1,004	100%
	Subtotal				560,991	1,031	
Total					6,267,738	1,571	

### BUSINESS REVIEW (Continued)

### V. Development of Commercial Properties

The Group will steadily foster the development of its commercial properties. As at 31 December 2021, the Group has total GFA of 2.6 million sq.m. is planned for the development of commercial properties, of which approximately 819,000 sq.m. of commercial properties were completed by the Group, and around 767,000 sq.m. of commercial property projects are still under construction.

As at 31 December 2021, retail commercial properties, office buildings and hotels accounted for 62.1%, 24.3% and 13.6% of the total commercial properties of the Group by GFA respectively. The Group plans to retain the ownership of most of the commercial properties to secure stable rental income.



Total GFA of 2.6 million sq.m. is planned for commercial properties

Major commercial projects under construction are as follows:

City	Project	Property type	<b>GFA</b> (sq.m.)
Shanghai	Shanghai Bay	Commercial and office	114,537
Shanghai	Caohejing Project	Commercial, hotel and office	99,319
Nantong	Nantong Royal Bay	Commercial	53,088
Nantong	Nantong Glorious Plaza	Commercial, office and hotel	297,486
Nanjing	Nanjing Royal Bay	Commercial	35,552
Hefei	Hefei Bashangjie Project	Commercial	15,485
Beijing	Royal Mansion	Commercial	7,233
Shenyang	Shenyang Glorious Plaza	Commercial	119,391
Changchun	Changchun Villa Glorious	Commercial	25,056
Total			767,147

# Management Discussion and Analysis Future Outlook

### **FUTURE OUTLOOK**

There is big uncertainty about the pace of global economic recovery in 2022. Although countries around the world have accumulated some experiences in coordinating economic growth with pandemic prevention and control, which has effectively prevented the economy from sliding from recession to depression, persistent challenges in the supply chain and inflation have put great pressure on the global economic recovery. The final recovery will depend on the duration of the easing of the pandemic and the effectiveness of macro hedging policies. Currently, China outperforms other global economies in economic recovery, but the recent resurgence of COVID-19 pandemic in a number of cities in China in the first half of 2022 resulted in COVID-19 related lockdown and tightened prevention and control measures being put in place in Shanghai and certain other cities, which caused certain level of adverse impact to the economic growth in China. Although there are signs of layoffs and salary cuts and weakened expectations on residents' employment and income in China amid the pandemic, China's advantage of the super-large market still has a significant impact on the global market. A complete industrial manufacturing system enables China's economy to remain invincible. In the future, the central government's proactive fiscal policy and prudent monetary policy will further integrate coordination and linkage to ensure sustained and stable growth of the domestic economy in the process of resisting the impact of the pandemic, stabilising economic development, promoting structural transformation, and boosting development momentum, which will lay a foundation for post-pandemic high-quality development.

In terms of the real estate market situation, the central government and local governments will still stick to the mantra of "houses should be for living in, not for speculation" in 2022, with an aim to stabilise market expectations. As administrative policy regulation will be imposed on real estate financing and deleveraging and debt reduction for property developers, the long-acting management mechanism of real estate finance will be given full play. However, there will be gradually a balance between the need to maintain companies' normal financing and the need to guide the steady development of the local real estate market and promote the benign circle of the real estate industry in the management of property developers and regional cities. As the land market cooled in the second half of 2021, the "two centralisations" for land are expected to continue in 2022. Land supply in key cities will be guaranteed. Rules about tender, auction or listing-for-sale of land are expected to be further optimised and improved, so as to ensure the smoother operation of the land market.

The Group predicts that the sales area and price of commercial housing will become more differentiated among cities in 2022. Due to a continuous decline in new home construction starts and low investment growth, the sales and sales area are very likely to start low and then go up. It is not ruled out that the sales area and price of houses in individual cities and individual regions will increase simultaneously, but new-home prices in most first- and second-tier cities will move up or down slightly. The proportion of transaction volume in advantageous regions in some of the third- and fourth-tier cities in the Yangtze River Delta region may remain unchanged. However, in the other third- and fourth-tier cities without population importing and economic development expectation, transactions may be on a downward trend in 2022 due to low enthusiasm for house purchase and a decline in purchasing power.

The Group, which will always adhere to the principle of steady development, will further optimise its management and decision-making model, continuously pay attention to changes in industry policies and market dynamics, and maintain a rational and objective judgment on the operating environment of real estate. The Group will quickly determine the sales strategy according to product features and market changes. Efforts will be made to make targeted sales plans for projects and strengthen the integration and execution capabilities at various sales stages and in different formats, making it an important source of its cash flow. According to its existing stock and product lines, the Group will further enhance the capability to lease office buildings and commercial products and seek premium on commercial assets, which will be a good supplement to the Group's capital.

The Group will adhere to a prudent financial policy. It will strengthen the guiding role of comprehensive budget and increase the ability to manage funds in a coordinated way. With focus on reducing debt, efforts will be made to strengthen the adjustment of debt structure and rationally expand the financial instruments used for structural adjustment, with a view to effectively avoiding financial risks and supplementing cash flows, ensuring capital security and achieving sustained, healthy and stable development.

# Management Discussion and Analysis Financial Review

### FINANCIAL REVIEW

For the year ended 31 December 2021, the Group recorded a consolidated revenue of RMB3,317.6 million, representing an increase of 18.2% compared to RMB2,807.7 million in 2020. The Group recorded a loss attributable to the owners of the Company for the year ended 31 December 2021 of RMB5,150.0 million, as compared to a profit attributable to the owners of the Company of RMB81.0 million for the year ended 31 December 2020. During 2021, the Group's revenue recognised continued to remain at a low level and recorded a gross loss and negative gross margin due to larger proportion arising from the sale of low margin residential and carpark units, and the significant amount of provision for impairment of properties also enlarged the gross loss amount and the negative gross margin. In addition, the Group recorded a significant loss for the year ended 31 December 2021 due to the significant amount of write-off of certain prepayments and deposits paid in earlier years and the substantial amount of finance costs not being capitalised but were recorded directly as current period expenses, as well as the inclusion of fair value loss attributable to the Group's investment properties during 2021.

Results for the year ended 31 December 2021 are as follows:

RMB'000	2021	2020
Revenue	3,317,582	2,807,674
Cost of sales	(4,408,688)	(1,658,792)
Gross (loss)/profit	(1,091,106)	1,148,882
Other income	35,215	32,016
Other (losses)/gains, net	(1,160,356)	2,009,539
Provision for loss allowances of financial assets	(56,879)	(452,140)
Selling and marketing expenses	(175,019)	(129,358)
Administrative expenses	(426,379)	(407,712)
Finance costs, net	(2,073,909)	(1,578,403)
Share of profit/(loss) of an associate	1,072	(29)
Share of profit/(loss) of a joint venture	4,943	(2,465)
(Loss)/profit before taxation	(4,942,418)	620,330
Income tax expenses	(221,431)	(553,241)
(Loss)/profit for the year	(5,163,849)	67,089
(Loss)/profit attributable to:		
— the owners of the Company	(5,150,032)	81,003
— non-controlling interests	(13,817)	(13,914)
(Loss)/profit for the year	(5,163,849)	67,089

## Management Discussion and Analysis Financial Review

### FINANCIAL REVIEW (Continued)

#### Revenue

For the year ended 31 December 2021, the Group recorded a consolidated revenue of RMB3,317.6 million, representing an increase of 18.2% from RMB2,807.7 million in 2020. The sold and delivered GFA increased by 73.2% to 349,820 sq.m. in 2021 from 202,019 sq.m. in 2020. The average selling price recognised decreased by 29.3% to RMB9,421 per sq.m. in 2021 from RMB13,317 per sq.m. in 2020.

In 2021, the Group only had new phase of properties completed and delivered from two projects namely Hefei Bashangjie Project and Changchun Villa Glorious, for which the average selling price was much lower than the projects in Shanghai. On the other hand, the Group continued to apply extra effort the current year in selling the stock of carpark units and the remaining residential units in different cities, the average selling price of carpark units were substantially lower than the residential units. Certain of the Group's property projects that had completed and delivered in earlier years only had revenue derived from the sale of carpark units in the current year, thus the average recognised selling prices were substantially lower than the prices of residential units in the local market. Due to the aforementioned reasons, the Group's overall average recognised selling price to further decrease from RMB13,317 per sq.m. in 2020 to RMB9,421 per sq.m. in 2021. The proportion of recognised revenue from the properties of the projects in Shanghai Region decreased in the current year, which contributed 23.7% of the Group's recognised revenue (including revenue from property sales and interior decoration) and 17.2% of the sold and delivered GFA, respectively. All these recognised revenue were all derived from the sale of remaining units and carpark units. The delivery of properties from Tower 15 and Tower 16 of Shanghai Bay in Shanghai is expected in 2022, thus such revenue was not recognised in current year and it continued to sell the remaining units and carpark units in 2020, giving rise to total recognised revenue (excluding revenue from interior decoration of properties) of RMB467.3 million, in which the average selling price of residential units sold was more than RMB100,000 per sq.m.. In the current year, the last two towers of residential units of Hefei Bashangjie Project was completed and delivered, together with its remaining units, it delivered a total GFA of approximately 81,400 sq.m., which contributed recognised revenue of RMB1,169.6 million for the Yangtze River Delta. On the other hand, Changchun Villa Glorious also completed a new phase of residential properties in the second half of the current year. Together with the sale of remaining units and carpark units, Changchun Villa Glorious delivered properties of approximately 173,500 sq.m. in 2021, for which contributed RMB1,266.9 million to the Northeast China Region's recognised revenue for 2021. During 2021 projects in Pan Bohai Rim had no revenue contribution in the current year.

#### Cost of Sales

The cost of sales for the year ended 31 December 2021 was RMB4,408.7 million, representing a increase of 165.8% as compared to RMB1,658.8 million in 2020. The cost of sales for the year ended 31 December 2021 included changes in provision for impairment of the Group's property development projects which amounted to RMB977.4 million (2020: RMB42.3 million). The substantial increase in provision for impairment of properties in the current year was mainly due to the inclusion of impairment provision made to the carrying value of the original land parcel of one of the Group's project that was swapped to another land parcel as a result of certain government land planning adjustment, as well as further provisions for impairment made for the Group's certain other projects in the current year.. Excluding the provision for impairment of RMB977.4 million (2020: RMB42.3 million) and the cost of interior decoration of properties sold of RMB4.9 million (2020: RMB107.5 million), the Group's cost of sales was RMB3,426.3 million, which increased by 127.1% as compared to RMB1,509.0 million for 2020. The increase in cost of sale for 2021 was mainly due to increase in both of the GFA and the average cost of sales for the properties sold and delivered in 2021.

## Management Discussion and Analysis Financial Review

### FINANCIAL REVIEW (Continued)

### Cost of Sales (Continued)

Components of the consolidated cost of sales for the year are as follows:

	2021		20.	20
	RMB'000	RMB per sq.m.	RMB'000	RMB per sq.m.
Construction costs	2,310,267	6,604	915,734	4,533
Land costs	651,492	1,862	284,715	1,409
Capitalised interests	427,556	1,222	279,727	1,385
Business taxes and other levies	36,978	106	28,865	143
Sub-total	3,426,293	9,794	1,509,041	7,470
Cost of interior decoration of properties sold	4,949		107,482	
Changes in provision for impairment of properties under development and				
completed properties held for sale	977,446		42,269	
Total	4,408,688		1,658,792	

The Group's average cost of sales in 2021 was RMB9,794 per sq.m., which was 31.1% higher than that of RMB7,470 per sq.m. in 2020.

### Gross (Loss)/Profit

The Group recorded a consolidated gross loss of RMB1,091.1 million for 2021, as compared to a consolidated gross profit of RMB1,148.9 million for 2020. The Group recorded a negative gross margin of 32.9% for the year ended 31 December 2021, as compared to a positive gross margin of 40.9% for 2020. The Group recorded a substantial amount of gross loss as a result of the significant increase in the amount of provision for impairment of the Group's properties. Excluding the effect of the provision for impairment of the Group's properties of RMB977.4 million in 2021 (2020: RMB42.3 million), as compared to a gross profit of RMB1,191.2 million for 2020, the Group recorded a gross loss of RMB113.7 million as result of lower average recognised selling price and the higher average cost of sales for the current year. In terms of gross margin, excluding the effect of provision for impairment of properties, the gross margin for 2021 was negative 3.4%, which was 45.8 percentage points lower than the gross profit margin of 42.4% for 2020, mainly due to the lower average selling price and the higher average cost of sales in the current year.

### Other Income

Other income for the year ended 31 December 2021 was RMB35.2 million (2020: RMB32.0 million), which mainly included rental income of RMB29.4 million (2020: RMB29.6 million).

## Management Discussion and Analysis Financial Review

### FINANCIAL REVIEW (Continued)

### Other (Losses)/Gains, Net

Other (losses)/gains, net for the year ended 31 December 2021 was a net (loss)/gain of RMB1,160.4 million, as compared to the net gain of RMB2,009.5 million for 2020. During the year ended 31 December 2021, the fair values of the Group's investment properties did not have material variation and only gave rise a smaller amount of fair value loss of RMB213.8 million (2020: fair value gain of RMB1,902.0 million). Besides, certain aged prepayments and deposits paid by the Group in earlier years for strategic land acquisition projects of RMB955.6 million was confirmed non-recoverable and thus being written-off. Further, due to the further appreciation of RMB against US\$ in 2021, the Group recorded an exchange gain of RMB9.0 million (2020: exchange gain of RMB107.5 million), which was mainly resulted from the conversion of the Company's US\$ borrowings into RMB.

### **Provision for Loss Allowances of Financial Assets**

Provision for loss allowances of financial assets for the year ended 31 December 2021 was RMB56.9 million (2020: RMB452.1 million), mainly comprised of provision for loss allowances of made for certain aged other receivables and other financial assets whose internal credit ratings were assessed by the Group to be underperforming or non-performing during 2021.

### **Selling and Marketing Expenses**

Selling and marketing expenses for the year ended 31 December 2021 were RMB175.0 million, which was 35.3% higher than RMB129.4 million in 2020. The Group had four projects that had new phase of properties for sale in 2021 and thus incurred more selling and marketing expenses.

### **Administrative Expenses**

Administrative expenses for the year ended 31 December 2021 was RMB426.4 million, representing an increase of 4.6% compared to RMB407.7 million for 2020.

### **Finance Costs, Net**

Gross finance costs for the year ended 31 December 2021 were RMB2,719.9 million, representing an increase of 3.4% from RMB2,630.1 million for 2020. For the year ended 31 December 2021, finance costs of RMB607.9 million (2020: RMB1,048.9 million) had been capitalised, leaving RMB2,112.1 million (2020: RMB1,581.2 million) which was charged directly to the consolidated statement of comprehensive income. After netting off the finance income of RMB38.2 million (2020: RMB2.8 million), the amount of finance costs, net was RMB2,073.9 million for 2021 (2020: RMB1,578.4 million). The Group's gross finance costs for 2021 was close to that of 2020. As the amount of gross finance costs incurred in the current year continued to exceed the amount that can be capitalised based on the Group's qualifying assets, a portion of the finance costs were not capitalised and were recorded as current year expenses.

### Share of Loss of a Joint Venture

The Group recorded a share of profit of a joint venture of RMB4.9 million for the year ended 31 December 2021, as compared to a share of loss of a joint venture of RMB2.5 million for 2020. This represented the Group's 60% share of profit/(loss) of Glorious Jiangxu (Nanjing) Property Development Co., Ltd. ("Nanjing Jiangxu"), which owns and manages the project namely Nanjing Royal Bay in Nanjing. During the years ended 31 December 2021 and 2020, there was no major delivery of new property phase for Nanjing Jiangxu, thus the Group recorded a share of profit of joint venture for both years, for which mainly represented Nanjing Jiangxu's revenue from sale of remaining units and daily operating expenses.

## Management Discussion and Analysis Financial Review

### FINANCIAL REVIEW (Continued)

### (Loss)/Profit Before Taxation

The Group recorded a loss before taxation of RMB4,942.4 million for the year ended 31 December 2021, as compared to a profit before taxation of RMB620.3 million for 2020. The Group recorded a significant amount of loss before taxation for 2021 mainly because the Group recorded significant amount of gross loss for the current year, as well as due to the significant amount of write-off of certain aged prepayments and deposits, the substantial amount of finance costs not being capitalised but were recorded directly as current period expenses and the inclusion of fair value loss attributable to the Group's investment properties during 2021.

### **Income Tax Expenses**

Income tax expenses was RMB221.4 million for the year ended 31 December 2021, representing a decrease of 60.0% as compared to RMB553.2 million for 2020, comprising mainly provision for PRC land appreciation tax of RMB222.2 million (2020: RMB562.1 million). The decrease in amount of income tax expenses for the current year was because the properties completed and delivered were lower-value low-margin such that the provision for land appreciation tax was substantially smaller in the current year.

### (Loss)/Profit Attributable to the Owners of the Company

The Group recorded a loss attributable to the owners of the Company of RMB5,150.0 million for the year ended 31 December 2021, as compared to a profit attributable to the owners of the Company of RMB81.0 million for 2020. The Group recorded a loss attributable to the owners of the Company for 2021 mainly because the Group recorded significant amount of gross loss for the current year, as well as due to the significant amount of write-off of certain aged prepayments and deposits, the substantial amount of finance costs not being capitalised but were recorded directly as current period expenses and the inclusion of fair value loss attributable to the Group's investment properties during 2021.

#### **Current Assets and Liabilities**

As at 31 December 2021, the Group held total current assets of approximately RMB24,042.4 million, which was 6.8% lower than RMB25,798.2 million as at 31 December 2020.

As at 31 December 2021, the Group's current assets mainly comprised properties under development, and completed properties held for sale and trade and other receivables, prepayments and other financial assets. As at 31 December 2021, balance of properties under development was RMB14,713.9 million, which was 3.1% lower than RMB15,183.5 million as at 31 December 2020. In 2021, the Group has quite a number of property development projects that were either close to the final stage of the project development cycle or yet to start construction, for which the pace of constructions was slowdown. However, the Group's other projects' continuous progress had resulted in an increase in the carrying value of properties under development, but the increase has been offset by the decrease in the carrying value of properties under development that has been recognised as cost of sales or transferred to completed properties held for sale upon completion and delivery of properties as well as due to the provision for impairment of properties made during the year. Completed properties held for sale decreased by 0.6% from RMB5,180.0 million as at 31 December 2020 to RMB5,151.4 million as at 31 December 2021. The lower balance of completed properties held for sale was mainly due to the Group's continuous effort to sell the remaining units of existing projects in the current year. Trade and other receivables, prepayments and other financial assets decreased by 25.9% from RMB4,439.8 million as at 31 December 2020 to RMB3,289.1 million as at 31 December 2021. Trade and other receivables, prepayments and other financial assets comprised prepayments for construction costs, prepayments for land premium for which the relevant land use right certificates were yet to be obtained and certain other receivables arising from the Group's business. The significant decrease in trade and other receivables, prepayments and other financial assets during the year ended 31 December 2021 was largely attributable to the write-off of certain aged deposits paid by the Group in earlier years for strategic land acquisition projects of approximately RMB955.6 million, which was assessed to be non-recoverable.

## Management Discussion and Analysis Financial Review

### FINANCIAL REVIEW (Continued)

### **Current Assets and Liabilities** (Continued)

Total current liabilities as at 31 December 2021 amounted to RMB47,227.3 million, which was 7.6% higher than that of RMB43,894.2 million as at 31 December 2020. Due to the satisfactory sales performance in 2021 that the sales proceeds received were added to the balance of contract liabilities and caused it to increase by 28.3% from RMB9,469.4 million as at 31 December 2020 to RMB12,151.8 million as at 31 December 2021. The Group utilised a portion of such sales proceeds to repaid certain borrowings such that the Group's current borrowings decreased by 0.9% from RMB20,263.7 million as at 31 December 2020 to RMB20,084.0 million as at 31 December 2021. As a result of the aforementioned factors, the Group's total current liabilities as at 31 December 2021 increased slightly by 7.6%.

As at 31 December 2021, the current ratio (calculated as the total current assets divided by the total current liabilities) was 0.51 (2020: 0.59). The lower current ratio in 2021 mainly resulted from the decrease in total current assets.

### **Liquidity and Financial Resources**

During the year ended 31 December 2021, the Group funded its property development projects principally from proceeds from pre-sales of properties and bank loans.

As at 31 December 2021, the Group had cash and cash equivalents of RMB191.6 million as compared to RMB395.5 million as at 31 December 2020.

During the year, the aggregate new borrowings obtained by the Group amounted to RMB5,107.6 million and repayment of borrowings was RMB5,099.0 million. As at 31 December 2021, the Group's total borrowings amounted to RMB20,084.0 million, which was 0.9% lower than RMB20,263.7 million as at 31 December 2020. As at 31 December 2021, the Group's borrowings comprised the following:

RMB'000	2021	2020
Bank borrowings	15,153,306	15,964,947
Bond	55,597	84,164
Loans from a non-controlling interest	532,857	532,857
Other borrowings	2,198,953	1,683,773
Sub-total	17,940,713	18,265,741
Adjusted by: accrued interests	2,143,292	1,997,994
Total borrowings	20,084,005	20,263,735

## Management Discussion and Analysis Financial Review

### FINANCIAL REVIEW (Continued)

### **Liquidity and Financial Resources** (Continued)

The maturities of the Group's borrowings as at 31 December 2021 were as follows:

RMB'000	2021	2020
Repayable on demand or within 1 year <sup>(3)</sup>	20,084,005	20,263,735
After 1 and within 2 years	_	_
After 2 and within 5 years	_	_
After 5 years	_	_
Total	20,084,005	20,263,735

#### Note:

(3) The current bank borrowings included borrowings with principal amounts of RMB11,449.4 million with original maturity beyond 31 December 2022 which have been reclassified as current liabilities as at 31 December 2021.

As at 31 December 2021, the Group had total banking facilities of RMB15,165 million (2020: RMB16,280 million) consisting of used banking facilities of RMB15,153 million (2020: RMB15,965 million) and unused banking facilities of RMB12 million (2020: RMB315 million).

### **Gearing Ratio**

The Group monitors its capital on the basis of the gearing ratio and short-term debt ratio. Gearing ratio is calculated as net debt divided by total equity attributable to the owners of the Company. Net debt is calculated as total borrowings (excluding loan from a non-controlling interest) less cash and bank balances (including cash and cash equivalents and restricted cash). The gearing ratios as at 31 December 2021 and 2020 were as follows:

RMB'000	2021	2020
Total borrowings (excluding loan from a non-controlling interest)	19,408,408	19,668,161
Less: cash and bank balances	(598,257)	(741,526)
Net debt	18,810,151	18,926,635
Total equity attributable to the owners of the Company	290,126	5,440,158
Gearing ratio	6,483.4%	347.9%

The gearing ratio for 2021 was substantially higher than that for 2020 as a result of the decrease in the Group's total equity attributable to the owners of the Company due to the significant loss recorded for the current year.

## Management Discussion and Analysis Financial Review

### FINANCIAL REVIEW (Continued)

### **Going Concern and Mitigation Measures**

For the year ended 31 December 2021, the Group reported a loss attributable to the owners of the Company of RMB5,150.0 million and had a net operating cash outflow of RMB291.0 million. As at 31 December 2021, the Group had accumulated losses of RMB8,577.7 million and the Group's current liabilities exceeded its current assets by RMB23,185.0 million. As at the same date, the Group's total and current borrowings (including loans from a non-controlling interest) amounted to RMB20,084.0 million, while its cash and cash equivalents amounted to RMB191.6 million only. In addition, as at 31 December 2021, certain borrowings whose principal amounts of RMB2,257.5 million and interest payable amounts of RMB1,214.3 million, relating to borrowings with a total principal amount of RMB3,718.6 million were overdue. In addition, part of the principal and interests of certain borrowings not above-mentioned with a total principal amount of RMB6,318.9 million have been overdue during the loan period; although these overdue balances and interests were subsequently settled before 31 December 2021, these borrowings remain to be in default as at 31 December 2021. Furthermore, the Group breached certain specific terms and conditions of borrowings with a total principal amount of RMB2,389.2 million during the year and as at 31 December 2021. These constituted events of defaults which resulted in cross-default of certain borrowings other than those mentioned above, amounting to principal amount of RMB4,584.1 million as at 31 December 2021. These conditions, together with other matters described in note 2(a)(i) to the consolidated financial statements, indicate the existence of material uncertainties which may cast significant doubt about the Group's ability to continue as a going concern. However, the directors of the Company have been undertaking a number of measures to improve the Group's liquidity and financial position, and to remediate certain delayed repayments to financial institutions, which include:

- (i) The Group has been actively negotiating with a number of lenders for terms modification, renewal, extension and replacement of bank loans and credit facilities;
- (ii) In addition, the Group is also negotiating with various financial institutions and identifying various options for financing the Group's working capital and commitments in the foreseeable future. Since 1 January 2022, the Group has repaid principal of RMB77.1 million and interest of RMB89.2 million of the Overdue Borrowings up to the date of the approval of these consolidated financial statements. In addition, the Group successfully extended or repaid certain Other Overdue Borrowings, Other Default Borrowings and Cross-default Borrowings with aggregate principal of RMB1,655.5 million in the first half of 2022 upon their scheduled repayment dates;
- (iii) The Group will seek to accelerate the pre-sales and sales of its properties under development and completed properties, including remaining units of property projects and saleable car parks. Overall, the Group expects to gradually launch sales of properties from new phases of two to three existing projects upon obtaining the pre-sales permits starting from July 2022;
- (iv) The Group has implemented measures to speed up the collection of outstanding sales proceeds; and
- (v) The Group will continue to take active measures to control administrative costs through various channels including human resources optimisation and management remuneration adjustments and containment of capital expenditures.

Accordingly, the directors of the Company are satisfied that it is appropriate to prepare the consolidated financial statements on a going concern basis.

## Management Discussion and Analysis Financial Review

### FINANCIAL REVIEW (Continued)

### Going Concern and Mitigation Measures (Continued)

The Group has been actively implementing the aforementioned measures in the past few years. As a result of the efforts over such period, a number of financial data has gradually shown improvements, including steady growth in property sales and maintained at a reasonable level, trend of decreasing balance of total borrowings, as well as continuous improvements in the operating cash flows, although occasionally there was operating net cash outflow. In 2021, the Group recorded a significant loss. This was mainly because only a small proportion of property value that were scheduled to be completed and delivered in the Group's 2021 business plan could meet the delivery target and contributed to the Group's recognised revenue, attributable to two projects namely Hefei Bashangjie Project and Changchun Villa Glorious whose properties are lower value and low margin, and also from the sale of remaining units or stock carpark units. The delivery of properties from Tower 15 and Tower 16 of Shanghai Bay in Shanghai has been deferred to 2022 and thus the relevant revenue was not recognised in current year. As a result, the amount of Group's recognised revenue for 2021 continued to maintain at a low level and recorded an overall gross loss and negative gross margin. In addition, the significant amount of provision for impairment of properties also enlarged the gross loss amount and the negative gross margin. Besides, the loss was also due to the substantial amount of finance costs not being capitalised but were recorded directly as current period expenses, as well as the inclusion of fair value loss attributable to the Group's investment properties during 2021. The Group has been actively implementing the business plan and adhered to the construction plan and sales plan, on one hand the Group completed and delivered the new project phases of Hefei Bashangjie Project and Changchun Villa Glorious in 2021, on the other hand the Group maintained property sales at a reasonable stable level. During 2021, the Group recorded contracted property sales of RMB6,838.0 million, representing an increase of 0.4% as compared to 2020. The pre-sales of Tower 16 of Shanghai Bay in Shanghai commenced in the first half of 2021 and received satisfactory sales results, which brought in substantial amount of sales proceeds. The Group utilised such sales process for repayment of the borrowings such that the Group's total borrowings decrease by 0.9% from RMB20,263.7 million at the end of 2020 to RMB20,084.0 million as at 31 December 2021; on the other hand the Group utilised these sales proceeds for the payment of construction costs so as to speed up the pace of construction of the Group's property projects, thus led to an operating net cash outflow of RMB291.0 million for the year ended 31 December 2021. As at 31 December 2021, the Group has overdue principal of certain borrowings of RMB2,257.5 million, which was 39.6% lower than that of RMB3,735.6 million as at 31 December 2020, which indicated the Group's hard work on debt restructuring or debt replacement of the overdue borrowings has reached a big success in the first half of 2021. Further, as at 31 December 2021, the Group's overall effective interest rate for the borrowings was 9.2%, which was lower than 12.7% as at 31 December 2020 by 3.5 percentage points, indicating a noticeable achievement of the Group's objective to reduce the borrowing costs. The Group will actively implement the business plan in 2022, on one hand continue to adhere to the business plan to construct and launch sale of the property projects so as to increase the cash inflow, on the other hand to actively negotiate with financial institutions to renew and extend the bank loans, and to identify opportunities to obtain new borrowings so as to improve the Group's debt structure.

## Management Discussion and Analysis Financial Review

### FINANCIAL REVIEW (Continued)

### Foreign Exchange Risk

The Group's property development projects are all located in the PRC and the related transactions are substantially settled in RMB. The Company and certain of the investment holding companies within the Group operating in Hong Kong have recognised assets and liabilities in currencies other than RMB. As at 31 December 2021, the Group had cash and bank balances, borrowings and trade and other payables that were denominated in foreign currencies as shown below:

RMB'000	2021	2020
Cash and bank balances:		
US\$	264	274
HK\$	251	278
Total	515	552
Borrowings:		
US\$	85,627	355,717
HK\$	56,369	131,857
Total	141,996	487,592
Trade and other payables:		
US\$	4,463	5,220
HK\$	4,898	6,119
Total	9,361	11,339

Apart from the above listed balances that were denominated in foreign currencies, all of the Group's borrowings and cash balances were denominated in RMB.

The Group currently does not have a foreign currency hedging policy. The Group manages its foreign currency risk by closely monitoring the movement of the foreign currency rates and will consider hedging significant foreign currency exposure should the need arise.

As at 31 December 2021, if RMB had strengthened/weakened by 5% against other currencies, with all other variables held constant, post-tax loss for the year ended 31 December 2021 would have been approximately RMB7.5 million lower/higher (2020: post-tax profit RMB24.9 million higher/lower).

## Management Discussion and Analysis Financial Review

### FINANCIAL REVIEW (Continued)

#### **Interest Rate Risk**

The Group holds interest bearing assets including cash at bank and certain bank deposits, loan to a joint venture and certain other receivables. Majority of these balances are at fixed rates and expose the Group to fair value interest rate risk. As any reasonable changes in interest rate would not result in a significant change in the Group's results, no sensitivity analysis is presented for interest rate risk arising from the Group's interest bearing assets.

The Group's interest rate risk mainly arises from its borrowings. Borrowings at variable rates expose the Group to cash flow interest rate risk. Borrowings issued at fixed rates expose the Group to fair value interest rate risk. The Group has not used any interest rate swaps to hedge its exposure to interest rate risk. The Group analyses its interest rate exposure on a dynamic basis and will consider the interest rate exposure when entering into any refinancing, renewal of existing positions and alternative financing transactions.

As at 31 December 2021, the Group's total borrowings amounted to RMB20,084.0 million (2020: RMB20,263.7 million), of which RMB16,810.7 million (2020: RMB19,771.3 million) borne fixed interest rate.

As at 31 December 2021, if interest rates on borrowings had been 100 basis points higher/lower with all other variables held constant, post-tax loss for the year would have been RMB15.8 million higher/lower (2020: post-tax profit RMB1.8 million lower/higher), mainly as a result of higher/lower interest expense on floating rate borrowings.

### **Price Risk**

The Group is exposed to equity securities price risk arising from the unlisted investments held by the Group. Gains or losses arising from changes in the fair value of financial asset at fair value through profit or loss are dealt with in equity and the consolidated statement of comprehensive income respectively. The performance of the Group's unlisted investments are monitored regularly, together with an assessment of their relevance to the Group's strategic plans.

### **Pledge of Assets**

As at 31 December 2021 and 2020, the Group had the following categories of properties which had been pledged for the Group's borrowings:

RMB'000	2021	2020
Property, plant and equipment	69,281	_
Right-of-use assets	272,100	_
Investment properties	20,093,663	17,625,317
Properties under development	12,071,715	10,054,416
Completed properties held for sale	1,058,242	900,514
Total	33,565,001	28,580,247

As at 31 December 2021, equity interests of certain of the Company's subsidiaries and equity interest in a joint venture had also been pledged for the Group's borrowings.

## Management Discussion and Analysis Financial Review

### FINANCIAL REVIEW (Continued)

### **Financial Guarantee**

The Group has arranged bank financing for certain purchasers of the Group's property units and provided guarantees to secure the repayment obligation of such purchasers. Such guarantees terminate upon the earlier of: (i) the issuance of the real estate ownership certificate which is generally available within an average period of one to two years upon the completion of the registration of the guarantee; or (ii) the full repayment of the mortgage loan by the purchasers of the Group's properties.

Pursuant to the terms of the guarantees, upon a default in mortgage payments by these purchasers, the Group is responsible for repaying to the banks the outstanding mortgage principal, together with accrued interest and any penalty owed by the defaulting purchasers, and the Group is entitled to take over the legal title and possession of the related properties. The guarantee period starts from the date of the grant of the respective mortgage.

As at 31 December 2021, the amount of outstanding guarantees for mortgages was RMB4,094.3 million (2020: RMB3,924.0 million).

### **Capital Commitments**

As at 31 December 2021 and 2020, the Group had capital commitments as follows:

RMB'000	2021	2020
Land use rights	_	5,838
Property development expenditures	9,181,895	3,946,943
Construction materials	685,533	224,637
Total	9,867,428	4,177,418

The proposed annual caps for the continuing connected transactions with Shanghai Ditong for the years ending 31 December 2018, 2019 and 2020 were not approved by the independent shareholders in the extraordinary general meetings on 28 December 2017, 21 March 2018 and 12 November 2018 respectively. The Group revisited the construction plans and came into agreement with Shanghai Ditong to closely monitor the construction progress so as to reduce the amounts of transactions with Shanghai Ditong to a level that complies with the Listing Rules.

### **Employee and Remuneration Policy**

As at 31 December 2021, the Group had a total of 628 employees (2020: 672 employees). Total remuneration expenses and other employees' benefits costs for the year ended 31 December 2021 amounted to RMB183.2 million (2020: RMB170.4 million). The Group has adopted a system of determining the remuneration of employees based on the performance of employees. Apart from a basic salary, outstanding employees may be granted annual bonus. In addition, the Group has adopted share option schemes to attract and retain high caliber talents to serve the Group. In terms of employee training, the Group provides different training programmes for employees to develop their expertise and knowledge.

## Biographies of Directors and Senior Management

### **DIRECTORS**

### **Executive Directors**

**Mr. Ding Xiang Yang**, aged 54, is the chairman of the board of directors of the Company (the "Board"), chief executive officer and an executive director of the Company. Mr. Ding is also a director of a number of subsidiaries of the Company. With more than 20 years of experience in corporate and strategic management of real estate enterprises in the PRC, Mr. Ding is primarily responsible for the Group's overall strategic planning and development. Mr. Ding joined the Group on 18 March 2001 and played an integral role in formulating the Group's development strategies, operational management and supervising the construction of the Group's projects. On 30 May 2014, Mr. Ding was appointed as the chief executive officer of the Company. On 5 June 2018, he was also appointed as the chairman of the board of the Company. Prior to joining the Group, Mr. Ding worked for more than 10 years at the enterprise management department of China Eastern Airlines Corporation Limited (中國東方航空股份有限公司), a company listed on the The Stock Exchange of Hong Kong Limited (the "Hong Kong Stock Exchange"). Mr. Ding obtained a bachelor's degree in law from Fudan University in July 1989, and a master's degree in law from Fudan University in July 2002. Mr. Ding is the brother-in-law of Mr. Zhang Zhi Rong, the ultimate controlling shareholder of the Company.

Mr. Xia Jing Hua, aged 50, is an executive director and chief financial officer of the Company, responsible for devising the financial strategies, the overall financial and asset management of the Group. Mr. Xia is also a director of a number of subsidiaries of the Company. On 30 May 2014, Mr. Xia was appointed as the chief financial officer of the Company. Mr. Xia joined the Group on 2 May 1999 and had been the manager of the auditing department and supervisor of the finance and treasury department of the Company. Between 1994 and 1999, Mr. Xia worked in the loans department of the Zhoushan City branch of Bank of China (中國銀行舟山分行), a company listed on the Hong Kong Stock Exchange and the Shanghai Stock Exchange. Mr. Xia has more than 22 years of experience in financial management in the property industry. He received a bachelor's degree in economics from the Zhejiang University of Finance and Economics and a master's degree in public economics and investment from the Shanghai University of Finance & Economics in July 1994 and September 2002 respectively. In 2012, Mr. Xia completed the CEIBS Executive MBA Programme and was awarded the degree of Master of Business Administration by China Europe International Business School. Mr. Xia is a fellow member of the Chartered Institute of Management Accountants and Chartered Global Management Accountant.

**Mr. Yan Zhi Rong**, aged 60, is an executive director of the Company. Mr. Yan is also a director of a number of subsidiaries of the Company. With more than 23 years of experience in managing the construction and budgets of property projects, Mr. Yan is primarily responsible for supervision of the development and construction of projects, and management of project budgets of the Company. Mr. Yan joined the Group on 8 December 1996 as the manager of the project budgeting department. Prior to joining the Group, Mr. Yan served as the deputy general manager of the property development subsidiary company of Shanghai Materials Bureau (上海市物資局) from 1989 to 1996. Mr. Yan received a graduate diploma in Industrial and Civil Architecture from the Suzhou Industrial College in 1981 and is a qualified engineer in the PRC. Mr. Yan completed the Executive MBA Programme and was awarded the degree of Master of Business Administration by Southeast University in 2018.

### Biographies of Directors and Senior Management

### **Independent Non-executive Directors**

Prof. Liu Tao, aged 57, is an independent non-executive director of the Company. Prof. Liu is currently an associate professor in accounting, professor of EMBA and EDP programs and the head of the master programme of the Professional Accounting and Auditing at Antai College of Economics & Management, Shanghai Jiao Tong University (上海交通大學安泰經濟與管理學院). Prof. Liu focuses on the research of, including financial accounting, analysis of financial statements, corporate auditing, corporate internal control and corporate governance. She has also issued several academic papers related to share incentive in recent years, including the "Research in Impact Factors of Share Incentive" (股權激勵的影響因素研究) and the "Research in Surplus Management and its Impact Factors of the Share Incentive in a Listed Company" (上市公司股權激勵盈餘管理及影響因素研究) and participated in several researches of national social science fund and natural science fund. Prof. Liu has also published numerous articles related to financial management and accounting including "Strategic Financial Management" (戰略財務管理), "Concepts in Accounting" (會計學概論), "Cost Accounting" (成本會計學), "Tutorial of Advanced Financial Management" (高級財務管理教程) and "Management Account" (管理會計) etc. Prof. Liu has received several recognitions and awards related to teaching. From 2004 to 2015, she was awarded the Teaching Excellence Award of Antai College of Economics & Management (安泰經管學院教學優秀獎), the Most Welcomed MBA Teacher of Antai College of Economics & Management (安泰經管學院年度最受MBA學生歡迎教師獎) and the Outstanding Teachers Award of Shanghai Jiao Tong University (上海交大校優秀教師獎). Prof. Liu graduated from the Finance Department of Shaanxi Institute of Finance and Economics (陝西財經學院財政系) (incorporated into Xi'an Jiaotong University in 2000) with a bachelor's degree (Finance) in 1986 and a master's degree (Financial Management) in 1989. Prof. Liu joined the Group on 17 September 2015. Prof. Liu has been a financial advisor and independent director of several large and medium scale enterprises. She was an independent director of Shanghai Jielong Industry Group Corporation Limited ("Shanghai Jielong", a company listed on the Shanghai Stock Exchange, stock code: 600836) from 2008 to 2014 and 2018 to 2020, and an independent director of Shanghai Liangyou Oils & Fats Company Limited from 2016 to September 2017. She was an independent director of Shanghai No.1 Pharmacy Co., Ltd. (a China-based company listed on the Shanghai Stock Exchange, stock code: 600833) from June 2017 to June 2019. She is currently an independent director of Shanghai SafBon Water Service (Holding) Inc. ("Shanghai SafBon", a China-based company listed on the Shenzhen Stock Exchange, stock code: 300262), chairman and member of its audit committee, and member of remuneration and appraisal committee and nomination committee of SafBon, an independent director of Y.U.D. Yangtze River Investment Industry Co., Ltd., (a China-based company listed on the Shanghai Stock Exchange, stock code: 600119), an independent non-executive director of Shanghai Gench Education Group Limited (a China-based company listed on the Hong Kong Stock Exchange, stock code: 1525).

### Biographies of Directors and Senior Management

**Dr. Hu Jinxing.** aged 45, is an independent non-executive director of the Company. He is currently associate professor and a tutor for graduate students of the Department of Real Estate, School of Business Administration, East China Normal University (華東師範大學工商管理學院房地產系). He is also the executive dean of the College of Oriental Real Estate (東方房地產研究院), deputy head of the tenth council of the Shanghai Real Estate Economic Society (上海市房產 經濟學會), standing director of the Global Chinese Real Estate Congress (世界華人不動產學會), and evaluation expert of the China Europe International Business School (CEIBS) Case Center (中歐國際工商學院案例中心). Dr.Hu focuses on the research of housing policies, real estate markets, real estate finance, etc. Since 2009, Dr. Hu has presided over 16 projects such as the Youth Project of National Social Science Fund (國家社科青年基金) and the Youth Project of the Ministry of Education (教育部青年基金), participated in the completion of five projects of National Natural Science and National Social Science Foundations (國家自科與國家社科基金), published more than 20 papers, and won the titles of the Outstanding Employee (優秀員工) and Outstanding Undergraduate Tutor Award (優秀本科生導師獎), Teaching Excellence Award (教學優秀獎), and Crystal Award for Student Ideological and Political Work (學生思想政 治工作水晶獎) at School of Business Administration, East China Normal University, and other honours. His paper was also selected in the National Excellent 100 Management Cases (全國百篇優秀管理案例). Dr. Hu received a bachelor's degree in management from Zhejiang Gongshang University (浙江工商大學) in 1999, and studied in the Department of Business Administration and Department of Industrial Economics (postgraduate and doctoral program of study) and for a doctorate in economics at Fudan University School of Management (復旦大學管理學院) from 2001 to 2007. Since 2007, Dr. Hu has been worked in the Department of Real Estate, School of Business Administration, East China Normal University. From 2015 to 2021, Dr. Hu has been the head of the Department of Real Estate, School of Business Administration, East China Normal University. From 2011 to 2012, Dr. Hu was a visiting scholar at the OTB Research Institute of the Delft University of Technology. From 2003 to 2008, Dr. Hu has been involved in the planning and consultation relating to the development strategy for Shanghai Zhangjiang (Group) Co., Ltd. (上海張江 (集團) 有限公司) ("Shanghai Zhangjiang Group"), which controls Zhangjiang Hi-Tech Park Development Co., Ltd. (張江高科技園區開發股 份有限公司), a company listed on Shanghai Stock Exchange with a stock code of 600895, and Zhongnan Group (中南集 團), which controls Jiangsu Zhongnan Construction Group Co., Ltd. (江蘇中南建設集團股份有限公司), a company listed on Shenzhen Stock Exchange with a stock code of SZ000961.

Mr. Han Ping, aged 53, is an independent non-executive director of the Company. From September 1990 to October 1996, Mr. Han worked for the Jiangsu Province Supply and Marketing Co-operative (江蘇省供銷合作社) and was responsible for the management of its construction and capital investment. In November 1996, Mr. Han became the chief economist of Jiangsu Huaxia Construction Project Management Co., Ltd. (江蘇省華廈工程項目管理有限公 司), a company engaged in the provision of construction supervision, project management and construction costs auditing services to property developers and government entities. Since June 2001, Mr. Han has served as the deputy general manager of Jiangsu Huaxia Construction Project Management Co., Ltd. Mr. Han had been a project manager and auditor of engineering costs for a large number of project developments involving the construction of various kinds of properties, such as hotels, villas and other residential properties, government buildings, logistic centres and warehouses. In 2002, Mr. Han was selected as an industry expert for the assessment of tenders for property construction and urban infrastructure projects by the Office of the Tendering and Bidding of Construction Projects of Jiangsu Province (江蘇省建設工程招標投標辦公室). Over a period of 6 years, Mr. Han had participated in the assessment of tenders for over 20 construction projects in Jiangsu Province and Beijing. Mr. Han has accumulated more than 28 years of experience in the management and supervision of property construction projects in the PRC. Mr. Han joined the Group on 17 June 2008, resigned on 16 March 2009 and rejoined the Group on 9 September 2009. He graduated with a bachelor's degree in construction engineering and economic management from the Southeast University in 1990. He obtained a master's degree in construction and civil engineering from the Southeast University in 2005. Mr. Han is currently a member of the Hong Kong Institute of Surveyors and is a registered cost engineer, registered supervisory engineer and registered construction professional in the PRC. According to code provision B.2.3 of the Corporate Governance Code as set out in Appendix 14 to the Listing Rules, if an independent non-executive Director serves more than nine years, any further appointment of such independent non-executive Director should be subject to a separate resolution to be approved by the shareholders. As Mr. Han had served the Company as the independent non-executive Directors for more than nine years from October 2018, the ordinary resolution proposing re-election of Mr. Han was approved by the shareholders of the Company by poll at the annual general meeting on 7 June 2018 and 6 June 2019.

### Biographies of Directors and Senior Management

### **COMPANY SECRETARY**

Ms. Leung Yin Fai, aged 57, was appointed as the Group's company secretary on 30 September 2021. Ms. Leung has been a director of K E Corporate Services Limited (a company secretarial services provider) since April 2016, the managing director of K E Management & Consultancy (Shanghai) Co., Ltd. since August 2015 and an independent non-executive director of Lotus Horizon Holdings Limited (Hong Kong Stock Code: 6063) since March 2020. Ms. Leung was a director of KCS Hong Kong Limited from August 2008 to October 2014 and an independent non-executive director of Green Leader Holdings Group Limited (Hong Kong Stock Code: 0061) from April 2014 to January 2020.

Ms. Leung was admitted as a fellow of the Association of Chartered Certified Accountants (currently known as Chartered Association of Certified Accountants) in the United Kingdom in July 1995. Ms. Leung was also admitted as a fellow member of the CPA Australia in May 2004 and is currently a member of HKICPA, Ms. Leung obtained a master's degree in commerce from the University of New South Wales, Australia in November 2002.

## Corporate Governance Report

The board of directors (the "Board") of Glorious Property Holdings Limited (the "Company") is pleased to present this Corporate Governance Report in the Company's Annual Report for the year ended 31 December 2021 (the "Review Period").

The Board and the management of the Company are committed to achieving and maintaining high standards of corporate governance which they believe are crucial to the development of the Company and the benefits of its shareholders.

As a responsible business enterprise, the corporate governance standards of the Company are built on the principles of independence, accountability, transparency and honesty.

### CORPORATE GOVERNANCE

### Deviation from the Corporate Governance Code of the Listing Rules

The Company had complied with the code provisions of the Corporate Governance Code as set out in Appendix 14 to the Rules Governing the Listing of Securities (the "Listing Rules") on The Stock Exchange of Hong Kong Limited (the "Hong Kong Stock Exchange") during the year ended 31 December 2021, save for the deviation from the code provision C.2.1 which stipulates that the roles of chairman and chief executive officer should be separate and should not be performed by the same individual.

Upon the appointment of Mr. Ding Xiang Yang ("Mr. Ding") as the chairman of the Board on 5 June 2018, Mr. Ding acted as both the chairman of the Board and chief executive officer of the Company. The Board understood that the assumption of two roles by one person deviated from the code provision C.2.1 of the Corporate Governance Code.

Mr. Ding has been an executive Director of the Company since 2001 and played an integral role in formulating the development strategies, operational management of the Group and supervising the construction of the Group's projects. He has the appropriate standing, management skills and business acumen which are the essential prerequisites for assuming the two roles. The Board therefore believes that vesting both roles in Mr. Ding provides the Group with in-depth knowledge and consistent leadership and, at the same time, enables more effective and efficient overall strategic planning for the Group; and does not impair the balance of power and authority of the Board. If the position was occupied by other person, the business operation and the performance of the Group would be affected. As such, the Board structure is beneficial to the Group and the shareholders as a whole.

The Company will review the Board structure from time to time and shall adjust the structure when suitable circumstances arise.

### DIRECTORS' SECURITIES TRANSACTIONS

The Company has adopted the Model Code for Securities Transactions by Directors of Listed Issuers (the "Model Code") as set out in Appendix 10 to the Listing Rules as its own code of conduct regarding securities transactions by the Directors. All Directors have confirmed, following specific enquiries made by the Company, that they have complied with the required standard set out in the Model Code during the Review Period.

### Corporate Governance Report

## CHANGES OF DIRECTORS' INFORMATION PURSUANT TO RULE 13.51B(1) OF THE LISTING RULES

## A. Resignation of Alternate Director and Change in Composition of Remuneration Committee, Nomination Committee, Corporate Governance Committee and Finance Committee

Subsequent to the resignation of Mr. Cheng Ka Hang, Francis ("Mr. Cheng") as an alternate Director to Mr. Ding Xiang Yang ("Mr. Ding"), the chairman of the Board and the chief executive officer of the Company, with effect from 4 August 2021, Mr. Cheng also ceased to be an alternate to Mr. Ding as a member of the remuneration committee, nomination committee, corporate governance committee and finance committee of the Company with effect from the same date.

For details of the aforesaid changes, please refer to the announcement of the Company dated 4 August 2021.

### B. Change of Directors' Fees of the Independent non-executive Directors

With effect from 1 January 2021, the director's fee of each INED of the Company was decreased from HK\$480,000 per annum to HK\$240,000 per annum, which shall be paid in twelve monthly instalments of HK\$20,000 each.

Save as disclosed above, there is no other change in the Directors' information required to be disclosed pursuant to Rule 13.51B(1) of the Listing Rules since the date of the 2021 interim report of the Company.

### **BOARD COMPOSITION**

During the Review Period and up to the date of this report, the Board consists of the following Directors:

#### **Executive Directors:**

Mr. Ding Xiang Yang (Chairman and Chief Executive Officer) (Mr. Cheng Ka Hang, Francis as his alternate from 23 March 2021 to 4 August 2021)

Mr. Xia Jing Hua (Chief Financial Officer)

Mr. Yan Zhi Rong

### **Independent Non-Executive Directors:**

Prof. Liu Tao Dr. Hu Jinxing Mr. Han Ping

Biographical details of the Directors and Senior Management are set out on pages 30 to 33 of this annual report. Mr. Ding Xiang Yang is the brother-in-law of Mr. Zhang Zhi Rong, the ultimate controlling shareholder of the Company. Save as aforesaid, the Board members have no financial, business, family and/or other material relationships with each other.

The composition of the Board reflects the necessary balance of skills and experience desirable for effective leadership of the Company and independence in decision-making.

All Directors of the Company bring a wide spectrum of valuable business experience, knowledge and professionalism to the Board to ensure its efficient and effective functioning.

The Company has three independent non-executive Directors (the "INED(s)"), two of them have appropriate financial management expertise in compliance with the Listing Rules. The Company has received annual independence confirmations from all the INEDs and concluded that all of them are independent pursuant to Rule 3.13 of the Listing Rules.

The INEDs serve on the audit committee, the remuneration committee, the nomination committee and the Corporate Governance Committee of the Company. Their active participation in the Board and committee meetings brings independent judgment on issues relating to the Company's strategy, performance and management process, taking into account the interests of all shareholders.

Details of emoluments of the Directors are set out in note 36 to the consolidated financial statements.

### ROLES AND RESPONSIBILITIES OF THE BOARD AND MANAGEMENT

The Board is accountable to the shareholders for leading the Company in a responsible and effective manner. It is responsible for formulating strategies and management policies of the Company, approving the strategic objectives of the Company and ensuring the availability of necessary financial and other resources to meet such objectives. The Board also constantly supervises and reviews the Company's regulations and rules. The Directors perform their duties in a faithful and diligent manner and act in the best interests of the Company and its shareholders as a whole.

Moreover, the Board is also responsible for presenting a clear and balanced assessment of the Company's performance and prospects, preparing accounts that give a true and fair view of the Company's financial position on a going concern basis and disclosing other inside information.

The management is responsible for implementing the policies and strategies as determined by the Board, and is delegated with the daily management, operations and administration of the Company.

Appropriate insurance covers on Directors' and officers' liabilities have been in force to protect the Directors and officers of the Company and its subsidiaries (together, the "Group") from their risk exposure arising from the business of the Group.

### CHAIRMAN AND CHIEF EXECUTIVE OFFICER

Mr. Ding Xiang Yang acted as both the chairman of the Board and chief executive officer of the Company for the year ended 31 December 2021. Mr. Ding has been an executive Director since 2001 and played an integral role in formulating the development strategies, operational management of the Group and supervising the construction of the Group's projects. He has the appropriate standing, management skills and business acumen which are the essential prerequisites for assuming the two roles.

Mr. Ding has been responsible for the day-to-day management of the Group's business since he acted as executive Director. He is responsible for ensuring that the Board works effectively and discharges its responsibilities, and that all key and appropriate issues are discussed by the Board in a timely manner. In addition, he ensures that all Directors are properly briefed on issues to be discussed at the Board meetings.

### **MEETINGS**

The Company held seven Board meetings during the Review Period.

At the Board meetings, the Directors discussed and formulated overall strategies for the Company, discussed and approved the financial budgets, annual results, dividends and other significant transactions of the Group. Issues relating to the daily management and operations of the Group have been delegated to the management of the Group.

### **AUDIT COMMITTEE**

The audit committee of the Company (the "Audit Committee") was established on 9 September 2009 with written terms of reference. Currently, the Audit Committee comprises three INEDs, namely, Prof. Liu Tao (chairman of the Audit Committee), Dr. Hu Jinxing and Mr. Han Ping. The main duties of the Audit Committee are, among others, as follows:

- to be primarily responsible for making recommendations to the Board on the appointment, re-appointment and removal of external auditors, and to approve remuneration and terms of engagement of external auditors, and any questions of resignation or dismissal of external auditors;
- 2. to consider the plan for each year's audit submitted by the external auditors and discuss the same at a meeting if necessary;
- 3. to monitor the integrity of the Company's financial statements and annual reports and accounts, half-yearly reports and, if prepared for publication, quarterly reports, and to review significant financial reporting judgments contained in them;
- 4. to review the Company's financial controls and unless expressly addressed by a separate Board risk committee, or by the Board itself, to review the Company's risk management and internal control systems;
- 5. to consider major investigation findings on risk management and internal control matters as delegated by the Board or on the Committee's own initiative, as well as management's response to these findings; and
- 6. to ensure co-ordination between the internal and external auditors, and to ensure that the internal audit function is adequately resourced and has appropriate standing within the Company, and to review and monitor its effectiveness.

The terms of reference of the Audit Committee (which was amended and adopted by the Board on 31 December 2018 in response to the amendments to the Corporate Governance Code and Corporate Governance Report which took effect on 1 January 2019) are available on the websites of the Hong Kong Stock Exchange at www.hkexnews.hk and the Company at www.gloriousphl.com.cn. Two meetings were held by the Audit Committee during the Review Period. The summary of the works of the Audit Committee during 2021 are, among others, as follows:

- 1. reviewed the annual results (including the announcement thereof) and the audited financial statements for the year ended 31 December 2020;
- 2. reviewed the interim results (including the announcement thereof) and the financial statements for the six months ended 30 June 2021;
- 3. reviewed the external auditor's audit findings and other audit issues;
- 4. reviewed the effectiveness of the internal control system and risk management system; and
- 5. reviewed the external auditor's remuneration.

### **AUDIT COMMITTEE** (Continued)

On 30 March 2022, the Audit Committee reviewed with the management of the Company the accounting principles and practices adopted in relation to the Group's unaudited annual results for the year ended 31 December 2021. Based on the Audit Committee's discussion with the external auditor about the progress of the audit on 30 March 2022 and their review of the content of the auditor's report and the Group's audited consolidated financial statements for the year ended 31 December 2021 on 14 July 2022, the Audit Committee is of the opinion that such financial statements comply with the applicable accounting standards, the Listing Rules and all other applicable legal requirements. On 14 July 2022, the Audit Committee reviewed and approved the Group's audited consolidated financial statements for the year ended 31 December 2021 and made recommendations to the Board.

### REMUNERATION COMMITTEE

The remuneration committee of the Company (the "Remuneration Committee") was established on 9 September 2009 with written terms of reference. Currently, the Remuneration Committee comprises two INEDs, namely, Dr. Hu Jinxing (chairman of the Remuneration Committee) and Prof. Liu Tao and one executive Director, namely Mr. Ding Xiang Yang. The main duties of the Remuneration Committee are, among others, as follows:

- 1. to assess, review and make recommendations once a year or as and when required, to the Board in respect of the remuneration packages and overall benefits for the Directors of the Company;
- to make recommendations to the Board in relation to all consultancy agreements and service contracts or any variations, renewals or modifications thereof, entered into between the Company and the Directors of the Company or any associate company of any of them;
- to make recommendations to the Board on the Company's remuneration policy and structure for all Directors'
  and senior management's remuneration and on the establishment of a formal and transparent procedure for
  developing remuneration policy;
- 4. to review and approve the management's remuneration proposals with reference to the Board's corporate goals and objectives;
- 5. to consider salaries paid by comparable companies, time commitment and responsibilities and employment conditions elsewhere in the Group; and
- 6. to conform any requirement, direction, and regulation that may from time to time be prescribed by the Board or contained in the constitution of the Company or imposed by the Listing Rules or any applicable law.

### **REMUNERATION COMMITTEE** (Continued)

The terms of reference of the Remuneration Committee (which was amended and adopted by the Board on 31 December 2018 in response to the amendments to the Corporate Governance Code and Corporate Governance Report which took effect on 1 January 2019) are available on the websites of the Hong Kong Stock Exchange at www.hkexnews.hk and the Company at www.gloriousphl.com.cn. Two meetings were held by the Remuneration Committee during the Review Period. The summary of the works of the Remuneration Committee during the Review Period are, among others, as follows:

- 1. reviewed, considered and made recommendations to the Board on the remuneration packages proposed for all Directors of the Company;
- 2. reviewed, considered and made recommendations to the Board as to the disclosure of the remuneration/benefits of the Directors in the Company's annual report and accounts; and
- 3. reviewed, considered and made recommendations to the Board in respect of the change of fees of the INEDs.

### REMUNERATION OF DIRECTORS AND SENIOR MANAGEMENT

The particulars regarding Directors' remuneration and the five highest paid employees as required to be disclosed pursuant to Appendix 16 to the Listing Rules are set out in notes 36 and 26, respectively, to the financial statements.

Pursuant to Code provision E.1.5 of the Code, the remuneration of the members of the senior management by band for the year ended 31 December 2021 is set out below:

Remuneration band (RMB)	Number of persons
Below 1,000,000	4

### NOMINATION COMMITTEE

The nomination committee of the Company (the "Nomination Committee") was established on 1 April 2012 with written terms of reference. On 29 August 2013, the Board approved and adopted the board diversity policy and revised terms of reference of the Nomination Committee, which are in line with the Listing Rules relating to the board diversity effective from 1 September 2013. Currently, the Nomination Committee comprises one executive Director, namely Mr. Ding Xiang Yang (chairman of the Nomination Committee) and two INEDs, namely, Dr. Hu Jinxing and Mr. Han Ping. The main duties of the Nomination Committee are, among others, as follows:

- 1. to review the structure, size, composition and diversity (including the skills, knowledge and experience) of the Board at least annually and make recommendations on any proposed changes to the Board to complement the Company's corporate strategy;
- 2. to review the balance between executive and non-executive Directors (including INEDs) on the Board;
- to review the board diversity policy and the measurable objectives that the Board has adopted for implementing this policy, and monitor the progress on achieving the objectives and make the relevant disclosure in the corporate governance report;
- 4. to assess the independence of the INEDs;
- 5. to make recommendations to the Board on the appointment or re-appointment of the Directors and succession planning for Directors, in particular the Chairman and the chief executive; and
- 6. to determine the policy, procedures and criteria for the nomination of the Directors.

The terms of reference of the Nomination Committee (which was amended and adopted by the Board on 31 December 2018 in response to the amendments to the Corporate Governance Code and Corporate Governance Report which took effect on 1 January 2019) are available on the websites of the Hong Kong Stock Exchange at www.hkexnews.hk and the Company at www.gloriousphl.com.cn.

Three meetings were held by the Nomination Committee during the Review Period to discuss and review the structure, size and composition (including the skills, knowledge and experience) of the Board and review, consider and recommend the nomination of an INED.

### NOMINATION POLICY

The Nomination Committee has implemented the following procedures and processes in respect of the nomination of Directors:

- 1. The Nomination Committee may select potential candidates for nomination by: (i) inviting the Board to nominate suitable candidates, if any, for its consideration; or (ii) nominating candidates who were not proposed by the Board members; or (iii) engaging external recruitment agencies to assist in identifying and selecting suitable candidates, if considered necessary;
- 2. The Nomination Committee will conduct background search on each potential candidates, if considered necessary;
- 3. After consideration, the Nomination Committee shall then make recommendations of the suitable candidates for the Board's consideration and approval. For the election of candidates to stand for re-election at a general meeting, the Nomination Committee shall make nominations to the Board for its consideration and recommendation to Shareholders; and
- 4. Shareholders may also nominate candidates for election as a Director in accordance with the procedures posted on the Company's website.

### **BOARD DIVERSITY POLICY**

On 29 August 2013, the Company adopted a board diversity policy (the "Policy") setting out the approach to achieve and maintain diversity on the Board in order to enhance the effectiveness of the Board.

Pursuant to the Policy, the Company seeks to achieve board diversity through the consideration of a number of factors, including but not limited to the talents, skills, knowledge, age, industry experience, race, gender and other qualities. These differences will be considered in determining the optimum composition of the Board. All appointments of the members of the Board will also be based on meritocracy while taking into account diversity.

The Nomination Committee will review and assess annually all measurable objectives for implementing diversity on the Board and recommend them to the Board for adoption. In reviewing and assessing the composition of the Board, the Nomination Committee will consider the benefits of all aspects of diversity, including but not limited to, those described above.

The Nomination Committee will report annually, in the corporate governance report of the Company's annual report, a summary of the Policy, the measurable objectives that the Board has adopted for implementing the Policy, and the progress made towards achieving these objectives.

The Nomination Committee will review the Policy, as appropriate, to ensure the effectiveness of the Policy and also recommend any proposed changes to the Board for approval.

Each of the Board members possesses different skills, knowledge and experience, including land and property development, construction and management, corporate operational and strategic management, financial strategies and asset management, project budgeting management and construction design of project. The Board is characterised by significant diversity in terms of skills, knowledge, age and industry experience, etc.

The Board emphasis on diversity (including gender diversity) across all levels of the Group. As at the date of this annual report, the Board comprises six Directors, one of whom is female, it stands at 16.7%. The Board considers that gender diversity on the Board has been achieved. Further details on the gender ratio of the Group and initiatives taken to improve gender diversity across the workforce (including senior management), together with relevant data, can be found in the "2021 Environmental, Social and Governance Report" on the websites of Hong Kong Stock Exchange at www.hkexnews.hk and the Company at www.gloriousphl.com.cn.

### **DIVIDEND POLICY**

The following dividend policy (the "Dividend Policy") was approved and adopted by the Board on 31 December 2018 and was effective on 1 January 2019:

### **Objective**

The Company considers stable and sustainable returns to the shareholders of the Company (the "Shareholders") to be our goal and endeavours to maintain its stable Dividend Policy.

### The Policy

Under the Dividend Policy, the declaration and payment of dividends shall be determined at the sole discretion of the Board. The Board shall also take into account the following factors when considering whether to propose dividends and determining the dividend amount:

- 1. the Group's actual and expected financial performance;
- 2. retained earnings and distributable reserves of the Company and each of the members of the Group;
- 3. the Group's working capital requirements, capital expenditure requirements and future expansion plans;
- 4. the Group's liquidity position;
- 5. contractual restrictions on the payment of dividends by the Company to the Shareholders or by the Company's subsidiaries to the Company;
- 6. taxation considerations;
- 7. general economic conditions, business cycle of the Group's business and other internal or external factors that may have an impact on the business or financial performance and position of the Group; and
- 8. other factors that the Board deems relevant.

Payment of dividends by the Company is also subject to any restrictions under the Companies Law of the Cayman Islands and the memorandum and articles of association of the Company. The Board will review the Dividend Policy as appropriate from time to time. There is no guarantee that any particular amount of dividends will be distributed for any specific periods.

### CORPORATE GOVERNANCE COMMITTEE

The corporate governance committee of the Company (the "CG Committee") was established on 1 April 2012 with written terms of reference. Currently, the CG Committee comprises two executive Directors, namely, Mr. Ding Xiang Yang (chairman of the CG Committee) and Mr. Xia Jing Hua and INED, namely Prof. Liu Tao. The main duties of the CG Committee are, among others, as follows:

- 1. to develop and review the Company's policies and practices on corporate governance and make recommendations to the Board;
- 2. to review and monitor the training and continuous professional development of the Directors and senior management;
- 3. to review and monitor the Company's policies and practices on compliance with legal and regulatory requirements;
- 4. to develop, review and monitor the code of conduct and compliance manual (if any) applicable to employees and the Directors; and
- 5. to review the Company's compliance with all the applicable provisions in the Corporate Governance Code and the disclosure in the Corporate Governance Report.

The terms of reference of the CG Committee (which was amended and adopted by the Board on 31 December 2018 in response to the amendments to the Corporate Governance Code and Corporate Governance Report which took effect on 1 January 2019) are available on the website of the Company at www.gloriousphl.com.cn.

A meeting was held by the CG Committee during the Review Period. The meeting was held to review, consider and discuss the following matters, inter alia, regarding the corporate governance of the Company:

- 1. reviewed the Company's policies and practices on corporate governance;
- 2. reviewed and recommended the training and continuous professional development of the Directors;
- 3. reviewed the Company's compliance with the Corporate Governance Code and the disclosure in the Corporate Governance Report as included in the Annual Report; and
- 4. discussed the rules, requirements and regulations of the Environment, Social and Governance Reporting.

### FINANCE COMMITTEE

The Board established a finance committee (the "Finance Committee") in April 2010 with delegated authority to review and approve certain financial matters of the Group. Currently, the Finance Committee comprises Mr. Ding Xiang Yang (chairman of the Board and chief executive officer of the Company) and Mr. Xia Jing Hua (chief financial officer of the Company), and its primary duties include the determination and approval of the investment of surplus funds, approval of any investment acquisition and disposal of the Group each of an amount not exceeding HK\$1 billion, arrangement of banking facilities and approval of guarantees and indemnities each of an amount not exceeding HK\$1 billion, opening and operation of bank accounts, handling or execution of share repurchase exercises of the Company, and allotment and issuance of the ordinary shares of the Company pursuant to the share option scheme (details of which are described in the section headed "Share Option Schemes" in Report of the Directors of this annual report).

### ATTENDANCE RECORD AT MEETINGS

The attendance record of each Director at Board meetings, Audit Committee meetings, Remuneration Committee meetings, Nomination Committee meeting, CG Committee meeting and the 2021 AGM during the Review Period are set out in the following table:

	Number of meetings attended/Number of meetings held							
Name of Directors	Board	Audit Committee	Remuneration Committee	Nomination Committee	Corporate Governance Committee	2021 AGM		
Executive Directors								
Mr. Ding Xiang Yang	7/7 <sup>(c)</sup>	2/2	2/2	3/3 <sup>(c)</sup>	1/1 <sup>(c)</sup>	1/1		
Mr. Xia Jing Hua	7/7	2/2	-	-	1/1	1/1		
Mr. Yan Zhi Rong	7/7	2/2	-	-	-	1/1		
Independent Non-executive Directors								
Prof. Liu Tao	7/7	2/2 <sup>(c)</sup>	2/2	-	1/1	1/1		
Mr. Han Ping	7/7	2/2	-	3/3	-	1/1		
Dr. Hu Jinxing	7/7	2/2	2/2 <sup>(C)</sup>	3/3	-	1/1		

Note: Chairman of the Board and Board Committees are indicated by (c).

### APPOINTMENT, RE-ELECTION AND REMOVAL OF DIRECTORS

The procedures and process of appointment, re-election and removal of Directors are laid out in the articles of association of the Company. The Board as a whole is responsible for reviewing the Board composition, developing and formulating the relevant procedures for nomination and appointment of Directors, monitoring the appointment of Directors and assessing the independence of the INEDs.

All Directors are appointed based on their merits and experiences relevant to the business of the Group. Each of the executive Directors has entered into a service contract with the Company with no specific term. Mr. Han Ping, the INED, has entered into an appointment letter with the Company for a term of one year commencing on 2 October 2020, which was renewed for one year from 2 October 2021. Prof. Liu Tao who, the INED, has entered into an appointment letter with the Company for a term of one year commencing on 17 September 2020, which was renewed for one year from 17 September 2021. Dr. Hu Jinxing ("Dr. Hu"), the INED, has also entered into an appointment letter with the Company for a term of one year commencing on 24 June 2021, which was renewed for three years from 24 June 2022. In accordance with the provisions of the Corporate Governance Code and the articles of association of the Company, all Directors are subject to retirement by rotation at least once every three years. A Director may be re-elected at the annual general meeting upon his/her retirement by rotation.

According to code provision B.2.3 of the Corporate Governance Code as set out in Appendix 14 to the Listing Rules, if an independent non-executive Director serves more than nine years, such director's further appointment should be subject to a separate resolution to be approved by shareholders. As Mr. Han Ping had served the Company as the independent non-executive Directors for more than nine years since 17 October 2018, the ordinary resolutions proposing re-election of Mr. Han was approved by the Shareholders by poll at the annual general meeting on 6 June 2019.

The Board reviews its own structure, size, composition and diversity regularly to ensure that it has a balance of expertise, skills and experience appropriate for the requirements of the business of the Company. The Company has established a Nomination Committee on 1 April 2012. One of the responsibilities of the Nomination Committee is to review the structure, size, composition and diversity (including the skills, knowledge, experience, etc.) of the Board regularly to ensure that it has a balance of expertise, skills and experience appropriate for the requirements of the business of the Company. It is also responsible for recommending the appointment of directors for the Board's approval.

New directors are sought mainly through referrals or internal promotion. In evaluating whether a candidate is suitable to act as a Director of the Company, the Board will review the independence, experience and skills of the candidate as well as personal ethics, integrity and time commitment of the candidate.

### DIRECTORS' INDUCTION AND CONTINUOUS PROFESSIONAL DEVELOPMENT

Pursuant to the Corporate Governance Code, all Directors should participate in continuous professional development to develop and refresh their knowledge and skills. This is to ensure that their contribution to the Board remains informed and relevant.

On appointment to the Board, each newly appointed Director receives a comprehensive induction package covering business operations, policy and procedures of the Company as well as the general, statutory and regulatory obligations of being a Director to ensure that he/she is sufficiently aware of his/her responsibilities under the Listing Rules and other relevant regulatory requirements.

All Directors are regularly briefed on the amendments to or updates on the relevant laws, rules and regulations. In addition, the Company has been encouraging the Directors and senior executives to enrol in a wide range of professional development courses and seminars relating to the Listing Rules, companies ordinance/act and corporate governance practices organised by professional and/or regulatory bodies in Hong Kong and overseas so that they can continuously update and further improve their relevant knowledge and skills.

From time to time, all Directors are also provided with written materials to develop and refresh their professional skills; the Company Secretary also organises and arranges various seminars on the latest development of applicable laws, rules and regulations for the Directors to assist them in discharging their duties. During the Review Period, the Company organised for the Directors and executives an in-house workshop on (1) Listing Compliance; and (2) Anti-Corruption Regulations to enhance their capacities to carry out directors' duties.

According to the records maintained by the Company, the Directors received the following training with an emphasis on the roles, functions and duties of a Director of a listed company in compliance with the requirement of the Corporate Governance Code on continuous professional development during the year:

	Corporate Governance/Updates on laws, rules and regulations			
Name of Directors	Read materials/ In-ho Attend seminars works			
Executive Directors				
Mr. Ding Xiang Yang	V	<b>✓</b>		
Mr. Xia Jing Hua	V	<b>✓</b>		
Mr. Yan Zhi Rong	V	<b>✓</b>		
Independent Non-executive Directors				
Prof. Liu Tao	V	<b>✓</b>		
Mr. Han Ping	V	<b>✓</b>		
Dr. Hu Jinxing	V	V		

### CONSTITUTIONAL DOCUMENTS

During the year ended 31 December 2021, there was no significant change in the Company's constitutional documents.

### **COMPANY SECRETARY**

Mr. Cheung Ka Hang, Francis resigned and Ms. Leung Yin Fai was appointed as the company secretary and an authorised representative (pursuant to rule 3.05 of the Listing Rules) of the Company on 30 September 2021. Ms. Leung Yin Fai, is responsible for advising the Board on corporate governance matters and ensuring that the Board policy and ensuring that the Board policy and procedures, and the applicable laws, rules and regulations are followed. All Directors have access to the advice and services of the company secretary to ensure that the Board procedures and all applicable laws are followed. Moreover, the company secretary is responsible for facilitating communications among Directors as well as with the management.

The Company engages an external service provider, Ms. Leung Yin Fai, as its company secretary. Mr. Ding Xiang Yang, the chairman of the Board, chief executive officer and executive director of the Company, is the primary contact person whom Ms. Leung Yin Fai can contact. During the year ended 31 December 2021, the company secretary has undertaken more than 15 hours of relevant professional training.

### SHAREHOLDERS' RIGHTS

### How shareholders can convene an extraordinary general meeting

Pursuant to the articles of association of the Company, any one or more Shareholders holding at the date of deposit of the requisition not less than one-tenth of the paid up capital of the Company carrying the right of voting at general meetings of the Company shall at all times have the right, by written requisition to the Board or the Company Secretary, to require an extraordinary general meeting to be called by the Board for the transaction of any business specified in such requisition. Such a requisition must be signed by the Shareholder(s).

The procedures by which enquires may be put to the Board and sufficient contact details to enable these enquires to be property directed Shareholders and other stakeholders may at any time send their enquiries and concerns in writing through our Investor Relations Department whose contact details are as follows:

Address: Suites 1508-10, 15/F, Shui On Centre, 6-8 Harbour Road, Wanchai, Hong Kong

Telephone: (852) 3101 4888
Facsimile: (852) 3101 4688
Email: ir@gloriousphl.com.cn

If necessary, the Investor Relations Department will forward the enquires or concerns to the Company Secretary or other members of the senior management of the Company as appropriate within their area of responsibilities for handling.

Shareholders may also make enquiries with the Board at the general meetings of the Company.

### Procedures for shareholders to propose a person for election as a Director

As regards to the procedures for proposing a person for election as the Director (other than the retiring Director of the Company or a person recommended by the Board), please refer to the procedures made available under the Corporate Governance section of the Company's website at http://ir.gloriousphl.com.cn/html/ir\_gov.php.

# PROCEDURES AND SUFFICIENT CONTACT DETAILS FOR PUTTING FORWARD PROPOSALS AT SHAREHOLDERS' MEETINGS

Shareholders are welcomed to suggest proposals relating to the operations, strategy and/or management of the Group to be discussed at shareholders' meeting. Proposal shall be sent to the Board or the Company Secretary by written requisition. Pursuant to the articles of association of the Company, shareholders who wish to put forward a proposal should convene an extraordinary general meeting by following the procedures set out in "HOW SHAREHOLDERS CAN CONVENE AN EXTRAORDINARY GENERAL MEETING" above.

### RISK MANAGEMENT AND INTERNAL CONTROLS

The Board is responsible for overseeing the Company's systems of risk management and internal control and is committed to managing business risks and maintaining a sound and effective risk management and internal control system to safeguard the shareholders' investment and the Company's assets. The management is responsible for designing and implementing the risk management and internal control system to achieve the aforesaid objectives. The Board acknowledges its responsibility for the risk management and internal control systems and reviewing their effectiveness. Such systems are designed to manage rather than eliminate the risk of failure to achieve business objectives, and can only provide reasonable and not absolute assurance against material misstatement or loss.

Under its terms of reference, the Audit Committee, during the Review Period, performed a review of the Company's financial controls, risk management and internal control systems and was responsible for discussing with the management the Company's risk management and internal control systems.

During the Review Period, the Directors, through the Audit Committee as well as by themselves, conducted reviews of the effectiveness of the Company's risk management and internal control systems, including financial, operational and compliance controls and risk management functions, and the adequacy of resources, qualifications and experience of the staff, budget of the Company's accounting, internal audit and financial reporting functions. The Directors considered the Company's risk management and internal control systems effective and adequate.

The internal audit department of the Company performs regular audit reviews in respect of the risk management and internal control systems and report of the key controls of the Company to the Board and the Audit Committee. The responsible heads of departments will be notified of the control deficiencies noted for rectification.

To maintain an effective internal control system, all departments of the Company have formulated operational management guidelines, which clearly define the functions and responsibilities of each department and scope of power of each position.

The Directors, in coordination with division heads, also assesses the likelihood of risk occurrence and monitor the risk management progress, and reports to the Board (if necessary). Management and Board meetings will be held to discuss and manage the risks if necessary.

The Company has developed its disclosure policy which enables the Company's Directors, officers, senior staff and relevant employees to handle confidential information, monitor inside information disclosure and respond to enquiries. Control procedures have been implemented to ensure that unauthorized access and use of inside information are strictly prohibited.

### **EXTERNAL AUDITOR**

The Company has engaged PricewaterhouseCoopers ("PwC") as its external auditor. In order to maintain PwC's independence and objectivity and the effectiveness of the audit process in accordance with the applicable standards, the Audit Committee, under its terms of reference, pre-approves all audit services to be provided by PwC and discusses with PwC the nature and scope of their audit and reporting obligations before the audit commences.

The aggregate remuneration in respect of services provided by PwC for the year ended 31 December 2021 was RMB6.9 million, of which RMB6.8 million represents fees for audit services and RMB0.1 million represents fees for certain non-audit services.

The responsibilities of the Independent auditor with respect of the consolidated financial statements for the year ended 31 December 2021 are set out in the section "Independent Auditor's Report" on pages 66 to 69.

### DIRECTORS' RESPONSIBILITIES FOR FINANCIAL STATEMENTS

All Directors acknowledge their responsibility for preparing the consolidated financial statements of the Group for the year ended 31 December 2021 and of ensuring that the preparation of the consolidated financial statements of the Group is in accordance with the applicable standards and requirements.

### GOING CONCERN AND MITIGATION MEASURES

### **Multiple Uncertainties Relating to Going Concern**

The Group reported a loss attributable to the owners of the Company of RMB5,150,032,000 and had a net operating cash outflow of RMB291,017,000 for the year ended 31 December 2021. The Group had accumulated losses of RMB8,577,738,000 and the Group's current liabilities exceeded its current assets by RMB23,184,980,000 as at 31 December 2021. As at the same date, the Group's total and current borrowings amounted to RMB20,084,005,000, while its cash and cash equivalents amounted to RMB191,642,000 only. In addition, as at 31 December 2021, the Group was in default in respect of principal amount of borrowings totaling RMB12,426,612,000 due to the following events of default:—
(a) late or overdue payment of loan principal and/or interest during the loan period or as at 31 December 2021; and (b) breach of specific terms and conditions of the relevant borrowings during the year ended 31 December 2021. These events of default also resulted in cross-default of certain borrowings other than those mentioned above with a principal amount of RMB4,584,100,000 as at 31 December 2021. Subsequent to 31 December 2021, principal of RMB686,010,000 and interest payable of RMB602,311,000 were not repaid in accordance with the repayment schedules pursuant to the relevant borrowing agreements, out of which RMB100,000,000 represents borrowings that were not in default or cross-default as at 31 December 2021 mentioned above. These conditions, together with other matters described in note 2(a)(i) to the consolidated financial statements, indicate the existence of material uncertainties which may cast significant doubt about the Group's ability to continue as a going concern.

### GOING CONCERN AND MITIGATION MEASURES (Continued)

### Multiple Uncertainties Relating to Going Concern (Continued)

The directors of the Company have been undertaking a number of measures to improve the Group's liquidity and financial position, and to remediate certain delayed repayments and breach of specific terms and condition of borrowings for financial institutions, which are set out in note 2(a)(i) to the consolidated financial statements. The consolidated financial statements have been prepared on a going concern basis, the validity of which depends on the outcome of these measures, which are subject to multiple uncertainties, including (i) the successful negotiations with the Group's existing lenders such that no action will be taken by the relevant lenders to demand immediate repayment of the borrowings in default, including those with cross-default terms; (ii) the successful negotiations with the lenders for the renewal of or extension for repayment of outstanding borrowings, including those with overdue principals and interests; (iii) successfully obtaining additional new sources of financing as and when needed; and (iv) the successful acceleration of the pre-sales and sales of properties under development and completed properties and speed up the collection of outstanding sales proceeds, including meeting all of the necessary conditions to launch the presale and make these pre-sales at the expected sale prices and in accordance with the timelines of cash flow projections prepared by management; and controlling costs and containing capital expenditure so as to generate adequate net cash inflows. The Group's ability to obtain the abovementioned financing and operating funds depends on (1) current and ongoing regulatory environments and how the relevant policies and measures might affect the Group and/or the relevant financial institutions; and (2) whether the lenders of existing borrowings are agreeable to the terms and conditions for such extension or renewal and the Group's ability to continuously comply with the relevant terms and conditions of borrowings. As a result of the above-mentioned multiple uncertainties, the potential interaction of these uncertainties, and the possible cumulative effect thereof, we were unable to form an opinion as to whether the going concern basis of preparation is appropriate. Should the Group fail to achieve the above-mentioned plans and measures, it might not be able to continue to operate as a going concern, and adjustments would have to be made to write down the carrying values of the Group's assets to their recoverable amounts, to provide for any further liabilities which might arise and to reclassify non-current assets and non-current liabilities as current assets and current liabilities, respectively. The effects of these adjustments have not been reflected in these consolidated financial statements.

### DISCLAIMER OF OPINION ISSUED BY THE INDEPENDENT AUDITOR

As a result of the matters discussed in the section headed "GOING CONCERN AND MITIGATION MEASURES", the Group's financial conditions, together with the other matters as described in note 2(a)(i) to the consolidated financial statements, indicate the existence of material uncertainties which may cast significant doubt about the Group's ability to continue as a going concern, the Company's auditor does not express an opinion on the Group's consolidated financial statements for the year ended 31 December 2021. The Independent Auditor's Report is contained in pages 66 to 69 of this annual report.

As set out in note 2(a)(i) to the consolidated financial statements as contained in this annual report, the Directors of the Company have been undertaking a number of measures to improve the Group's liquidity and financial position, and to remediate certain delayed repayments to financial institutions. Despite that the auditor could not obtain sufficient evidence regarding the going concern of the Group, the Group in recent years achieved steady growth in property sales and maintained at a reasonable level, trend of decreasing balance of total borrowings, as well as continuous improvements in the operating cash flows, although occasionally there was operating net cash outflow. (details as set out in the section headed "Going Concern and Mitigation Measures" in "Management Discussion and Analysis – Financial Review" in pages 25 to 26 of this annual report). With all the measures mentioned in note 2(a)(i) to the consolidated financial statements, the Directors of the Company are expecting the Group's overall financial position to be further improved in the coming year.

### DISCLAIMER OF OPINION ISSUED BY THE INDEPENDENT AUDITOR (Continued)

The Board and Audit Committee agreed with the views of the management and the auditor regarding the uncertainties relating to going concern. There is no disagreement by the Board, the management nor the Audit Committee with the position taken by the Company's auditor regarding the disclaimer of opinion.

The Directors will continue to use their best efforts to protect and uphold the Company's best interest, including ongoing negotiation with the lenders for terms modification, renewal, extension and replacement of the Group's borrowings and accelerating the pre-sales and sales of properties. The Group, the Directors and the management will proactively to resolve matters relating to the disclaimer of opinion throughout the financial year 2022.

### SHAREHOLDERS' MEETINGS

All Shareholders have the right to be informed and participate in material matters of the Company as prescribed by laws and the articles of association of the Company.

The Company regards the annual general meeting as an important event as it provides an invaluable opportunity for the Board to communicate with the shareholders.

During the Review Period, the Company held the annual general meeting on 18 June 2021 to enable the shareholders (i) to consider and approve the audited financial statements and the reports of the Directors and the auditor for the year ended 31 December 2020, (ii) to re-elect the retiring Directors, (iii) to authorise the Board to fix the remuneration of all Directors, (iv) to re-appoint PricewaterhouseCoopers as the auditor of the Company and to authorise the Board to fix its remuneration and (v) to consider and pass other special businesses in the meeting.

#### COMMUNICATION WITH SHAREHOLDERS AND INVESTORS

The Company believes that effective communication with its shareholders is essential for enhancing investor relations and investors' understanding of the Company's business performance and strategies. It has adopted a policy of disclosing clear, adequate and relevant information to its shareholders in a timely manner through various channels. This policy is regularly reviewed to ensure its effectiveness.

The Board communicates with its shareholders and investors through various channels. The Board members meet and communicate with shareholders and investors at annual general meeting and other general meetings. The Board considers that the Company has effectively communicated with Shareholders during the Review Period.

The goal of the Company's communication activities is to provide a true and fair view of the Company to the public. To further enhance the Company's relationship with its shareholders and investors and to ensure that all investors have a better understanding of the Company, the Company has established an Investor Relations Department to handle regular contact with investors.

Important events regarding financial results, business development and operations are also announced on a timely basis to investors through the Company's website www.gloriousphl.com.cn.

To maintain and improve the visibility of the Company in the financial community, the Company will leverage on various channels and platforms including press conferences, analyst briefings and industry conferences (if necessary) to ensure the timely release of important messages to the public.

The directors (the "Directors") of Glorious Property Holdings Limited (the "Company") are pleased to submit their report together with the audited consolidated financial statements of the Company and its subsidiaries (together, the "Group") for the year ended 31 December 2021.

### PRINCIPAL ACTIVITIES

The Company acts as an investment holding company. The Group is principally engaged in the development and sale of high quality properties in key economic cities in the PRC. As at 31 December 2021, the Group had property development projects in prime locations of key economic cities in Shanghai Region, Yangtze River Delta, Pan Bohai Rim and Northeast China.

An analysis of the Group's revenue and total assets during the year, by reportable operating segment, is set out in note 5 to the consolidated financial statements.

### **BUSINESS REVIEW**

A review of the business of the Group during the year is contained in the sections headed "Business review" on pages 7 to 16. A description of the principal risks and uncertainties facing the Group and an indication on the Group's likely future business development are contained in the section headed "Future Outlook" on page 17.

An analysis of the Group's performance during the year using financial key performance indicators is provided in the Management Discussion and Analysis on pages 4 to 5 and Five-Year Financial Summary on pages 169 to 170 of this Annual Report.

# ENVIRONMENT PROTECTION AND COMPLIANCE WITH LAWS AND REGULATIONS

The Group endeavors to construct premium residential projects and actively integrates environmental considerations into them. The Group also promotes the concept of caring for the nature and environmental conservation, so as to promote green management and create a pleasant environment. Since the establishment of the Group, it has strictly complied with laws and regulations regarding environmental protection and adopted innovative and effective environmental technologies to ensure each of its projects meets the highest construction standards and ethics in respect of environmental protection.

### **COMPLIANCE WITH LAWS AND REGULATIONS**

The Board paid attention to the Group's policies and practices on compliance with legal and regulatory requirements. External compliance and legal advisers are engaged to ensure transactions and business performed by the Group are within the applicable legal framework. Updates on applicable laws, rules and regulations are brought to the attention of relevant employees and operation units from time to time.

As far as the Board and management are aware, the Group has complied in material respects with the relevant laws and regulations that have a significant impact on the business and operation of the Group. During the year, there was no material breach of or non-compliance with the applicable laws and regulations by the Group.

### RELATIONSHIP WITH EMPLOYEES

A description of the relationship with the employees of the Group is contained in the section headed "Employee and Remuneration Policy" under "Financial Review" on page 29.

### SUBSIDIARIES OF THE COMPANY

A list of the subsidiaries of the Company, together with their places of operation and incorporation, issued capital and registered capital, is set out in note 11 to the consolidated financial statements.

### RESULTS AND DIVIDENDS

The results of the Group for the year ended 31 December 2021 are set out in the accompanying consolidated statement of comprehensive income on page 72 of this annual report.

The Board has resolved not to recommend the payment of a final dividend for the year ended 31 December 2021.

### FINANCIAL SUMMARY

A summary of the consolidated results and the assets and liabilities of the Group for the last five financial years is set out on pages 169 and 170 of this annual report.

### PURCHASE, SALE OR REDEMPTION OF THE COMPANY'S LISTED SECURITIES

During the year ended 31 December 2021, there was no purchase, sale or redemption by the Company or any of its subsidiaries of the listed securities of the Company.

### MAJOR SUPPLIERS AND CUSTOMERS

During the year, the Group purchased less than 30% of its goods and services from its 5 largest suppliers and sold less than 30% of its goods and services to its 5 largest customers.

### **DONATIONS**

There were no charitable donations made by the Group during the year (2020: Nil).

### PROPERTY, PLANT AND EQUIPMENT/RIGHT-OF-USE ASSETS

Details of movements in property, plant and equipment/right-of-use assets, investment properties, properties under development and completed properties held for sale of the Group during the year are set out in notes 6, 7, 12 and 13 to the consolidated financial statements.

### **BORROWINGS**

Particulars of the borrowings of the Group as at 31 December 2021 are set out in note 18 to the consolidated financial statements.

### **CAPITALISED BORROWING COSTS**

Borrowing costs capitalised by the Group during the year amounted to approximately RMB607.9 million (2020: RMB1,048.9 million).

### **MAJOR PROPERTIES**

Major properties of the Group as at 31 December 2021 are set out on pages 171 to 176 of this annual report.

### SHARE PREMIUM AND RESERVES

Details of movements in the share premium and reserves of the Company during the year ended 31 December 2021 are set out in notes 20 and 35 to the consolidated financial statements.

### **DISTRIBUTABLE RESERVES**

As at 31 December 2021, the reserves of the Company available for distribution to the shareholders amounted to approximately RMB128.6 million (2020: RMB2,007.6 million), provided that the Company will be able to pay its debts as they fall due in the ordinary course of business immediately following the date on which any such distribution is proposed to be paid in accordance with the Companies Law of the Cayman Islands.

### **SHARE CAPITAL**

Details of movements in the share capital of the Company during the year are set out in note 20 to the consolidated financial statements.

### **DIRECTORS**

The Directors of the Company who held office during the year and as at the date of this annual report are:

#### **Executive Directors:**

Mr. Ding Xiang Yang (Chairman and Chief Executive Officer) (Mr. Cheng Ka Hang, Francis as his alternate from 23 March 2021 to 4 August 2021)

Mr. Xia Jing Hua (Chief Financial Officer)

Mr. Yan Zhi Rong

### **Independent Non-Executive Directors:**

Prof. Liu Tao Dr. Hu Jinxing Mr. Han Ping

In accordance with the articles of association of the Company, Mr. Yan Zhi Rong and Mr. Han Ping are due to retire from the Board by rotation at the forthcoming annual general meeting of the Company to be held on 1 September 2022 (the "2022 AGM"). All the retiring Directors, being eligible, offer themselves for re-election.

### DIRECTORS' INTERESTS IN CONTRACTS OF SIGNIFICANCE

Save for the contracts disclosed in the section headed "Continuing Connected Transactions" below, no arrangements or contract of significance (as defined in Appendix 16 to the Listing Rules) in relation to the Group's business to which the Company or its holding company or subsidiaries was a party and in which a Director had a material interest, whether directly or indirectly, subsisted at any time during or at the end of the year.

# DIRECTORS' INTERESTS IN COMPETING BUSINESS AND DEED OF NON-COMPETE UNDERTAKING

As at 31 December 2021, none of the Directors nor their associates had interests in businesses which competed or were likely to compete, either directly or indirectly, with the Group's businesses.

In order to protect the Group's interests and its current business activities, the controlling shareholders of the Company, namely, Best Era International Limited and Mr. Zhang Zhi Rong, had entered into a deed of non-compete undertaking on 9 September 2009 ("Deed of Non-compete Undertaking") in favour of the Company, under which each of Best Era International Limited and Mr. Zhang Zhi Rong has undertaken and covenanted with the Company that pursuant to the terms and conditions of the Deed of Non-compete Undertaking, they shall not and shall procure their respective associates not to directly or indirectly engage or otherwise be interested in the business of the development, sales, leasing and investment of properties in the PRC (other than through the Group) or business which is the same or similar to that carried on by the Group from time to time.

On 9 July 2021, Mr. Zhang Zhi Rong set up a discretionary family trust, Century Glory Family Trust, in Jersey and Trident Trust Company Limited is the trustee. On 29 October 2021, Mr. Zhang Zhi Rong transferred the entire issued share capital of Best Era International Limited to Century Glory Assets Limited, a company wholly owned by the trustee.

The Company has received a confirmation from Best Era International Limited and Mr. Zhang Zhi Rong in respect of their compliance with the terms of the Deed of Non-compete Undertaking during the year ended 31 December 2021.

The INEDs have also reviewed and confirmed the compliance with, and the enforcement of, the Deed of Non-compete Undertaking by Best Era International Limited and Mr. Zhang Zhi Rong during the year.

### DIRECTORS' INTERESTS IN SHARES, UNDERLYING SHARES AND DEBENTURES

As at 31 December 2021, the Directors and the chief executive of the Company had the following interests in the shares, underlying shares and debentures of the Company or any of its associated corporations (the "Associated Corporations") (within the meaning of Part XV of the SFO which (a) were recorded in the register required to be kept under Section 352 of the SFO; or (b) were required to be notified to the Company and the Hong Kong Stock Exchange pursuant to the Model Code:

### **Company**

	Numbe			
Name of Directors	Personal interests <sup>(1)</sup>	Corporate interests	Total	Approximate % of shareholding <sup>(2)</sup>
Mr. Ding Xiang Yang	10,579,000	_	10,579,000	0.14
Mr. Xia Jing Hua	5,894,000	-	5,894,000	0.08
Mr. Yan Zhi Rong	5,894,000	_	5,894,000	0.08

#### Notes:

- (1) This represents interests held by the relevant Director as beneficial owner in share options granted to the Directors under the share option scheme of the Company to subscribe for shares in the Company.
- (2) The percentage has been compiled based on the total number of ordinary shares of the Company in issue as at 31 December 2021 (i.e. 7,792,645,623 ordinary shares).

All of the interests disclosed above represent long positions in the shares of the Company.

Apart from the aforesaid, as at 31 December 2021, the Company had not been notified of any interests or short positions in the shares, underlying shares or debentures of the Company or any of its Associated Corporations of any Directors or chief executive of the Company which had been entered in the register kept by the Company pursuant to Section 352 of the SFO or which were notified to the Company and the Hong Kong Stock Exchange pursuant to the Model Code.

### DIRECTORS' RIGHTS TO ACQUIRE SHARES OR DEBENTURES

As at 31 December 2021, the number of outstanding options granted by the Company to the Directors to subscribe for shares of the Company, as recorded in the register required to be kept under Section 352 of the SFO or which were otherwise notified to the Company and the Hong Kong Stock Exchange pursuant to the Model Code, is set out in the section headed "Share Option Schemes" of this annual report.

Apart from the aforesaid, at no time during the year ended 31 December 2021 was the Company or its holding company or subsidiaries, a party to any arrangement to enable the Directors to acquire benefits by means of the acquisition of shares in, or debentures of, the Company or any other body corporate.

# SUBSTANTIAL SHAREHOLDER'S INTERESTS IN THE SHARE CAPITAL OF THE COMPANY

As at 31 December 2021, the interests of substantial shareholders (other than the Directors or the chief executive of the Company) in the shares or underlying shares of the Company which were required to be recorded in the register required to be kept by the Company under Section 336 of the SFO were as follows:

Name of the Substantial shareholders	Capacity in which ordinary shares were held	Number of ordinary shares	Long position/ Short position/ Lending pool	Approximate % of shareholding <sup>(4)</sup>
Mr. Zhang Zhi Rong	Interests in controlled corporations/ Beneficial owner <sup>(2)(3)</sup>	5,275,922,436(2)(3)	Long position	67.70
Best Era International Limited <sup>(1)(2)</sup>	Beneficial owner	4,940,629,436	Long position	63.40
Century Glory Assets Limited <sup>(2)</sup>	Beneficial owner	4,940,629,436	Long position	63.40
Trident Trust Company Limited(2)	Trustee	4,940,629,436	Long position	63.40
China Life Insurance (Overseas) Co. Ltd	Beneficial owner	571,210,000(5)	Long position	7.33

#### Notes:

- (1) Mr. Zhang Zhi Rong is a sole director of Best Era International Limited.
- (2) Mr. Zhang Zhi Rong directly owned the entire issued share capital of Best Era International Limited. Best Era International Limited beneficially owns 4,940,629,436 shares of the Company. On 9 July 2021, Mr. Zhang Zhi Rong set up a discretionary family trust, Century Glory Family Trust, in Jersey and Trident Trust Company Limited is the trustee. On 29 October 2021, Mr. Zhang Zhi Rong transferred the entire issued share capital of Best Era International Limited to Century Glory Assets Limited, a company wholly owned by the trustee.
- (3) As at 31 December 2021, Market Victor Limited, Novel Ventures Limited, Island Century Limited and Well Advantage Limited, all of which are indirectly wholly-owned by Mr. Zhang Zhi Rong, held 81,936,000 shares, 106,288,000 shares, 119,313,000 shares and 27,756,000 shares respectively, representing in aggregate 335,293,000 shares or approximately 4.30% of the issued share capital of the Company. Together with the shares held by the family trust, Mr. Zhang Zhi Rong's aggregate interests was 5,275,922,436 shares or approximately 67.70% of the issued share capital of the Company.
- (4) The percentage has been compiled based on the total number of ordinary shares of the Company in issue as at 31 December 2021 (i.e. 7,792,645,623 ordinary shares).
- (5) Based on the notice of dealing disclosures dated 12 October 2016 submitted to the Securities and Futures Commission by China Life Insurance (Overseas) Co. Ltd. pursuant to Rule 22 of the Code on Takeovers and Mergers of Hong Kong.

Apart from the aforesaid, as at 31 December 2021, the Company was not aware of any persons (other than the Directors or the chief executive of the Company) who had any interests or short positions in the shares or underlying shares of the Company which were required to be recorded in the register required to be kept by the Company under Section 336 of the SFO.

### **SHARE OPTION SCHEMES**

Pursuant to the resolutions in writing passed by all the shareholders of the Company on 9 September 2009, the Company approved and adopted a share option scheme for the purpose of enabling the Group to grant options to selected participants as incentives or rewards for their contribution to the Group (the "Share Option Scheme").

On 4 February 2019, the Company resolved to grant 632,388,000 share options to eligible participants to subscribe for a total of 632,388,000 ordinary shares of HK\$0.01 each in the share capital of the Company under the Share Option Scheme. A total of 2,393,000 share options granted were not accepted by the eligible participants within the required acceptance period under the Share Option Scheme. The accepted 629,995,000 share options are exercisable at any time during the option period from 4 February 2019 to 3 February 2024 (both dates inclusive) at an exercise price of HK\$0.45 per share.

On 23 July 2019, the Company resolved to grant 26,397,000 share options to another batch of eligible participants to subscribe for a total of 26,397,000 ordinary shares of HK\$0.01 each in the share capital of the Company under the Share Option Scheme. Among the share options granted, 22,367,000 share options were granted to the Directors of the Company. The accepted 26,397,000 share options are exercisable at any time during the option period from 23 July 2019 to 22 July 2024 (both dates inclusive) at an exercise price of HK\$0.45 per share.

In respect of the share options granted on 4 February 2019 and 23 July 2019, unless with the prior written consent of the Board, at any time during a period of six months from the date of the allotment and issue of the shares pursuant to exercise of the share options by the aforesaid eligible participants, they shall not dispose of, nor enter into any agreement to dispose of, the shares subscribed pursuant to the exercise of the share options.

### SHARE OPTION SCHEMES (Continued)

As at 31 December 2021, there were 22,367,000 share options and 148,644,000 share options that were granted to the Directors and employees of the Company respectively under the Share Option Scheme and remained outstanding. No share options have been granted or agreed to be granted under the Share Option Scheme during the year ended 31 December 2021. The following table discloses details of the Company's outstanding share options held by the eligible participants under the Share Option Scheme and its movement during the year ended 31 December 2021:

	Number of underlying shares comprised in share options								
Name of Grantee	Date of Grant	Balance as at 01/01/2021	Granted during the year	Exercised during the year	Cancelled during the year	Lapsed during the year	Balance as at 31/12/2021	Exercise price per share HK\$	Exercise Period
Category 1:									
Directors									
Mr. Ding Xiang Yang	23/07/2019	10,579,000	-	-	-	-	10,579,000	0.45	Note 2
Mr. Xia Jing Hua	23/07/2019	5,894,000	-	-	-	-	5,894,000	0.45	Note 2
Mr. Yan Zhi Rong	23/07/2019	5,894,000	-	-	-	-	5,894,000	0.45	Note 2
		22,367,000					22,367,000		
Category 2:									
Employees (in aggregate)	04/02/2019 23/07/2019	155,668,000	-	-	(11,054,000)	-	144,614,000	0.45 0.45	Note 1
		159,698,000			(11,054,000)		148,644,000		
Category 3:									
Suppliers (in aggregate)	04/02/2019	455,476,000	-	-	-	-	455,476,000	0.45	Note 1
		455,476,000					455,476,000		
Total:		637,541,000		-	(11,054,000)	-	626,487,000		

Note 1: The share options are exercisable at any time during the option period from 4 February 2019 to 3 February 2024 (both dates inclusive) at an exercise price of HK\$0.45 per share.

Note 2: The share options are exercisable at any time during the option period from 23 July 2019 to 22 July 2024 (both dates inclusive) at an exercise price of HK\$0.45 per share.

### PRE-EMPTIVE RIGHTS

There is no provision for pre-emptive rights under the articles of association of the Company or the relevant laws of the Cayman Islands which would oblige the Company to offer new shares on a pro rata basis to existing shareholders.

### CONTINUING CONNECTED TRANSACTIONS

Pursuant to Chapter 14A of the Listing Rules, the following transactions are continuing connected transactions which are subject to the requirements under Chapter 14A of the Listing Rules. These continuing connected transactions also constitute related party transactions as set out in note 32 to the consolidated financial statements. Details of such transactions are as follows:

上海地通建設 (集團) 有限公司 Shanghai Ditong Construction (Group) Co., Ltd\* (Shanghai Ditong") renewed the framework construction services agreement (the "2014 Construction Services Agreement") with the Company on 10 June 2014, pursuant to which Shanghai Ditong agreed to provide construction and related services to the Group according to the tender documents and the construction contracts signed between Shanghai Ditong and the Group from time to time. The 2014 Construction Services Agreement was effective for three years from 1 January 2015 to 31 December 2017. The new annual cap for the transactions contemplated under the 2014 Construction Services Agreement for each of the three years ending 31 December 2017 were RMB1,590 million, RMB1,190 million and RMB540 million respectively.

On 21 November 2017, Shanghai Ditong further renewed the framework construction services agreement (the "2017 Construction Services Agreement") with the Company, pursuant to which Shanghai Ditong has agreed to provide construction and related services to the Group according to the tender documents and the construction contracts signed between Shanghai Ditong and the Group from time to time. Subsequently, the Company held the EGM on 28 December 2017 for the purpose of, among other things, approving and ratification of the execution of the 2017 Construction Services Agreement and to approve the proposed annual caps for the three years ending 31 December 2020 in relation to the purchase of construction and related services from Shanghai Ditong under the 2017 Construction Services Agreement. As more than 50% of the vote was cast against the above ordinary resolution at the EGM, the above ordinary resolution was not passed as an ordinary resolution of the Company.

In light of the business needs of the Group and the benefits of continuing the existing transactions with Shanghai Ditong, the Board proposed to adjust the annual caps for the three years ending 31 December 2020 to the revised annual caps for the transactions contemplated under 2017 Construction Services Agreement for each of the three years ending 31 December 2020 (the "Revised Annual Caps") and to seek the approval of the independent shareholders for the transactions contemplated under the 2017 Construction Services Agreement and the Revised Annual Caps. The second and third extraordinary general meetings were held on 21 March 2018 and 12 November 2018 for the purpose of, among other things, approving and ratification of the execution of the 2017 Construction Services Agreement and to approve the Revised Annual Caps. Similarly, as more than 50% of the vote was cast against the above ordinary resolution at both two extraordinary general meetings, the above ordinary resolution was also not passed as an ordinary resolution of the Company.

In light of the business needs of the Group, the Group continues certain existing transactions with Shanghai Ditong. Given the revised annual caps were not approved by the independent shareholders, the Group had applied the annual transaction amount as disclosed in the Company's circular dated 19 October 2018, being RMB130,000,000, for each of the three years ending 31 December 2020. The Group closely has monitored the aggregate transaction amount of the transactions under the 2017 Construction Services Agreement to ensure that the amount of such transactions would not exceed RMB130,000,000 for each of the three years ending 31 December 2020.

<sup>\*</sup> For identification purpose only

### **CONTINUING CONNECTED TRANSACTIONS (Continued)**

On 30 December 2020, the Group entered into the new construction services agreement for the period from 1 January 2021 to 31 December 2023 (the "2021 Construction Services Agreement") with Shanghai Ditong to continues certain existing transactions with Shanghai Ditong. The Group applies the new annual transaction amount as disclosed in the Company's announcement dated 30 December 2020, being RMB85.0 million, for each of the three years ending 31 December 2023. The Group will closely monitors the aggregate transaction amount of the transactions under the 2021 Construction Services Agreement to ensure that the amount of such transactions would not exceed RMB85.0 million for each of the three years ending 31 December 2023.

Mr. Zhang De Huang (the father of Mr. Zhang Zhi Rong, the ultimate controlling shareholder of the Company) holds a controlling stake in Shanghai Ditong. Therefore, Shanghai Ditong is a connected person of the Company pursuant to Chapter 14A of the Listing Rules and the construction services provided to the Group by Shanghai Ditong under the 2017 Construction Services Agreement constitute continuing connected transactions of the Company.

For the year ended 31 December 2021, the annual cap for the continuing connected transactions between the Group and Shanghai Ditong under the 2021 Construction Services Agreement was RMB85.0 million and the actual transacted amount was approximately RMB84.9 million.

### CONTINUING CORPORATE GOVERNANCE MEASURES

The Group has adopted the Guidelines on Tendering Procedures for Construction Services (工程類招投標工作指引) (the "Guidelines") on 15 April 2010, for the selection of potential bidders for the property projects carried out by the Group and review of construction services provided by Shanghai Ditong.

The Guidelines contain (a) an independent mechanism to govern and monitor the selection process of potential bidders for construction company; and (b) independent review procedures for the monitoring of the quality of construction work completed by Shanghai Ditong (applicable where Shanghai Ditong is selected to provide construction services to the Group after going through the selection process).

The Board has confirmed that the Group has complied with the independent mechanism contained in the Guidelines and has carried out the independent review procedures set out in the Guidelines to monitor the quality of the construction work completed by Shanghai Ditong during the year ended 31 December 2021. The Group had followed the pricing policies and guidelines when determining the price and terms of the continuing connected transactions conducted during the year ended 31 December 2021.

The INEDs of the Company have reviewed the transactions conducted between the Group and Shanghai Ditong under the 2021 Construction Services Agreement during the year ended 31 December 2021. The INEDs had also reviewed the terms of the 2021 Construction Services Agreement pursuant to a meeting of the INEDs held on 14 July 2022. They have confirmed that the continuing connected transactions of the Group for the financial year ended 31 December 2021 have been entered into (i) in the ordinary and usual course of business of the Group; (ii) on normal commercial terms; and (iii) in accordance with the agreement governing them on terms that are fair and reasonable and in the interests of the shareholders as a whole.

### **CONTINUING CORPORATE GOVERNANCE MEASURES** (Continued)

Pursuant to Rule 14A.56 of the Listing Rules, the Company has engaged the auditor of the Company to conduct certain procedures in respect of the continuing connected transactions of the Group in accordance with the Hong Kong Standard on Assurance Engagement 3000 "Assurance Engagement Other Than Audits or Reviews of Historical Financial Information" and with reference to Practice Note 740 "Auditor's Letter on Continuing Connected Transactions under the Hong Kong Listing Rules" issued by the Hong Kong Institute of Certified Public Accountants. The auditor has also issued an unqualified letter containing the findings and conclusions in respect of the continuing connected transactions disclosed by the Group in accordance with Rule 14A.56 of the Listing Rules. A copy of the auditor's letter has been provided by the Company to the Hong Kong Stock Exchange.

In accordance with Hong Kong Standard on Assurance Engagement 3000 "Assurance Engagement Other than Audits or Reviews of Historical Financial Information", the auditor has also reported to the Board that for the year ended 31 December 2021, nothing has come to their attention that the continuing connected transactions, which were governed by the New Construction Services Agreement, (i) have not received the approval of the Board; (ii) were not, in all material respects, in accordance with the pricing policies of the Group; (iii) have not been entered into, in all material respects, in accordance with the relevant agreement governing such transactions; and (iv) have exceeded the relevant ceiling amount of approximately RMB85.0 million for the financial year ended 31 December 2021 as set out in the announcement dated 30 December 2020 published by the Company in respect of the continuing connected transactions. In light of the business needs of the Group, the Group continues certain existing transactions with Shanghai Ditong but has closely monitored the aggregate transaction amount of the transactions under the 2021 Construction Services Agreement to ensure that the amount of such transactions would not exceed such ceiling amount for each of the three years ending 31 December 2023.

### RELATED PARTY TRANSACTIONS

Details of the material related party transactions undertaken by the Group in the normal course of business are set out in note 32 to the consolidated financial statements.

Save as afore-mentioned, those related party transactions which constituted connected transactions or continuing connected transactions under Chapter 14A of the Listing Rules are set out in the section headed "Continuing Connected Transactions" above and the Company has complied with the requirements in accordance with Chapter 14A of the Listing Rules.

Except as disclosed above, there was no contract of significance between the Group and the controlling shareholder of the Company or any of its subsidiaries during the year ended 31 December 2021.

### MANAGEMENT CONTRACTS

No contract concerning the management and administration of the whole or any substantial part of the business of the Company was entered into or existed during the year.

### **DIRECTORS' SERVICE CONTRACTS**

None of the Directors has entered into a service contract with the Company or its subsidiaries which is not determinable within one year without payment of compensation, other than statutory compensation.

### **DIRECTORS' REMUNERATION**

Directors' remuneration is determined by reference to the Director's duties and responsibilities, their individual performance, the financial results of the Group and the prevailing market benchmark.

Details of the remuneration of the Directors and the five highest paid individuals of the Company for the year ended 31 December 2021 are set out in notes 36 and 26, respectively, to the consolidated financial statements. There was no arrangement under which a Director waived or agreed to waive any remuneration during the year.

### PERMITTED INDEMNITY AND INSURANCE

Pursuant to the articles of association of the Company, every Director or other officer of the Company shall be entitled to be indemnified and secured harmless out of the assets and profits of the Company from and against all actions, costs, charges, losses, damages and expenses which he/she may sustain or incur in or about the execution of the duties of his/her office or otherwise in relation thereto; provided that such indemnity shall not extend to any matter in respect of any fraud or dishonesty which may attach to any of said persons. The Company has arranged appropriate directors' and officers' liability insurance cover in respect of legal action against the directors and officers of the Group.

### **PENSION SCHEMES**

Details of the Group's pension schemes are set out in note 2(u) to the consolidated financial statements.

### SUFFICIENCY OF PUBLIC FLOAT

Based on the information that is publicly available to the Company and within the knowledge of the Directors, during the year and up to the date of this annual report, the Company has maintained the prescribed public float under the Listing Rules.

### **CORPORATE GOVERNANCE**

The Company's corporate governance principles and practices are set out in the corporate governance report on pages 34 to 52 of this annual report.

### **AUDITOR**

The financial statements for the financial year ended 31 December 2021 have been audited by PricewaterhouseCoopers, who will retire at the forthcoming annual general meeting of the Company and, being eligible, will offer itself for re-appointment. A resolution for the re-appointment of PricewaterhouseCoopers as the auditor of the Company will be proposed at that meeting.

On behalf of the Board

### **Ding Xiang Yang**

Chairman

Hong Kong, 14 July 2022



羅兵咸永道

Independent Auditor's Report
To the Shareholders of Glorious Property Holdings Limited
(incorporated in the Cayman Islands with limited liability)

### **DISCLAIMER OF OPINION**

We were engaged to audit the consolidated financial statements of Glorious Property Holdings Limited (the "Company") and its subsidiaries (together, the "Group") set out on pages 70 to 168, which comprise:

- the consolidated balance sheet as at 31 December 2021;
- the consolidated statement of comprehensive income for the year then ended;
- the consolidated statement of changes in equity for the year then ended;
- the consolidated statement of cash flows for the year then ended; and
- the notes to the consolidated financial statements, which include significant accounting policies and other explanatory information.

We do not express an opinion on the consolidated financial statements of the Group. Because of the potential interaction of the multiple uncertainties and their possible cumulative effect on the consolidated financial statements as described in the Basis for Disclaimer of Opinion section of our report, it is not possible for us to form an opinion on these consolidated financial statements. In all other respects, in our opinion the consolidated financial statements have been properly prepared in compliance with the disclosure requirements of the Hong Kong Companies Ordinance.

### BASIS FOR DISCLAIMER OF OPINION

### **Multiple Uncertainties Relating to Going Concern**

As described in note 2(a)(i) to the consolidated financial statements, the Group reported a loss attributable to the owners of the Company of RMB5,150,032,000 and had a net operating cash outflow of RMB291,017,000 for the year ended 31 December 2021. The Group had accumulated losses of RMB8,577,738,000 and the Group's current liabilities exceeded its current assets by RMB23,184,980,000 as at 31 December 2021. As at the same date, the Group's total and current borrowings amounted to RMB20,084,005,000, while its cash and cash equivalents amounted to RMB191,642,000 only. In addition, as at 31 December 2021, the Group was in default in respect of principal amount of borrowings totaling RMB12,426,612,000 due to the following events of default:— (a) late or overdue payment of loan principal and/or interest during the loan period or as at 31 December 2021; and (b) breach of specific terms and conditions of the relevant borrowings during the year ended 31 December 2021. These events of default also resulted in cross-default of certain borrowings other than those mentioned above with a principal amount of RMB4,584,100,000 as at 31 December 2021. Subsequent to 31 December 2021, principal of RMB686,010,000 and interest payable of RMB602,311,000 were not repaid in accordance with the repayment schedules pursuant to the relevant borrowing agreements, out of which RMB100,000,000 represents borrowings that were not in default or cross-default as at 31 December 2021 mentioned above.

The recent resurgence of COVID-19 pandemic in a number of cities in China in the first half of 2022 resulted in COVID-19 related lockdown and tightened prevention and control measures being put in place in Shanghai, where the Group's headquarters and main operating subsidiaries are located. As the COVID-19 pandemic and control measures in Shanghai have persisted longer than originally expected, the Group's business was not able to operate normally and in particular the construction progress of the Group's projects and pre-sales and sales of its properties under development and completed properties have been delayed during the lockdown period. As a result, the adverse impact of COVID-19 on the Group may continue.

The business of the Group is also subject to extensive governmental regulations and macro-economic control measures of the real estate sector implemented by the PRC government from time to time, and some of these policies and measures may have unfavourable impact to the working capital available to the Group.

All of the above conditions, together with other matters described in note 2(a)(i) to the consolidated financial statements, indicate the existence of material uncertainties which may cast significant doubt about the Group's ability to continue as a going concern.

### BASIS FOR DISCLAIMER OF OPINION (Continued)

### Multiple Uncertainties Relating to Going Concern (Continued)

The directors of the Company have been undertaking a number of measures to improve the Group's liquidity and financial position, and to remediate certain delayed repayments and breach of specific terms and condition of borrowings for financial institutions, which are set out in note 2(a)(i) to the consolidated financial statements. The consolidated financial statements have been prepared on a going concern basis, the validity of which depends on the outcome of these measures, which are subject to multiple uncertainties, including (i) the successful negotiations with the Group's existing lenders such that no action will be taken by the relevant lenders to demand immediate repayment of the borrowings in default, including those with cross-default terms; (ii) the successful negotiations with the lenders for the renewal of or extension for repayment of outstanding borrowings, including those with overdue principals and interests; (iii) successfully obtaining additional new sources of financing as and when needed; and (iv) the successful acceleration of the pre-sales and sales of properties under development and completed properties and speed up the collection of outstanding sales proceeds, including meeting all of the necessary conditions to launch the presale and make these pre-sales at the expected sale prices and in accordance with the timelines of cash flow projections prepared by management; and controlling costs and containing capital expenditure so as to generate adequate net cash inflows. The Group's ability to obtain the abovementioned financing and operating funds depends on (1) current and ongoing regulatory environments and how the relevant policies and measures might affect the Group and/or the relevant financial institutions; and (2) whether the lenders of existing borrowings are agreeable to the terms and conditions for such extension or renewal and the Group's ability to continuously comply with the relevant terms and conditions of borrowings.

As a result of the above-mentioned multiple uncertainties, the potential interaction of these uncertainties, and the possible cumulative effect thereof, we were unable to form an opinion as to whether the going concern basis of preparation is appropriate. Should the Group fail to achieve the above-mentioned plans and measures, it might not be able to continue to operate as a going concern, and adjustments would have to be made to write down the carrying values of the Group's assets to their recoverable amounts, to provide for any further liabilities which might arise and to reclassify non-current assets and non-current liabilities as current assets and current liabilities, respectively. The effects of these adjustments have not been reflected in these consolidated financial statements.

# RESPONSIBILITIES OF DIRECTORS AND THE AUDIT COMMITTEE FOR THE CONSOLIDATED FINANCIAL STATEMENTS

The directors of the Company are responsible for the preparation of the consolidated financial statements that give a true and fair view in accordance with Hong Kong Financial Reporting Standards ("HKFRSs") issued by the Hong Kong Institute of Certified Public Accountants ("HKICPA") and the disclosure requirements of the Hong Kong Companies Ordinance, and for such internal control as the directors determine is necessary to enable the preparation of consolidated financial statements that are free from material misstatement, whether due to fraud or error.

In preparing the consolidated financial statements, the directors are responsible for assessing the Group's ability to continue as a going concern, disclosing, as applicable, matters related to going concern and using the going concern basis of accounting unless the directors either intend to liquidate the Group or to cease operations, or have no realistic alternative but to do so.

The audit committee is responsible for overseeing the Group's financial reporting process.

# AUDITOR'S RESPONSIBILITIES FOR THE AUDIT OF THE CONSOLIDATED FINANCIAL STATEMENTS

Our responsibility is to conduct an audit of the Group's consolidated financial statements in accordance with Hong Kong Standards on Auditing issued by the HKICPA and to issue an auditor's report. We report solely to you, as a body, and for no other purpose. We do not assume responsibility towards or accept liability to any other person for the contents of this report. However, because of the matters described in the Basis for Disclaimer of Opinion section of our report, it is not possible for us to form an opinion on these consolidated financial statements due to the potential interaction of the multiple uncertainties and their possible cumulative effect on the consolidated financial statements.

We are independent of the Group in accordance with the HKICPA's Code of Ethics for Professional Accountants ("the Code"), and we have fulfilled our other ethical responsibilities in accordance with the Code.

The engagement partner on the audit resulting in this independent auditor's report is Ng Hiu Tung.

### **PricewaterhouseCoopers**

Certified Public Accountants

Hong Kong, 14 July 2022

# **Consolidated Balance Sheet**

As at 31 December 2021

RMB'000	Note	2021	2020
Non-current assets			
Property, plant and equipment	6	101,060	34,795
Right-of-use assets	6	272,494	1,876
Investment properties	7	24,309,410	24,659,760
Intangible assets	8	1,800	1,800
Investment in an associate	9	6,227	4,800
Interest in a joint venture	10	876,497	1,006,813
Deferred income tax assets	19	279,313	305,778
		25,846,801	26,015,622
Current assets			
Properties under development	12	14,713,865	15,183,525
Completed properties held for sale	13	5,151,379	5,180,029
Trade and other receivables, prepayments and other financial assets	14	3,289,127	4,439,816
Prepaid taxes		289,727	253,309
Restricted cash	15	406,615	345,983
Cash and cash equivalents	16	191,642	395,543
		24,042,355	25,798,205
Total assets		49,889,156	51,813,827

The notes on pages 75 to 168 are an integral part of these consolidated financial statements.

# **Consolidated Balance Sheet**

As at 31 December 2021

RMB'000	Note	2021	2020
Current liabilities			
Contract liabilities	5	12,151,831	9,469,448
Trade and other payables	17	6,163,042	5,515,980
Income tax payable		8,474,992	8,290,653
Amount due to a joint venture	10	353,029	353,029
Borrowings	18	20,084,005	20,263,735
Lease liabilities	6(b)	436	1,331
		47,227,335	43,894,176
Non-current liabilities			
Borrowings	18	_	_
Deferred income tax liabilities	19	2,237,180	2,330,726
Lease liabilities	6(b)	_	435
		2,237,180	2,331,161
Total liabilities		49,464,515	46,225,337
EQUITY			
Capital and reserves attributable to the owners of the Company			
Share capital	20	68,745	68,745
Share premium	20	7,822,982	7,822,982
Reserves		(7,601,601)	(2,451,569)
		290,126	5,440,158
Non-controlling interests		134,515	148,332
Total equity		424,641	5,588,490
Total liabilities and equity		49,889,156	51,813,827

Approved by the Board on 14 July 2022 and signed on its behalf by

**Ding Xiang Yang** 

Xia Jing Hua

Director

Director

The notes on pages 75 to 168 are an integral part of these consolidated financial statements.

### Consolidated Statement of Comprehensive Income Year ended 31 December 2021

RMB'000	Note	2021	2020
Revenue	5	3,317,582	2,807,674
Cost of sales	24	(4,408,688)	(1,658,792)
Gross (loss)/profit		(1,091,106)	1,148,882
Other income	22	35,215	32,016
Other (loss)/gains, net	23	(1,160,356)	2,009,539
Provision for loss allowances of financial assets		(56,879)	(452,140)
Selling and marketing expenses	24	(175,019)	(129,358)
Administrative expenses	24	(426,379)	(407,712)
Finance costs, net	25	(2,073,909)	(1,578,403)
Share of profit/(loss) of an associate		1,072	(29)
Share of profit/(loss) of a joint venture	10	4,943	(2,465)
(Loss)/profit before taxation		(4,942,418)	620,330
Income tax expenses	27	(221,431)	(553,241)
(Loss)/profit for the year		(5,163,849)	67,089
(Loss)/profit for the year attributable to:			
— the owners of the Company		(5,150,032)	81,003
— non-controlling interests		(13,817)	(13,914)
		(5,163,849)	67,089
Other comprehensive income		_	_
Total comprehensive (loss)/income for the year		(5,163,849)	67,089
Total comprehensive (loss)/income for the year attributable to:			
— the owners of the Company		(5,150,032)	81,003
— non-controlling interests		(13,817)	(13,914)
		(5,163,849)	67,089
(Loss)/earnings per share for (loss)/profit attributable to the owners of the Company (expressed in RMB per share)			
— Basic	28	(0.66)	0.01
— Diluted	28	(0.66)	0.01

The notes on pages 75 to 168 are an integral part of these consolidated financial statements.

# Consolidated Statement of Changes in Equity Year ended 31 December 2021

		Year ended 31 December 2021 Attributable to equity holders of the Company									
RMB'000	Share capital (note 20)	Share premium	Merger reserve (note 21(a))	Statutory reserve (note 21(b))	Revaluation reserve (note 21(c))	Other reserve	Share-based compensation reserve	Accumulated losses	Total	Non- controlling Interest	Total Equity
Balance at 1 January 2021	68,745	7,822,982	(770,477)	314,421	947,730	219,515	254,281	(3,417,039)	5,440,158	148,332	5,588,490
Total comprehensive loss for the year	_	-	-	-	-	-	-	(5,150,032)	(5,150,032)	(13,817)	(5,163,849)
Transfer to statutory reserve	-	-	-	10,667	_	_	-	(10,667)	_	-	_
Balance at 31 December 2021	68,745	7,822,982	(770,477)	325,088	947,730	219,515	254,281	(8,577,738)	290,126	134,515	424,641

		Year ended 31 December 2020 Attributable to the owners of the Company									
	Share capital	Share premium	Merger reserve	Statutory reserve	Revaluation reserve	Other reserve	Share-based compensation reserve	Accumulated losses	Total	Non- controlling interests	Total equity
RMB'000	(note 20)	(note 20)	(note 21(a))	(note 21(b))	(note 21(c))	(note 21(d))					
Balance as at 1 January 2020	68,745	7,822,982	(770,477)	314,421	947,730	219,515	254,281	(3,498,042)	5,359,155	162,246	5,521,401
Total comprehensive income/(loss) for the year	-	-	-	-	-	-	-	81,003	81,003	(13,914)	67,089
Balance at 31 December 2020	68,745	7,822,982	(770,477)	314,421	947,730	219,515	254,281	(3,417,039)	5,440,158	148,332	5,588,490

The notes on pages 75 to 168 are an integral part of these consolidated financial statements.

# Consolidated Statement of Cash Flows

Year ended 31 December 2021

RMB'000	Note	2021	2020
Cash flows from operating activities			
Cash generated from operations	30(a)	1,907,322	5,535,974
Income tax paid		(91,830)	(173,632)
Interest paid		(2,106,509)	(1,579,822)
Net cash (used in)/generated from operating activities		(291,017)	3,782,520
Cash flows from investing activities			
Purchases of property, plant and equipment		(957)	(2,095)
Payments for the construction of investment properties		(763,295)	(1,549,401)
Proceeds from disposal of investment properties		547,996	64,334
Deposits received in advance from partial disposal of certain subsidiaries		120,000	230,000
Proceeds from disposals of property, plant and equipment		_	14
Repayments from a joint venture		137,943	26,017
Interest received		38,158	129,547
Advances to a third party		(300,000)	_
Collection of advances to a third party		300,000	_
Net cash generated from/(used in) investing activities		79,845	(1,101,584)
Cash flows from financing activities			
Proceeds from borrowings	30(b)	5,107,604	1,624,806
Repayment of borrowings	30(b)	(5,098,991)	(7,292,486)
Principal elements of lease payments		(1,331)	(4,036)
Decrease in restricted cash		_	3,052,125
Net cash generated from/(used in) financing activities		7,282	(2,619,591)
Net (decrease)/increase in cash and cash equivalents		(203,890)	61,345
Cash and cash equivalents at beginning of the year		395,543	334,169
Exchange (losses)/gains on cash and bank balances		(11)	29
Cash and cash equivalents at end of the year	16	191,642	395,543

The notes on pages 75 to 168 are an integral part of these consolidated financial statements.

31 December 2021

### 1 GENERAL INFORMATION

Glorious Property Holdings Limited (the "Company") and its subsidiaries (together, the "Group") is principally engaged in the development of real estate projects in the People's Republic of China (the "PRC").

The Company is a limited liability company incorporated in the Cayman Islands on 27 July 2007 and its shares are listed on The Stock Exchange of Hong Kong Limited (the "Hong Kong Stock Exchange") (Stock Code: 00845). The address of its registered office is Cricket Square, Hutchins Drive, P.O. Box 2681, Grand Cayman, KY1-1111, Cayman Islands.

These financial statements are presented in thousands of units of Renminbi (RMB'000), unless otherwise stated. These financial statements have been approved for issue by the Board on 14 July 2022.

### 2 SUMMARY OF SIGNIFICANT ACCOUNTING POLICIES

The principal accounting policies applied in the preparation of these consolidated financial statements are set out below. These policies have been consistently applied to all the years presented, unless otherwise stated.

### (a) Basis of preparation

The consolidated financial statements have been prepared in accordance with Hong Kong Financial Reporting Standards ("HKFRSs") issued by the Hong Kong Institute of Certified Public Accountants ("HKICPA") and the disclosure requirements of the Hong Kong Companies Ordinance. The consolidated financial statements have been prepared in accordance with the HKFRSs under the historical cost convention, as modified by the revaluation of investment properties, which are carried at fair value.

The preparation of consolidated financial statements in conformity with the HKFRSs requires the use of certain critical accounting estimates. It also requires management to exercise its judgement in the process of applying the Group's accounting policies. The areas involving a higher degree of judgement or complexity, or areas where assumptions and estimates are significant to the consolidated financial statements, are disclosed in note 4 below.

#### (i) Going concern basis

For the year ended 31 December 2021, the Group reported a loss attributable to the owners of the Company of RMB5,150,032,000 and had a net operating cash outflow of RMB291,017,000. As at 31 December 2021, the Group had accumulated losses of RMB8,577,738,000 and the Group's current liabilities exceeded its current assets by RMB23,184,980,000. As at the same date, the Group's total and current borrowings (including loans from a non-controlling interest) amounted to RMB20,084,005,000, while its cash and cash equivalents amounted to RMB191,642,000 only.

As at 31 December 2021, certain borrowings whose principal amounts of RMB2,257,549,000 and interest payable amounts of RMB1,214,292,000, relating to borrowings with a total principal amount of RMB3,718,559,000 ("Overdue Borrowings") were overdue. In addition, part of the principals and interests of certain borrowings not above-mentioned with a total principal amount of RMB6,318,890,000 had been overdue during the loan period ("Other Overdue Borrowings"); although these overdue balances and interests were subsequently settled before 31 December 2021, the Other Overdue Borrowings remain to be in default as at 31 December 2021. Furthermore, the Group breached certain specific terms and conditions of borrowings with a total principal amount of RMB2,389,163,000 during the year and as at 31 December 2021 ("Other Default Borrowings"). The aggregate principal amount of the aforementioned borrowings of RMB12,426,612,000 would be immediately repayable if requested by the lenders. This amount included borrowings with principal amount of RMB7,687,336,000 with original contractual repayment dates beyond 31 December 2022 which have been reclassified as current liabilities as at 31 December 2021 (note 18).

31 December 2021

### 2 SUMMARY OF SIGNIFICANT ACCOUNTING POLICIES (Continued)

### (a) Basis of preparation (Continued)

### (i) Going concern basis (Continued)

As stipulated in the relevant loan and financing agreements in respect of certain borrowings of the Group other than those mentioned above, any default of the Group's borrowings may result in cross-default of these borrowings. As a result of the above default events, the principal amount of borrowings of RMB4,584,100,000 were considered as cross-default ("Cross-default Borrowings"), of which RMB3,762,100,000 with original contractual repayment dates beyond 31 December 2022 have been reclassified as current liabilities as at 31 December 2021 (note 18).

Subsequent to the balance sheet date, the Group did not repay certain principal and interest payments in accordance with the scheduled repayment dates of certain loan agreements, including (1) principal of RMB81,010,000 and interest of RMB254,327,000 relating to certain of the Overdue Borrowings with a total principal amount of RMB3,656,399,000, (2) principal of RMB10,000,000 and interest of RMB106,230,000 relating to certain of the Other Overdue Borrowings with a total principal amount of RMB5,952,390,000, (3) principal of RMB500,000,000 and interest of RMB208,533,000 relating to certain of the Other Default Borrowings with a total principal amount of RMB1,531,306,000, (4) interest of RMB25,207,000 relating to all of the Cross-default Borrowings with a total principal amount of RMB4,584,100,000, and (5) principal of RMB95,000,000 and interest of RMB8,014,000 relating to certain borrowings not in default or cross-default as at 31 December 2021 with a total principal amount of RMB100,000,000.

The recent resurgence of COVID-19 pandemic in a number of cities in China in the first half of 2022 resulted in COVID-19 related lockdown and tightened prevention and control measures being put in place in Shanghai, where the Group's headquarters and main operating subsidiaries are located. As the COVID-19 pandemic and control measures in Shanghai have persisted longer than originally expected, the Group's business was not able to operate normally and in particular the construction progress of the Group's projects and pre-sales and sales of its properties under development and completed properties have been delayed during the lockdown period. As a result, the adverse impact of COVID-19 on the Group may continue.

The business of the Group is also subject to extensive governmental regulations and macro-economic control measures of the real estate sector implemented by the PRC government from time to time, and some of these policies and measures, including but not limited to "Three Red Lines" requirements, may have unfavourable impact to the working capital available to the Group.

The Group is in active negotiations with all the lenders in respect of the Overdue Borrowings, Other Overdue Borrowings, Other Default Borrowings and Cross-default Borrowings not to enforce their rights to request for immediate repayments and negotiate with them for terms modification, renewal, extension and replacement of the relevant borrowings.

All of the above conditions indicate the existence of material uncertainties which may cast significant doubt about the Group's ability to continue as a going concern.

31 December 2021

### 2 SUMMARY OF SIGNIFICANT ACCOUNTING POLICIES (Continued)

- (a) Basis of preparation (Continued)
  - (i) Going concern basis (Continued)

In view of such circumstances, the directors of the Company have given careful consideration to the future liquidity and performance of the Group and its available sources of financing in assessing whether the Group will have sufficient financial resources to continue as a going concern. Certain measures have been taken to improve the liquidity pressure and to improve its financial position; and to remediate certain delayed repayments and breach of specific terms and conditions of borrowings for financial institutions which include, but are not limited to, the following:

- (i) The Group has been actively negotiating with a number of lenders for terms modification, renewal, extension and replacement of bank loans and credit facilities;
- (ii) In addition, the Group is also negotiating with various financial institutions and identifying various options for financing the Group's working capital and commitments in the foreseeable future. Since 1 January 2022, the Group has repaid principal of RMB77,140,000 and interest of RMB89,226,000 of the Overdue Borrowings up to the date of the approval of these consolidated financial statements. In addition, the Group successfully extended or repaid certain Other Overdue Borrowings, Other Default Borrowings and Cross-default Borrowings with aggregate principal of RMB1,655,460,000 in the first half of 2022 upon their scheduled repayment dates;
- (iii) The Group will seek to accelerate the pre-sales and sales of its properties under development and completed properties, including remaining units of property projects and saleable car parks. Overall, the Group expects to gradually launch sales of properties from new phases of two to three existing projects upon obtaining the pre-sales permits starting from July 2022;
- (iv) The Group has implemented measures to speed up the collection of outstanding sales proceeds; and
- (v) The Group will continue to take active measures to control administrative costs through various channels including human resources optimisation and management remuneration adjustments and containment of capital expenditures.

The directors have reviewed the Group's cash flow projections prepared by management. The cash flow projections cover a period of not less than twelve months from 31 December 2021. They are of the opinion that, taking into account the above-mentioned plans and measures, the Group will have sufficient working capital to finance its operations and to meet its financial obligations as and when they fall due within twelve months from 31 December 2021. Accordingly, the directors are satisfied that it is appropriate to prepare the consolidated financial statements on a going concern basis.

31 December 2021

### 2 SUMMARY OF SIGNIFICANT ACCOUNTING POLICIES (Continued)

### (a) Basis of preparation (Continued)

### (i) Going concern basis (Continued)

Notwithstanding the above, material uncertainties exist as to whether management of the Company will be able to achieve its plans and measures as described above. Whether the Group will be able to continue as a going concern would depend upon the Group's ability to generate adequate financing and operating cash flows through the following:

- (i) Successful negotiations with the Group's existing lenders such that no action will be taken by the relevant lenders to demand immediate repayment of the borrowings in default, including those with cross-default terms;
- (ii) Successful negotiations with the lenders for the renewal of or extension for repayments beyond year 2022 for those borrowings that (a) are scheduled for repayment (either based on the original agreements or the existing arrangements) in year 2022; (b) were overdue as at 31 December 2021 because of the Group's failure to repay either the principal or the interests on or before the scheduled repayment dates; and (c) became or might become overdue in year 2022;
- (iii) Successfully obtaining additional new sources of financing as and when needed; and
- (iv) Successful acceleration of pre-sales and sales of properties under development and completed properties and speeding up the collection of outstanding sales proceeds, including meeting all of the necessary conditions to launch the pre-sale and make these pre-sales at the expected sale prices and in accordance with the timelines of cash flow projections prepared by management; and controlling costs and containing capital expenditure so as to generate adequate net cash inflows.

The Group's ability to obtain the above-mentioned financing and operating funds depends on (1) current and ongoing regulatory environments and how the relevant policies and measures might affect the Group and/or the relevant financial institutions; and (2) whether the lenders of existing borrowings are agreeable to the terms and conditions for such extension or renewal and the Group's ability to continuously comply with the relevant terms and conditions of borrowings.

Should the Group fail to achieve the above-mentioned plans and measures, it might not be able to continue to operate as a going concern, and adjustments would have to be made to write down the carrying values of the Group's assets to their recoverable amounts, to provide for any further liabilities which might arise, and to reclassify non-current assets and non-current liabilities as current assets and current liabilities, respectively. The effects of these adjustments have not been reflected in these consolidated financial statements.

31 December 2021

### 2 SUMMARY OF SIGNIFICANT ACCOUNTING POLICIES (Continued)

#### (a) Basis of preparation (Continued)

### (ii) Effect of adopting amendments to standards

The following amendments to standards are mandatory for the Group's financial year beginning on 1 January 2021:

HKAS 39, HKFRS 4, Interest Rate Benchmark Reform – Phase 2

HKFRS 7, HKFRS 9 and HKFRS 16 (Amendments)

HKFRS 16 (Amendments) COVID-19-related Rent Concessions

The Group did not have to change its accounting policies or make retrospective adjustments as a result of adopting the above new or amended standards.

#### (iii) New standards and amendments to standards that have been issued but are not effective

The following new standards and amendments to standards have been issued but are not effective for the financial year beginning on 1 January 2021 and have not been early adopted by the Group:

HKAS 1 (Amendments) Classification of Liabilities as Current or Non-current

HKAS 1 (Amendments) Disclosure of Accounting Policies
HKAS 8 (Amendments) Definition of Accounting Estimates

HKAS 12 (Amendments) Deferred Tax related to Assets and Liabilities arising

from a Single Transaction

HKAS 16 (Amendments) Property, Plant and Equipment: Proceeds Before

Intended Use

HKAS 37 (Amendments) Onerous Contracts – Cost of Fulfilling a Contract

HKFRS 3 (Amendments)

Reference to the Conceptual Framework

HKFRS 10 and HKAS 28 (Amendments) Sale or Contribution of Assets between an Investor and

its Associate or Joint Venture

HKFRS 16 (Amendments) COVID-19-Related Rent Concessions beyond 2021

HKFRS 17 Insurance Contracts

Hong Kong Interpretation 5 (2020) Classification by the Borrower of a Term Loan that Presentation of Financial Statements Contains a Repayment on Demand Clause

HKFRSs Amendments Annual improvements 2018-2020 Cycle

The Group will adopt the above new standards and amendments to standards as and when they become effective. The Group has already commenced the assessment of the impact to the Group and is not yet in a position to state whether these would have a significant impact on its results of operations and financial position.

31 December 2021

### 2 SUMMARY OF SIGNIFICANT ACCOUNTING POLICIES (Continued)

#### (b) Consolidation

The consolidated financial statements include the financial statements of the Company and all its subsidiaries.

#### (i) Subsidiaries

A subsidiary is an entity (including a structured entity) over which the Group has control. The Group controls an entity when the Group is exposed to, or has rights to, variable returns from its involvement with the entity and has the ability to affect those returns through its power over the entity. Subsidiaries are consolidated from the date on which control is transferred to the Group. They are deconsolidated from the date that control ceases.

The Group uses the acquisition method to account for business combinations. The consideration transferred for the acquisition of a subsidiary is the fair values of the assets transferred, the liabilities incurred to the former owner of the acquiree and the equity interests issued by the Group. The consideration transferred includes the fair value of any asset or liability resulting from a contingent consideration arrangement. Identifiable assets acquired and liabilities and contingent liabilities assumed in a business combination are measured initially at their fair values at the acquisition date. On an acquisition-by-acquisition basis, the Group recognises any non-controlling interest in the acquiree either at fair value or at the non-controlling interest's proportionate share of the acquiree's net assets.

Acquisition-related costs are expensed as incurred.

The excess of the consideration transferred, the amount of any non-controlling interest in the acquiree and the acquisition-date fair value of any previous equity interest in the acquiree over the fair value of the identifiable net assets acquired is recorded as goodwill. If the total of consideration transferred, non-controlling interest recognised and previously held interest measured is less than the fair value of the net assets of the subsidiary acquired in the case of a bargain purchase, the difference is recognised directly in the income statement.

Intra-group transactions, balances and unrealised gains on transactions between companies comprising the Group are eliminated. Unrealised losses are also eliminated unless the transaction provides evidence of an impairment of the transferred asset. Accounting policies of subsidiaries have been changed where necessary to ensure consistency with the policies adopted by the Group.

31 December 2021

### 2 SUMMARY OF SIGNIFICANT ACCOUNTING POLICIES (Continued)

### **(b) Consolidation** (Continued)

### (i) Subsidiaries (Continued)

Transactions with non-controlling interests that do not result in loss of control are accounted for as equity transactions – that is, as transactions with the owners in their capacity as owners. The difference between fair value of any consideration paid and the relevant share acquired of the carrying value of net assets of the subsidiary is recorded in equity. Gains or losses on disposals to non-controlling interests are also recorded in equity.

When the Group ceases to have control, any retained interest in the entity is re-measured to its fair value at the date when control is lost, with the change in carrying amount recognised in profit or loss. The fair value is the initial carrying amount for the purposes of subsequently accounting for the retained interest as an associate, joint venture or financial asset. In addition, any amounts previously recognised in other comprehensive income in respect of that entity are accounted for as if the Group had directly disposed of the related assets or liabilities. It means the amounts previously recognised in other comprehensive income are reclassified to profit or loss or transferred to another category of equity as specified/permitted by applicable HKFRSs.

Investments in subsidiaries are accounted for at cost less impairment. Cost also includes direct attributable costs of investment. The results of subsidiaries are accounted for by the Company on the basis of dividend receivable.

Impairment testing of the investments in subsidiaries is required upon receiving a dividend from these investments if the dividend exceeds the total comprehensive income of the subsidiary in the period the dividend is declared or if the carrying amount of the investment in the separate financial statements exceeds the carrying amount in the consolidated financial statements of the investee's net assets including goodwill.

#### (ii) Associates

Associates are all entities over which the Group has significant influence but not control, generally accompanying a shareholding of between 20% and 50% of the voting rights. Investments in associates are accounted for using the equity method of accounting and are initially recognised at cost, and the carrying amount is increased or decreased to recognise the investor's share of the profits or loss of the investee after the date of acquisition. The Group's investment in associates includes goodwill (net of any accumulated impairment loss) identified on acquisition.

The Group's share of its associates post-acquisition profits or losses is recognised in the consolidated statement of comprehensive income, and its share of post-acquisition movements in other comprehensive income is recognised in other comprehensive income. The cumulative post-acquisition movements are adjusted against the carrying amount of the investment. When the Group's share of losses in an associate equals or exceeds its interest in the associate, including any other unsecured receivables, the Group does not recognise further losses, unless it has incurred obligations or made payments on behalf of the associate.

31 December 2021

### 2 SUMMARY OF SIGNIFICANT ACCOUNTING POLICIES (Continued)

#### **(b)** Consolidation (Continued)

### (ii) Associates (Continued)

The Group determines at each reporting date whether there is any objective evidence that the investment in the associate is impaired. If this is the case, the Group calculates the amount of impairment as the difference between the recoverable amount of the associate and its carrying value and recognises the amount adjacent to "share of profit of an associate" in the consolidated statement of comprehensive income.

Unrealised gains on transactions between the Group and its associates are eliminated to the extent of the Group's interest in the associates. Unrealised losses are also eliminated unless the transaction provides evidence of an impairment of the asset transferred. Accounting policies of associates have been changed where necessary to ensure consistency with the policies adopted by the Group.

### (iii) Joint arrangements

Investments in joint arrangements are classified as either joint operations or joint ventures depending on the contractual rights and obligations of each investor. The Group has assessed the nature of its joint arrangements and determined them to be joint ventures. Joint ventures are accounted for using the equity method.

Under the equity method of accounting, interests in joint ventures are initially recognised at cost and adjusted thereafter to recognise the Group's share of the post-acquisition profits or losses and movements in other comprehensive income. When the Group's share of losses in a joint venture equals or exceeds its interests in the joint ventures (which includes any long-term interests that, in substance, form part of the Group's net investment in the joint ventures), the Group does not recognise further losses, unless it has incurred obligations or made payments on behalf of the joint ventures.

Unrealised gains on transactions between the Group and its joint ventures are eliminated to the extent of the Group's interest in the joint ventures. Unrealised losses are also eliminated unless the transaction provides evidence of an impairment of the asset transferred. Accounting policies of the joint ventures have been changed where necessary to ensure consistent with the policies adopted by the Group.

### (c) Foreign currency translation

### (i) Functional and presentation currency

Items included in the financial statements of each of the companies comprising the Group are measured using the currency of the primary economic environment in which the company operates (the "functional currency"). The consolidated financial statements is presented in Renminbi ("RMB"), which is the Company's functional and presentation currency.

#### (ii) Transactions and balances

Foreign currency transactions are translated into the functional currency using the exchange rates prevailing at the dates of the transactions or valuation where items are re-measured. Foreign exchange gains and losses resulting from the settlement of such transactions and from the translation at year-end exchange rates of monetary assets and liabilities denominated in foreign currencies are recognised in the consolidated statement of comprehensive income.

31 December 2021

### 2 SUMMARY OF SIGNIFICANT ACCOUNTING POLICIES (Continued)

### (c) Foreign currency translation (Continued)

### (iii) Group companies

The results and financial positions of all the companies comprising the Group (none of which has the currency of a hyperinflationary economy) that have a functional currency different from the presentation currency are translated into the presentation currency as follows:

- Assets and liabilities for each balance sheet of the companies comprising the Group are translated at the closing rate at the date of that balance sheet;
- Income and expenses for each statement of comprehensive income of the companies comprising
  the Group are translated at average exchange rates (unless this average is not a reasonable
  approximation of the cumulative effect of the rates prevailing on the transaction date; in which
  case income and expenses are translated at the rate on the dates of the transactions); and
- All resulting exchange differences are recognised in other comprehensive income.

Goodwill and fair value adjustments arising on the acquisition of a foreign entity are treated as assets and liabilities of the foreign entity and translated at the closing rate. Exchange differences arising are recognised in other comprehensive income.

On the disposal of a foreign operation (that is, a disposal of the Group's entire interest in a foreign operation, or a disposal involving loss of control over a subsidiary that includes a foreign operation, a disposal involving loss of joint control over a joint venture that includes a foreign operation, or a disposal involving loss of significant influence over an associate that includes a foreign operation), all of the exchange differences accumulated in equity in respect of that operation attributable to the Company's equity holders are reclassified to the profit or loss.

In the case of a partial disposal that does not result in the Group losing control over a subsidiary that includes a foreign operation, the proportionate share of accumulated exchange differences are re-attributed to non-controlling interests and are not recognised in the consolidated statement of comprehensive income. For all other partial disposals (that is, reductions in the Group's ownership interest in associates or joint ventures that do not result in the Group losing significant influence or joint control) the proportionate share of the accumulated exchange difference is reclassified to the profit or loss.

### (d) Property, plant and equipment

Property, plant and equipment are stated at historical cost less accumulated depreciation and any impairment losses. Historical cost includes expenditure that is directly attributable to the acquisition of the items. Subsequent costs are included in the asset's carrying amount or recognised as a separate asset, as appropriate, only when it is probable that future economic benefits associated with the item will flow to the Group and the cost of the item can be measured reliably.

Repairs and maintenance are expensed in the consolidated statement of comprehensive income during the financial period in which they are incurred.

31 December 2021

### 2 SUMMARY OF SIGNIFICANT ACCOUNTING POLICIES (Continued)

### (d) Property, plant and equipment (Continued)

Depreciation on property, plant and equipment is calculated using the straight-line method to allocate their costs to their residual values over their estimated useful lives, as follows:

Building The shorter of remaining lease term or useful lives

Computer and office equipment 5 years

Motor vehicles 5 years

Furniture, fitting and equipment 5 years

Plant and machinery 10 years

Leasehold improvements Over the lease terms of 1 to 5 years

The assets' residual values and useful lives are reviewed, and adjusted if appropriate, at the end of each reporting period.

An asset's carrying amount is written down immediately to its recoverable amount if the asset's carrying amount is greater than its estimated recoverable amount (note 2(g)).

Gains and losses on disposals are determined by comparing proceeds with carrying amount and are recognised within "administrative expenses" in the consolidated statement of comprehensive income.

Construction in progress are stated at historical cost less impairment losses. Historical cost includes expenditure that is directly attributable to the development of the properties which comprises land use rights, construction costs, borrowing costs and professional fees incurred during the development period. On completion, the properties are transferred to building within property, plant and equipment.

No depreciation is provided for construction in progress. The carrying amount of properties under construction is written down immediately to its recoverable amount if the assets carrying amount are greater than their estimated recoverable amount (note 2(g)).

### (e) Investment properties

Property that is held for long-term rental yields or for capital appreciation or both and is not occupied by the Group is classified as investment property. Land held under operating leases are classified and accounted for as investment property when the rest of the definition of investment property is met. In such case, the operating leases are accounted for as if they were finance leases. Investment property is carried at fair value, representing open market value determined annually by external valuers. Fair value is based on active market prices, adjusted, if necessary, for any difference in the nature, location or condition of the specific asset. If the information is not available, the Group uses alternative valuation methods such as recent prices on less active markets or discounted cash flow projections. These valuations are reviewed annually by an independent and professionally qualified valuer, changes in fair values are recorded in the consolidated statement of comprehensive income as part of "Other (loss)/gains, net".

31 December 2021

### 2 SUMMARY OF SIGNIFICANT ACCOUNTING POLICIES (Continued)

### (e) Investment properties (Continued)

Property that is currently being constructed or developed for future use as investment property is classified as investment properties and stated at fair value. Where fair value of investment property under construction is not reliably measurable, the property is measured at cost until the earlier of the date of construction is completed or the date at which fair value becomes reliably measurable.

If an item of completed properties held for sale becomes an investment property as a result of change in its use, any difference between the carrying amount and the fair value of this property at the date of transfer is recognised in the consolidated statement of comprehensive income as part of "Other (loss)/gains, net".

### (f) Intangible assets

Intangible assets mainly represent the licence which was recorded at cost of acquisition on initial recognition. The licence has a finite useful life and is carried at cost less accumulated amortisation. Amortisation is calculated using the straight-line method to allocate the cost of licence over its estimated useful life of 5 years.

### (g) Impairment of non-financial assets

Assets that have an indefinite useful life – for example, goodwill or intangible assets not ready to use – are not subject to amortisation and are tested annually for impairment. Assets that are subject to amortisation are reviewed for impairment whenever events or changes in circumstances indicate that the carrying amount may not be recoverable. An impairment loss is recognised for the amount by which the asset's carrying amount exceeds its recoverable amount.

The recoverable amount is the higher of an asset's fair value less costs to sell and value in use. For the purpose of assessing impairment, assets are grouped at the lowest levels for which there are separately identifiable cash flows (cash-generating unit). Non-financial assets other than goodwill that suffered an impairment are reviewed for possible reversal of the impairment at each reporting date.

### (h) Financial assets

### (i) Classification

The Group classifies its financial assets in the following measurement categories:

- those to be measured subsequently at fair value (either through other comprehensive income, or through profit or loss), and
- those to be measured at amortised cost.

The classification depends on the Group's business model for managing the financial assets and the contractual terms of the cash flows.

For assets measured at fair value, gains and losses will either be recorded in profit or loss or other comprehensive income. For investments in debt instruments, this will depend on the business model in which the investment is held. For investments in equity instruments that are not held for trading, this will depend on whether the Group has made an irrevocable election at the time of initial recognition to account for the equity investment at fair value through other comprehensive income.

31 December 2021

### 2 SUMMARY OF SIGNIFICANT ACCOUNTING POLICIES (Continued)

#### (h) Financial assets (Continued)

### (i) Classification (Continued)

The Group reclassifies debt investments when and only when its business model for managing those assets changes.

### (ii) Recognition and derecognition

Regular way purchases and sales of financial assets are recognised on trade-date, the date on which the Group commits to purchase or sell the asset. Financial assets are derecognised when the rights to receive cash flows from the financial assets have expired or have been transferred and the Group has transferred substantially all the risks and rewards of ownership.

#### (iii) Measurement

At initial recognition, the Group measures a financial asset at its fair value plus, in the case of a financial asset not at fair value through profit or loss, transaction costs that are directly attributable to the acquisition of the financial asset. Transaction costs of financial assets carried at fair value through profit or loss are recorded in profit or loss.

Financial assets with embedded derivatives are considered in their entirety when determining whether their cash flows are solely payment of principal and interest.

### **Debt instruments**

Subsequent measurement of debt instruments depends on the Group's business model for managing the asset and the cash flow characteristics of the asset. There are three measurement categories into which the Group classifies its debt instruments:

- Amortised cost: Assets that are held for collection of contractual cash flows where those cash flows represent solely payments of principal and interest are measured at amortised cost. Any gain or loss arising on derecognition is recognised directly in profit or loss and presented in "Other losses, net" together with foreign exchange gains and losses. Impairment losses are presented in "Other (loss)/gains, net" in the consolidated statement of comprehensive income. Interest income from these financial assets is included in other income using the effective interest method.
- Fair value through profit or loss ("FVPL"): Assets that do not meet the criteria for amortised cost or fair value through other comprehensive income are measured at fair value through profit or loss. A gain or loss on a debt investment that is subsequently measured at fair value through profit or loss and is not part of a hedging relationship is recognised in profit or loss and presented in the consolidated statement of comprehensive income within "Other (loss)/gains, net" in the period in which it arises.

31 December 2021

### 2 SUMMARY OF SIGNIFICANT ACCOUNTING POLICIES (Continued)

### (h) Financial assets (Continued)

### (iv) Impairment

The Group assesses on a forward looking basis the expected credit losses associated with its debt instruments carried at amortised cost. The impairment methodology applied depends on whether there has been a significant increase in credit risk. Note 3(a)(iv) details how the Group determines whether there has been a significant increase in credit risk.

For trade receivables, the Group applies the simplified approach permitted by HKFRS 9, which requires expected lifetime losses to be recognised from initial recognition of the receivables.

Other receivables at amortised cost include other receivables from third parties and related parties. The Group has assessed that the expected credit losses for those receivables under the 12 months and lifetime expected losses method.

### (i) Properties under development

Properties under development are stated at the lower of cost and net realisable value. Net realisable value is determined by reference to the sale proceeds of properties sold in the ordinary course of business, less applicable variable selling expenses and the anticipated costs to completion based on prevailing marketing conditions.

Development cost of property primarily comprises land use rights, construction costs, borrowing costs and professional fees incurred during the development period. On completion, the properties are transferred to completed properties held for sale.

Properties under development are classified as current assets unless the construction period of the relevant property development project is expected to complete beyond normal operating cycle.

#### (i) Completed properties held for sale

Completed properties remaining unsold at the end of reporting period are stated at the lower of cost and net realisable value. Cost comprises development costs attributable to the unsold properties. Net realisable value is determined by reference to the sale proceeds of properties sold in the ordinary course of business, less applicable variable selling expenses, or by management estimates based on prevailing marketing conditions.

31 December 2021

### 2 SUMMARY OF SIGNIFICANT ACCOUNTING POLICIES (Continued)

### (k) Inventories

Inventories consist of construction materials and are stated at the lower of cost and net realisable value. Cost is determined using the weighted average method. Net realisable value is the estimated selling price in the ordinary course of business, less applicable variable selling expenses.

### (1) Trade and other receivables

Trade receivables are amounts due from customers for properties sold or services performed in the ordinary course of business. If collection of trade and other receivables is expected in one year or less (or in the normal operating cycle of the business if longer), they are classified as current assets. If not, they are presented as non-current assets.

Trade and other receivables are recognised initially at fair value, and subsequently measured at amortised cost using the effective interest method, less provision for impairment.

### (m) Contract assets and contract liabilities

Upon entering into a contract with a customer, the Group obtains rights to receive consideration from the customer and assumes performance obligations to transfer goods or provide services to the customer. The combination of those rights and performance obligations gives rise to a net asset or a net liability depending on the relationship between the remaining rights and the performance obligations. The contract is an asset and recognised as contract assets if the measure of the remaining rights exceeds the measure of the remaining performance obligations. Conversely, the contract is a liability and recognised as contract liabilities if the measure of the remaining performance obligations exceeds the measure of the remaining rights.

The Group recognises the incremental costs of obtaining a contract with a customer within contract assets if the Group expects to recover those costs.

### (n) Cash and cash equivalents

Cash and cash equivalent includes cash on hand and at banks and deposits held at call with banks with original maturities of three months or less. Bank deposits which are restricted to use are not included in the cash and cash equivalents.

### (o) Share capital

Ordinary shares are classified as equity. Incremental costs directly attributable to the issue of new shares or options are shown in equity as a deduction, net of tax, from the proceeds.

### (p) Trade and other payables

Trade payables are obligations to pay for goods or services that have been acquired in the ordinary course of business from suppliers. Trade payables are classified as current liabilities if payment is due within one year or less (or in the normal operating cycle of the business if longer). If not, they are presented as non-current liabilities.

Payables are recognised initially at fair value and subsequently measured at amortised cost using the effective method.

31 December 2021

### 2 SUMMARY OF SIGNIFICANT ACCOUNTING POLICIES (Continued)

### (q) Offsetting financial instruments

Financial assets and liabilities are offset and the net amount reported in the balance sheet when there is a legally enforceable right to offset the recognised amounts and there is an intention to settle on a net basis or realise the asset and settle the liability simultaneously. The legally enforceable right must not be contingent on future events and must be enforceable in the normal course of business and in the event of default, insolvency or bankruptcy of the company or the counterparty.

### (r) Borrowings

Borrowings are recognised initially at fair value, net of transaction costs incurred. Borrowings are subsequently stated at amortised cost; any difference between the proceeds (net of transaction costs) and the redemption value is recognised in the consolidated statement of comprehensive income over the period of the borrowings using the effective interest method.

Borrowings are classified as current liabilities unless there is an unconditional right to defer settlement of the liability for at least 12 months after the end of the reporting period.

### (s) Borrowing costs

General and specific borrowing costs that are directly attributable to the acquisition, construction or production of a qualifying asset that necessarily takes a substantial period of time to get ready for its intended use or sale are capitalised as part of the cost of that asset, until such time as the assets are substantially ready for their intended use or sale. All other borrowing costs are charged to the consolidated statement of comprehensive income in the period in which they are incurred.

Investment income earned on the temporary investment of specific borrowings pending their expenditure on qualifying assets is deducted from the borrowing costs eligible for capitalisation.

Borrowing costs include interest expense, finance charges in respect of finance lease and exchange differences arising from foreign currency borrowings to the extent that they are regarded as an adjustment to interest costs. The exchange gains and losses that are an adjustment to interest costs include the interest rate differential between borrowing costs that would be incurred if the entity had borrowed funds in its functional currency, and the borrowing costs actually incurred on foreign currency borrowings. Such amounts are estimated based on interest rates on similar borrowings in the entity's functional currency.

When the construction of the qualifying assets takes more than one accounting period, the amount of foreign exchange differences eligible for capitalisation is determined for each annual period and are limited to the difference between the hypothetical interest amount for the functional currency borrowings and the actual interest incurred for foreign currency borrowings. Foreign exchange differences that did not meet the criteria for capitalisation in previous years should not be capitalised in subsequent years.

31 December 2021

### 2 SUMMARY OF SIGNIFICANT ACCOUNTING POLICIES (Continued)

### (t) Current and deferred income tax

The tax expenses for the period comprise current and deferred tax. Tax is recognised in the consolidated statement of comprehensive income, except to the extent that it relates to items recognised in other comprehensive income or directly in equity. In this case the tax is also recognised in other comprehensive income or directly in equity, respectively.

The current income tax charge is calculated on the basis of the tax laws enacted or substantively enacted at the end of reporting period in the countries where the Company and its subsidiaries, associates and joint ventures operate and generate taxable income. Management periodically evaluates position taken in tax return with respect to situations in which applicable tax regulation is subject to interpretation. It establishes provisions where appropriate on the basis of amounts expected to be paid to the tax authorities, and the Group recognises tax liabilities for anticipated tax audit issues based on a single best estimate of the most likely outcome approach.

Deferred income tax is provided in full, using the liability method, on temporary differences arising between the tax bases of assets and liabilities and their carrying amounts in the consolidated financial statements. However, deferred tax liabilities are not recognised if they arise from the initial recognition of goodwill, the deferred income tax is not accounted for if it arises from initial recognition of an asset or liability in a transaction other than a business combination that at the time of the transaction affects neither accounting nor taxable profit or loss. Deferred income tax is determined using the tax rates (and laws) that have been enacted or substantively enacted by the end of reporting period and are expected to apply when the related deferred income tax asset is realised or the deferred income tax liability is settled.

Deferred income tax assets are recognised only to the extent that it is probable that future taxable profit will be available against which the temporary differences can be utilised.

Deferred income tax is provided on taxable temporary differences arising on investments in subsidiaries, associates and joint ventures, except for deferred income tax liability where the timing of the reversal of the temporary difference is controlled by the Group and it is probable that the temporary difference will not reverse in the foreseeable future. Generally the Group is unable to control the reversal of the temporary difference for associates. Only when there is an agreement in place that gives the Group the ability to control the reversal of the temporary difference in the foreseeable future, deferred tax liability in relation to taxable temporary differences arising from the associate's undistributed profits is not recognised.

Deferred income tax assets are recognised on deductible temporary differences arising from investments in subsidiaries, associates and joint ventures only to the extent that it is probable the temporary difference will reverse in the future and there is sufficient taxable profit available against which the temporary difference can be utilised.

Deferred income tax assets and liabilities are offset when there is a legally enforceable right to offset current tax assets against current tax liabilities and when the deferred income taxes assets and liabilities relate to income taxes levied by the same taxation authority on either the taxable entity or different taxable entities where there is an intention to settle the balances on a net basis.

31 December 2021

### 2 SUMMARY OF SIGNIFICANT ACCOUNTING POLICIES (Continued)

### (u) Employee benefits

### (i) Employee leave entitlements

Employee entitlements to annual leave and long service leave are recognised when they accrue to employees. A provision is made for the estimated liability for annual leave and long service leave as a result of services rendered by employees up to the end of reporting period.

Employee entitlements to sick leave and maternity leave are not recognised until the time of leave.

#### (ii) Retirement benefits

In accordance with the rules and regulations in the PRC, the PRC-based employees of the Group participate in various defined contribution retirement benefit plans organised by the relevant municipal and provincial governments in the PRC under which the Group and the PRC based employees are required to make monthly contributions to these plans calculated as a percentage of the employees' salaries.

The municipal and provincial governments undertake to assume the retirement benefit obligations of all existing and future retired PRC based employees payable under the plans described above. Other than the monthly contributions, the Group has no further obligation for the payment of retirement and other post retirement benefits of its employees. The assets of these plans are held separately from those of the Group in independently administrated funds managed by the PRC governments.

The Group also participates in a pension scheme under the rules and regulations of the Mandatory Provident Fund Scheme Ordinance ("MPF Scheme") for all employees in Hong Kong. The contributions to the MPF Scheme are based on minimum statutory contribution requirement of the lower of 5% of eligible employees' relevant aggregate monthly income and HK\$1,500. The assets of this pension scheme are held separately from those of the Group in independently administrated funds.

The Group's contributions to the defined contribution retirement schemes are expensed as incurred.

#### (v) Share-based payments

The Group operates one equity-settled, share-based compensation plan, under which the Group receives services from employees as consideration for equity instruments (options) of the Group. The fair value of the employee services received in exchange for the grant of the options is recognised as an expense. The total amount to be expensed is determined by reference to the fair value of the options granted:

- including any market performance conditions (for example, an entity's share price);
- excluding the impact of any service and non-market performance vesting conditions (for example, profitability, sales growth targets and remaining an employee of the entity over a specified time period); and
- including the impact of any non-vesting conditions (for example, the requirement for employees to save).

31 December 2021

### 2 SUMMARY OF SIGNIFICANT ACCOUNTING POLICIES (Continued)

### (v) Share-based payments (Continued)

Non-market performance and service conditions are included in assumptions about the number of options that are expected to vest. The total expense is recognised over the vesting period, which is the period over which all of the specified vesting conditions are to be satisfied. At the end of each reporting period, the Group revises its estimates of the number of options that are expected to vest based on the non-marketing performance and service conditions. It recognises the impact of the revision to original estimates, if any, in the consolidated statement of comprehensive income, with a corresponding adjustment to equity.

The cash received for the shares issued when the options are exercised is credited to share capital (nominal value) and share premium, net of any directly attributable transaction costs.

### (w) Revenue recognition

Revenue comprises the fair value of the consideration received or receivable for the sales of properties and services in the ordinary course of the Group's activities.

The Group recognises revenue when the amount of revenue can be reliably measured, it is probable that future economic benefits will flow to the Group and that when specific criteria have been met for each of the Group's activities as described below.

### (i) Sales of properties

Revenues are recognised when or as the control of the asset is transferred to the customer. Depending on the terms of the contract and the laws that apply to the contract, control of the asset may transfer over time or at a point in time. Control of the asset is transferred over time if the Group's performance:

- provides all of the benefits received and consumed simultaneously by the customer; or
- creates and enhances an asset that the customer controls as the Group performs; or
- do not create an asset with an alternative use to the Group and the Group has an enforceable right to payment for performance completed to date.

For sales contract for which the control of the property is transferred at a point in time, revenue is recognised when the customer obtains control of the completed property.

If control of the asset transfers over time, revenue is recognised over the period of the contract by reference to the progress towards complete satisfaction of that performance obligation. Otherwise, revenue is recognised at a point in time when the customer obtains control of the asset.

The progress towards complete satisfaction of the performance obligation is measured based on the Group's efforts or inputs to the satisfaction of the performance obligation, by reference to the contract costs incurred up to the end of reporting period as a percentage of total estimated costs for each contract.

31 December 2021

### 2 SUMMARY OF SIGNIFICANT ACCOUNTING POLICIES (Continued)

#### (w) Revenue recognition (Continued)

### (i) Sales of properties (Continued)

In determining the transaction price, the Group adjusts the promised amount of consideration for the effect of a financing component if it is significant.

#### (ii) Interior decoration services

For rendering of interior decoration services, the Group's performance creates or enhances an asset or work in progress that the customer controls as the asset is created or enhanced, thus the Group satisfies a performance obligation and recognises revenue over time by measuring the progress towards complete satisfaction of the services. The progress towards complete satisfaction of the performance obligation is measured based on the Group's efforts or inputs to the satisfaction of the performance obligation, by reference to the contract costs incurred up to the end of the reporting period as a percentage of total estimated costs for each contract.

### (iii) Rental income from operating leases

Rental income receivable under operating leases is recognised in the consolidated statement of comprehensive income in equal installments over the accounting periods covered by the lease term, except where an alternative basis is more representative of the pattern of benefits to be derived from the leased asset. Lease incentives granted are recognised in the consolidated statement of comprehensive income as an integral part of the aggregate net lease payments receivable.

Contingent rentals are recognised as income in the accounting period in which they are earned.

#### (iv) Interest income

Interest income is calculated by applying the effective interest rate to the gross carrying amount of a financial asset except for financial assets that subsequently become credit-impaired. For credit-impaired financial assets the effective interest rate is applied to the net carrying amount of the financial asset (after deduction of the loss allowance).

31 December 2021

### 2 SUMMARY OF SIGNIFICANT ACCOUNTING POLICIES (Continued)

#### (x) Leases

Leases are recognised as a right-of-use asset and a corresponding liability at the date at which the leased asset is available for use by the Group.

Assets and liabilities arising from a lease are initially measured on a present value basis. Lease liabilities include the net present value of the fixed lease payments (including in-substance fixed payments), less any lease incentives receivable

The lease payments are discounted using Group's incremental borrowing rate. Lease payments are allocated between principal and finance cost. The finance cost is charged to consolidated statement of comprehensive income over the lease period so as to produce a constant periodic rate of interest on the remaining balance of the liability for each period.

Right-of-use assets are measured at cost comprising the following:

- the amount of the initial measurement of lease liability; and
- any lease payments made at or before the commencement date, less any lease incentive received.

Right-of-use assets are generally depreciated over the shorter of the asset's useful life and the lease term on a straight-line basis. If the Group is reasonably certain to exercise a purchase option, the right-of-use asset is depreciated over the underlying asset's useful life.

Payments associated with short-term leases of property are recognised on a straight-line basis as an expense in consolidated statement of comprehensive income. Short-term leases are leases with a lease term of 12 months or less.

Lease income from operating leases where the Group is a lessor is recognised in income on a straight-line basis over the lease term (note 7). Initial direct costs incurred in obtaining an operating lease are added to the carrying amount of the underlying asset and recognised as expense over the lease term on the same basis as lease income. The respective leased assets are included in the balance sheet based on their nature. The Group did not need to make any adjustments to the accounting for assets held as lessor as a result of adopting the new leasing standard.

### (y) Dividend distribution

Dividend distribution to the Company's shareholders is recognised as a liability in the Group's and Company's financial statements in the period in which the dividends are approved by the Company's shareholders or directors, as appropriate.

31 December 2021

### 2 SUMMARY OF SIGNIFICANT ACCOUNTING POLICIES (Continued)

### (z) Financial guarantee contracts

Financial guarantee contracts are recognised as a financial liability at the time the guarantee is issued. The liability is initially measured at fair value and subsequently at the higher of:

- the amount determined in accordance with the expected credit loss model under HKFRS 9 Financial Instruments; and
- the amount initially recognised less, where appropriate, the cumulative amount of income recognised in accordance with the principles of HKFRS 15 Revenue from Contracts with Customers.

The fair value of financial guarantees is determined based on the present value of the difference in cash flows between the contractual payments required under the debt instrument and the payments that would be required without the guarantee, or the estimated amount that would be payable to a third party for assuming the obligations.

### (aa) Provisions and contingent liabilities

Provisions are recognised when the Group has a present legal or constructive obligation as a result of past events; it is probable that an outflow of resources will be required to settle the obligation; and the amount has been reliably estimated. Provisions are not recognised for future operating losses.

Where there are a number of similar obligations, the likelihood that an outflow will be required in settlement is determined by considering the class of obligations as a whole. A provision is recognised even if the likelihood of an outflow with respect to any one item included in the same class of obligations may be small.

Provisions are measured at the present value of the expenditures expected to be required to settle the obligation using a pre-tax rate that reflects current market assessments of the time value of money and the risks specific to the obligation. The increase in the provision due to passage of time is recognised as interest expense.

A contingent liability is a possible obligation that arises from past events and whose existence will only be confirmed by the occurrence or non-occurrence of one or more uncertain future events not wholly within the control of the Group. It can also be a present obligation arising from past events that is not recognised because it is not probable that outflow of economic resources will be required or the amount of obligation cannot be measured reliably.

A contingent liability is not recognised but is disclosed in the notes to the consolidated financial statements. When a change in the probability of an outflow occurs so that outflow is probable, it will then be recognised as a provision.

### (ab) Segment reporting

Operating segments are reported in a manner consistent with the internal reporting provided to the chief operating decision-maker. The chief operating decision-maker is responsible for making strategic decisions, allocating resources and assessing performance of the operating segments.

31 December 2021

### 3 FINANCIAL RISK MANAGEMENT

### (a) Financial risk factors

The Group's major financial instruments include cash and bank deposits, trade and other receivables, trade and other payables and borrowings. Details of these financial instruments are disclosed in the respective notes. The risks associated with these financial instruments and the policies on how to mitigate these risks are set out below. The Group manages and monitors these exposures to ensure appropriate measures are implemented on a timely and effective manner. The Group has not used any kind of derivative financial instruments to hedge its risk exposures.

### (i) Foreign currency exchange risk

The Group's property development projects are all located in the PRC and the related transactions are substantially settled in RMB. The Company and certain of the investment holding companies within the Group operating in Hong Kong which have recognised assets and liabilities in currencies other than RMB. As at 31 December 2021 and 2020, the Group has cash and bank balances, borrowings and trade and other payables that were denominated in foreign currencies as shown below:

RMB'000	2021	2020
Cash and bank balances:		
US\$	264	274
HK\$	251	278
	515	552
RMB'000	2021	2020
Borrowings:		
US\$	85,627	355,717
HK\$	56,369	131,875
	141,996	487,592
RMB'000	2021	2020
	2021	2020
Trade and other payables:		
US\$	4,463	5,220
HK\$	4,898	6,119
	9,361	11,339

31 December 2021

### 3 FINANCIAL RISK MANAGEMENT (Continued)

#### (a) Financial risk factors (Continued)

### (i) Foreign currency exchange risk (Continued)

The Group currently does not have a foreign currency hedging policy. The Group manages its foreign currency risk by closely monitoring the movement of the foreign currency rates and will consider hedging significant foreign currency exposure should the need arises.

As at 31 December 2021, if RMB had strengthened/weakened by 5% against other currencies, with all other variables held constant, post-tax loss for the year ended 31 December 2021 would have been approximately RMB7.5 million lower/higher (2020: post-tax profit RMB24.9 million higher/lower).

#### (ii) Interest rate risk

The Group holds interest bearing assets including cash at bank and certain bank deposits, loan to a joint venture and certain other receivables. Majority of these balances are at fixed rates and expose the Group to fair value interest rate risk. As any reasonable changes in interest rate would not result in a significant change in the Group's results, no sensitivity analysis is presented for interest rate risk arising from the Group's interest bearing assets.

The Group's interest rate risk mainly arises from its borrowings. Borrowings at variable rates expose the Group to cash flow interest rate risk. Borrowings issued at fixed rates expose the Group to fair value interest rate risk. The Group has not used any interest rate swaps to hedge its exposure to interest rate risk. The Group analyses its interest rate exposure on a dynamic basis and will consider the interest rate exposure when entering into any refinancing, renewal of existing positions and alternative financing transactions.

As at 31 December 2021, if interest rates on borrowings at variable rates had been 100 basis points higher/lower with all other variables held constant, post-tax loss for the year would have been RMB15,747,000 higher/lower (2020: post-tax profit RMB1,774,000 lower/higher), mainly as a result of higher/lower interest expense on floating rate borrowings.

### (iii) Price risk

The Group is exposed to securities price risk arising from the unlisted investments held by the Group. Gains or losses arising from changes in the fair value of financial asset at fair value through profit or loss are dealt with in equity and the consolidated statement of comprehensive income respectively. The performance of the Group's unlisted investments are monitored regularly, together with an assessment of their relevance to the Group's strategic plans.

### (iv) Credit risk

Credit risk is managed on a group basis. The Group's credit risk arises from cash deposits, trade and other receivables and loan to a joint venture. Management has policies in place to monitor the exposures to these credit risks on an on-going basis.

31 December 2021

### 3 FINANCIAL RISK MANAGEMENT (Continued)

### (a) Financial risk factors (Continued)

### (iv) Credit risk (Continued)

For banks and financial institutions, deposits are only placed with reputable banks. For credit exposures to customers, generally, the Group requires full payment from customers before delivery of properties. Credit terms are only granted to customers in very rare cases upon obtaining approval from the Company's senior management after assessing the credit history of those customers. The Group has set out policies to ensure follow-up action is taken to recover overdue debts and the Group reviews regularly the recoverable amount of each individual trade and other receivable to ensure that adequate loss allowance are made for irrecoverable amounts. The Group specifically analyses the recoverability of such receivables, including the debtors' financial conditions and any other known information.

For other receivables, management makes periodic collective assessments as well as individual assessment on the recoverability of other receivables based on historical settlement records and past experience.

The Group considers the probability of default upon initial recognition of a financial asset and whether there has been a significant increase in credit risk on an ongoing basis throughout each reporting period. To assess whether there is a significant increase in credit risk the Group compares the risk of a default occurring on the asset as at the reporting date with the risk of default as at the date of initial recognition. It considers available reasonable and supportive forward-looking information. Especially the following indicators are incorporated:

- internal credit rating
- external credit rating (as far as available)
- actual or expected significant adverse changes in business, financial or economic conditions that are expected to cause a significant change to the debtor's ability to meet its obligations
- actual or expected significant changes in the operating results of the debtor
- significant increases in credit risk on other financial instruments of the same debtor
- significant changes in the expected performance and behaviour of the debtor, including changes in the payment status of debtors in the Group and changes in the operating results of the debtor

### (a) Loan to a joint venture

Loan to a joint venture is generally supported by the underlying assets and the Group monitors the credibility of joint venture continuously. The Group assessed that the expected credit losses for the balance under the 12 months expected losses method. The expected loss rate of the balance is assessed to be low and no loss allowance provision is made for this balance during the year.

31 December 2021

### 3 FINANCIAL RISK MANAGEMENT (Continued)

### (a) Financial risk factors (Continued)

(iv) Credit risk (Continued)

#### (b) Trade receivables

The Group applies the simplified approach to provide for expected credit losses prescribed by HKFRS 9, which permits the use of the lifetime expected credit loss provision for all trade receivables. To measure the expected credit losses, trade receivables have been grouped based on shared credit risk characteristics and the days past due.

As at 31 December 2021 and 2020 was determined as follows.

Trade receivables	Individual basis	Less than 180 days past due	More than 180 days past due	More than 1 year past due	Total
31 December 2021					
Expected loss rate	0.1%	1%	7%	14%	
Gross carrying amount – trade receivables (RMB'000)	430,062	4,412	6,880	34,281	475,635
Loss allowance (RMB'000)	568	39	452	4,754	5,813
31 December 2020					
Expected loss rate	0.1%	1%	5%	10%	
Gross carrying amount – trade receivables (RMB'000)	422,215	3,894	4,842	55,327	486,278
Loss allowance (RMB'000)	422	39	242	5,534	6,237

31 December 2021

### 3 FINANCIAL RISK MANAGEMENT (Continued)

### (a) Financial risk factors (Continued)

(iv) Credit risk (Continued)

#### (c) Other receivables and other financial assets

The Group uses three categories for other receivables and other financial assets which reflect their credit risk and how the loss allowance is determined for each of those categories. A summary of the assumptions underpinning the Group's expected credit loss model is as follows:

Category	Group definition of category	Basis for recognition of expected credit loss provision
Performing	Counterparties have a low risk of default and a strong capacity to meet contractual cash flows, receivables with no significant increase in credit risk after initial recognition	12 months expected losses. Where the expected lifetime of an asset is less than 12 months, expected losses are measured at its expected lifetime
Underperforming/ non-performing	Receivables with significant increase in credit risk since initial recognition, but there are no objective evidence of impairment	Lifetime expected losses
Write-off	Receivables show objective evidence of impairment at the end of the reporting period, and there is no reasonable expectation of recovery	Asset is written off

Over the terms of the other receivables and other financial assets, the Group accounts for its credit risk by appropriately providing for expected credit losses on a timely basis. In calculating the expected credit loss rates, the Group considers historical loss rates for each category of other receivables and other financial assets, and adjusts for forward looking macroeconomic data.

As at 31 December 2021 and 2020, the Group provides for credit losses against other receivables and other financial assets as follows:

The Group's internal credit rating	Basis for recognition of expected credit loss provision	Estimated gross carrying amount at default RMB'000	Carrying amount (net of impairment provision) RMB'000
31 December 2021			
Performing	12 months expected loss	643,645	591,024
Underperforming/ Non-performing	Lifetime expected loss	737,026	_
31 December 2020			
Performing	12 months expected losses	1,977,644	1,873,695
Underperforming/ Non-performing	Lifetime expected losses	688,395	_

No significant change to estimation techniques or assumptions was made during the reporting period.

31 December 2021

### 3 FINANCIAL RISK MANAGEMENT (Continued)

### (a) Financial risk factors (Continued)

### (iv) Credit risk (Continued)

As at 31 December 2020 and 2021, the loss allowance provision for trade receivables and other receivables reconciles to the opening loss allowance for that provision as follows:

RMB'000	Trade receivables	Other receivables and other financial assets	Total
Opening loss allowance as at 1 January 2020	4,511	341,930	346,441
Provision for loss allowance recognised in profit or loss during the year	1,726	450,414	452,140
Closing loss allowance as at 31 December 2020	6,237	792,344	798,581
(Reversal of provision)/provision for loss allowance recognised in profit or loss during the year	(424)	57,303	56,879
Receivables written off against allowance	_	(60,000)	(60,000)
Closing loss allowance as at 31 December 2021	5,813	789,647	795,460

The Group has arranged bank financing for certain purchasers of the Group's properties and provided guarantees to secure obligations of such purchasers for repayments. Detailed disclosure of these guarantees is made in note 33.

### (v) Liquidity risk

Management aims to maintain sufficient cash to meet funding requirement for operations and monitors rolling forecasts of the Group's cash on the basis of expected cash flow. The directors of the Company have prepared cash flow projections for the year ending 31 December 2022 on the basis that: (1) bank financing will continue to be available; (2) construction payments will be satisfied by receipt of the relevant proceeds from pre-sales; and (3) available project loan facilities will be no less than that of 2021. Management will closely monitor the situation to ensure that appropriate alternative actions are taken, such as to accelerate the sales of completed properties, if any of the above conditions are not fully fulfilled.

31 December 2021

### 3 FINANCIAL RISK MANAGEMENT (Continued)

### (a) Financial risk factors (Continued)

### (v) Liquidity risk (Continued)

The Group has a number of alternative plans to mitigate the potential impacts on anticipated cash flows should there be significant adverse changes in economic environment which might have unexpected material impact on the Group's anticipated cash flow position. These include accelerating sales of the Group's properties with more flexible pricing, adjusting and further slowing down the construction progress as appropriate, ensuring available resources for the development of properties for sale, implementing cost control measures, introducing strategic partners to the Group's property development projects and seeking other funding alternatives. The Group will assess the relevant future costs and benefits and pursue such options as are appropriate. The directors consider that the Group will be able to maintain sufficient financial resources to meet its operation needs.

The table below analyses the Group's financial liabilities into relevant maturity groupings based on the remaining period from the balance sheet date to the contractual maturity date. The amounts disclosed in the table are the contractual undiscounted cash flows after consideration of overdue borrowings and borrowings considered as default and cross-default.

RMB'000	Less than 1 year/ repayable on demand	Between 1 and 2 years	Between 2 and 5 years	Over 5 years	Total
At 31 December 2021					
Borrowings, including interest payable	21,108,447	545,901	619,144	1,200,220	23,473,712
Lease liabilities	451	_	_	_	451
Trade and other payables	5,461,738	_	_	_	5,461,738
Total	26,570,636	545,901	619,144	1,200,220	28,935,901
At 31 December 2020					
Borrowings, including interest payable	21,119,884	94,410	95,226	68,108	21,377,628
Lease liabilities	1,331	435	_	_	1,766
Trade and other payables	4,816,049	_	_	_	4,816,049
Total	25,937,264	94,845	95,226	68,108	26,195,443

The table above excludes the amount of guarantees given to banks for mortgage facilities granted to certain purchasers of the Group's properties as the directors consider the likelihood of default in payments by the purchasers is minimal. As at 31 December 2021, the maximum exposure for these guarantees are RMB4,094,328,000 (2020: RMB3,924,027,000) (note 33). Such guarantees terminate upon the earlier of (i) issuance of the real estate ownership certificate which will generally be available within an average period of one to two years upon the completion of guarantee registration; or (ii) the full repayment of mortgaged loan by the purchasers of properties.

31 December 2021

### 3 FINANCIAL RISK MANAGEMENT (Continued)

### (b) Capital risk management

The Group regards its shareholders' equity as capital. The Group's objectives when managing capital are to safeguard the Group's ability to continue as a going concern in order to provide returns for shareholders and benefits for other stakeholders and to maintain an optimal capital structure to reduce the cost of capital.

In order to maintain or adjust the capital structure, the Group may adjust the amount of dividends paid to shareholders, return capital to shareholders, issue new shares or sell assets to reduce debt.

The Group monitors capital on the basis of the gearing ratio and short-term debt ratio. Gearing ratio is calculated as net debt divided by total equity attributable to the owners of the Company. Net debt is calculated as total borrowings (excluding loan from a non-controlling interest) less cash and bank balances (including cash and cash equivalents and restricted cash). The gearing ratios at 31 December 2021 and 2020 were as follows:

RMB'000	2021	2020
Total borrowings (excluding loans from a non-controlling interest)	19,408,408	19,668,161
Less: cash and bank balances	(598,257)	(741,526)
Net debt	18,810,151	18,926,635
Total equity attributable to the owners of the Company	290,126	5,440,158
Gearing ratio	6,483.4%	347.9%

The gearing ratio for 2021 was higher than that for 2020 as a result of the decrease in the Group's total equity attributable to the owners of the Company due to the significant loss recorded for the current year.

### (c) Fair value estimation

The table below analyses financial instruments carried at fair value by level of the inputs to valuation techniques used to measure fair value. Such inputs are categorised into three levels within a fair value hierarchy as follows:

- (i) Quoted prices (unadjusted) in active markets for identical assets or liabilities (level 1).
- (ii) Inputs other than quoted prices included within level 1 that are observable for the asset or liability, either directly (that is, as prices) or indirectly (that is, derived from prices) (level 2).
- (iii) Inputs for the asset or liability that are not based on observable market data (that is, unobservable inputs) (level 3).

The Group did not have any financial asset that was measured at fair value at 31 December 2021 and 2020. See note 7 for disclosure relating to the investment properties which are measured at fair value.

The carrying amounts of the Group's financial assets and liabilities (including cash and cash equivalents, trade and other receivables, financial asset at fair value through profit and loss, and trade and other payables) approximate their fair values due to their short maturities.

31 December 2021

### 4 CRITICAL ACCOUNTING ESTIMATES AND JUDGEMENTS

Estimates and judgements used in preparing the consolidated financial statements are evaluated and based on historical experience and other factors, including expectations of future events that are believed to be reasonable under the circumstances. The Group makes estimates and assumptions concerning the future. The resulting accounting estimates will, by definition, seldom equal the related actual results. The estimates and assumptions that may have a significant effect on the carrying amounts of assets and liabilities within the next financial year are discussed below.

### (a) Going concern consideration

In the process of applying the Group's accounting policies, apart from those involving estimations, management has prepared the consolidated financial statements on the assumption that the Group will be able to operate as a going concern in the coming year, which is a critical judgement that has the most significant effect on the amounts recognised in the financial statements. The assessment of the going concern assumption involves making a judgement by the Directors, at a particular point of time, about the future outcome of events or conditions which are inherently uncertain. The Directors consider that the Group has the capability to continue as a going concern and the major events or conditions, which may give rise to business risks, that individually or collectively may cast significant doubt upon the going concern assumption are set out in note 2(a)(i) to the consolidated financial statements.

### (b) Impairment assessment of trade receivables, other receivables and other financial assets

Generally, the Group requires full payment from customers before delivery of properties. Credit terms are only granted to customers in very rare cases upon obtaining approval from the Company's senior management after assessing the credit history of those customers. The Group has set out policies to ensure follow-up action is taken to recover overdue debts and the Group reviews regularly the recoverable amount of each individual trade receivables. For trade receivables, the Group applies the simplified approach to provide for expected credit losses as prescribed by HKFRS 9, which requires the use of the lifetime expected loss allowance for all trade receivables (excluding non-financial assets). For other receivables and other financial assets, the Group applies the general approach to provide for expected credit losses. The loss allowances for financial assets are based on assumptions about risk of default and expected loss rates. The Group uses judgement in making these assumptions and selecting the inputs to the impairment calculation, based on the Group's past history, existing market conditions as well as forward looking estimates at the end of each reporting period. Management reassesses the provision at each balance sheet date.

### (c) Provision for impairment of properties under development and completed properties held for sale

The Group assesses the carrying amounts of properties under development and completed properties held for sale according to their net realisable value based on the realisability of these properties, taking into account estimated costs to completion based on past experience (properties under development only) and estimated net sales value based on prevailing market conditions. Provision is made when events or changes in circumstances indicate that the carrying amounts may not be realised. The assessment requires the use of judgment and estimates.

As at 31 December 2021, based on management's best estimates, the balance of provision for impairment made by the Group for properties under development and completed properties held for sale was RMB8,151,713,000 (2020: RMB7,174,267,000).

31 December 2021

### 4 CRITICAL ACCOUNTING ESTIMATES AND JUDGEMENTS (Continued)

### (d) Fair value of investment properties

The fair value of investment properties is determined by using valuation technique. Details of the judgement and assumptions have been disclosed in note 7.

### (e) Land appreciation tax

The Group is subject to land appreciation tax in the PRC. However, the implementation and settlement of these taxes varies among various tax jurisdictions in cities of the PRC, and the Group has not finalised its land appreciation taxes calculation and payments with any local tax authorities in the PRC. Accordingly, significant judgement is required in determining the amount of the land appreciation and its related taxes. The Group recognised these land appreciation taxes based on management's best estimates according to the understanding of the tax rules, by using a single best estimate of the most likely outcome approach. The final tax outcome could be different from the amounts that were initially recorded, and these differences will impact the income tax expense and deferred income tax provisions in the periods in which such taxes have been finalised with local tax authorities.

### (f) Revenue recognition on properties sold

Judgement on recognition method

The Group recognises revenue from sales of properties at a point in time when the buyer obtains control of the completed property; otherwise, revenue is recognised over time only when the Group's performance do not create an asset with an alternative use to the Group and the Group has an enforceable right to payment for performance completed to date. The Group may not change or substitute the property unit or redirect the property unit for another use due to the contractual restrictions with the customer and thus the property unit does not have an alternative use to the Group. Whether there is an enforceable right to payment depends on the terms of sales contract (by written or verbal) and the interpretation of the applicable laws that apply to the contract. Such determination requires significant judgements interpretation.

### Judgement on recognition point

Management has also made judgement on when control of properties are transferred to customers. Control of properties are transferred to customer upon which the construction of relevant properties has been completed and upon which the beneficial interest in the properties has been passed to the customers.

The judgement on the right to payment associated with the property sales transaction and the transfer of control of properties would affect the Group's profit for the year and the carrying value of completed properties held for sale.

31 December 2021

### 4 CRITICAL ACCOUNTING ESTIMATES AND JUDGEMENTS (Continued)

#### (g) Income tax and deferred income tax

Significant judgement is required in determining the provision for income tax. There are many transactions and calculations for which the ultimate determination is uncertain during the ordinary course of business. The Group recognises tax liabilities for anticipated tax audit issues based on a single best estimate of the most likely outcome approach. Where the final tax outcome of these matters is different from the amounts that were initially recorded, such difference will impact the income tax and deferred tax provision in the period in which such determination is made.

Deferred income tax assets relating to certain temporary differences and tax losses are recognised when management considers to be probable that future taxable profit will be available against which the temporary differences or tax losses can be utilised. The outcome of their actual utilisation may be different.

### 5 SEGMENT INFORMATION

The Executive Directors have been identified as the chief operating decision-maker. Management determines the operating segments based on the Group's internal reports, which are submitted to the Executive Directors for performance assessment and resources allocation.

The Executive Directors consider the Group's business from a geographical perspective and assesses the performance of property development in four reportable operating segments, namely Shanghai Region, Yangtze River Delta (excluding Shanghai), Pan Bohai Rim and Northeast China. "Others" segment represents corporate support functions.

The Executive Directors assess the performance of the operating segments based on a measure of segment results. This measurement basis excludes depreciation, fair value changes of investment properties, provision for loss allowance of financial assets, write-off of deposits for land premium and construction costs, changes in provision for impairment of properties under development and completed properties held for sale, interest income and finance costs from the operating segments. Other information provided, except as noted below, to the Executive Directors is measured in a manner consistent with that in the consolidated financial statements.

Total segment assets excluded deferred income tax assets and other unallocated corporate assets. Other unallocated corporate assets represent interest expenses incurred at corporate level which have been capitalised on qualifying assets of the subsidiaries.

The revenue from external parties reported to the Executive Directors is measured in a manner consistent with that in the consolidated statement of comprehensive income.

31 December 2021

### 5 SEGMENT INFORMATION (Continued)

RMB'000	Shanghai Region	Yangtze River Delta (excluding Shanghai)	Pan Bohai Rim	Northeast China	Others	Total
Year ended 31 December 2021						
Revenue						
At a point in time	764,848	1,252,971	_	1,277,997	_	3,295,816
Over time	21,766	_	_	_	_	21,766
Inter-segment revenue	_	_	_	_	_	_
Revenue (from external customers)	786,614	1,252,971	_	1,277,997	_	3,317,582
Segment results	(847,223)	94,363	(67,004)	167,654	3,116	(649,094)
Depreciation	(13,318)	(762)	(1,469)	(100)	(60)	(15,709)
Fair value changes of investment properties	66,389	(174,713)	(548)	(104,956)	_	(213,828)
Provision for loss allowances of financial assets	(4,805)	(8,507)	(3,601)	(39,966)	_	(56,879)
Write-off of deposits for land premium and construction costs	_	(955,553)	_	_	_	(955,553)
Changes in provision for impairment of properties under development and completed properties held for sale	28,593	(246,543)	(679,927)	(79,569)	_	(977,446)
Interest income	28,837	8,024	872	425	_	38,158
Finance costs	(1,316,284)	(730,007)	(31,470)	(19,601)	(14,705)	(2,112,067)
Income tax (expenses)/credits	(76,603)	(72,772)	1,977	(74,033)	_	(221,431)

31 December 2021

### 5 **SEGMENT INFORMATION** (Continued)

RMB'000	Shanghai Region	Yangtze River Delta (excluding Shanghai)	Pan Bohai Rim	Northeast China	Others	Total
Year ended 31 December 2020						
Revenue						
At a point in time	1,294,401	483,933	31,661	880,366	_	2,690,361
Over time	117,313	_	_	_	_	117,313
Inter-segment revenue	_	_	_	_	_	_
Revenue (from external customers)	1,411,714	483,933	31,661	880,366	_	2,807,674
Segment results	785,354	(113,759)	(48,789)	86,218	89,696	798,720
Depreciation	(2,984)	(1,834)	(2,308)	(23)	(428)	(7,577)
Fair value changes of investment properties	1,846,789	227,203	(3,737)	(168,256)	_	1,901,999
Provision for loss allowances of financial assets	(203,791)	(183,531)	(597)	(64,221)	_	(452,140)
Changes in provision for impairment of properties under development and completed properties held for sale	2,218	232,796	(171,164)	(106,119)	_	(42,269)
Interest income	1,091	657	340	701	_	2,789
Finance costs	(1,078,454)	(214,167)	(151,518)	(8,907)	(128,146)	(1,581,192)
Income tax (expenses)/credits	(580,371)	(116,086)	157,430	(14,214)	_	(553,241)

31 December 2021

### 5 **SEGMENT INFORMATION** (Continued)

RMB'000	Shanghai Region	Yangtze River Delta (excluding Shanghai)	Pan Bohai Rim	Northeast China	Others	Elimination	Total
At 31 December 2021							
Total segment assets	50,748,104	21,912,670	4,712,987	4,952,198	3,400,185	(45,308,131)	40,418,013
Total segment assets include:	00// 10/10 1	21,712,070	1,7 12,707	1,702,170	0,100,100	(10,000,101,	10/110/010
Investment in an associate	6,227	_	_	_	_	_	6,227
Investment in a joint venture	772,562	_	_	_	_	_	772,562
Deferred income tax assets							279,313
Other unallocated corporate assets							9,191,830
Total assets							49,889,156
Additions to:							
Property, plant and equipment	71	436	26	409	15	_	957
Investment properties	478,715	120,524	_	164,056	_	_	763,295
At 31 December 2020							
Total segment assets	49,463,964	22,401,399	5,106,169	5,899,067	4,470,822	(44,993,032)	42,348,389
Total segment assets include:							
Investment in an associate	4,800	_	_	_	_	_	4,800
Investment in a joint venture	771,502	_	_	_	_	_	771,502
Deferred income tax assets							305,778
Other unallocated corporate assets							9,159,660
Total assets							51,813,827
Additions to:							
Property, plant and equipment	953	732	172	_	238	_	2,095
Investment properties	422,329	758,265	16,045	352,762	_	_	1,549,401

31 December 2021

### 5 **SEGMENT INFORMATION** (Continued)

RMB'000	2021	2020
Segment results	(649,094)	798,720
Depreciation	(15,709)	(7,577)
Fair value changes of investment properties	(213,828)	1,901,999
Provision for loss allowances of financial assets, net	(56,879)	(452,140)
Write-off of deposits for land premium and construction costs	(955,553)	_
Changes in provision for impairment of properties under development and completed properties held for sale	(977,446)	(42,269)
	(2,868,509)	2,198,733
Interest income	38,158	2,789
Finance costs	(2,112,067)	(1,581,192)
(Loss)/profit before taxation	(4,942,418)	620,330

### Analysis of revenue by category

RMB'000	2021	2020
Sales of properties	3,295,816	2,690,361
Interior decoration for properties sold	21,766	117,313
	3,317,582	2,807,674

The Group has a large number of customers. During each of the years ended 31 December 2021 and 2020, no single customer contributed revenue which represented more than 10% of the Group's total revenue.

31 December 2021

### 5 **SEGMENT INFORMATION** (Continued)

#### **Contract liabilities**

The Group has recognised the following revenue-related contract liabilities:

RMB'000	2021	2020
Contract liabilities		
Sales of properties (a)	12,151,831	9,469,448

### (a) Revenue recognised in relation to contract liabilities

The following table shows how much of the revenue, which was included in the contract liabilities balance at the beginning of the year, recognised during the year relates to carried-forward contract liabilities.

RMB'000	2021	2020
Sales of properties	2,163,008	1,469,842

31 December 2021

### **6** PROPERTY, PLANT AND EQUIPMENT/RIGHT-OF-USE ASSETS

### (a) Property, plant and equipment

RMB'000	Building	Computer and office equipment	Motor vehicles	Furniture, fitting and equipment	Leasehold improvements	Plant and machinery	Total
At 1 January 2020							
Cost	49,377	26,273	70,387	7,957	557	19	154,570
Accumulated depreciation	(20,986)	(24,527)	(65,412)	(6,566)	(557)	_	(118,048)
Net book amount	28,391	1,746	4,975	1,391	_	19	36,522
Year ended 31 December 2020							
Opening net book amount	28,391	1,746	4,975	1,391	_	19	36,522
Additions	612	748	443	292	_	_	2,095
Disposals	_	_	(14)	_	_	_	(14)
Depreciation	(2,465)	(595)	(465)	(283)	_	_	(3,808)
Closing net book amount	26,538	1,899	4,939	1,400	_	19	34,795
At 31 December 2020							
Cost	49,989	27,021	66,903	8,249	557	19	152,738
Accumulated depreciation	(23,451)	(25,122)	(61,964)	(6,849)	(557)	_	(117,943)
Net book amount	26,538	1,899	4,939	1,400	_	19	34,795
Year ended 31 December 2021							
Opening net book amount	26,538	1,899	4,939	1,400	_	19	34,795
Additions	_	396	416	145	_	_	957
Disposals	_	(9)	(21)	(2)	_	_	(32)
Depreciation	(4,584)	(431)	(524)	(521)	_	_	(6,060)
Transfer from investment properties (note 7)	71,400	_	_	_	_	_	71,400
Closing net book amount	93,354	1,855	4,810	1,022	_	19	101,060
At 31 December 2021							
Cost	121,389	26,977	64,524	8,392	557	19	221,858
Accumulated depreciation	(28,035)	(25,122)	(59,714)	(7,370)	(557)	_	(120,798)
Net book amount	93,354	1,855	4,810	1,022	_	19	101,060

31 December 2021

### 6 PROPERTY, PLANT AND EQUIPMENT/RIGHT-OF-USE ASSETS (Continued)

#### (a) Property, plant and equipment (Continued)

Depreciation charge was capitalised or expensed in the following categories in the consolidated balance sheet and the consolidated statement of comprehensive income:

RMB'000	2021	2020
Properties under development	154	132
Selling and marketing expenses	355	398
Administrative expenses	5,551	3,278
	6,060	3,808

As at 31 December 2021, property, plant and equipment with carrying value of RMB69,281,000 (2020: Nil) was pledged as collateral for the Group's borrowing (note 18).

### (b) Right-of-use assets/Lease liabilities

#### (i) Amounts recognised in the consolidated balance sheet

The consolidated balance sheet shows the following amounts relating to leases:

RMB'000	2021	2020
Leasehold land	272,100	_
Properties	394	1,876
Right-of-use assets	272,494	1,876
Lease liabilities		
Current portion	436	1,331
Non-current portion	_	435
	436	1,766

During the year ended 31 December 2021, certain investment properties with fair values of approximately RMB280,421,000 (2020: Nil) were reclassified as right-of-use assets upon the change in use of the investment properties followed by the start of occupancy by the Group as headquarter office.

Additions to right-of-use assets during the year ended 31 December 2020 were RMB1,690,000.

As at 31 December 2021, right-of use assets with carrying value of RMB272,100,000 (2020: Nil) was pledged as collateral for the Group's borrowing (note 18).

31 December 2021

### 6 PROPERTY, PLANT AND EQUIPMENT/RIGHT-OF-USE ASSETS (Continued)

#### **(b)** Right-of-use assets/Lease liabilities (Continued)

### (ii) Amounts recognised in the consolidated statement of comprehensive income

The consolidated statement of comprehensive income shows the following amounts relating to leases:

RMB'000	2021	2020
Depreciation charge of right-of-use assets		
Leasehold land	8,321	_
Properties	1,482	3,901
	9,803	3,901
Finance costs (included in finance cost)	115	479
Expenses relating to short-term leases (included in selling and marketing expenses and administrative expenses)	11,595	11,879

The total cash outflow for leases during the year ended 31 December 2021 was RMB13,041,000 (2020: RMB16,394,000).

#### (iii) The Group's leasing activities and how these are accounted for

Rental contracts for properties are typically made for a fixed period of three to six years. Lease term is negotiated on an individual basis and contains a wide range of different terms and conditions. The lease agreement does not impose any covenants other than the security interest in the leased asset that are held by the lessor.

31 December 2021

### 7 INVESTMENT PROPERTIES

RMB'000	2021	2020
At beginning of the year	24,659,760	21,133,946
Additions	763,295	1,549,401
Transfer from completed properties held for sale (note 13)	_	138,748
Transfer to property, plant and equipment (note 6(a))	(71,400)	_
Transfer to right-of-use assets (note 6(b)(i))	(280,421)	_
Disposals	(547,996)	(64,334)
Fair value changes (included in "Other (loss)/gains, net") (note 23)	(213,828)	1,901,999
At end of the year	24,309,410	24,659,760

The following amounts have been recognised in the consolidated statement of comprehensive income:

RMB'000	2021	2020
Rental income	30,533	31,770
Direct operating expenses attributable to investment properties that generate rental income	(1,162)	(2,126)
Net rental income (note 22)	29,371	29,644

As at 31 December 2021 and 2020, the Group had no unprovided contractual obligations for future repairs and maintenance in respect of its investment properties.

31 December 2021

### 7 INVESTMENT PROPERTIES (Continued)

Independent valuations of the Group's investment properties were performed by the valuer, Asia-Pacific Consulting Appraisal Limited, to determine the fair value of the investment properties as at 31 December 2021 and 2020. The changes in the fair value are included in "Other (loss)/gains, net" in the consolidated statement of comprehensive income (note 23). The following table analyses the investment properties carried at fair value, by valuation method.

#### Fair value hierarchy

	Fair value measurements at 31 December 2021			
RMB'000	Quoted prices in active markets for identical assets (Level 1)	Significant other observable inputs (Level 2)	Significant unobservable inputs (Level 3)	
Investment properties:				
Shops/shopping malls	_	_	6,733,590	
Car parks	_	_	171,000	
Complexes, including shops, car parks, offices and hotels	_	_	17,404,820	

	Fair value measurements at 31 December 2020			
RMB'000	Quoted prices in active markets for identical assets (Level 1)	Significant other observable inputs (Level 2)	Significant unobservable inputs (Level 3)	
Investment properties:				
Shops/shopping malls	_	_	6,695,390	
Car parks	_	_	894,000	
Complexes, including shops, car parks, offices and hotels	_	_	17,070,370	

The Group's policy is to recognise transfers into and transfers out of fair value hierarchy levels as of the date of the event or change in circumstances that caused the transfer. There were no transfers between Levels 1, 2 and 3 during the year.

31 December 2021

#### 7 INVESTMENT PROPERTIES (Continued)

#### Fair value measurements using significant unobservable inputs (Level 3)

RMB'000	Shops/ shopping malls	Car parks	Complexes, including shops, car parks, offices and hotels	Total
At 1 January 2021	6,695,390	894,000	17,070,370	24,659,760
Additions	187,148	649	575,498	763,295
Transfer to property, plant and equipment (a)	_	_	(71,400)	(71,400)
Transfer to right-of-use assets (a)	_	_	(280,421)	(280,421)
Disposals	(70,383)	(477,613)	_	(547,996)
Fair value changes	(78,565)	(246,036)	110,773	(213,828)
At 31 December 2021	6,733,590	171,000	17,404,820	24,309,410

RMB'000	Shops/ shopping malls	Car parks	Complexes, including shops, car parks, offices and hotels	Total
At 1 January 2020	5,629,000	767,000	14,737,946	21,133,946
Additions	388,719	848	1,159,834	1,549,401
Transfer from completed properties held for sale (b)	125,359	_	13,389	138,748
Disposals	(57,320)	(7,014)	_	(64,334)
Fair value changes				
<ul> <li>Gain on revaluation of properties transferred from completed properties held for sale (b)</li> </ul>	124,641	_	131,331	255,972
Net fair value changes of other investment properties	484,991	133,166	1,027,870	1,646,027
At 31 December 2020	6,695,390	894,000	17,070,370	24,659,760

- (a) During the year ended 31 December 2021, certain investment properties with fair values of approximately RMB71,400,000 (2020: Nil) and RMB280,421,000 (2020: Nil) were reclassified as property, plant and equipment and right-of-use assets respectively upon the change in use of the investment properties followed by the start of occupancy by the Group as headquarter office.
- (b) During the year ended 31 December 2020, certain completed properties held for sale with carrying amount of RMB138,748,000 were transferred to investment properties upon the change in use of the properties evidenced by inception of leasing agreement for the properties to generate rental income. At the date of transfer, the gain on revaluation of properties transferred from completed properties held for sale to investment properties amounting to RMB255,972,000 was recognised in profit or loss.

31 December 2021

#### 7 INVESTMENT PROPERTIES (Continued)

#### Valuation processes of the Group

The Group's investment properties were valued at 31 December 2021 by independent professionally qualified valuers who hold a recognised relevant professional qualification and have recent experience in the locations and segments of the investment properties valued. For all investment properties, their current use equates the highest and best use.

The Group's finance department reviews the valuations performed by the independent valuers for financial reporting purposes. As at 31 December 2020 and 2021, the fair values of the properties were determined by Asia-Pacific Consulting and Appraisal Limited.

At each financial year end the finance department:

- Verifies all major inputs to the independent valuation report;
- Assesses property valuations movements when compared to the prior year valuation report;
- Holds discussions with the independent valuer.

#### Valuation techniques

Fair values of completed shops/shopping malls, newly completed offices, car parks and shops/shopping malls are derived using either comparison approach or the income capitalisation method. Fair values of investment properties under development are derived using either comparison approach or residual approach.

#### Income capitalisation method

This valuation method is based on the capitalisation of the net income and reversionary income potential by adopting appropriate capitalisation rates, which are derived from analysis of sales transactions and valuers' interpretation of prevailing investor requirements or expectations. The prevailing market rents adopted in the valuation have reference to recent lettings, within the subject properties and other comparable properties.

#### Comparison approach

The fair values are generally derived using the comparison approach and assuming sale of the property interests in their existing states with the benefit of immediate vacant possession and by making reference to comparable sales transactions as available in the market, with adjustments to valuer's interpretation.

#### Residual approach

Fair values of investment properties under development are generally derived using residual approach that uses the combination of direct comparison method by making reference to the comparable market transactions as available in the market and the income capitalisation method by capitalising market rent derived from the properties. This valuation method is essentially a means of valuing the land and properties under development by reference to its development potential by deducting development costs together with developer's profit and risk from the estimated capital value of the proposed development assuming completed as at the date of valuation.

There were no changes to the valuation techniques during the year.

31 December 2021

### 7 INVESTMENT PROPERTIES (Continued)

### Information about fair value measurements using significant unobservable inputs (Level 3)

As at 31 December 2021, the key assumptions adopted in the valuation in determining fair value were in the following ranges for the Group's portfolio of investment properties:

Description	Fair value at 31 Dec 2021 (RMB'000)	Valuation technique	Unobservable inputs	Range of unobservable inputs	Relationship of unobservable inputs to fair value
Shops/shopping malls	6,733,590	Comparison approach	Comparable's unit selling price	RMB2,700 – RMB11,100 per square meter	The higher the unit selling price, the higher the fair value
		Income approach (term and	Vacancy rate	0% – 10%	The higher the vacancy rate, the lower the fair value
		reversionary method)	Term yield and revisionary yield	4% – 6%	The higher the yields, the lower the fair value
			Rental value	RMB1 – RMB18 per day per square meter	The higher the rental value, the higher the fair value
		Residual approach	Rental value	RMB1 – RMB3 per day per square meter	The higher the rental value, the higher the fair value
			Term yield and revisionary yield	3% – 6%	The higher the yields, the lower the fair value
			Vacancy rate	5% – 20%	The higher the vacancy rate, the lower the fair value
			Estimated costs to completion	RMB5,500 per square meter	The higher the estimated costs, the lower the fair value
			Estimated profit margin required to hold and develop property to completion	10%	The higher the profit margin required, the lower the fair value
Car parks	171,000	Comparison approach	Comparable's unit selling price	Average of RMB900,000 per lot	The higher the unit selling price, the higher the fair value

31 December 2021

### 7 INVESTMENT PROPERTIES (Continued)

 $Information\ about\ fair\ value\ measurements\ using\ significant\ unobservable\ inputs\ (Level\ 3)$  (Continued)

Description	Fair value at 31 Dec 2021 (RMB'000)	Valuation technique	Unobservable inputs	Range of unobservable inputs	Relationship of unobservable inputs to fair value
Complexes, including shops, car parks, offices and hotels	17,404,820	Residual approach	Rental value	RMB8 – RMB19 per day per square meter	The higher the rental value, the higher the fair value
			Term yield and revisionary yield	5% – 6%	The higher the yields, the lower the fair value
			Estimated costs to completion	RMB20,100 – RMB25,900 per square meter	The higher the estimated costs, the lower the fair value
			Estimated profit margin required to hold and develop property to completion	12% – 14% of property value	The higher the profit margin required, the lower the fair value
			Vacancy rate	9%	The higher the vacancy rate, the lower the fair value
			Comparable's unit selling price	Shops: RMB50,900 – RMB63,000 per square meter	The higher the unit selling price, the higher the fair value
				Car parks: RMB290,000 – RMB900,000 per lot	The higher the unit selling price, the higher the fair value
				Office: RMB45,300 – RMB48,900 per square meter	The higher the unit selling price, the higher the fair value
				Hotel: RMB56,000 per square meter	The higher the unit selling price, the higher the fair value
		Income approach (term and	Vacancy rate	3% – 14%	The higher the vacancy rate, the lower the fair value
		reversionary method)	Term yield and revisionary yield	4% – 5%	The higher the yields, the lower the fair value
			Rental value	RMB2 – RMB19 per day per square meter	The higher the rental value, the higher the fair value
		Comparison approach	Comparable's unit selling price	Car parks: RMB60,000 – RMB900,000 per lot	The higher the unit selling price, the higher the fair value
			Comparable's unit selling price	Office: RMB12,000 – RMB18,000 per square meter	The higher the unit selling price, the higher the fair value

31 December 2021

### 7 INVESTMENT PROPERTIES (Continued)

## Information about fair value measurements using significant unobservable inputs (Level 3) (Continued)

As at 31 December 2020, the key assumptions adopted in the valuation in determining fair value were in the following ranges for the Group's portfolio of investment properties:

Description	Fair value at 31 Dec 2020 (RMB'000)	Valuation technique	Unobservable inputs	Range of unobservable inputs	Relationship of unobservable inputs to fair value
Shops/shopping malls	6,695,390	Comparison approach	Comparable's unit selling price	RMB2,700 – RMB11,000 per square meter	The higher the unit selling price, the higher the fair value
		Income approach (term and reversionary method)	Vacancy rate	0% – 11%	The higher the vacancy rate, the lower the fair value
			Term yield and revisionary yield	4% – 6%	The higher the yields, the lower the fair value
			Rental value	RMB1 – RMB18 per day per square meter	The higher the rental value, the higher the fair value
		Residual approach	Rental value	RMB2 – RMB3 per day per square meter	The higher the rental value, the higher the fair value
			Term yield and revisionary yield	3% – 6%	The higher the yields, the lower the fair value
			Vacancy rate	5% – 20%	The higher the vacancy rate, the lower the fair value
			Estimated costs to completion	RMB4,000 per square meter	The higher the estimated costs, the lower the fair value
			Estimated profit margin required to hold and develop property to completion	10% – 15%	The higher the profit margin required, the lower the fair value

31 December 2021

### 7 INVESTMENT PROPERTIES (Continued)

 $Information\ about\ fair\ value\ measurements\ using\ significant\ unobservable\ inputs\ (Level\ 3)$  (Continued)

Description	Fair value at 31 Dec 2020 (RMB'000)	Valuation technique	Unobservable inputs	Range of unobservable inputs	Relationship of unobservable inputs to fair value
Car parks	894,000	Comparison approach	Comparable's unit selling price	Average of RMB1,180,000 per lot	The higher the unit selling price, the higher the fair value
Complexes, including shops, car parks, offices and hotels	17,070,370	Residual approach	Rental value	RMB8 – RMB19 per day per square meter	The higher the rental value, the higher the fair value
			Term yield and revisionary yield	4% – 6%	The higher the yields, the lower the fair value
			Estimated costs to completion	RMB18,000 – RMB26,000 per square meter	The higher the estimated costs, the lower the fair value
			Estimated profit margin required to hold and develop property to completion	14% of property value	The higher the profit margin required, the lower the fair value
			Vacancy rate	10%	The higher the vacancy rate, the lower the fair value
			Comparable's unit selling price	Shops: RMB50,200 – RMB63,800 per square meter	The higher the unit selling price, the higher the fair value
				Car parks: RMB300,000 – RMB850,000 per lot	The higher the unit selling price, the higher the fair value
				Office: RMB49,200 – RMB52,900 per square meter	The higher the unit selling price, the higher the fair value
				Hotel: RMB57,000 per square meter	The higher the unit selling price, the higher the fair value

31 December 2021

#### 7 INVESTMENT PROPERTIES (Continued)

Information about fair value measurements using significant unobservable inputs (Level 3) (Continued)

Description	Fair value at 31 Dec 2020 (RMB'000)	Valuation technique	Unobservable inputs	Range of unobservable inputs	Relationship of unobservable inputs to fair value
		Income approach (term and reversionary method)	Vacancy rate	3% – 10%	The higher the vacancy rate, the lower the fair value
			Term yield and revisionary yield	4% – 5%	The higher the yields, the lower the fair value
			Rental value	RMB2 – RMB18 per day per square meter	The higher the rental value, the higher the fair value
		Comparison approach	Comparable's unit selling price	Car parks: RMB60,000 – 850,000 per lot	The higher the unit selling price, the higher the fair value
			Comparable's unit selling price	Office: RMB12,700 – RMB18,400 per square meter	The higher the unit selling price, the higher the fair value

There are inter-relationships between unobservable inputs. Expected vacancy rates may impact the yield with higher vacancy rates resulting in higher yields. For investment property under construction, increases in construction costs that enhance the property's features may result in an increase of future rental values. An increase in future rental income may be linked with higher costs. If the remaining lease term increases, the yield may decrease.

The Group's interests in investment properties at their carrying amounts are analysed as follows:

RMB'000	2021	2020
In the PRC, held on:		
Leases of 10-50 years	17,196,610	17,003,360
Leases of over 50 years	7,112,800	7,656,400
	24,309,410	24,659,760

As at 31 December 2021, investment properties with carrying value of RMB20,093,663,000 (2020: RMB17,625,317,000) were pledged as collateral for the Group's borrowings (note 18).

31 December 2021

#### 8 INTANGIBLE ASSETS

RMB'000	2021	2020
At beginning of the year	1,800	1,800
Amortisation charge	_	_
At end of the year	1,800	1,800
At end of the year		
Cost	4,300	4,300
Accumulated amortisation	(2,500)	(2,500)
Net book amount	1,800	1,800

There was no amortisation or impairment of the Group's intangible assets during the year ended 31 December 2021 and 2020.

### 9 INVESTMENT IN AN ASSOCIATE

RMB'000	2021	2020
Investment in an associate	6,227	4,800

The Group's investment in an associate represents the 48% (2020: 45%) equity interest in Shanghai Chuangmeng International Architectural Design Co., Ltd. (上海創盟國際建築設計有限公司) ("Shanghai Chuangmeng"). Shanghai Chuangmeng is an entity established in the PRC. During the year ended 31 December 2021, the Group acquired 3% equity interest in Shanghai Chuangmeng from a third party at a consideration of RMB300,000. As a result, the equity interest in Shanghai Chuangmeng increased from 45% to 48%.

31 December 2021

### 10 INTEREST IN A JOINT VENTURE/AMOUNT DUE TO A JOINT VENTURE

RMB'000	2021	2020
Interest in a joint venture		
Share of net assets in a joint venture	772,562	771,502
Loan to a joint venture (a)	758,250	893,728
Unrealised interest income on loan to a joint venture	(654,315)	(658,417)
	876,497	1,006,813
Amount due to a joint venture (b)	(353,029)	(353,029)

Interest in a joint venture represents the 60% equity interest in Glorious Jiangxu (Nanjing) Property Development Co., Ltd. (恒盛江旭(南京)房地產開發有限公司) ("Nanjing Jiangxu") held by a wholly-own subsidiary of the Group namely Shanghai Xintai Property Development Co., Ltd. ("Shanghai Xintai") and the loan to Nanjing Jiangxu. Nanjing Jiangxu is an entity established in the PRC.

RMB'000	2021	2020
Share of profit/(loss) of a joint venture		
— share of results of the year	1,060	(10,069)
<ul> <li>realisation of interest income on loan to a joint venture upon sale of properties by the joint venture</li> </ul>	4,102	8,034
Value-added tax and others on realisation of interest income on loan to a joint venture upon sale of properties by the joint venture	(219)	(430)
	4,943	(2,465)

31 December 2021

### 10 INTEREST IN A JOINT VENTURE/AMOUNT DUE TO A JOINT VENTURE

(Continued)

Set out below is the summarised financial information for Nanjing Jiangxu which is accounted for using the equity method:

#### Summarised balance sheet

RMB'000	2021	2020
Current		
Cash and cash equivalents	158,184	53,178
Other current assets (excluding cash)	3,599,395	3,521,568
Total current assets	3,757,579	3,574,746
Financial liabilities (excluding trade payables)	(149,518)	(188,518)
Other current liabilities (including trade payables)	(2,054,412)	(1,695,707)
Total current liabilities	(2,203,930)	(1,884,225)
Non-current		
Assets	402	373
Financial liabilities	(266,448)	(405,057)
Net assets	1,287,603	1,285,837

### $Summarised\ statement\ of\ comprehensive\ income$

RMB'000	2021	2020
Revenue	52,457	60,692
Cost of sales	(81,488)	(104,925)
Depreciation	(23)	(30)
Interest income	645	795
Other selling and administrative expenses	(12,337)	(15,876)
Income tax credit	42,512	42,563
Profit/(loss) for the year	1,766	(16,781)

31 December 2021

### 10 INTEREST IN A JOINT VENTURE/AMOUNT DUE TO A JOINT VENTURE

(Continued)

#### Reconciliation of summarised financial information

Set out below is a reconciliation of the summarised financial information to the carrying amount of the Group's interest in a joint venture:

RMB'000	2021	2020
Net assets at 1 January	1,285,837	1,302,618
Profit/(loss) for the year	1,766	(16,781)
Net assets at 31 December	1,287,603	1,285,837
Interest in a joint venture (60%)	772,562	771,502
Carrying value at 31 December	772,562	771,502

- (a) The loan to a joint venture is unsecured, has no fixed terms of repayment and bears interest that is agreed with Nanjing Jiangxu and its joint venture partner by making reference to the latest benchmark lending rate published by the People's Bank of China. The carrying value of the loan to a joint venture approximates its fair value. It is determined based on discounted cash flows using the lending rate and is within level 2 of the fair value hierarchy. The loan to a joint venture is capital in nature.
- (b) The amount due to a joint venture is unsecured, interest-free and repayable on demand.

31 December 2021

### 11 SUBSIDIARIES

Particulars of the principal subsidiaries of the Company as at 31 December 2021 are set out below:

Name	Date of incorporation/ establishment	Type of legal entity	Issued/ paid-in/ registered capital	attrib	tage of utable nterest 2020	Principal activities
Directly held:						
Incorporated in the British Virgin Islands (the "BVI") and with principal operations in Hong Kong:						
Bright New Investments Limited (明新投資有限公司)	2 May 2007	Limited company	US\$50,000	100%	100%	Investment holding
Indirectly held:						
Incorporated in the BVI and with principal operations in Hong Kong:						
Achieve Triumph Limited (達凱有限公司)	6 April 2011	Limited company	US\$1	100%	100%	Investment holding
Allied Honest Holdings Limited	30 March 2006	Limited company	US\$1,000	100%	100%	Investment holding
Better Score Limited	25 February 2009	Limited company	US\$1	100%	100%	Investment holding
East Harbour Development Limited	9 March 2006	Limited company	US\$1,000	100%	100%	Investment holding
East Plus Enterprises Limited (東和企業有限公司)	25 November 2010	Limited company	US\$1	100%	100%	Investment holding
Grand Target Group Limited (君達集團有限公司)	23 January 2006	Limited company	US\$1,000	100%	100%	Investment holding
Highest Reach Limited	9 March 2007	Limited company	US\$50,000	100%	100%	Investment holding
Jolly Rich Limited (怡富有限公司)	25 March 2011	Limited company	US\$1	100%	100%	Investment holding
May Gain Limited (美盈有限公司)	6 April 2011	Limited company	US\$1	100%	100%	Investment holding
Regal World Development Limited	21 February 2006	Limited company	US\$1,000	100%	100%	Investment holding
Vieward Group Limited (景向集團有限公司)	15 February 2006	Limited company	US\$1,000	100%	100%	Investment holding

31 December 2021

Name	Date of incorporation/ establishment	Type of legal entity	Issued/ paid-in/ registered capital	Percen attrib equity i	_	Principal activities
Incorporated in Hong Kong and with principal operations in Hong Kong:						
Cheston Holdings Limited (卓怡集團有限公司)	14 June 2006	Limited company	HK\$1	100%	100%	Investment holding
Extreme (Asia) Limited (永和(亞洲)有限公司)	15 May 2006	Limited company	HK\$1	100%	100%	Investment holding
Fast Right Limited	15 December 2006	Limited company	HK\$10,000	100%	100%	Investment holding
Glorious Corporate Services Limited	12 July 2010	Limited company	HK\$1	100%	100%	Provision of corporate services
Gold Radiant Investments Limited (富谷投資有限公司)	11 April 2011	Limited company	HK\$1	100%	100%	Investment holding
Greater Base Limited (基鉅有限公司)	3 March 2009	Limited company	HK\$1	100%	100%	Investment holding
Rich Tech International Enterprise Limited (富達國際企業有限公司)	2 June 2006	Limited company	HK\$1	100%	100%	Investment holding
Triumph One Investments Limited (美堡投資有限公司)	11 April 2011	Limited company	HK\$1	100%	100%	Investment holding
Venture Hong Kong Group Limited (富昇香港集團有限公司)	26 June 2006	Limited company	HK\$1	100%	100%	Investment holding
Worldex Investment Development Limited (恒匯投資發展有限公司)	14 June 2006	Limited company	HK\$1	100%	100%	Investment holding
Incorporated in Singapore and with principal operations in Singapore:						
Wachovian II Co Pte. Ltd.	14 August 2007	Limited company	SGD10	100%	100%	Investment holding

31 December 2021

Name	Date of incorporation/ establishment	Type of legal entity	Issued/ paid-in/ registered capital	attrib	tage of utable interest 2020	Principal activities
Incorporated in the PRC and with principal operations in the PRC:						
Fuda Real Estate Development (Nantong) Co., Ltd. (富達房地產開發(南通)有限公司)	1 August 2006	Limited company	US\$19,940,000	100%	100%	Property development and investment holding
Fusheng Real Estate Development (Nantong) Co., Ltd. (富昇房地產開發(南通)有限公司)	27 June 2005	Limited company	US\$17,980,000	100%	100%	Property development and investment holding
Henghui Real Estate Development (Nantong) Co., Ltd. (恒匯房地產開發(南通)有限公司)	22 July 2005	Limited company	US\$18,490,000	100%	100%	Property development and investment holding
Nantong Huangshi Hui Real Estate Development Co., Ltd. (南通皇室會房地產開發有限公司)	25 July 2005	Limited company	US\$18,490,000	100%	100%	Property development and investment holding
Nantong Jiangle Real Estate Development Co., Ltd. (南通江樂房地產開發有限公司)	27 June 2006	Limited company	US\$17,900,000	100%	100%	Property development and investment holding
Nantong Jigui Real Estate Development Co., Ltd. (南通杰匯置業發展有限公司)	14 April 2006	Limited company	US\$17,990,000	100%	100%	Property development and investment holding
Nantong Jiju Foundation Facilities Construction Co., Ltd. (南通基鉅基礎設施建設有限公司)	27 April 2009	Limited company	US\$3,000,000	100%	100%	Investment holding
Nantong Lehua Real Estate Development Co., Ltd. (南通樂華房地產開發有限公司)	29 June 2006	Limited company	US\$17,400,000	100%	100%	Property development and investment holding
Yonghe Real Estate Development (Nantong) Co., Ltd. (永和房地產開發(南通)有限公司)	10 April 2006	Limited company	US\$21,370,000	100%	100%	Property development and investment holding
Zhuo Yi Real Estate Development (Nantong) Co., Ltd. (卓怡房地產開發(南通)有限公司)	2 August 2006	Limited company	US\$17,900,000	100%	100%	Property development and investment holding
Dalian Runjing Property Development Co., Ltd. (大連潤景房地產開發有限公司)	19 January 2010	Limited company	RMB100,000,000	100%	100%	Property development

31 December 2021

Name	Date of incorporation/ establishment	Type of legal entity	Issued/ paid-in/ registered capital	attrib	tage of utable interest 2020	Principal activities
Incorporated in the PRC and with principal operations in the PRC (continued):						
Glorious Baofeng (Nantong) Property Development Co., Ltd. (恒盛寶豐(南通)置業發展有限公司)	12 January 2010	Limited company	RMB802,000,000	100%	100%	Property development
Glorious Equity Investment and Fund Management (Shanghai) Co., Ltd. (恒盛股權投資基金管理(上海)有限公司)	14 July 2015	Limited company	RMB100,000,000	100%	100%	Investment holding
Glorious Fuhai (Harbin) Property Development Co., Ltd. (恒盛福海(哈爾濱)置業有限公司)	5 November 2010	Limited company	RMB100,000,000	100%	100%	Property development
Glorious Fusheng Property Investment (Beijing) Co., Ltd. (恒盛富升地產投資(北京)有限公司)	23 July 2010	Limited company	RMB100,000,000	100%	100%	Investment holding
Glorious Hengmao (Hefei) Property Development Co., Ltd. (恒盛恒茂(合肥)房地產開發有限公司)	24 October 2007	Limited company	RMB509,830,227	100%	100%	Property development
Glorious Hetian Hexin (Beijing) Property Development Co., Ltd. (恒盛合天和信(北京)房地產開發 有限公司)	25 December 2001	Limited company	RMB130,000,000	100%	100%	Property development
Glorious Hongsheng (Suzhou) Property Development Co., Ltd. (恒盛弘晟(蘇州)置業有限公司)	17 March 2005	Limited company	RMB170,000,000	100%	100%	Property development
Glorious Huixin (Changchun) Property Development Co., Ltd. (恒盛匯鑫(長春)置業有限公司)	7 May 2010	Limited company	RMB510,204,082 (2020: RMB250,000,000)	100%	100%	Property development
Glorious Plaza (Nantong) Property Development Co., Ltd. (恒盛廣場(南通)房地產開發有限公司)	12 December 2007	Limited company	RMB657,142,857	70%	70%	Property development
Glorious Property Development (Nantong) Co., Ltd. (formerly known as "Glorious Property Investment (Nantong) Co., Ltd.") (恒盛地產發展(南通)有限公司 (前稱「恒盛地產投資(南通)有限公司」))	28 May 2010	Limited company	RMB420,000,000	100%	100%	Investment holding

31 December 2021

Name	Date of incorporation/ establishment	Type of legal entity	Issued/ paid-in/ registered capital	attrib	tage of utable interest 2020	Principal activities
Incorporated in the PRC and with principal operations in the PRC (continued):						
Glorious Property Investment (Changchun) Co., Ltd. (恒盛地產投資(長春)有限公司)	25 August 2011	Limited company	RMB50,000,000	100%	100%	Investment holding
Glorious Property Investment (Harbin) Co., Ltd. (恒盛地產投資(哈爾濱)有限公司)	3 August 2010	Limited company	RMB100,000,000	100%	100%	Investment holding
Glorious Property Investment (Hefei) Co., Ltd. (恒盛地產投資(合肥)有限公司)	23 July 2010	Limited company	RMB250,000,000	100%	100%	Investment holding
Glorious Property Investment (Nanjing) Co., Ltd. (恒盛地產投資(南京)有限責任公司)	21 May 2013	Limited company	RMB30,000,000	100%	100%	Investment holding
Glorious Property Investment (Shanghai) Co., Ltd. (恒盛地產投資(上海)有限公司)	21 June 2010	Limited company	RMB100,000,000	100%	100%	Investment holding
Glorious Qiwei (Shanghai) Industry Co., Ltd. (恒盛祺偉(上海)實業有限公司)	24 September 2008	Limited company	RMB100,000,000	100%	100%	Wholesale of construction materials
Glorious (Shanghai) Commercial Operation and Management Co., Ltd. (恒盛(上海)商業經營管理有限公司)	25 May 2011	Limited company	RMB10,000,000	100%	100%	Culture, advertising planning, investment holding and advisory
Glorious Tianxingjian (Tianjin) Real Estate Investment Co., Ltd. (恒盛天行建(天津)房地產投資有限公司)	20 March 2006	Limited company	RMB53,480,000	100%	100%	Property development
Glorious Weida (Nantong) Property Development Co., Ltd. (恒盛煒達(南通)房地產開發有限公司) (a)	12 January 2010	Limited company	RMB3,380,000,000 (2020: RMB3,370,000,000)	100%	100%	Property development
Glorious Wangjiarui (Wuxi) Co., Ltd. (恒盛旺佳瑞(無錫)有限公司)	7 September 2004	Limited company	RMB1,197,911,767	100%	100%	Property development and investment holding
Glorious Yangguang Binhai (Harbin) Property Co., Ltd. (恒盛陽光濱海(哈爾濱)置業有限公司)	19 December 2007	Limited company	RMB660,000,000	100%	100%	Property development

31 December 2021

Name	Date of incorporation/ establishment	Type of legal entity	Issued/ paid-in/ registered capital	attrib	tage of utable interest 2020	Principal activities
Incorporated in the PRC and with principal operations in the PRC (continued):						
Glorious Yangguang Xindi (Beijing) Property Co., Ltd. (恒盛陽光鑫地(北京)置業有限公司)	25 February 2003	Limited company	RMB129,000,000	100%	100%	Property development
Glorious Yangguang Xindi (Liaoning) Property Co., Ltd. (恒盛陽光鑫地(遼寧)置業有限公司)	6 June 2005	Limited company	RMB1,333,502,300	100%	100%	Property development and investment holding
Glorious Yangguang Xindi Property Development (Tianjin) Co., Ltd. (formerly known as "Glorious Yangguang Xindi (Tianjin) Investment Co., Ltd.") (恒盛陽光鑫地房地產發展開發(天津)有限公司 (前稱「恒盛陽光鑫地(天津)投資有限公司」))	19 May 2003	Limited company	RMB806,039,565	100%	100%	Property development and investment holding
Glorious Yifeng (Hefei) Property Development Co., Ltd. (恒盛頤豐(合肥)房地產開發有限公司)	14 October 2010	Limited company	RMB250,000,000	100%	100%	Property development
Glorious Zhuoda (Nantong) Property Development Co., Ltd. (恒盛焯達(南通)房地產開發有限公司)	21 June 2011	Limited company	RMB183,000,000	100%	100%	Property development
Glorious Zhuoyi Property Investment (Dalian) Co., Ltd. (恒盛卓恰地產投資(大連)有限公司)	3 December 2010	Limited company	RMB100,000,000	100%	100%	Investment holding
Hefei Zhanru Business Operation Management Co., Ltd. (合肥展如商業運營管理有限公司)	11 July 2019	Limited company	RMB10,000,000	100%	100%	Business operation management
Jiangsu Arts and Cultural Property Holdings Ltd. (江蘇演藝文化產業股份有限公司)	8 May 2004	Limited company	RMB50,000,000	54%	54%	Cultural and property development
Jiangsu Chuangyi Cultural Property Foundation Investment and Construction Co., Ltd. (江蘇創意文化產業基地投資建設 有限公司)	16 January 2007	Limited company	RMB88,670,000	100%	100%	Investment holding
Nantong Zhanru Business Management Co., Ltd. (南通展如商業管理有限公司)	26 June 2019	Limited company	RMB10,000,000	100%	100%	Business operation management

31 December 2021

Name	Date of incorporation/ establishment	Type of legal entity	Issued/ paid-in/ registered capital	attrib	tage of utable interest 2020	Principal activities
Incorporated in the PRC and with principal operations in the PRC (continued):						
Nantong Zhuowei Trade Development Co., Ltd. (南通焯煒貿易發展有限公司)	5 June 2003	Limited company	RMB155,000,000	100%	100%	Wholesale of mechanical equipments and building materials
Shanghai Anshun Property Development Co., Ltd. (上海安順房地產發展有限公司)	18 January 1996	Limited company	RMB30,000,000	100%	100%	Property development
Shanghai Haosen Property Co., Ltd. (上海豪森房地產有限公司)	6 October 1998	Limited company	RMB80,000,000	100%	100%	Property development
Shanghai Hengran Property Development Co., Ltd. (上海恒冉房地產開發有限公司)	21 January 2014	Limited company	RMB51,000,000	100%	100%	Property development
Shanghai Hongye Property Development Co., Ltd. (上海弘曄房地產發展有限公司)	7 April 2008	Limited company	RMB900,000,000	100%	100%	Property development
Shanghai Jinhao Property Development Co., Ltd. (上海錦豪房地產開發有限公司)	25 December 2009	Limited company	RMB10,000,000	100%	100%	Property development
Shanghai Junjie Business Consulting Co., Ltd. (上海隽捷商務諮詢有限公司)	28 December 2010	Limited company	RMB1,000,000	100%	100%	Business consulting and wholesale of construction materials
Shanghai Mingbao Construction Co., Ltd. (上海明寶建設工程有限公司)	17 January 2004	Limited company	RMB100,000,000	100%	100%	Interior and exterior decoration and renovation
Shanghai Penghui Property Development Co., Ltd. (上海鵬暉置業有限公司)	26 May 2008	Limited company	RMB20,000,000	100%	100%	Property development
Shanghai Ranjuan Decoration Engineering Co., Ltd. (上海冉娟装潢工程有限公司)	28 December 2010	Limited company	RMB85,000,000	100%	100%	Interior and exterior decoration and renovation
Shanghai Ronghui Corporate Management Co., Ltd. (上海熔卉企業管理有限公司)	13 May 2021	Limited company	RMB100,000	100%	_	Business operation management

31 December 2021

Name	Date of incorporation/ establishment	Type of legal entity	Issued/ paid-in/ registered capital	attrib	tage of utable interest 2020	Principal activities
Incorporated in the PRC and with principal operations in the PRC (continued):						
Shanghai Rongxi Business Trading Co., Ltd (上海榮熙商貿有限公司)	24 June 2010	Limited company	RMB1,000,000	100%	100%	Trading of mechanical equipments and construction materials
Shanghai Rongxiang Property Development Co., Ltd. (上海熔祥房地產開發有限公司)	29 December 2009	Limited company	RMB10,000,000	100%	100%	Property development
Shanghai Shangrongwan Cultural Development Co., Ltd. (上海尚熔灣文化發展有限公司)	23 November 2021	Limited company	RMB1,000,000	100%	-	Cultural and property development
Shanghai Shengtong Property Development Co., Ltd. (上海勝通房地產開發有限公司)	19 June 2001	Limited company	RMB601,000,000	100%	100%	Property development
Shanghai Xintai Property Development Co., Ltd. (上海鑫泰房地產發展有限公司)	22 April 1999	Limited company	RMB1,400,000,000	100%	100%	Property development and investment holding
Shanghai Yijing Property Development Co., Ltd. (上海意景房地產開發有限公司)	22 January 2001	Limited company	RMB563,587,214	100%	100%	Property development and investment holding
Shanghai Zhancheng Property Management Co., Ltd. (上海展成物業管理有限公司)	6 December 2019	Limited company	RMB5,000,000	100%	100%	Property management
Shanghai Zhanru Business Management Co., Ltd. (上海展如商業管理有限公司)	27 April 2018	Limited company	RMB100,000,000	100%	100%	Business operation management and investment holding
Shanghai Zhanru Hotel Management Co., Ltd. (上海展如酒店管理有限公司)	8 March 2019	Limited company	RMB20,000,000	100%	100%	Hotel operation management
Shanghai Zhanru Property Leasing Co., Ltd. (上海展如房產租賃有限公司)	16 July 2019	Limited company	RMB10,000,000	100%	100%	Property leasing services
Shanghai Zhanyao Business Management Co., Ltd. (上海展曜商業管理有限公司)	8 October 2021	Limited company	RMB5,000,000	100%	_	Business management and property management
Shenyang Glorious Plaza Commercial Management Co., Ltd. (瀋陽恒盛廣場商業管理有限公司)	7 September 2010	Limited company	RMB5,000,000	100%	100%	Business management and property management

31 December 2021

#### 11 SUBSIDIARIES (Continued)

Name	Date of incorporation/ establishment	Type of legal entity	Issued/ paid-in/ registered capital	attrib	tage of utable interest 2020	Principal activities
Incorporated in the PRC and with principal operations in the PRC (continued):						
Tianjin Dong'an Construction Co., Ltd. (天津東岸建設有限公司)	11 March 2005	Limited company	RMB510,000,000	70%	70%	Property development
Tianjin Gangtian Real Estate Investment Co., Ltd. (天津港天房地產投資有限公司)	21 March 2006	Limited company	RMB278,092,000 (2020: RMB136,265,000)	100%	100%	Property development
Tianjin Glorious Corporate Management Advisory Co., Ltd. (formerly known as "Glorious Property Investment (Tianjin) Co., Ltd.") (天津恒盛企業管理諮詢有限公司 (前稱「恒盛地產投資(天津)有限公司」))	2 December 2010	Limited company	RMB40,000,000	100%	100%	Investment holding

#### Notes:

- (a) Pursuant to certain financing arrangements and respective share redemption arrangements, the Group's equity interests in Glorious Weida (Nantong) Property Development Co., Ltd. ("Nantong Weida") was reduced from 100% to 99.7% during the year ended 31 December 2021. In view of the substance of the arrangement, the directors are of their opinion that it is a loan arrangement as the respective shares will be redeemed by the Group upon settlement of the loan and the Group continues to consolidate 100% of Nantong Weida and the consideration received from the financing arrangement is treated as a financial liability and measured at amortised cost using the effective interest method (note 18).
- (b) As at 31 December 2021, equity interests of certain of the Company's subsidiaries have been pledged for securing the Group's borrowings (note 18).

31 December 2021

#### 12 PROPERTIES UNDER DEVELOPMENT

RMB'000	2021	2020
Within normal operating cycle included under current assets	14,713,865	15,183,525
Amount comprised:		
Land use rights	6,107,055	4,357,293
Construction costs and capitalised expenditures	5,980,346	6,614,441
Interest capitalised	8,807,505	9,616,444
	20,894,906	20,588,178
Less: Provision for impairment	(6,181,041)	(5,404,653)
	14,713,865	15,183,525

The properties under development are all located in the PRC.

RMB'000	2021	2020
Properties under development:		
Expected to be completed and available for sale after more than 12 months	10,263,601	11,444,212
Expected to be completed and available for sale within 12 months	4,450,264	3,739,313
	14,713,865	15,183,525

As at 31 December 2021, properties under development with carrying value of RMB12,071,715,000 (2020: RMB10,054,416,000) were pledged as collateral for the Group's borrowings (note 18).

During the year ended 31 December 2020, the Group entered into agreements with a government department for a land replacement arrangement for an existing project of the Group in the PRC. According to the agreements, the aforementioned land parcel to be returned to the government will be replaced by new land parcels and the fair values of the existing and new land parcels would be approximately the same. The negotiation of the details of the replacement arrangement was in progress and the location and land site area of the new land parcels are still under discussion. During the year ended 31 December 2021, the Group agreed with the government department that the value of the existing land parcels was approximately RMB1,868,000,000 (2020: carrying value of approximately RMB2,432,000,000) and thus provision for impairment for the existing land parcels amounted to RMB564,000,000 was made during the year.

31 December 2021

### 13 COMPLETED PROPERTIES HELD FOR SALE

RMB'000	2021	2020
Completed properties held for sale comprised:		
Land use rights	1,420,586	1,569,527
Construction costs and capitalised expenditures	4,713,314	4,328,203
Interest capitalised	988,151	1,051,913
	7,122,051	6,949,643
Less: Provision for impairment	(1,970,672)	(1,769,614)
	5,151,379	5,180,029

The completed properties held for sale are all located in the PRC. During the year ended 31 December 2020, certain completed properties held for sales with carrying amount of RMB138,748,000 were transferred to investment properties (note 7).

As at 31 December 2021, completed properties held for sale with carrying value of RMB1,058,242,000 (2020: RMB900,514,000) were pledged as collateral for the Group's borrowings (note 18).

### 14 TRADE AND OTHER RECEIVABLES, PREPAYMENTS AND OTHER FINANCIAL ASSETS

RMB'000	2021	2020
Trade receivables due from third parties, net (a)	469,822	480,041
Other receivables due from third parties and other financial assets (b)	1,232,671	1,552,396
Prepayments and deposits for land premium ((d) and (e))	148,000	2,051,097
Prepayments and deposits for construction costs:	1,962,720	923,981
Related parties (note 32(b))	32,500	32,624
Third parties ((d), (f) and (g))	1,930,220	891,357
Prepaid other taxes	265,561	224,645
Less: Provision for loss allowance of other receivables and other financial assets	(789,647)	(792,344)
	3,289,127	4,439,816

31 December 2021

### 14 TRADE AND OTHER RECEIVABLES, PREPAYMENTS AND OTHER FINANCIAL ASSETS (Continued)

(a) Trade receivables mainly arise from sales of properties. Proceeds in respect of sales of properties are to be received in accordance with the terms of the related sales and purchase agreements and customers are generally required to settle the receivables within 30 days after the date of signing the sales and purchase agreements. The ageing analysis of trade receivables before provision at the balance sheet dates based on revenue recognition date is as follows:

RMB'000	2021	2020
Within 6 months	4,412	3,894
Between 7 and 12 months	6,880	4,842
Over 12 months	464,343	477,542
	475,635	486,278

The Group applied the HKFRS 9 simplified approach to measure expected credit losses which used a lifetime expected loss allowance for all trade receivables.

Movement in the Group's provision for loss allowance of trade receivables is as follows:

RMB'000	2021	2020
At beginning of the year	6,237	4,511
(Reversal of provision)/provision for loss allowance of trade receivables	(424)	1,726
At end of the year	5,813	6,237

As at 31 December 2021, trade receivables of RMB469,822,000 (2020: RMB480,041,000) includes an amount due from a local government authority of RMB430,063,000 (2020: RMB422,215,000) upon recognising the revenue relating to certain relocation and resettlement housing.

During the year ended 31 December 2017, the Group was involved in a litigation with the aforementioned local government authority associated with a property development project in Shanghai. In previous years, management considered that apart from no payment obligation arising from the amount claimed by the government authority, the Group has sufficient basis to support the full recoverability of the amount due from the local government authority of RMB422.2 million. No provision has been made by the Group against the above receivable balance as at 31 December 2020.

During the year ended 31 December 2021, the Shanghai No.2 Intermediate People's Court issued a ruling for the above claim and decided that (1) the receivables amount relating to the abovementioned receivable balance which is relocation and resettlement housing outstanding receivable shall be RMB430.1 million, instead of RMB422.2 million; (2) the Group shall be responsible for the additional land premium costs of the project amounted to approximately RMB500 million due to different interpretation of obligation of the incurred costs shared between the Group and the local government. The directors have re-evaluated all the circumstances and, after obtaining legal advice on the above claim and ruling, applied for an appeal. The directors have further obtained legal advice after applying the appeal. Taking into account the latest judgement and legal advice, management recognised additional trade receivable of RMB7.8 million and a payable for construction cost amounting to approximately RMB500 million in the current year.

31 December 2021

### 14 TRADE AND OTHER RECEIVABLES, PREPAYMENTS AND OTHER FINANCIAL ASSETS (Continued)

(b) Other receivables mainly represented (i) guaranteed deposits, other receivables and other financial assets placed at financial institutions amounted to RMB465,545,000 (2020: RMB254,284,000), (ii) consideration receivables for disposal of a subsidiary amounted to RMB111,747,000 (2020: RMB111,747,000), (iii) deposits for maintenance fund paid to government authorities amounted to RMB118,554,000 (2020: RMB107,713,000), and (iv) deposits for construction projects, other advance and deposits and interest receivables.

As at 31 December 2020, there was other receivables of approximately RMB500,000,000 from an independent financing agent, which was interest bearing at 10% per annum. The amount can be used to offset borrowing of RMB500,000,000, accounted for under borrowings (note 18), arranged by the agent when it fell due. During the year ended 31 December 2021, the Group did not exercise the right to offset the abovementioned borrowing of RMB500,000,000 as the Group partially repaid the borrowing and subsequently extended its maturity date. Instead, the above-mentioned other receivables were mainly used to offset the Group's other borrowings through the independent financial agent before they fell due (note 30(c)).

- (c) As at 31 December 2021 and 2020, the fair values of the Group's trade and other receivables approximate their carrying amounts. The maximum exposure to credit risk at each balance sheet date is the carrying value of each class of receivables mentioned above. The Group does not hold any collateral as security.
- (d) As at 31 December 2020, deposits of RMB640,636,000 included in prepayments and deposits for land premium and deposits of RMB325,007,000 included in prepayments and deposits for construction costs (together RMB965,643,000, the "Initial Land Payments") were initial development payments made in earlier years to enterprises indirectly owned and controlled by the local government (the "Governmental Enterprises") for certain strategic land acquisition projects in respect of several land parcels located in the PRC. Based on the agreements signed between the Group and the Governmental Enterprises (the "Cooperative Development Framework Agreements"), the Initial Land Payments will be offset with the land acquisition cost if the Group acquires the land use rights through winning in public tender, auction and listing-for-sale process in the future. The Initial Land Payments are refundable in case of failure in the auction. As at 31 December 2020, provision for loss allowance for these balances were RMB60,000,000 based on the management's expected credit loss assessment.

Management was in active communication with the Governmental Enterprises for the execution of the Cooperative Development Framework Agreements and property developments in prior years. Due to the large scale of the cooperative development project, the Group's tight working capital status and the Group's overall property development plan, there was no substantial development on the above-mentioned property projects over the years.

31 December 2021

### 14 TRADE AND OTHER RECEIVABLES, PREPAYMENTS AND OTHER FINANCIAL ASSETS (Continued)

#### (d) (Continued)

During 2021, the Group's management met with the Governmental Enterprises a few times to negotiate and push forward the execution of the Cooperative Development Framework Agreements. Due to changes in the land development policies and real estate market conditions, no clear conclusion was reached. In mid-2022, the Governmental Enterprises discussed with the Group's management that due to changes in the land development policies and taking into account the latest real estate market conditions and that the Group was unable to fully fulfill its obligations in accordance with the Cooperative Development Framework Agreements, the Cooperative Development Framework Agreements can no longer be executed. Management has negotiated with the Governmental Enterprises and suggested other ways to recover the Initial Land Payments without success. To ensure the Group has sufficient resources and governmental support to focus on the Group's other existing projects in the same province, management considered that agreeing to waive its rights to recover the Initial Land Payments will serve the best interest of the Group.

As a result, the Initial Land Payments with carrying amount of RMB905,643,000 were written off in the consolidated financial statements for the year ended 31 December 2021.

- (e) As at 31 December 2020, prepayments and deposits for land premium included a balance of RMB1,262,461,000 which was paid to a local government in respect of a land use right located in the PRC. During the year ended 31 December 2021, the land use right certificate was obtained and the relevant land premium of RMB1,262,461,000 was transferred to properties under development.
- (f) During the year ended 31 December 2021, the Group made prepayments amounted to RMB1,232,724,000 to various third party contractors and suppliers for certain construction materials and declaration materials in respect of the Group's four projects located in Shanghai and one project located in Hefei in accordance with payment schedules of the respective contracts. Those prepayments had not been utilised as at 31 December 2021 due to delay in construction progress of the relevant projects caused by, including but not limited to, delay in the grant of approvals from local government bodies for change in construction plan, pre-sale permit or other permit. Although the abovementioned projects were further delayed with limited construction progress due to development of COVID-19 pandemic in PRC in first half of 2022, management considered that those prepayments can be subsequently utilised in second half of 2022 based on the latest construction plan.
- (g) Provision for loss allowance in respect of other receivables and other financial assets are recognised using an allowance account unless the Group is satisfied that recovery of the amounts are remote, in which case the impairment losses are written off against other receivables and other financial assets directly. The movement in the provision for loss allowance is disclosed in note 3(a)(iv).

Due to the cessation of the cooperative development arrangement as mentioned in note (d) above, management considered that a deposit for construction costs related to that development project will not be recoverable. As a result, the deposit for construction costs with carrying amount of RMB49,910,000 was written off in the consolidated financial statements for the year ended 31 December 2021.

31 December 2021

#### 15 RESTRICTED CASH

Restricted cash comprises (i) guarantee deposits for the mortgage loan facilities granted by banks to purchasers of the Group's properties, and (ii) other bank deposits that are restricted in use for daily operational needs. The components of restricted cash as at 31 December 2021 are as follows:

RMB'000	2021	2020
Restricted funds under guarantee deposits for mortgage facilities	295,533	248,706
Other restricted funds	111,082	97,277
	406,615	345,983

### **16 CASH AND CASH EQUIVALENTS**

RMB'000	2021	2020
Cash at bank and on hand:		
Denominated in RMB	597,742	740,974
Denominated in US\$	264	274
Denominated in HK\$	251	278
	598,257	741,526
Less: Restricted cash (note 15)	(406,615)	(345,983)
	191,642	395,543
Maximum exposure to credit risk	597,866	741,300

The conversion of Renminbi denominated balances into foreign currencies and the remittance of such foreign currencies denominated bank balances and cash out of the PRC are subject to the relevant rules and regulations of foreign exchange control promulgated by the PRC government.

31 December 2021

#### 17 TRADE AND OTHER PAYABLES

RMB'000	2021	2020
Trade payables and construction cost accrual (a):	3,863,046	3,577,779
Related parties (note 32(b))	9,621	9,533
Third parties	3,853,425	3,568,246
Other payables due to third parties and accrued expenses (b)	1,598,692	1,238,270
Other taxes payable	701,304	699,931
	6,163,042	5,515,980

(a) The ageing analysis based on transaction dates of trade payables and construction cost accrual at the balance sheet date is as follows:

RMB'000	2021	2020
Within 6 months	1,590,291	1,597,120
Between 7 and 12 months	881,379	842,300
Over 12 months	1,391,376	1,138,359
	3,863,046	3,577,779

(b) All other payables are unsecured, interest-free and repayable on demand.

The Group's other payables and accrued expenses mainly comprise accruals for operating expenses of RMB200,973,000 (2020: RMB110,011,000), refundable deposits of RMB393,068,000 (2020: RMB375,299,000), deposits for partial disposal of a subsidiary of RMB350,000,000 (2020: RMB230,000,000) and consideration payable for acquisition of a subsidiary of RMB101,512,000 (2020: RMB101,512,000).

(c) The carrying amounts of the Group's trade and other payables are denominated in the following currencies:

RMB'000	2021	2020
HK\$	4,898	6,119
RMB	6,153,681	5,504,641
US\$	4,463	5,220
	6,163,042	5,515,980

(d) As at 31 December 2021 and 2020, the carrying values of the trade and other payable balances approximate their fair values.

31 December 2021

### 18 BORROWINGS

RMB'000	2021	2020
Borrowings included in non-current liabilities:		
Bank borrowings — secured (a)	_	_
Loan from a non-controlling interest (b)	_	_
	_	_
Borrowings included in current liabilities:		
Bank borrowings — secured (a)	16,916,340	17,684,928
Bond — secured	57,324	84,551
Loans from a non-controlling interest (b)	675,597	595,574
Other borrowings — unsecured (c)	502,643	823,643
Other borrowings — secured (c)	1,932,101	1,075,039
	20,084,005	20,263,735
Total borrowings	20,084,005	20,263,735
The carrying values of the borrowings are denominated in the following currencies:		
HK\$	56,369	131,875
RMB	19,942,009	19,776,143
US\$	85,627	355,717
Total borrowings	20,084,005	20,263,735

31 December 2021

#### 18 BORROWINGS (Continued)

An analysis of the Group's borrowings into principal amounts is as follows:

RMB'000	2021	2020
Bank borrowings	15,153,306	15,964,947
Bond — unlisted	55,597	84,164
Loans from a non-controlling interest	532,857	532,857
Other borrowings	2,198,953	1,683,773
	17,940,713	18,265,741
Adjusted by: accrued interests	2,143,292	1,997,994
Total borrowings	20,084,005	20,263,735

The Group's borrowings comprise loans from commercial banks, other financial institutions, non-financial institutions and certain individuals. Apart from certain other borrowings as further mentioned in (c) below, all of the Group's borrowings are secured by the property, plant and equipment, right-of-use assets, investment properties, properties under development, completed projects held for sale, equity interests of certain subsidiaries and equity interests of a joint venture of the Group.

- (a) The current bank borrowings included borrowings with principal amounts of RMB11,449,436,000 with original maturity beyond 31 December 2022 which have been reclassified as current liabilities as at 31 December 2021 as a result of the matters described in note 2(a)(i).
  - Management estimates that if the Group can successfully implement the measures as set out in note 2(a)(i) and with its endeavors to ensure that there will be no further delay in repayment of principal and interest, the repayment dates of these reclassified borrowings could be reverted to their respective original repayment dates which are all beyond 31 December 2022.
- (b) As at 31 December 2021, loans from a non-controlling interest of RMB675,597,000 (2020: RMB595,574,000) are secured, interest-bearing and are repayable within 18-36 months from the date of drawdown.
- (c) As at 31 December 2021, short-term borrowings from third parties of RMB502,643,000 (2020: RMB823,643,000) are unsecured, interest-bearing and are repayable within one year from the date of drawdown.
  - Short-term borrowings from third parties of RMB1,932,101,000 (2020: RMB1,075,039,000) are secured, interest-bearing and are repayable within one year from the date of drawdown.

31 December 2021

#### 18 BORROWINGS (Continued)

(d) The Group's total borrowings at the balance sheet date were repayable as follows:

RMB'000	2021	2020
Amounts of borrowing that are repayable:		
Repayable on demand or within 1 year	20,084,005	20,263,735
After 1 and within 2 years	_	_
After 2 and within 5 years	_	_
After 5 years	_	_
	20,084,005	20,263,735

- (e) As at 31 December 2021, the Group's effective interest rates was 9.2% (2020: 12.7%).
- (f) The exposure of the Group's borrowings to interest rate changes and the contractual repricing dates (or maturity date whichever is earlier) are as follows:

RMB'000	2021	2020
Within 6 months	20,084,005	20,263,735
After 6 months and within 1 year	_	_
After 1 year and within 5 years	_	_
	20,084,005	20,263,735

(g) During the year ended 31 December 2021, the Group paid RMB391,518,000 (2020: RMB179,653,000) to an independent financing agent in relation to financing facilitation services provided for the Group to obtain new financing and renew its loans upon their maturities.

31 December 2021

#### 19 DEFERRED INCOME TAX

Deferred income tax assets and liabilities are offset when there is a legally enforceable right to offset tax assets against tax liabilities and when the deferred income taxes relate to the same tax authority.

RMB'000	2021	2020
Deferred income tax assets		
To be realised after more than 12 months	50,701	82,696
To be realised within 12 months	228,612	223,082
	279,313	305,778
Deferred income tax liabilities		
To be realised after more than 12 months	(2,237,180)	(2,330,726)
To be realised within 12 months	_	_
	(2,237,180)	(2,330,726)
Deferred income tax liabilities, net	(1,957,867)	(2,024,948)

The movements of the net deferred income tax liabilities are as follows:

RMB'000	2021	2020
At beginning of year	(2,024,948)	(2,035,379)
Credited as income tax expenses (note 27)	67,081	10,431
At end of year	(1,957,867)	(2,024,948)

31 December 2021

#### 19 DEFERRED INCOME TAX (Continued)

Movement in deferred income tax assets/(liabilities) during the year, without taking into consideration the offsetting of balances within the same tax jurisdiction, is as follows:

#### Deferred income tax assets

RMB'000	Tax losses	Unrealised profit and other expenses	Total
At 1 January 2020	420,306	223,786	644,092
Credited/(charged) to income tax expenses	354,109	(1,901)	352,208
At 31 December 2020	774,415	221,885	996,300
Credited to income tax expenses	24,149	5,910	30,059
At 31 December 2021	798,564	227,795	1,026,359

#### Deferred income tax liabilities

RMB'000	Other timing differences arising from capitalised interest	Fair value changes	Total
At 31 January 2020	(312,686)	(2,366,785)	(2,679,471)
Credited/(charged) to income tax expenses	79,277	(421,054)	(341,777)
At 31 December 2020	(233,409)	(2,787,839)	(3,021,248)
(Charged)/credited to income tax expenses	(39,471)	76,493	37,022
At 31 December 2021	(272,880)	(2,711,346)	(2,984,226)

31 December 2021

#### 19 DEFERRED INCOME TAX (Continued)

Deferred income tax assets are recognised for tax losses carried forward to the extent that the realisation of the related benefit through future taxable profits is probable. As at 31 December 2021, the Group did not recognise deferred income tax assets of RMB1,055,147,000 (2020: RMB907,652,000) in respect of tax losses of approximately RMB4,220,586,000 (2020: RMB3,630,608,000) as there are uncertainties as to whether assessable profits will be available in the foreseeable future to utilise such tax losses.

Pursuant to the relevant PRC corporate income tax rules and regulations, withholding tax is imposed on dividends declared in respect of profits earned by the Group's PRC subsidiaries from 1 January 2008. Deferred income tax liabilities of RMB311,775,000 (2020: RMB455,249,000) have not been provided for in these consolidated financial statements in respect of temporary differences attributable to accumulated profits of the Group's PRC subsidiaries as the Group controls the dividend policy of these PRC subsidiaries and it is probable that these temporary differences will not be reversed in the foreseeable future.

#### 20 SHARE CAPITAL AND SHARE PREMIUM

	Number of ordinary shares	Nominal value of ordinary shares HK\$	Equivalent nominal value of ordinary shares RMB'000	Share premium RMB'000	Total RMB'000
Authorised:					
Ordinary shares of HK\$0.01 each					
at 1 January 2020, 31 December 2020 and 31 December 2021	38,000,000,000	380,000,000			
Issued:					
Ordinary shares of HK\$0.01 each					
at 1 January 2020, 31 December 2020 and 31 December 2021	7,792,645,623	77,926,456	68,745	7,822,982	7,891,727

31 December 2021

#### 21 RESERVES

#### (a) Merger reserve

Merger reserve arose from merger accounting for the reorganisation of the Group completed in 2007.

#### (b) Statutory reserve

In accordance with the relevant regulations and their articles of association, the Company's subsidiaries incorporated in the PRC are required to allocate at least 10% of their after-tax profit according to PRC accounting standards and regulations to the general statutory reserve until such reserve has reached 50% of registered capital. Appropriations to the enterprise expansion fund and staff welfare and bonus fund are at the discretion of the respective board of directors of the subsidiaries. These reserves can only be used for specific purposes and are not distributable or transferable in the form of loans, advances, or cash dividends. During the year ended 31 December 2021, appropriation to the general statutory reserve amounted to RMB10,667,000 (2020: Nil).

#### (c) Revaluation reserve

Revaluation reserve arose from the revaluation of certain properties, plant and equipment upon transfer to investment properties (net of deferred income tax) in 2015.

#### (d) Other reserve

Other reserve mainly represents (i) the equity interests in the Company contributed by the immediate holding company of the Company in connection with the Group's financing activities in 2007 and 2009 (note 35(a)(i)).

#### **22 OTHER INCOME**

RMB'000	2021	2020
Rental income (note 7)	29,371	29,644
Others	5,844	2,372
	35,215	32,016

31 December 2021

### 23 OTHER (LOSS)/GAINS, NET

RMB'000	2021	2020
Fair value changes of investment properties (note 7)	(213,828)	1,901,999
Write-off of deposits for land premium and construction costs (note 14(d) and 14(g))	(955,553)	_
Exchange gain, net	9,025	107,540
	(1,160,356)	2,009,539

#### **24 EXPENSES BY NATURE**

(Loss)/profit before taxation is stated after charging the following:

RMB'000	2021	2020
Auditors' remuneration		
— Audit services	6,868	7,491
— Non-audit services	82	84
Advertising costs	30,783	25,354
Other taxes and levies	36,978	28,865
Costs of properties sold (including changes in provision for impairment of properties under development and completed properties held for sale)	4,371,710	1,629,927
Depreciation (note 6)	15,709	7,577
Staff costs — excluding directors' emoluments (note 26)	181,052	167,975
Rental expenses	11,595	11,879

31 December 2021

### 25 FINANCE COSTS, NET

RMB'000	2021	2020
Finance income		
— Interest income	38,158	2,789
Finance costs		
— Bank borrowings	(2,576,247)	(2,443,958)
— Bond	(9,652)	(10,764)
— Others	(134,049)	(175,417)
Total interest expenses	(2,719,948)	(2,630,139)
Less: interest capitalised on qualifying assets	607,881	1,048,947
Finance costs expensed	(2,112,067)	(1,581,192)
Finance costs, net	(2,073,909)	(1,578,403)

Borrowing costs on the loans used to finance the property development projects of the Group have been capitalised in properties under development and investment properties, at a capitalisation rate of 9.5% during the year (2020: 11.4%).

31 December 2021

#### 26 STAFF COSTS — EXCLUDING DIRECTORS' EMOLUMENTS

RMB'000	2021	2020
Wages and salaries	153,860	151,284
Retirement scheme contribution	13,620	7,021
Staff welfare	3,303	4,226
Other allowances and benefits	10,269	5,444
	181,052	167,975

#### (a) Five highest paid individuals

The five individuals whose emoluments were the highest in the Group for the year ended 31 December 2021 included 1 director (2020: none). The emoluments payable to the remaining 4 individuals (2020: 5 individuals) for the year ended 31 December 2021 are as follows:

RMB'000	2021	2020
Salaries and other short-term benefits	5,785	7,654
Retirement scheme contribution	189	85
	5,974	7,739

The emoluments fell within the following bands:

	2021	2020
RMB1,000,000 to RMB1,500,000	3	3
RMB1,500,001 to RMB2,000,000	1	1
RMB2,000,001 to RMB2,500,000	_	1
	4	5

31 December 2021

#### **27 INCOME TAX EXPENSES**

RMB'000	2021	2020
Current income tax charge		
— PRC corporate income tax	(66,329)	(1,541)
— PRC land appreciation tax	(222,183)	(562,131)
	(288,512)	(563,672)
Deferred income tax credit (note 19)		
— Origination and reversal of temporary differences	67,081	10,431
	67,081	10,431
	(221,431)	(553,241)

The income tax on the Group's (loss)/profit before taxation differs from the theoretical amount that would arise using the enacted tax rate of the home country of the companies comprising the Group as follows:

RMB'000	2021	2020
(Loss)/profit before taxation	(4,942,418)	620,330
Less: Share of results of a joint venture and an associate, net	(2,132)	10,098
	(4,944,550)	630,428
Calculated at PRC corporate income tax rate of 25%	(1,236,138)	157,607
Expenses not deductible for tax purposes	683,260	127,365
Income not taxable for tax purposes	(2,268)	(28,125)
Tax losses not recognised as deferred income tax assets	502,760	148,793
Tax effect of land appreciation tax	171,395	233,652
Utilisation of previously unrecognised tax losses	_	(86,051)
Expiration of tax losses previously recognised as deferred tax assets	102,422	_
Income tax expenses	221,431	553,241

31 December 2021

#### 27 INCOME TAX EXPENSES (Continued)

PRC corporate income tax is provided at the rate of 25% for each of the years ended 31 December 2021 and 2020 of the profits for the PRC statutory financial reporting purpose, adjusted for those items which are not assessable or deductible for PRC corporate income tax purpose.

No Hong Kong profits tax has been provided for the years ended 31 December 2021 and 2020 as there is no assessable profit for these years.

PRC land appreciation tax ("LAT") is levied at progressive rates ranging from 30% to 60% on the appreciation of land value, being the proceeds of sales of properties less deductible expenditures including lease charges of land use rights and all property development expenditures, which is included in the consolidated statement of comprehensive income as income tax. The Group has estimated the tax provision for LAT according to the requirements set forth in the relevant PRC tax laws and regulations. The actual LAT liabilities are subject to the determination by the tax authorities upon completion of the property development projects and the tax authorities might disagree with the basis on which the provision for LAT is calculated.

#### 28 (LOSS)/EARNINGS PER SHARE

#### (a) Basic

Basic (loss)/earnings per share is calculated by dividing the (loss)/profit attributable to the owners of the Company by the weighted average number of ordinary shares in issue during the year.

	2021	2020
(Loss)/profit attributable to the owners of the Company (RMB'000)	(5,150,032)	81,003
Weighted average number of ordinary shares in issue (thousands)	7,792,646	7,792,646

#### (b) Diluted

Diluted (loss)/earnings per share is calculated by adjusting the weighted average number of ordinary shares outstanding to assume conversion of all dilutive potential ordinary shares. For each of the years ended 31 December 2021 and 2020, the Company's share options are anti-dilutive, as the relevant exercise price was higher than the average market price of the Company's shares for the period when the options are outstanding.

#### 29 DIVIDEND

The Board has resolved not to recommend the payment of a final dividend for the year ended 31 December 2021 (2020: Nil).

31 December 2021

### 30 NOTES TO CONSOLIDATED STATEMENT OF CASH FLOWS

### (a) Reconciliation of (loss)/profit for the year to cash generated from operations

RMB'000	Note	2021	2020
(Loss)/profit for the year		(5,163,849)	67,089
Adjustments for:			
Share of (profit)/loss of an associate		(1,072)	29
Share of (profit)/loss of a joint venture		(4,943)	2,465
Income tax expenses	27	221,431	553,241
Interest income	25	(38,158)	(2,789)
Interest expenses	25	2,112,067	1,581,192
Fair value changes of investment properties	23	213,828	(1,901,999)
Depreciation	6	15,709	7,577
Loss on disposals of property, plant and equipment		32	_
Exchange gain, net	23	(9,025)	(107,540)
Changes in provision for impairment of properties under development and completed properties held for sale	5	977,446	42,269
Provision for loss allowances of financial assets, net	3(a)(iv)	56,879	452,140
Write-off of deposits for land premium and construction costs	23	955,553	_
Changes in working capital:			
Properties under development and completed properties held for sale		(137,707)	840,523
Restricted cash		(60,632)	91,831
Trade and other receivables, prepayments and other financial assets		(436,644)	(61,551)
Trade and other payables		524,024	(685,579)
Contract liabilities		2,682,383	4,657,076
Cash generated from operations		1,907,322	5,535,974

31 December 2021

#### 30 NOTES TO CONSOLIDATED STATEMENT OF CASH FLOWS (Continued)

#### (b) Reconciliation of liabilities arising from financing activities

This section sets out the movement in liabilities arising from financing activities for each of the years presented.

RMB'000	Borrowings
As at 1 January 2020	25,550,526
Cash flows	
— Inflow from financing activities	1,624,806
— Outflow from financing activities	(7,292,486)
— Interests included under operating activities	(1,579,822)
— Interests included under investing activities	(576,447)
Foreign exchange adjustments	(92,981)
Other non-cash movements	
— Accrual of interest expenses and others	2,630,139
As at 31 December 2020	20,263,735
As at 1 January 2021	20,263,735
Cash flows	
— Inflow from financing activities	5,107,604
— Outflow from financing activities	(5,098,991)
— Interests included under operating activities	(2,106,509)
— Interests included under investing activities	(357,799)
Foreign exchange adjustments	(7,362)
Other non-cash movements	
— Accrual of interest expenses and others	2,283,327
As at 31 December 2021	20,084,005

#### (c) Major non-cash transactions

During the year ended 31 December 2021, the Group entered into several agreements with an independent financing agent (note 18(g)) and the Group's lenders for offsetting arrangements under which the Group's amounts due from the independent financing agent were settled by offsetting the same amounts due to the Group's lenders (included in other borrowings). The offsetting amounts during the year were RMB481.4 million under these arrangements.

31 December 2021

#### 31 COMMITMENTS

#### Commitments for capital and property development expenditures

RMB'000	2021	2020
Contracted but not provided for		
Land use rights	_	5,838
Property development expenditures	9,181,895	3,946,943
— Shanghai Ditong (i)	2,039,522	2,036,277
— Third parties	7,142,373	1,910,666
Construction materials	685,533	224,637
	9,867,428	4,177,418
Commitments comprises:		
Properties under development	5,306,262	3,052,668
Investment properties	4,561,166	1,124,750
	9,867,428	4,177,418

(i) The proposed annual caps for the continuing connected transactions with Shanghai Ditong Construction (Group) Co., Ltd. ("Shanghai Ditong"), a company controlled by close family member of the ultimate controlling party of the Company, for the three years ending 31 December 2018, 2019 and 2020 were not approved by the independent shareholders in the extraordinary general meetings on 28 December 2017, 21 March 2018 and 12 November 2018 respectively. During the years ended 31 December 2018 and 31 December 2019, the Group revisited its construction plan and cancelled the constructions contracts with Shanghai Ditong with contract sums of RMB499 million and RMB925 million respectively, For the remaining contracts with Shanghai Ditong, the Group will continue to revisit its construction plan and may further cancel or significantly scale down the contracts with Shanghai Ditong so as to reduce the amounts of transactions with Shanghai Ditong to a level that complies with the Listing Rules. The amount disclosed above represents the contracted amount still under revision as the detailed arrangement is continuing. Shanghai Ditong has agreed that it would not seek compensation from the Group for breaching these contracts. For the purpose of scaling down the contracts with Shanghai Ditong, the Group excluded some construction works or materials from the construction contracts with Shanghai Ditong such that certain of the sub-contractors of Shanghai Ditong became direct suppliers to the Group for such construction works or materials.

As at 31 December 2021, the Group's share of commitment of the joint venture (note 10) is RMB121,969,000 (2020: RMB129,970,000).

31 December 2021

#### 32 RELATED PARTY TRANSACTIONS

The ultimate controlling party of the Company is Mr. Zhang Zhi Rong who holds equity interests in the Company through his indirectly wholly owned companies namely Best Era International Limited ("Best Era"), Market Victor Limited, Novel Ventures Limited, Island Century Limited and Well Advantage Limited. On 9 July 2021, Mr. Zhang Zhi Rong set up a discretionary family trust, Century Glory Family Trust, in Jersey and Trident Trust Company Limited is the trustee. On 29 October 2021, Mr. Zhang Zhi Rong transferred the entire issued share capital of Best Era to Century Glory Assets Limited, a company wholly owned by the trustee. As at 31 December 2021, the aggregate equity interests directly or indirectly owned by Best Era, Market Victor Limited, Novel Ventures Limited, Island Century Limited and Well Advantage Limited represented 67.7% of the issued share capital of the Company. The remaining 32.3% of the Company's issued shares are widely held.

The following transactions were carried out with related parties:

#### (a) Transactions with related parties

RMB'000	2021	2020
Construction services provided during the year by Shanghai Ditong	84,881	129,902
Purchase of property design services from an associate	7,974	4,135

#### (b) Balances with related parties

As at 31 December 2021 and 2020, the Group had the following significant balances with related parties:

RMB'000	2021	2020
Balances included in "Prepayments":		
Prepayments to related companies for construction services to be provided by		
— Shanghai Ditong (i)	29,125	29,849
— Other related companies	3,375	2,775
	32,500	32,624
Balances included in current liabilities:		
Amount due to a joint venture	353,029	353,029
Trade payables with other related companies	9,621	9,533

31 December 2021

#### 32 RELATED PARTY TRANSACTIONS (Continued)

#### **(b)** Balances with related parties (Continued)

(i) The proposed annual caps for the continuing connected transactions with Shanghai Ditong for the years ending 31 December 2018, 2019 and 2020 were not approved by the independent shareholders in the extraordinary general meetings on 28 December 2017, 21 March 2018 and 12 November 2018 respectively. The Group revisited the construction plans and came into agreement with Shanghai Ditong to closely monitor the construction progress so as to reduce the amounts of transactions with Shanghai Ditong to a level that complies with the Listing Rules.

Each payment made to Shanghai Ditong is with reference to (1) the terms and conditions in the construction contracts; and (2) the expected amounts of construction services to be provided by Shanghai Ditong (referred as the "Expected Transactions"), in which the Expected Transactions would be maintained at a level which complies with the Listing Rules.

The commitment amount disclosed in note 31 above represents the contracted amount still under revision. Shanghai Ditong has agreed that it would not seek compensation from the Group for breaching these contracts. As a result to scale down the contracts with Shanghai Ditong by excluding some construction works or materials, certain of the sub-contractors of Shanghai Ditong became direct suppliers to the Group for such construction works or materials. To facilitate the migration, Shanghai Ditong assisted the Group and those suppliers in respect of certain payment transactions that Shanghai Ditong collected the payments from the Group for and on behalf of the suppliers by charging a nominal handling fee per transaction. For the year ended 31 December 2021, the relevant aggregate value of the construction services or materials provided by those suppliers amounted to approximately RMB171 million (2020: RMB78 million).

Except for the loan to a joint venture, the terms of which are disclosed in note 10(a), as at 31 December 2021 and 2020, all other balances with related parties were unsecured, interest free and repayable on demand or to be settled according to the relevant trading terms, as appropriate.

#### (c) Key management compensation

RMB'000	2021	2020
Salaries and other short-term employee benefits	2,147	2,402

31 December 2021

#### 33 FINANCIAL GUARANTEES

The Group has arranged bank financing for certain purchasers of the Group's property units and provided guarantees to secure obligations of such purchasers for repayments. Such guarantees terminate upon the earlier of (i) issuance of the real estate ownership certificate which will generally be available within an average period of one to two years upon the completion of guarantee registration; or (ii) the full repayment of mortgaged loan by the purchasers of properties.

Pursuant to the terms of the guarantees, upon default in mortgage payments by these purchasers, the Group is responsible to repay the outstanding mortgage principals together with accrued interest and penalty owed by the defaulted purchasers to the banks and the Group is entitled to retain the legal title and take over possession of the related properties. The Group's guarantee period starts from the dates of grant of the mortgages. As at 31 December 2021, the amount of outstanding guarantees for mortgages were approximately RMB4,094,328,000 (2020: RMB3,924,027,000).

The directors consider that the likelihood of default in payments by purchasers is minimal and as the Group is entitled to retain the ownership of the properties, the valuation of which is significantly higher than the guaranteed amounts, the financial guarantees measured at fair value is immaterial.

#### 34 SHARE OPTION SCHEME

Pursuant to a resolution in writing passed by all the shareholders of the Company on 9 September 2009, the Company adopted a share option scheme on 9 September 2009 ("Share Option Scheme"). The purpose of the share option scheme is to provide incentives to the Group's employees including the executive directors and non-executive directors (each a "participant"). The Board may, at any time within 10 years after the date of adoption of the Share Option Scheme, make an offer to any participant. The subscription price for shares granted pursuant to the Share Option Scheme is the highest of:

- the closing price of the shares of the Company on the Hong Kong Stock Exchange on the business day on which an offer is made to a participant;
- the average of the closing prices of the shares on the Hong Kong Stock Exchange for the five business days immediately preceding the date on which such offer is made; and
- the nominal value of the shares of the Company.

The total number of shares which may be issued upon exercise of all options granted under the Share Option Scheme must not, in aggregate, exceed 779,064,562 shares of the Company being 10% of the issued share capital of the Company at the date of approval of the share option scheme. The 10% limit may be refreshed with the approval by ordinary resolution of the Company's shareholders. The maximum number of shares which may be issued upon exercise of all outstanding options granted, and yet to be exercised, under the Share Option Scheme must not exceed 30% of the Company's issued share capital.

The total number of shares issued and to be issued upon exercise of all options granted under the Share Option Scheme to each participant (including both exercised, cancelled and outstanding options) in any 12-month period shall not exceed 1% of the total number of issued shares of the Company. If shares issued and to be issued upon exercise of all options granted under the Share Option Scheme (including options exercised, cancelled and outstanding) to a participant who is a substantial shareholder or an independent non-executive director of the Company in any 12-month period, (i) represent in aggregate more than 0.1% of the total number of shares in issue and (ii) have an aggregate value, based on the closing price of the shares of the Company at the date of each grant, in excess of HK\$5,000,000, the proposed grant of option must be approved by the Company's shareholders by poll in a general meeting.

31 December 2021

#### 34 SHARE OPTION SCHEME (Continued)

The exercise period of any option granted under the Share Option Scheme shall not be longer than 10 years from the date of grant of the relevant option. The Board has the authority to determine the minimum period for which an option must be held before it can vest.

On 4 February 2019, the Company resolved to grant 632,388,000 share options to eligible participants (the "Grantees"), including employees and suppliers, to subscribe for a total of 632,388,000 ordinary shares of HK\$0.01 each in the share capital of the Company under the Share Option Scheme ("First batch"). A total of 2,393,000 share options granted was not accepted by the Grantees within the required acceptance period under the Share Option Scheme. The accepted 629,995,000 share options may be exercisable at any time during the option period from 4 February 2019 to 3 February 2024 (both dates inclusive) at an exercise price of HK\$0.45 per share. Unless with the prior written consent of the Board, at any time during a period of six months from the date of the allotment and issue of the shares pursuant to exercise of the share options by the Grantee, the Grantee shall not dispose of, nor enter into any agreement to dispose of, the shares subscribed pursuant to the exercise of the share options. The closing price of the shares of the Company before the date of grant of the First batch of the share options under the Share Option Scheme were HK\$0.37.

On 23 July 2019, the Company resolved to further grant 26,397,000 share options to eligible participants to subscribe for a total of 26,397,000 ordinary shares of HK\$0.01 each in the share capital of the Company under the Share Option Scheme ("Second batch"). Among the share options granted, 22,367,000 share options were granted to the directors of the Company. The accepted 26,397,000 share options may be exercisable at any time during the option period from 23 July 2019 to 22 July 2024 (both dates inclusive) at an exercise price of HK\$0.45 per share. Unless with the prior written consent of the Board, at any time during a period of six months from the date of the allotment and issue of the shares pursuant to exercise of the share options by the aforesaid eligible participants, they shall not dispose of, nor enter into any agreement to dispose of, the shares subscribed pursuant to the exercise of the share options. The closing price of the shares of the Company before the date of grant of the Second batch of the share options under the Share Option Scheme were HK\$0.375.

As at 31 December 2021 and the date of the 2021 Annual Report, the total number of shares available for issue under the Share Option Scheme were 626,487,000 shares and 625,915,000 shares respectively, representing approximately 8.04% and 8.03% of the issued share capital of the Company as at the date of the 2021 Annual Report respectively.

The fair value of the services received from eligible participants in exchange for the grant of the share options is recognised as an expense, with a corresponding adjustment to share-based compensation reserve in vested period.

Each share option gives the holder the right to subscribe for one ordinary share of the Company.

The Share Option Scheme was valid and effective until the date which fell 10 years after the adoption date of the Share Option Scheme on 9 September 2009, after which period no further options could be granted but the provisions of the Share Option Scheme remains in full force to the extent necessary to give effect to the exercise of any options granted or exercised prior to the termination of the Share Option Scheme or otherwise as may be required in accordance with the provisions of the Share Option Scheme. Accordingly the Share Option Scheme expired on 8 September 2019.

31 December 2021

#### 34 SHARE OPTION SCHEME (Continued)

Details of Share Option Scheme during the year ended 31 December 2021 is as follows:

Grantees	At 31 December 2019	Share options cancelled	At 31 December 2020	Share options cancelled	At 31 December 2021
Directors	22,367,000	_	22,367,000	_	22,367,000
Employees	172,131,000	(12,433,000)	159,698,000	(11,054,000)	148,644,000
Suppliers	455,476,000	_	455,476,000	_	455,476,000
	649,974,000	(12,433,000)	637,541,000	(11,054,000)	626,487,000

All of the outstanding share options as at 31 December 2021 were exercisable and will expire by 3 February 2024 and 22 July 2024 respectively.

The estimated fair values of the share options granted in 2019 determined using the Binomial option pricing model was RMB50,744,000 and RMB1,742,000 respectively, all of which have been charged to the consolidated statement of comprehensive income as expenses in the year ended 31 December 2019. The significant inputs to the model were as follows:

Assumptions	First batch	Second batch
Volatility	43.38%	51.32%
Dividend yield	0%	0%
Annual risk-free rate	1.67%	1.45%
Expected option life	5 years	5 years

The volatility measured at the standard deviation of expected share price returns is based on statistical analysis of daily share prices over the past three years of similar listed companies.

31 December 2021

#### 35 BALANCE SHEET AND RESERVES MOVEMENT OF THE COMPANY

RMB'000	Note	2021	2020
Non-current assets			
Interests in subsidiaries		2,681,736	6,338,207
		2,681,736	6,338,207
Current assets			
Prepayments		125	179
Cash and cash equivalents		143	246
		268	425
Total assets		2,682,004	6,338,632
Current liabilities			
Trade and other payables		65,981	94,548
Amounts due to subsidiaries		2,246,797	3,740,482
Borrowings		171,865	427,290
		2,484,643	4,262,320
Total liabilities		2,484,643	4,262,320
EQUITY			
Capital and reserves attributable to the owners of the Company			
Share capital		68,745	68,745
Share premium		7,822,982	7,822,982
Reserves	(a)	(7,694,366)	(5,815,415)
Total equity		197,361	2,076,312
Total liabilities and equity		2,682,004	6,338,632

Approved by the Board on 14 July 2022 and signed on its behalf by

Ding Xiang Yang Xia Jing Hua

Director Director

31 December 2021

#### 35 BALANCE SHEET AND RESERVES MOVEMENT OF THE COMPANY (Continued)

#### (a) Reserves movement of the Company

RMB'000	Other reserve (note (i))	Share-based compensation reserve	Accumulated losses	Total
Balance at 1 January 2020	264,317	254,281	(6,314,310)	(5,795,712)
Total comprehensive loss for the year	_	_	(19,703)	(19,703)
Balance at 31 December 2020	264,317	254,281	(6,334,013)	(5,815,415)
Total comprehensive loss for the year	_	_	(1,878,951)	(1,878,951)
Balance at 31 December 2021	264,317	254,281	(8,212,964)	(7,694,366)

#### (i) Other reserve

It represents the 0.7% and 0.5% equity interests in the Company contributed by Best Era International Limited, the immediate holding company of the Company and wholly-owned by Mr. Zhang Zhi Rong, in connection with the Group's financing activities in 2007 and 2009 respectively.

31 December 2021

#### **36 DIRECTORS' BENEFITS AND INTERESTS**

#### (a) Directors' emoluments

The remuneration of each of the directors disclosed pursuant to section 383 of the Hong Kong Companies Ordinance (Cap. 622) and the Companies (Disclosure of Information about Benefits of Directors) Regulation (Cap. 622G) are set out below:

#### For the year ended 31 December 2021

RMB'000	Fees	Salaries, allowance and benefits in kind	Discretionary Bonus	Employer's contribution to retirement scheme	Other benefits	Total
Executive directors (i):						
Mr. Ding Xiang Yang	_	719	_	96	47	862
Mr. Xia Jing Hua	_	439	_	96	47	582
Mr. Yan Zhi Rong	_	650	_	40	14	704
Independent non-executive directors:						
Dr. Hu Jinxing (iii)	197	_	_	_	_	197
Mr. Han Ping	197	_	_	_	_	197
Prof. Liu Tao	197	_	_	_	_	197

31 December 2021

#### 36 DIRECTORS' BENEFITS AND INTERESTS (Continued)

(a) Directors' emoluments (Continued)
For the year ended 31 December 2020

RMB'000	Fees	Salaries, allowance and benefits in kind	Discretionary Bonus	Employer's contribution to retirement scheme	Other benefits	Total
Executive directors (i):						
Mr. Ding Xiang Yang	_	801	_	41	32	874
Mr. Xia Jing Hua	_	721	_	41	32	794
Mr. Yan Zhi Rong	_	661	_	41	32	734
Independent non-executive directors:						
Mr. Wo Rui Fang (ii)	195	_	_	_	_	195
Mr. Han Ping	404	_	_	_	_	404
Prof. Liu Tao	404	_	_	_	_	404
Dr. Hu Jinxing (iii)	210	_	_	_	_	210

<sup>(</sup>i) The Company's executive directors represent the Company's chief executives. Accordingly, no separate disclosure in respect of the remuneration of the chief executives is made in the financial statements.

<sup>(</sup>ii) Mr. Wo Rui Fang retired as an independent non-executive director with effect from the conclusion of the annual general meeting of the Company held on 24 June 2020 (the "2020 AGM").

<sup>(</sup>iii) Dr. Hu Jinxing has been appointed as an independent non-executive director of the Company to fill up the vacancy created by the retirement of Mr. Wo Rui Fang as an independent non-executive Director with effect from the conclusion of the 2020 AGM.

31 December 2021

#### 36 DIRECTORS' BENEFITS AND INTERESTS (Continued)

#### (b) Other directors' benefits and interest

During the years ended 31 December 2021 and 2020, there were:

- (i) no other retirement benefits paid to the directors;
- (ii) no termination on the appointment of directors and thus no payments was made as compensation for the early termination of appointment;
- (iii) no consideration was provided to third parties for making available directors' services;
- (iv) no loans, quasi-loans and other dealings were entered into by the Company or any of its subsidiaries in favour of the directors, their controlled bodies corporate and their connected entities; and
- (v) saved as disclosed in note 32, no significant transactions, arrangements and contracts in relation to the Group's business to which the Company was a party and in which a director of the Company had a material interest, whether directly or indirectly, subsisted at the end of the year or at any time during the year.
- (c) During each of the years ended 31 December 2021 and 2020, no director received any emoluments from the Group as an inducement to join or leave the Group or compensation for loss of office, no director waived or has agreed to waive any emoluments.

## Five-Year Financial Summary

### **CONSOLIDATED RESULTS**

RMB'000	2017	2018	2019	2020	2021
Revenue	3,465,550	10,091,039	5,806,661	2,807,674	3,317,582
Cost of sales	(3,933,897)	(4,761,775)	(5,684,774)	(1,658,792)	(4,408,688)
Gross (loss)/profit	(468,347)	5,329,264	121,887	1,148,882	(1,091,106)
Other income	63,428	47,558	38,672	32,016	35,215
Other (losses)/gains, net	(178,247)	(466,120)	870,915	2,009,539	(1,160,356)
Reversal of provision for/(provision for) loss allowance of financial assets, net	_	314,125	(2,613)	(452,140)	(56,879)
Selling and marketing expenses	(146,528)	(220,653)	(133,834)	(129,358)	(175,019)
Administrative expenses	(450,004)	(459,379)	(552,165)	(407,712)	(426,379)
Finance costs, net	(1,434,684)	(406,658)	(1,874,351)	(1,578,403)	(2,073,909)
Share of profit/(loss) of an associate	2,999	93	(1,340)	(29)	1,072
Share of profit/(loss) of a joint venture	598,868	(150,100)	959,921	(2,465)	4,943
(Loss)/profit before taxation	(2,012,515)	3,988,130	(572,908)	620,330	(4,942,418)
Income tax expenses	(713,841)	(3,597,755)	(419,375)	(553,241)	(221,431)
(Loss)/profit for the year	(2,726,356)	390,375	(992,283)	67,089	(5,163,849)
(Loss)/profit for the year attributable to:					
— the owners of the Company	(2,608,618)	525,290	(957,065)	81,003	(5,150,032)
— non-controlling interests	(117,738)	(134,915)	(35,218)	(13,914)	(13,817)
	(2,726,356)	390,375	(992,283)	67,089	(5,163,849)
(Loss)/earnings per share for (loss)/profit attributable to the owners of the Company (expressed in RMB per share)					
— Basic	(0.33)	0.07	(0.12)	0.01	(0.66)
— Diluted	(0.33)	0.07	(0.12)	0.01	(0.66)
Dividend	_	_	_	_	_
Dividend per share (expressed in RMB per share)	_	_	_	_	_

### Five-Year Financial Summary

### ASSETS AND LIABILITIES

RMB'000	2017	2018	2019	2020	2021
Total non-current assets	18,455,916	18,383,916	22,402,155	26,015,622	25,846,801
Total current assets	33,182,352	33,105,256	30,035,837	25,798,205	24,042,355
Total assets	51,638,268	51,489,172	52,437,992	51,813,827	49,889,156
Total non-current liabilities	8,184,717	4,812,824	2,536,202	2,331,161	2,237,180
Total current liabilities	37,469,045	40,412,292	44,380,389	43,894,176	47,227,335
Total liabilities	45,653,762	45,225,116	46,916,591	46,225,337	49,464,515
Net assets	5,984,506	6,264,056	5,521,401	5,588,490	424,641

				Interes	t attributable to	the Group	
Namo	e of property	Location	Туре	Percentage	Approximate GFA (sq.m.)	Approximate number of carparks	Lease term
A.	Major properties held for in	vestment by the Group					
1.	Chateau De Paris	No. 2093 Xietu Road, Xuhui District, Shanghai	Commercial	100%	14,982	372	Long term
2.	Sunshine Venice (Phases I, II & IIIA, B)	South of Taopu Road, west of Qilianshan Road, Shanghai	Commercial	100%	38,451	571	Long term
3.	Sunshine Venice (Phase IIIC)	South of Taopu Road, west of Qilianshan Road, Shanghai	Commercial	100%	58,718	_	Long term
4.	Shanghai Bay – Riverfront Center (North block)	No. 899 Ruining Road, Xu Hui District, Shanghai	Commercial/ Office	100%	114,537	362	Long term
5.	Shanghai Bay – Riverfront Center (South block)	No. 899 Ruining Road, Xu Hui District, Shanghai	Commercial/ Office	100%	123,918	307	Long term
6.	Sunglow Xinjing	No. 259 Tiandeng Road, Shanghai	Commercial	100%	2,076	81	Long term
7.	Caohejing Project	No. 292 Caohejing Road, Shanghai	Commercial/ Office/Hotel	100%	99,319	450	Long term
8.	Zhongcaoxincun Project	No. 143 Xujiahui Road, Shanghai	Commercial/ Office	100%	91,000	340	Long term
9.	Sunny Town (Shenyang Glorious Plaza)	No. 181, Nujiang North Street, Yuhong District, Shenyang, Liaoning Province	Commercial	100%	119,391	511	Long term
10.	Sunshine Holiday	Intersection of Taixing South Road and Chenyang Road, Hedong District, Tianjin	Commercial	100%	_	384	Long term
11.	Tianjin Glorious Plaza	Intersection of Taixing South Road and Chenlin Road, Hedong District, Tianjin	Commercial	100%	482	342	Long term
12.	Changchun Villa Glorious (West)	East to Chaoran Street, south to Guihua Road, west to Chaoqun Street, north to Yisi Road, New and High-tech District, Changchun	Commercial	100%	41,215	553	Long term
13.	Hefei Bashangjie Project	Southwest intersection of Mingguang Road and Changjiang East Road, Hefei, Anhui Province	Commercial/ Office/Hotel	100%	776,412	3,800	Long term
14.	Nanjing Royal Bay	Southern part of Gulou District, Nanjing	Commercial	60%	30,584	757	Long term
15.	Nantong Glorious Plaza	South of Shiji Avenue and east of Gongnong Road, Nantong, Jiangsu Province	Commercial/ Office/Hotel	70%	297,486	1,196	Long term
	Total				1,808,571	10,026	

					Interest attributable to the Group				
Nam	e of property	Location	Туре	Percentage	Approximate GFA (sq.m.)	Approximate site area (sq.m.)	Approximate number of carparks	Stage of completion	Anticipated completion date
В.	Major projects under de	velopment and planning held by the	Group						
1.	Shanghai Bay (Phase IIB and north underground)	No. 1441 Wanping South Road, Shanghai	Residential/ Commercial	100%	200,583	178,734 <sup>(1)</sup>	1,151	Exterior and interior overall under construction	December 2022
2.	Royal Lakefront (Phase IB)	Jinhai Road, Zefeng Road and Wangyuan Road, Fengxian District, Shanghai	Commercial	100%	22,750	118,307 <sup>(2)</sup>	200	Under planning	To be determined
	Royal Lakefront (Phase II)	Jinhai Road, Zefeng Road and Wangyuan Road, Fengxian District, Shanghai	Commercial	100%	89,540	161,388	890	Under planning	To be determined
3.	Sunshine Venice (Phase IV)	South of Taopu Road and west of Qilianshan Road, Shanghai	Commercial	100%	83,421	429,929(3)	322	Under planning	To be determined
4.	Hefei Royal Garden	Intersection of Mengcheng Road and Lianshui Road, Hefei, Anhui Province	Hotel	100%	20,000	150,000 <sup>(4)</sup>	120	Under planning	To be determined
5.	Nantong Royal Bay (Land parcel No. 5)	West of Gongnong Road and south of Hongqiao Road, Nantong, Jiangsu Province	Residential/ Commercial	100%	206,388	89,482	1,035	Main structure under construction in phases	May 2024
	Nantong Royal Bay (Land parcel No. 3)	West of Gongnong Road, Nantong, Jiangsu Province	Commercial	100%	122,337	18,382	479	Under planning	May 2025
	Nantong Royal Bay (Land parcel No. 3)	South of Hongqiao Road, Nantong, Jiangsu Province	Commercial	100%	53,088	17,776	247	Preparing to completion	December 2022

#### Notes:

- The site area includes all of the site areas of Shanghai Bay Phase II.
   The site area includes all of the site areas of Royal Lakefront Phases IA and IB.
   The site area includes all of the site areas of Sunshine Venice Phases I to IV.
   The site area includes all of the site areas of Hefei Royal Garden Phases I to III.

					Interest attributable to the Group				
Nam	e of property	Location	Туре	Percentage	Approximate GFA (sq.m.)	Approximate site area (sq.m.)	Approximate number of carparks	Stage of completion	Anticipated completion date
В.	Major projects under deve	elopment and planning held by t	<b>he Group</b> (Continu	ied)					
6.	Nantong Glorious Chateau (Phase II-1)	New Town District, Harbour Region, Rugao, Jiangsu Province	Residential/ Commercial	100%	167,122	139,269	1730	Early stage in preparation	September 2025
	Nantong Glorious Chateau (Others)	New Town District, Harbour Region, Rugao, Jiangsu Province	Residential/ Commercial	100%	701,907	603,491	To be determined	Under planning	To be determined
7.	Nanjing Royal Bay (Phase V)	Southern part of Gulou District, Nanjing	Residential/ Commercial	60%	57,565	123,077	368	Main structure under construction in phases	December 2025
8.	Royal Mansion (Phase II)	The Fourth Zone, Yuhaiyuan Small District, Yuquan Road, Haidian District, Beijing	Residential/ Commercial	100%	78,102	34,850	180	Interior decoration and exterior overall under construction	June 2022
9.	Sunshine Bordeaux	Caiyu Town, Daxing District, Beijing	Commercial	100%	14,522	-	To be determined	Under planning	To be determined
10.	Tianjin Royal Bay Seaside (North)	Guangang Forest Park, Dagang District, Tianjin	Commercial	100%	61,028	75,480	190	Project under adjustment	To be determined
	Tianjin Royal Bay Seaside (North)	Guangang Forest Park, Dagang District, Tianjin	Commercial	100%	345,768	254,865	1,077	Project under adjustment	To be determined
	Tianjin Royal Bay Seaside (East)	Guangang Forest Park, Dagang District, Tianjin	Residential	100%	70,647	114,329	495	Project under adjustment	To be determined
	Tianjin Royal Bay Seaside (East)	Guangang Forest Park, Dagang District, Tianjin	Residential	100%	214,768	252,338	1,549	Project under adjustment	To be determined
	Tianjin Royal Bay Seaside (West Phase II)	Guangang Forest Park, Dagang District, Tianjin	Residential	100%	236,488	119,123	1,753	Main structure under construction	December 2022
11.	Tianjin Royal Bay Lakeside (Phases I-IV)	The eastern part of Tuanbohu, Jinghai County, Tianjin	Residential/ Commercial	70%	1,567,303	1,196,000	7,087	Under planning	To be determined

					Interest attributable to the Group				
Name of property		Location	Туре	Percentage	Approximate GFA (sq.m.)	Approximate site area (sq.m.)	Approximate number of carparks	Stage of completion	Anticipated completion date
В.	B. Major projects under development and planning held by the Group (Continued)								
12.	Changchun Villa Glorious (West) (Land parcel A, Phase III)	East to Chaofan Street, south to New and High-tech reserve Center, west to Chaoran Street and north to Yisi Road, New and High-tech District, Changchun	Residential/ Commercial	100%	193,302	516,768 <sup>©</sup>	609	Main structure under construction	December 2022
	Changchun Villa Glorious (West) (Land parcel A, Phase IV)	East to Chaofan Street, south to New and High-tech Reserve Center, west to Chaoran Street and north to Yisi Road, New and High-tech District, Changchun	Residential/ Commercial	100%	229,621	516,768 <sup>5)</sup>	773	Early stage in preparation	December 2023
	Total				4,736,250		20,255		

Note

<sup>(5)</sup> The site area includes all of the East and West parts of Changchun Villa Glorious.

				Interes	Interest attributable to the Group		
Name of property		Location	Туре	Percentage	Approximate GFA (sq.m.)	Approximate number of carparks	
C.	Major properties available for	r sale held by the Group					
1.	Shanghai Park Avenue	No. 389 Anshun Road, Changning District, Shanghai	Residential/ Commercial	100%	26,451	316	
2.	Chateau De Paris	No. 2143 Xietu Road, Xuhui District, Shanghai	Residential/ Commercial	100%	14,982	364	
3.	Holiday Royal	North of Nanfeng Road, West of Dezheng Road, South of Jiefang East Road, Fengxian District, Shanghai	Residential	100%	-	751	
4.	Sunshine Venice	South of Taopu Road, west of Qilianshan Road, Shanghai	Residential	100%	_	571	
5.	Shanghai Bay (Phase I & IIA)	No. 1441 Wanping South Road, Shanghai	Residential/ Commercial	100%	6,096	101	
6.	Shanghai City Glorious	West of Gaojing Road, east of Jiangyang South Road, south of the planned extension of 128 Jinian Road and north of Yingao Road, Baoshan District, Shanghai	Residential/ Commercial	100%	18,422	396	
7.	No. 1 City Promotion	North of Wangzhuang East Road, south of Xinguang Road, east of Xixing Road and west of Chunhua Road, Wuxi New District, Jiangsu Province	Residential/ Commercial	100%	13,236	1,674	
8.	Nanjing Royal Bay	Southern part of Gulou District, Nanjing	Residential/ Commercial	60%	5,938	1,097	
9.	Sunny Town	No. 181 Nujiang North Street, Yuhong District, Shenyang, Liaoning Province	Residential/ Commercial	100%	5,495	463	
10.	Hefei Bashangjie Project (Phase I to Phase II)	Southwest intersection of Mingguang Road and Changjiang East Road, Hefei, Anhui Province	Residential/ Commercial	100%	47,344	2,411	
11.	Hefei Royal Garden	Southeast intersection of Mengcheng Road and Lianshui Road, Hefei, Anhui Province	Commercial	100%	784	-	

				Interest attributable to the Group		
Nan	ne of property	Location	Туре	Percentage	Approximate GFA (sq.m.)	Approximate number of carparks
12.	Hefei Villa Glorious	Southeast intersection of Quanjiao Road and Changjiang East Street, Yaohai District, Hefei, Anhui Province	Commercial	100%	-	225
13.	Sunshine Bordeaux	Caiyu Town, Daxing District, Beijing	Commercial	100%	485	177
14.	Harbin Villa Glorious	The enclosure section of Anyang Road, Longkui Road, Qunei Guihua Road and Wuwei West Road, Daoli District, Harbin	Residential/ Commercial	100%	5,688	15
15.	Harbin Royal Garden	North to the fourth Avenue, east to Shangjiang Street, south to the Fifth Avenue and west to Lingjiang Road, Qunli New District, Harbin	Residential/ Commercial	100%	_	384
16.	Nantong Villa Glorious	South of Dongcheng Garden, west of Shiji Road and the north of Tongjia River, Nantong, Jiangsu Province	Residential/ Commercial	100%	545	191
17.	Nantong Royal Bay (Land parcel No. 3)	West of Gongnong Road and south of Hongqiao Road, Nantong, Jiangsu Province	Residential/ Commercial	100%	39,303	74
18.	Changchun Villa Glorious	East to Chaofan Street, south to New and High-tech Reserve Center, west to Chaoran Street and north to Yisi Road, New and High-tech District, Changchun	Residential/ Commercial	100%	95,378	2,418
19.	Dalian Villa Glorious	Bali Village, Xianjin Street, Jinzhou New District, Dalian	Residential/ Commercial	100%	1,864	74
	Total				282,011	11,702

### **GLORIOUS PROPERTY HOLDINGS LIMITED**

Suites 1508-10, 15/F, Shui On Centre, 6-8 Harbour Road, Wanchai, Hong Kong

Telephone: (852) 3101 4888 Facsimile: (852) 3101 4688

www.gloriousphl.com.cn