THIS CIRCULAR IS IMPORTANT AND REQUIRES YOUR IMMEDIATE ATTENTION

If you are in any doubt as to any aspect of this circular or as to the action to be taken, you should consult your stockbroker or other registered dealer in securities, bank manager, solicitor, professional accountant or other professional adviser.

If you have sold or transferred all your shares in GFT Holdings Limited, you should at once hand this circular and the accompanying proxy form to the purchaser or transferee or to the bank, stockbroker or other agent through whom the sale or transfer was effected for transmission to the purchaser or transferee.

This circular appears for information purposes only and does not constitute an invitation or offer to acquire, purchase or subscribe for securities of GFT Holdings Limited.

The Stock Exchange of Hong Kong Limited takes no responsibility for the contents of this circular, makes no representation as to its accuracy or completeness and expressly disclaims any liability whatsoever for any loss howsoever arising from or in reliance upon the whole or any part of the contents of this circular.



(incorporated in Bermuda with limited liability)
(stock code: 1003)

(1) SHARE CONSOLIDATION; (2) VERY SUBSTANTIAL ACQUISITION AND CONNECTED TRANSACTION; AND (3) PLACING OF CONVERTIBLE NOTES AND SHARES

Independent financial adviser to the Independent Board Committee and the Independent Shareholders



A notice convening a special general meeting of GFT Holdings Limited to be held at Tang Room II, 3/F., Sheraton Hong Kong Hotel & Towers, 20 Nathan Road, Kowloon, Hong Kong on Monday, 14 July 2008 at 10:00 a.m. is set out on pages 327 to 328 of this circular.

A proxy form for use at the special general meeting is enclosed with this circular. Whether or not you intend to attend the meeting in person, you are requested to complete the proxy form in accordance with the instructions printed thereon and return the same to the branch share registrar of the Company in Hong Kong, Computershare Hong Kong Investor Services Limited at Rooms 1806-1807, 18/F., Hopewell Centre, 183 Queen's Road East, Wanchai, Hong Kong, as soon as possible and in any event not later than 48 hours before the time appointed for holding of the special general meeting or any adjournment thereof. Completion and return of the proxy form will not preclude you from attending and voting in person at the special general meeting or any adjournment thereof should you so wish.

CONTENTS

			Page
Expected Time	etable	2	ii
Definitions			1
Letter from the	e Boa	ard	6
Letter from the	e Ind	ependent Board Committee	41
Letter from Ve	da C	apital	42
Appendix I	_	Financial information of the Group	67
Appendix II	_	Accountants' report on Consecutive Profits	140
Appendix III	_	Accountants' report on Real Clever	167
Appendix IV	_	Accountants' report on Pacific Pointer	195
Appendix V	_	Accountants' report on Century 21 HK	209
Appendix VI	_	Accountants' report on Century 21 Property Agency	238
Appendix VII	_	Accountants' report on Century 21 Surveyors	265
Appendix VIII	_	Accountants' report on Century 21 Macau	291
Appendix IX		Unaudited pro forma financial information of the Enlarged Group	301
Appendix X	_	Valuation report on Century 21 HK, Century 21 Property Agency and Century 21 Surveyors	310
Appendix XI	_	General information	318
Notice of SGM			327

EXPECTED TIMETABLE

The expected timetable for the implementation of the Share Consolidation is set out below.

2008
Latest time for lodging the proxy form for the SGM 10:00 a.m., Saturday, 12 July
SGM
The following events are conditional on the fulfillment of the conditions for the implementation of the Share Consolidation:
Effective date of the Share Consolidation
Dealings in the New Shares commence
Original counter for trading in Existing Shares in board lots of 20,000 Existing Shares (in the form of existing share certificates in light green) temporarily closes
Temporary counter for trading in board lots of 4,000 New Shares (in the form of existing share certificates in light green) opens
First day for free exchange of existing share certificates in light green for new share certificates in light blue
Original counter for trading in New Shares in board lots of 20,000 New Shares (in the form of new share certificates in light blue) reopens
Parallel trading in Existing Shares and New Shares commences
Temporary counter for trading in New Shares in board lots of 4,000 New Shares (in the form of existing share certificates in light green) closes
Parallel trading in Existing Shares and New Shares (in the form of new share certificates and existing share certificates) ends
Last day for free exchange of existing share certificates in light green for new share certificates in light blue

In this circular, the following expressions have the following meanings unless the context requires otherwise:—

"Acquisition" the proposed acquisition by Kingbox of equity interests in the

Targets pursuant to the Agreement

"Agreement" the conditional sale and purchase agreement dated 30 April 2008

(as supplemented on 6 May 2008) entered into between Kingbox, the Company and the Vendor in respect of the

Acquisition

"associate(s)" has the meaning ascribed to it in the Listing Rules

"Board" the board of Directors

"BVI" the British Virgin Islands

"Century 21 AP" Overseas Venture Management Ltd., an international business

company organized under the laws of BVI trading as "Century 21 Asia Pacific", being the ultimate assignee of the rights of the franchisor under the Subfranchise Agreement as at the Latest

Practicable Date

"Century 21 HK" Century 21 Hong Kong Limited (formerly known as "Century

21 Holdings Limited"), a company incorporated in Hong Kong, the issued share capital of which is owned as to 5% by the Vendor

and 95% directly and indirectly by Consecutive Profits

"Century 21 Macau" Century 21 Limited, a company incorporated in Macau, the

issued share capital of which is owned as to 33.3% by the Vendor

and 66.7% directly and indirectly by Century 21 HK

"Century 21 Property Agency" Century 21 Property Agency Limited, a company incorporated

in Hong Kong, the issued share capital of which is held as to

50% by each of Pacific Pointer and Real Clever

"Century 21 Surveyors" Century 21 Surveyors Limited, a company incorporated in Hong

Kong, the issued share capital of which is held as to 20% by

Pacific Pointer and 80% by Real Clever

"Century 21 US" Century 21 Real Estate Corporation, a Delaware corporation

and the original franchisor under the Subfranchise Agreement

"Century Profit" Century Profit Investments Limited, a company incorporated

in the BVI and a wholly-owned subsidiary of Consecutive Profits

"Company" GFT Holdings Limited, a company incorporated in Bermuda

with limited liability, and the shares of which are listed on the

Main Board of the Stock Exchange

"Completion" completion of the Agreement

"Completion Date" the date of Completion, which is the 7th business day

immediately after all the conditions of the Agreement have been duly fulfilled (or waived as the case may be), or such other date as the Vendor and Kingbox may mutually agree in writing

"connected person(s)" has the meaning ascribed to it under the Listing Rules

"Consecutive Profits" Consecutive Profits Limited, a company incorporated in the BVI

and wholly-owned by the Vendor

"Consideration" the consideration of HK\$430,000,000 payable by the Company

for the equity interests in the Targets under the Agreement

"Director(s)" director(s) of the Company

"Enlarged Group" the Group together with the Target Group

"Existing Share(s)" ordinary share(s) of HK\$0.025 each in the existing share capital

of the Company

"Grand Rich" Grand Rich Resource Limited, a company incorporated in the

BVI and wholly-owned by the Vendor, which holds the franchise right to use the brand name "Century 21" in Singapore similar

to the Subfranchise Agreement

"Group" the Company and its subsidiaries

"Hong Kong" the Hong Kong Special Administrative Region of the People's

Republic of China

"Independent Board Committee" a committee of the Board comprising all the independent non-

executive Directors to be formed for the purpose of advising and giving recommendation to the Independent Shareholders

regarding the Agreement

"Independent Shareholders" Shareholders other than the Vendor and its associates

"Kingbox" Kingbox Investments Limited, a company incorporated in the

BVI and a wholly-owned subsidiary of the Company

"Latest Practicable Date" 25 June 2008, being the latest practicable date prior to the printing of this circular for ascertaining certain information contained in this circular "Listing Rules" the Rules Governing the Listing of Securities on the Stock Exchange "Macau" the Macau Special Administrative Region of the People's Republic of China "Mr. Ng" Mr. Ng Kai Lok, Paul, a director and substantial shareholder of Yanyan Force Limited which is a non-wholly owned subsidiary of the Company "New Share(s)" ordinary share(s) of HK\$0.125 each in the share capital of the Company upon the Share Consolidation becoming effective "Pacific Pointer" Pacific Pointer Limited, a company incorporated in the BVI and wholly owned by the Vendor "Placing" the proposed placing of the Placing CN with aggregate principal value of up to HK\$100,000,000 and up to 400,000,000 Placing Shares by the Placing Agent on a best effort basis "Placing Agent" Get Nice Securities Limited, the placing agent for the Placing "Placing Agreement" the conditional placing agreement dated 30 April 2008 (as supplemented on 6 May 2008) entered into between the Company and the Placing Agent in respect of the Placing "Placing CN(s)" the convertible note(s) with aggregate principal amount of up to HK\$100,000,000 to be placed by the Placing Agent on a best effort basis "Placing CN Conversion Shares" up to 727,272,727 New Shares to be issued by the Company upon exercise in full of the conversion rights attaching to the Placing CN at the initial conversion price of HK\$0.1375 per New Share (subject to adjustments) "Placing Shares" up to 400,000,000 New Shares to be issued by the Company under the Placing "PRC" the People's Republic of China which, for the purposes of this circular, excludes Hong Kong, Macau and Taiwan

"Promissory Note" the promissory note in the principal amount of HK\$100,000,000

to be issued by Kingbox and guaranteed by the Company to the

Vendor on Completion

"Real Clever" Real Clever Profits Limited, a company incorporated in the BVI

and wholly owned by the Vendor

"SFO" Securities and Futures Ordinance (Chapter 571 of the Laws of

Hong Kong)

"SGM" the special general meeting of the Company to be convened to

approve the Share Consolidation, the Agreement, the Placing

Agreement and transactions contemplated therein

"Share Consolidation" the proposed consolidation of every five Existing Shares into

one New Share

"Shareholder(s)" holder(s) of Existing Shares or the New Shares (as the case

may be)

"Shares" the Existing Shares prior to, or the New Shares after, the Share

Consolidation becoming effective (as the case may be)

"Stock Exchange" The Stock Exchange of Hong Kong Limited

"Subfranchise Agreement" the subfranchise agreement dated 12 August 1993 entered into

between Century 21 HK as subfranchisor and Century 21 US as franchisor and the assignment of the rights of the franchisor thereunder resulting in the vesting of the same in Century 21

AP as at the Latest Practicable Date

"Takeovers Code" the Hong Kong Code on Takeovers and Mergers

"Targets" together, Consecutive Profits, Pacific Pointer, Real Clever,

Century 21 HK and Century 21 Macau

"Target Group" the Targets, their subsidiaries (if any), Century Profit, Century

21 Property Agency and Century 21 Surveyors

"Veda Capital" Veda Capital Limited, a licensed corporation to carry on type 6

regulated activity (advising on corporate finance) under the SFO, and which is the independent financial adviser to advise the Independent Board Committee and the Independent

Shareholders in respect of the Acquisition

"Vendor" Mr. Ng Kai Man

"Vendor CN(s)" the convertible note(s) with aggregate principal value of

HK\$130,000,000 to be issued by the Company to the Vendor as

part of the Consideration

"Vendor CN Conversion Shares" the 945,454,545 New Shares to be issued by the Company upon

exercise in full by the holders of the Vendor CN(s) of the conversion rights attaching to the Vendor CN(s) at the initial conversion price of HK\$0.1375 per New Share (subject to

adjustments)

"HK\$" Hong Kong dollars, the lawful currency of Hong Kong

"MOP" Patacas, the lawful currency of Macau

"US\$" United States dollars, the lawful currency of the United States

of America

"%" per cent.



GFT HOLDINGS LIMITED

真樂發控股有限公司*

(incorporated in Bermuda with limited liability)
(stock code: 1003)

Executive Directors:

Mr. Ha Kee Choy, Eugene Ms. Ma Wai Man, Catherine

Independent Non-executive Directors:

Mr. Cheng Yuk Wo

Mr. Chui Chi Yun, Robert Ms. Leung Sau Fan, Sylvia Registered office: Canon's Court 22 Victoria Street Hamilton HM 12 Bermuda

Head office and principal place of business in Hong Kong:

Unit 707, Tower II Admiralty Centre 18 Harcourt Road Hong Kong

28 June 2008

To the Shareholders

Dear Sir or Madam.

(1) SHARE CONSOLIDATION;

(2) VERY SUBSTANTIAL ACQUISITION AND CONNECTED TRANSACTION; AND

(3) PLACING OF CONVERTIBLE NOTES AND SHARES

On 6 May 2008, the Board announced that the Directors proposed to implement the Share Consolidation involving the consolidation of every five Existing Shares of HK\$0.025 each into one New Share of HK\$0.125. The Share Consolidation is conditional upon, among other things, the approval of the Shareholders at the SGM.

On 30 April 2008, Kingbox and the Company entered into the Agreement with the Vendor, pursuant to which Kingbox conditionally agreed to acquire and the Vendor conditionally agreed to sell the equity interests in the Targets for a total consideration of HK\$430,000,000. The Consideration shall be satisfied as to HK\$200,000,000 in cash, HK\$100,000,000 by the issue of the Promissory Note and HK\$130,000,000 by the issue of the Vendor CN.

^{*} for identification purpose only

The Acquisition constitutes a very substantial acquisition of the Company under the Listing Rules. The Vendor is a brother of Mr. Ng who is a director and substantial shareholder of Yanyan Force Limited, a non-wholly owned subsidiary of the Company. Accordingly, the Vendor is a connected person of the Company and the Acquisition constitutes a connected transaction of the Company under Chapter 14A of the Listing Rules. The Agreement and the transactions contemplated therein are conditional upon, among other things, the approval of the Independent Shareholders at the SGM by poll.

On 30 April 2008, the Company and the Placing Agent entered into the Placing Agreement pursuant to which the Placing Agent has agreed to place the Placing CN with aggregate principal value up to HK\$100,000,000 and the Placing Shares on a best effort basis.

The Placing is conditional upon, among other things, the approval of the Placing by the Shareholders at the SGM.

The SGM will be convened and held for the Shareholders to consider and, if thought fit, to approve the Share Consolidation, the Agreement, the Placing Agreement and the transactions contemplated thereunder.

The purpose of this circular is to provide you with, among other things, (i) further details of the Share Consolidation, the Agreement and the Placing Agreement; (ii) the letter of recommendation from the Independent Board Committee in relation to the Acquisition; (iii) the letter of advice from Veda Capital to the Independent Board Committee and the Independent Shareholders in relation to the Acquisition; (iv) the financial information relating to the Group and the Target Group; (v) the notice of the SGM; and (vi) other information as required under the Listing Rules.

THE SHARE CONSOLIDATION

The Directors proposed to consolidate the ordinary share capital of the Company on the basis of every five Existing Shares into one New Share. As at the Latest Practicable Date, the authorised share capital of the Company was HK\$500,000,000 divided into 20,000,000,000 Existing Shares, of which 6,258,230,400 Existing Shares were in issue. Upon the Share Consolidation becoming effective, the authorised share capital of the Company will remain at HK\$500,000,000 divided into 4,000,000,000 New Shares, of which 1,251,646,080 New Shares will be in issue.

Fractional New Shares will be disregarded and not issued to the Shareholders but all such fractional New Shares will be aggregated and, if possible, sold for the benefits of the Company. Fractional New Shares will only arise in respect of the entire shareholding of a holder of the Existing Shares regardless of the number of share certificates held by such holder.

Other than the expenses incurred in relation to the Share Consolidation, the implementation thereof will not alter the underlying assets, business operations, management or financial position of the Company or the interests of the Shareholders. The Directors believe that the Share Consolidation will not have any material adverse effect on the financial position of the Group.

Conditions of the Share Consolidation

The Share Consolidation is conditional on:

- (a) the passing by the Shareholders at the SGM of an ordinary resolution approving the Share Consolidation; and
- (b) the Listing Committee of the Stock Exchange granting the listing of, and permission to deal in, the New Shares.

Application will be made to the Listing Committee of the Stock Exchange for the listing of and permission to deal in the New Shares, and arrangement will be made to enable the New Shares to be admitted to the Central Clearing and Settlement System for securities clearing and settlement purpose.

The New Shares will rank pari passu in all respects with each other.

Board lot size and trading arrangement

The existing board lot size of 20,000 shares of the Company will remain unchanged upon the Share Consolidation becoming effective. The value of the current board lot, based on the closing price of HK\$0.022 per Existing Share on 29 April 2008 (being the last trading day for the Existing Shares prior to the date of the Agreement), is HK\$440. Upon the Share Consolidation becoming effective, the expected value of each board lot of 20,000 New Shares, based on the closing price of HK\$0.022 per Existing Share on 29 April 2008, is HK\$2,200. Parallel trading arrangements at the Stock Exchange will be arranged to deal in the New Shares in board lot size of 4,000 New Shares before the New Shares are dealt in board lot size of 20,000 New Shares.

Certificates for New Shares

Subject to the Share Consolidation becoming effective, Shareholders may submit their existing certificates (in the colour of light green) for the Existing Shares to the Company's branch share registrar in Hong Kong, Computershare Hong Kong Investor Services Limited at Shops 1712-1716, 17/F, Hopewell Centre, 183 Queen's Road East, Wanchai, Hong Kong, in exchange for new certificates (in the colour of light blue) for New Shares (on the basis of five Existing Shares for one New Share). New share certificates are expected to be available for collection from the Company's branch share registrar in Hong Kong at the aforesaid address by the Shareholders within 10 business days (i.e. any day on which the Stock Exchange is open for the business of dealing in securities) after delivery of the existing share certificates to the Company's branch share registrar in Hong Kong for exchange purposes.

Unless otherwise instructed, certificates for the New Shares will be issued in board lots of 20,000 New Shares each. All existing certificates for Existing Shares will cease to be valid for trading and settlement purpose after the parallel trading of the Existing Shares and the New Shares ends but will continue to be evidence of title to such equivalent number of New Shares and may be exchanged for certificates for New Shares at any time.

Odd lot arrangements

In order to facilitate the trading of odd lots of New Shares as a result of the Share Consolidation, the Company will appoint Get Nice Securities Limited to provide "matching service" on a best-effort basis from 29 July 2008 to 18 August 2008, to Shareholders who wish to buy or sell their holding of odd lots. Shareholders who hold odd lots of New Shares may contact Mr. Lau Shek Ki of Get Nice Securities Limited at telephone number 2526 7738 for the purchase or disposal of their odd lot holdings. Shareholders should note that the matching of the sale and purchase of odd lots of the New Shares is not guaranteed.

Shareholders are recommended to consult their licensed securities dealer, bank manager, solicitor, professional accountant or other professional adviser if they are in doubt about the facility described above.

The expected timetable for the implementation of the Share Consolidation is set out in the section headed "Expected Timetable" in this circular.

THE ACQUISITION

On 30 April 2008, Kingbox, the Company and the Vendor entered into the Agreement pursuant to which Kingbox has conditionally agreed to purchase and the Vendor has conditionally agreed to sell the equity interests in the Targets. The principal terms of the Agreement and the information on the Targets are set out below.

Date

30 April 2008 (as supplemented on 6 May 2008)

Parties

- (i) Mr. Ng Kai Man (as vendor);
- (ii) Kingbox (as purchaser); and
- (iii) the Company (as guarantor).

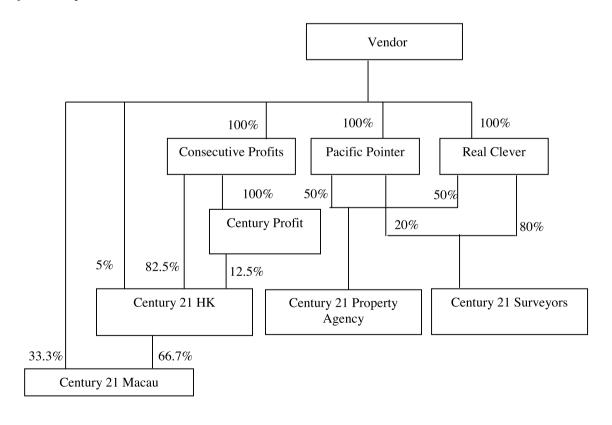
The Vendor is the brother of Mr. Ng who is a director and a substantial shareholder of Yanyan Force Limited, a non-wholly owned subsidiary of the Company. As at the date of the Agreement, Yanyan Force Limited is owned as to 40% by Mr. Ng and as to 60% by the Group. Save as aforesaid, to the best of the Directors' knowledge, information and belief and having made all reasonable enquiries, the Vendor (i) is a third party independent of the Company and its connected persons; and (ii) has no relationship, business or otherwise, with the Company at present or in the past which may otherwise require aggregation under Rule 14.22 of the Listing Rules.

Assets to be acquired

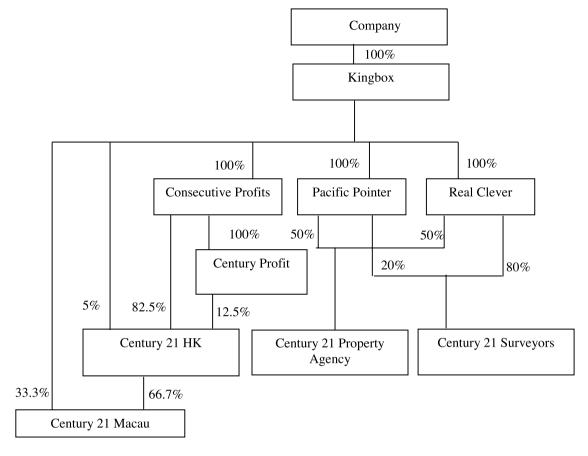
- (i) 10 ordinary shares of US\$1 each in the share capital of Consecutive Profits, representing the entire issued share capital of Consecutive Profits;
- (ii) 1 ordinary share of US\$1 in the share capital of Pacific Pointer, representing the entire issued share capital of Pacific Pointer;
- (iii) 1 ordinary share of US\$1 in the share capital of Real Clever, representing the entire issued share capital of Real Clever;
- (iv) 194,000 ordinary shares of HK\$1 each in the share capital of Century 21 HK, representing 5% of the issued share capital of Century 21 HK; and
- (v) 1 quota (i.e. share) of MOP10,000 in the share capital of Century 21 Macau, representing 33.3% of the issued share capital of Century 21 Macau.

Set out below is the shareholding structure of the Targets:

Before Completion



Immediately upon Completion



Consideration

The Consideration for the Acquisition is HK\$430,000,000 which shall be satisfied as follows:

- (i) as to HK\$10,000,000, has been paid by Kingbox in cash to the Vendor's solicitors as a deposit on signing of the Agreement, which shall be released to the Vendor on Completion;
- (ii) as to HK\$100,000,000, by Kingbox issuing the Promissory Note to the Vendor or its nominee(s) at 100% of its face value at Completion;
- (iii) as to HK\$130,000,000, by the Company issuing the Vendor CN to the Vendor or its nominee(s) at 100% of its face value at Completion; and
- (iv) as to the balance of HK\$190,000,000, shall be paid by Kingbox in cash to the Vendor on Completion.

The Consideration is subject to the two adjusting events as detailed in the paragraphs headed "Profit guarantee" and "Adjustment to the Consideration" below.

The Consideration has been arrived at after arm's length negotiations between the Company and the Vendor with reference to the historical financial performance of the Target Group, the prospects and growth potential of the business of the Target Group and the profit guarantee as referred to below. The Directors have made reference to the positive property market environment of Hong Kong and Macau in the first quarter of 2008 as evidenced by a number of residential estates being or scheduled to be put to the market in 2008. In view of the growing population and hence demand for residential properties as well as economic growth in Hong Kong and Macau, the Directors are confident that the property market in Hong Kong and Macau will remain prosperous in the coming future. Details of the industry and the business potential of the Target Group are further elaborated in the paragraph headed "Reasons for the Share Consolidation, the Acquisition and the Placing" below.

In determining the Consideration, the Directors have also taken into account the fact that (i) less than half of the Consideration (being HK\$200 million) is to be settled in cash by the Group; (ii) the Promissory Note of HK\$100 million is to be repaid 18 months after Completion; and (iii) the Vendor CN will mature in the third anniversary of the date of issue. Such payment arrangement will avoid putting immediate pressure on the Group's liquidity. Furthermore, as stated in the paragraph headed "Lock-up" below, the Vendor CN and Vendor CN Conversion Shares are subject to lock-up period of one year.

Based on the above, the Board considers the Consideration to be fair and reasonable.

Profit guarantee

The Vendor warrants and guarantees to Kingbox that the aggregate profits before tax of the Target Group for the year ended 31 March 2008 as reflected in the audited financial statements of Century 21 HK, Century 21 Property Agency and Century 21 Surveyors prepared in accordance with Hong Kong Financial Reporting Standards shall not be less than HK\$23 million (the "Guaranteed Profit").

The Vendor covenants with Kingbox that, in the event that the aggregate profits before tax of the Target Group for the year ended 31 March 2008 as reflected in the audited financial statement (the "Audited Profit") is less than HK\$23 million, the Vendor shall compensate Kingbox by an amount equivalent to a percentage of the Consideration calculated as follows:

$$A = \frac{B}{HK$23 million}$$

where:

"A" is the percentage of the Consideration to be compensated by the Vendor to Kingbox; and

"B" is the amount by which the Audited Profit falls short of the Guaranteed Profit.

The amount of the compensation shall first be deducted from the face value of the Promissory Note and if the face value of the Promissory Note is to be reduced to nil, the balance shall be deducted from the cash balance payable by Kingbox to the Vendor at Completion. Should the cash balance be reduced to nil, the balance shall be deducted from the principal amount of the Vendor CN. It is a term of the Agreement that the Vendor shall deliver the audited financial statements of Century 21 HK, Century 21 Property Agency and Century 21 Surveyors to Kingbox on or before 31 May 2008.

Based on the accountants' reports on Century 21 HK, Century 21 Property Agency and Century 21 Surveyors as set out in Appendix V, VI and VII to this circular respectively, the aggregate profit before tax of the Target Group as reflected in the audited financial statements of Century 21 HK, Century 21 Property Agency and Century 21 Surveyors for the year ended 31 March 2008 is approximately HK\$24.98 million. Accordingly, the Guaranteed Profit has been met and no compensation is required to be made by the Vendor to Kingbox.

Conditions of the Agreement

Completion of the Agreement is conditional upon fulfilment or waiver of the following conditions:—

- (i) Kingbox being satisfied with the results of the due diligence review on the assets, liabilities, contracts, commitments and business, financial, legal and taxation aspects of the Target Group;
- (ii) the warranties, representations and undertakings given by the Vendor under the Agreement remaining true and accurate and not misleading in any material respect as if repeated at Completion and at all times between the date of the Agreement and Completion;
- (iii) (a) the written consent from Century 21 AP to the sale of the shares of Consecutive Profits and Century 21 HK to Kingbox having been obtained pursuant to the Subfranchise Agreement;
 - (b) the option/right of Century 21 AP to purchase Century 21 HK's rights under the Subfranchise Agreement having been unconditionally withdrawn, waived and/or cancelled by Century 21 AP in writing; and
 - (c) Kingbox having (at its own cost) obtained a legal opinion issued by a law firm from the United States of America acceptable to Kingbox on the legality, validity and enforceability of the Subfranchise Agreement,

all in such form and substance to the satisfaction of Kingbox, and the uninterrupted continuation of the current business of the Target Group and the current rights and business of the Target Group after Completion;

- (iv) the delivery by the Vendor to Kingbox of a legal opinion issued by a BVI law firm acceptable to Kingbox and addressed to Kingbox confirming that Consecutive Profits, Pacific Pointer, Real Clever and Century Profit have been duly incorporated and is in good standing and certifying that the Vendor is the only shareholder and director of each companies as mentioned above together with certificates of incumbency and certificates of good standing, such legal opinion to be in form and substance to the satisfaction of Kingbox and to be dated no earlier than seven business days prior to the Completion Date;
- (v) the approval by the Shareholders (other than those who are required to abstain from voting under the Listing Rules and the applicable laws, rules and regulations) of the Share Consolidation and the Listing Committee of the Stock Exchange granting the listing of, and permission to deal in, the New Shares;

- (vi) the approval by the Shareholders (other than those who are required to abstain from voting under the Listing Rules and the applicable laws, rules and regulations) of (a) the Acquisition;
 (b) the issue of the Vendor CN;
 (c) the allotment and issue of the Vendor CN Conversion Shares;
 (d) the issue of the Promissory Note by Kingbox (and the Company as guarantor); and
 (e) all other transactions contemplated under the Agreement at a general meeting of the Company, in compliance with the requirements of the Listing Rules;
- (vii) the Listing Committee of the Stock Exchange granting the listing of, and permission to deal in, the Vendor CN Conversion Shares;
- (viii) approval by the Shareholders (other than those who are required to abstain from voting under the Listing Rules and the applicable laws, rules and regulations) of the Placing Agreement and the issue of the Placing CN and the Placing Shares and the allotment and issue of the Placing CN Conversion Shares;
- (ix) the Placing Agreement becoming unconditional (other than any requirement of the Agreement becoming unconditional) and not being terminated;
- (x) the compliance of any other requirements under the Listing Rules or otherwise of the Stock Exchange or other regulatory authorities which requires compliance at any time prior to Completion in relation to the transactions contemplated under the Agreement; and
- (xi) if applicable, the Bermuda Monetary Authority granting its permission to the issue of the Vendor CN and the Vendor CN Conversion Shares.

Kingbox may at its absolute discretion at any time waive any of the conditions, other than the conditions (v), (vi), (vii), (x) and (xi) above. Conditions (v), (vi), (vii), (x) and (xi) are not capable to being waived. If the conditions above are not fulfilled or waived (as the case may be) on or before the date falling 90 days after the date of the SGM (but in any event within 6 months after the date of the Agreement) or such other date as the Company and the Vendor may agree in writing, the rights and obligations of the parties under the Agreement shall lapse and be of no further effect except for antecedent breach.

As at the Latest Practicable Date, none of the conditions above has been fulfilled or waived.

If after fulfillment (or waiver, as the case may be) of all the above conditions, Kingbox shall fail to complete the Acquisition in accordance with the terms and conditions of the Agreement, the deposit of HK\$10 million paid by Kingbox and the interest accrued thereon shall be released to the Vendor and the Vendor shall have no further claim against Kingbox under the Agreement whatsoever.

If the Vendor shall fail to complete the Acquisition in accordance with the terms and conditions of the Agreement notwithstanding fulfillment (or waiver, as the case may be) of the above conditions, or if the Vendor shall be in breach of any terms, conditions or warranties of the Agreement entitling Kingbox to rescind or terminate the Agreement and Kingbox does by notice in writing to the Vendor rescind or terminate the Agreement, the deposit of HK\$10 million paid by Kingbox shall be returned to Kingbox together with all interests accrued thereon forthwith without prejudice to any other claims and remedies Kingbox may have under the Agreement whatsoever.

Adjustment to the Consideration

In the event that the condition referred to in (iii) above cannot be fulfilled and Kingbox shall in its absolute discretion decide to waive such condition, the Consideration shall be reduced by the following percentage:

$$A = \frac{B}{C}$$

where:

"A" is the percentage by which the Consideration is to be reduced;

"B" is the amount of the audited profits after tax of Century 21 HK for the year ended 31 March 2008; and

"C" is the aggregate amount of the audited profits after tax of each of Century 21 HK, Century 21 Property Agency and Century 21 Surveyors for the year ended 31 March 2008.

The amount of Consideration to be reduced as calculated above shall first be deducted from the face value of the Promissory Note is to be reduced to nil, the balance shall be deducted from the cash balance payable by Kingbox to the Vendor at Completion. Should the cash balance be reduced to nil, the balance shall be deducted from the principal amount of the Vendor CN.

Right of first refusal

The Vendor warranted that he is the sole legal and beneficial owner of Grand Rich, a company incorporated in the BVI, which holds the franchise right to use the brand name "Century 21" in Singapore (the "Singapore Franchise") similar to the arrangement under the Subfranchise Agreement, and that company(ies) wholly-owned or controlled by the Vendor is/are operating a property agency and related business under such brand name in Singapore (collectively, the "Singapore Business"). In consideration of Kingbox entering into the Agreement, the Vendor has granted Kingbox (which right may be exercisable by any nominee of Kingbox) the right of first refusal to purchase the same in the event that at any time within 5 years from the Completion Date, the Vendor decides or intends to dispose of his interest or shareholding in Grand Rich and/or any of the companies that operate the Singapore Business and/or Grand Rich decides or intends to dispose of the Singapore Franchise and/or any of the said companies decides or intends to dispose of the Singapore Business or any part thereof, such interest or shareholding shall be first offered to Kingbox on terms to be agreed. Kingbox shall have the right but not the obligation to accept such offer. Further announcement will be made by the Company where applicable in accordance with the requirements of the Listing Rules in the event the right of first refusal is exercised.

Completion

Completion shall take place on the Completion Date or at such other time or date as the Company and the Vendor may agree in writing.

Upon Completion, the Target Group will become wholly-owned subsidiaries of the Company and the financial results of the Target Group will be consolidated in the accounts of the Group. The Vendor will be appointed as an executive Director. The Company will make further announcement as regards the appointment of executive Director according to the Listing Rules as and when appropriate.

Principal terms of the Vendor CN

Aggregate principal amount:

HK\$130,000,000

Conversion price:

HK\$0.1375 per New Share, subject to usual anti-dilution adjustments in certain events such as share consolidation, share subdivision, capitalisation issue, capital distribution, rights issue and other equity or equity derivatives issues.

The initial conversion price of HK\$0.1375 represents:

- (i) a 25% premium over the theoretical price of HK\$0.11 per New Share (based on the closing price of the Existing Shares of HK\$0.022 on 29 April 2008 (being the last trading day for the Existing Shares prior to the date of the Agreement) and assuming the Share Consolidation has taken effect);
- (ii) a 25% premium over the theoretical average price of HK\$0.11 per New Share (based on the average closing price of the Existing Shares of HK\$0.022 for the five trading days up to and including 29 April 2008 and assuming the Share Consolidation has taken effect);
- (iii) an approximately 21.15% premium over the theoretical average price of HK\$0.1135 per New Share (based on the average closing price of the Existing Shares of HK\$0.0227 for the ten trading days up to and including 29 April 2008 and assuming the Share Consolidation has taken effect); and
- (iv) 10% premium over the theoretical price of HK\$0.125 per New Share (based on the closing price of the Existing Share of HK\$0.025 on the Latest Practicable Date and assuming the Share Consolidation has taken effect).

Interest rate:

2% per annum on the principal amount of the Vendor CN outstanding from time to time payable on the anniversaries of the date of issue of the Vendor CN and on the maturity date of the Vendor CN.

Maturity date:

The date falling on the day being the third anniversary of the date of issue of the Vendor CN or if that is not a business day, the first business day thereafter.

Redemption:

Unless previously converted, the Vendor CN shall be redeemed by the Company at its principal amount outstanding on the maturity date.

Transferability:

The Vendor CN or any part(s) thereof (in amount of HK\$1,000,000 or integral multiples thereof) may be assigned or transferred to any third party, but may not be assigned or transferred to any company or other person which is a connected person of the Company without the prior written consent of the Company. Any assignment and transfer of the Vendor CN is subject to (i) (where required) the approvals, requirements and any other provisions of or under the Stock Exchange or the Listing Rules and all applicable laws and regulations; and (ii) the approval of the Independent Shareholders in a general meeting of the Company (if so required under the Listing Rules) if such assignment or transfer is made to the connected person of the Company.

Conversion rights and conversion period:

The holders of the Vendor CN shall have the right to convert the whole or any part of the outstanding principal amount of the Vendor CN into New Shares at any time from the 15th day after the date of issue up to and including the date which is 15 days prior to the maturity date of the Vendor CN at the initial conversion price of HK\$0.1375 per New Share, subject to adjustment.

Conversion shares and restriction on conversion:

Upon full conversion of the Vendor CN at the initial conversion price of HK\$0.1375 per New Share (subject to adjustment), an aggregate of 945,454,545 New Shares will be issued, representing approximately (i) 75.54% of the existing issued share capital of Company (assuming the Share Consolidation has taken effect); (ii) 43.03% of the issued share capital of Company as enlarged by the issue of the Vendor CN Conversion Shares; and (iii) 28.44% of the issued share capital of Company as enlarged by the issue of the Vendor CN Conversion Shares, the Placing CN Conversion Shares and the Placing Shares (assuming Placing CN with total principal value of HK\$100,000,000 and 400,000,000 Placing Shares are issued).

The holders of the Vendor CN shall not exercise any conversion right attaching to the Vendor CN or to such an extent that results or will result in (i) the holder of the Vendor CN and parties acting in concert with it (within the meaning under the Takeovers Code) beneficially holding more than 29% (or such percentage as may from time to time be specified in the Takeovers Code as being the level for triggering a mandatory general offer) of the then enlarged issued share capital of the Company at the relevant date of conversion of the relevant Vendor CN; or (ii) the Company in breach of any provision of the Listing Rules, including the requirement to maintain the prescribed minimum percentage (currently being 25%) of the issued share capital of the Company held by the public (as defined in the Listing Rules), unless prior approval or waiver has been obtained from the Stock Exchange.

Voting: Holder(s) of the Vendor CN shall not be entitled to receive notices of,

attend or vote at any meetings of the Company by reason only of it

being the holders of the Vendor CN.

Listing: No application will be made for the listing of the Vendor CN on the

Stock Exchange or any other stock exchange. An application will be made for the listing of and permission to deal in the Vendor CN Conversion Shares to be issued as a result of the exercise of the

conversion rights attaching to the Vendor CN.

Ranking: The Vendor CN Conversion Shares will rank pari passu in all respects

with all the New Shares in issue at the date on which the conversion

rights attaching to the Vendor CN are exercised.

Lock-up

The Vendor will at Completion undertake to the Company that he (or his nominee(s)) will not, without the prior consent of the Company, transfer, sell, assign, charge, mortgage or otherwise encumber or dispose of or in any other way deal with the Vendor CN or the Vendor CN Conversion Shares (should the Vendor CN be converted), any part thereof or any interest therein or enter into any agreement to do any of the aforesaid within one year from Completion.

Principal terms of the Promissory Note

The Promissory Note shall be issued by Kingbox to the Vendor or its nominee at Completion as part of the Consideration and the Company shall join in to execute the Promissory Note as the guarantor of Kingbox. The principal terms of the Promissory Note are as follows:—

Principal sum: HK\$100,000,000

Repayment: The principal sum shall be repaid in full on the last day of the

eighteenth (18) month immediately after the date of issue of the

Promissory Note

Interest: 3% per annum, commencing from the date of issue of the Promissory

Note and shall be paid annually and on its maturity

Prepayment: The Company may prepay all or part (amount of any partial

prepayment shall be at least HK\$500,000 and all other sums, if any, then due and payable under the Promissory Note shall have been paid) of the principal sum on or before the due date for repayment by giving not less than 7 days' prior written notice to the holder of the Promissory

Note specifying the amount and the date of prepayment

Listing: No application will be made for a listing of the Promissory Note on

the Stock Exchange or any other stock exchange

Transfer:

Holders of the Promissory Note may at any time assign or transfer all or any part (in an integral multiple of HK\$500,000 or, where the outstanding principal amount of the Promissory Note is less than HK\$500,000, the entirety) of its rights, title, benefits and interest in, to or under the Promissory Note to a third party (whether the third party is a connected person (as that term is defined in the Listing Rules) of the Company or not). Any assignment and transfer of the Promissory Note is subject to (where required) the approvals, requirements and any other provisions of or under the Stock Exchange or the Listing Rules and all applicable laws and regulations.

In the event that the Promissory Note is transferred to a connected person of the Company, the Company shall comply with the applicable requirements of Chapter 14A of the Listing Rules.

The terms of the Promissory Note have been arrived at based on arm's length negotiations between the Company and the Vendor. The Directors consider that the terms of the Promissory Note, including the interest rate, are fair and reasonable.

Information on the Target Group

The business of the Target Group was founded by the Vendor in 1993. Under the Subfranchise Agreement, Century 21 HK has been granted the exclusive perpetual right to sublicense certain Century 21 marks and to grant Century 21 franchises to licensed real estate brokers and to use the Century 21 system developed by Century 21 US for the establishment, development and operation of real estate brokerages offices in Hong Kong and Macau. Century 21 HK has entered into agreement with Century 21 Agency and Century 21 Surveyors respectively for franchise operation in Hong Kong. Century 21 US is the original franchisor of the world's largest residential real estate sales organisation, with more than 8,400 independently owned and operated franchised broker offices in over 58 countries and territories worldwide. Century 21 US has designed and developed standardised signs, making use of a logo type insignia, business cards, stationery, business forms, office procedure manuals, centralised advertising programs, sales training programs and personnel management and control system. Century 21 HK has been granted the right of use in Hong Kong and Macau of the said system under the Subfranchise Agreement. Century 21 AP (being the ultimate assignee of the rights of the franchisor under the Subfranchise Agreement as at the Latest Practicable Date) has the option/right to purchase Century 21 HK's rights under the Subfranchise Agreement during the last 12 months of the 15th year of the Subfranchise Agreement. It is a condition precedent to Completion that the aforesaid option/right be unconditionally withdrawn, waived or cancelled by Century 21 AP in writing. Please refer to the paragraphs headed "Conditions of the Agreement" and "Adjustment to the Consideration" above.

Century 21 AP is entitled to exercise its right to repurchase Century 21 HK if there is any change in control of Century 21 HK.

In the event that Century 21 AP has decided to exercise its option/rights to purchase Century 21 HK, like other franchisees in the region, Century 21 Agency and Century 21 Surveyors, are entitled to continue to operate under their respective franchise arrangement with Century 21 HK and renegotiate the such arrangement with Century 21 HK or its successor upon expiry of the existing franchise term in year 2013 to 2027 (subject to renewal).

The management of the Company believe that the exercise of such right by Century 21 AP could not be foreseen. Even noted that there is the risk of the exercise of such right by Century 21 AP, the management of the Company believe that given the business experience and track record of the Vendor and the Century 21 Agency and Century 21 Surveyors, the business of Century 21 Agency and Century 21 Surveyors would not be affected adversely.

Consecutive Profits, Pacific Pointer, Real Clever and Century Profit are investment holding companies and are neither engaged in any business nor holding any assets other than the shares in Century 21 HK, Century 21 Property Agency and Century 21 Surveyors which are the three principal operating subsidiaries of the Target Group. Century 21 Macau is currently dormant and has not commenced any operations.

Century 21 HK is principally engaged in the provision of franchise, consultancy and property agency services in Hong Kong and Macau. Century 21 Property Agency is principally engaged in the provision of property agency services in Hong Kong and Macau and Century 21 Surveyors is principally engaged in the provision of surveying, property project consulting service, property valuation, property agency services, aution and tendering in Hong Kong, Macau, Mainland China and other Asian Countries, namely Singapore. Century 21 Surveyors has established its China division in 2000 with a dedicated team of staff to provide real estate relating services namely project planning, consultancy, investment and corporate relocation services in Guangzhou and Beijing. The Target Group at present operates over 120 (including 4 owned by the Target Group) licensed estate agencies in Hong Kong and Macau. The Target Group is in its early expansion stage and is building up critical number of franchisees and self-owned agency in Hong Kong and Macau. The table below sets out the financial information of Century 21 HK, Century 21 Property Agency, Century 21 Surveyors, Consecutive Profits, Century Profit, Real Clever, Pacific Pointer and Century 21 Macau:

	Century 21 HK (HK\$'000) (Audited)	Century 21 Property Agency (HK\$'000) (Audited)	Century 21 Surveyors (HK\$'000) (Audited)	Consecutive Profits (HK\$) (Audited)	Century Profit (HK\$) (Audited)	Real Clever (HK\$) (Audited)	Pacific Pointer (HK\$'000) (Audited)	Century 21 Macau (MOP'000) (Audited)
Profits before tax								
— year ended 31 March 2006	369.6	1,508.1	2,096.9	_	_	_	800.0	_
— year ended 31 March 2007	378.0	963.5	839.0	_	_	_	_	_
— year ended 31 March 2008	2,457.0	11,641.7	10,881.6	_	_	_	_	_
Profits after tax								
— year ended 31 March 2006	305.0	1,245.2	1,973.3	_	_	_	800.0	_
— year ended 31 March 2007	311.0	805.8	190.5	_	_	_	_	_
— year ended 31 March 2008	2,024.0	9,640.6	8,978.0	_	_	_	_	_
Net asset (liabilities) value								
— as at 31 March 2007	3,816.4	2,161.9	(2,211.4)	78	7.8	7.8	800.0	30.0
— as at 31 March 2008	5,850.0	11,802.5	6,766.6	78	7.8	7.8	800.0	30.0

As part of its due diligence on the Target Group, the Company has engaged an independent professional valuer, BMI Appraisals Limited, to perform a valuation on the Target Group. The valuation of the Target Group based on market approach as at 30 April 2008 as valued by BMI Appraisals Limited was HK\$465 million. The valuation is set out in Appendix X to this circular.

Information on Century 21 HK

Set out below is the summary of the financial data of Century 21 HK extracted from the accountants' report contained in Appendix V to this circular.

Financial and business performance

	Year ended 31 March			
	2006	2007	2008	
	HK\$'000	HK\$'000	HK\$'000	
	(audited)	(audited)	(audited)	
Results				
Revenue	7,207	6,201	5,856	
Profit before tax	370	378	2,457	
Profit for the year	305	311	2,024	
	As at 31 March			
	2006	2007	2008	
	HK\$'000	HK\$'000	HK\$'000	
	(audited)	(audited)	(audited)	
Assets and liabilities				
Non-current assets	837	485	184	
Current assets	6,043	6,501	8,648	
Current liabilities	3,358	3,165	2,992	
Non-current liabilities	17	5	_	
Net assets	3,505	3,816	5,840	

Year ended 31 March 2006

Turnover for the year reached approximately HK\$7,207,000 with profit before tax of approximately HK\$370,000. The turnover combined primarily the project management fee income and franchise service fee income. Other income included the consultancy fee income, training fee income, advertising fee income, referral fee income and sundry income. The operating expenses amounted to approximately HK\$9,897,000. Century 21 HK achieved net profit of approximately HK\$305,000 for the year.

Year ended 31 March 2007

Turnover for the year reached approximately HK\$6,201,000, representing a decrease of approximately 14.0% compared to 2006. The decrease in turnover was attributed to decrease in project management fee which was due to the shift of business to Century 21 Surveyors for the primary market segment. As a result, the project management fee income shrank by approximately 29.2% for the year. The other income also decreased by approximately 29.8% compared to 2006 as a result of the significant decrease of referral fee income during the year. The referral fee represents the income received from the referral of mortgage loans to relevant licensed financial institutions and such income has decreased by approximately 44.4% compared to 2006. The referral business was highly related to the business volume of Century 21 Property Agency.

As a result of the decrease in turnover and other income, the other operating expenses which included project management expenses and referral fee expenses dropped by approximately HK\$1,529,000 compared to 2006. In summary, Century 21 HK achieved profit before tax of approximately HK\$378,000 and net profit of approximately HK\$311,000 for the year, representing an increase of approximately 2.2% and 2.0% respectively over the previous year.

Year ended 31 March 2008

Turnover for the year reached approximately HK\$5,856,000, representing a decrease of approximately 5.6% compared to 2007. During the year, the project management fee income continued to decrease and amounted to approximately HK\$2,059,000, representing a decrease of approximately 25.3% compared with the same period in 2007. However, the other income recorded a significant growth during the period and amounted to approximately HK\$3,522,000 in 2007, representing an increase of approximately 64.0% compared to 2007. The increase in other income was due to the increase in the referral business which recorded a growth rate of approximately 111.1% over 2007 as a result of the rebound of the real estate market in 2007.

As a result of better allocation of resources and costs control, the other operating expenses amounted to approximately HK\$4,924,000, representing a decrease of approximately 6.7% compared to 2007. The employee benefit expenses also decreased from approximately HK\$2,277,000 in 2007 to approximately HK\$1,643,000 in 2008, representing a decrease of approximately 27.8% compared to 2007. For better costs control, Century 21 HK also leased another office which saved approximately HK\$500,000 for the company during the year. For the financial year ended 2008, Century 21 HK achieved profit before tax of approximately HK\$2,457,000 and net profit of approximately HK\$2,024,000, representing an increase of approximately 550.0% and 550.8% respectively over the previous year.

Financial resources and liquidity

Century 21 HK's capital structure as at 31 March 2008 consisted of shareholders' equity of approximately HK\$5,840,000, compared to shareholders' equity of approximately HK\$3,816,000 as at 31 March 2007 and shareholders' equity of approximately HK\$3,505,000 as at 31 March 2006. The trade and other payables, which primarily comprised deposits received, amounted to approximately HK\$2,483,000, HK\$2,475,000 and HK\$2,599,000 as at 31 March 2006, 2007 and 2008, respectively. There was no bank borrowings as at 31 March 2006, 2007 and 2008. As at 31 March 2006, 2007 and 2008, the obligation under finance lease was approximately HK\$29,000, HK\$17,000 and HK\$5,000 respectively which was secured by Century 21 HK's equipments. As at 31 March 2006, 2007 and 2008, the gearing ratios (calculated as total borrowings divided by total equity) were approximately 0.8%, 0.4% and 0.1% respectively.

As at 31 March 2006 and 2007, Century 21 HK's current assets were approximately HK\$6,043,000 and HK\$6,501,000 respectively. As at 31 March 2008, Century 21 HK's current assets amounted to approximately HK\$8,648,000, representing an increase of approximately 33.0% over those as at 31 March 2007. The growth was due to the increase in turnover, which resulted in an increase in ending cash balance. During the period, Century 21 HK generated cash from operating activities of approximately HK\$3,077,000.

As at 31 March 2006 and 2007, Century 21 HK's current liabilities were approximately HK\$3,358,000 and HK\$3,165,000 respectively. As at 31 March 2008, Century 21 HK's current liabilities amounted to approximately HK\$2,992,000, representing a decrease of approximately 5.5% compared to those as at 31 March 2007. The decrease was due to the repayment of amount due to a director. Century 21 HK had no contingent liabilities as at 31 March 2006, 2007 and 2008. As at 31 March 2006, 2007 and 2008, the current ratios (calculated as current assets divided by current liabilities) of Century 21 HK were approximately 1.8, 2.1 and 2.9 and were considered to be healthy.

Cash and cash equivalents

As at 31 March 2008, Century 21 HK had cash and cash equivalents of approximately HK\$3,377,000.

Investments

As at 31 March 2008, Century 21 HK did not have any material investments.

Foreign currency exposure

Century 21 HK's businesses are primarily transacted in Hong Kong dollars and there is no foreign currency risk exposure.

Number of employees and remuneration policies

As at each of 31 March 2006, 2007 and 2008, Century 21 HK had headcounts of 14, 13 and 11 respectively. Total salaries and allowances incurred during the years ended 31 March 2006, 2007 and 2008 were approximately HK\$2,647,000, HK\$2,277,000 and HK\$1,643,000 respectively.

Material acquisitions and disposals of subsidiaries and associated companies

During the financial years as discussed above, there were no material acquisitions and disposals of subsidiaries and associated companies by Century 21 HK.

Prospects of Century 21 HK

Given the brand name of Century 21 HK, established presence in the market, strong international customer network, the Directors consider that the prospects of Century 21 HK is positive. It is expected that Century 21 HK will continue to increase the number of sub-franchisees in Hong Kong and expand its presence in Macau.

Information on Century 21 Property Agency

Set out below is the summary of the financial data of Century 21 Property Agency extracted from the accountants' report contained in Appendix VI to this circular.

Financial and business performance

	Year ended 31 March			
	2006	2007	2008	
	HK\$'000	HK\$'000	HK\$'000	
	(audited)	(audited)	(audited)	
Results				
Revenue	29,171	17,240	28,435	
Profit before tax	1,508	964	11,642	
Profit for the year	1,245	806	9,641	
	As at 31 March			
	2006	2007	2008	
	HK\$'000	HK\$'000	HK\$'000	
	(audited)	(audited)	(audited)	
Assets and liabilities				
Non-current assets	586	192	532	
Current assets	6,955	8,798	17,763	
Current liabilities	6,175	6,828	6,492	
Non-current liabilities	10	_	_	
Net assets	1,356	2,162	11,803	

Year ended 31 March 2006

Turnover for the year reached approximately HK\$29,171,000 with profit before tax of approximately HK\$1,508,000. The turnover represents income from the provision of property agency services in Hong Kong. The operating expenses amounted to approximately HK\$29,115,000. Century 21 Property Agency achieved net profit of approximately HK\$1,245,000 for the year.

Year ended 31 March 2007

Turnover for the year reached approximately HK\$17,240,000, representing a decrease of approximately 40.9% compared to the same period in 2006. The decrease in turnover was attributed to the decrease of branches from 8 in 2006 to 4 in 2007. The other income remained stable and recorded a slight increase of approximately 5.6% over 2006.

As a result of the decrease in turnover, the commission expenses dropped from approximately HK\$8,817,000 to approximately HK\$3,759,000 in 2007, representing a decrease of approximately 57.4%. As a result of the decrease in number of branches, other operating expenses also decreased and amounted to approximately HK\$7,176,000, representing a decrease of approximately 33.2% compared to the same period in 2006. During the year, Century 21 Property Agency achieved profit before tax of approximately HK\$964,000 and net profit of approximately HK\$806,000, representing a decrease of approximately 36.1% and 35.3% respectively compared to the same period in 2006.

Year ended 31 March 2008

Turnover for the year reached approximately HK\$28,435,000, representing an increase of approximately 64.9% compared to the same period in 2007. The surge in turnover was primarily due to the boom of the secondary property market in Hong Kong during the period. However, other income has recorded a decrease and amounted to approximately HK\$492,000, representing a decrease of 68.0% compared to the same period in 2007.

As a result of more direct dial-in customers, less commission was paid to the agents from Century 21 Property Agency and commission expenses recorded a less significant growth relative to the increase in turnover and amounted to approximately HK\$4,577,000, representing an increase of 21.8% compared to the same period in 2007. The other operating expenses amounted to approximately HK\$6,460,000, representing a decrease of 10.0% compared to the same period in 2007. This was due to the decrease in the number of branches during the previous period.

Financial resources and liquidity

Century 21 Property Agency's capital structure as at 31 March 2008 consisted of shareholders' equity of approximately HK\$11,803,000, compared to shareholders' equity of approximately HK\$2,162,000 as at 31 March 2007 and shareholders' equity of approximately HK\$1,356,000 as at 31 March 2006. The bank overdrafts as at 31 March 2006, 2007 and 2008 were approximately HK\$627,000, HK\$84,000 and nil; and the bank loans (short term bearing interest rates of 1% below prime rate of the lending bank) as at 31 March 2006, 2007 and 2008 were approximately nil, HK\$2,000,000 and HK\$2,000,000. As at 31 March 2006, no gearing ratio was applicable as there was no borrowing. The gearing ratios (calculated as total borrowings divided by total equity) as at 31 March 2007 and 2008 were approximately 92.5% and 16.9% respectively. As at 31 March 2006, 2007 and 2008, Century 21 Property Agency did not have any charge on assets.

As at 31 March 2006 and 2007, Century 21 Property Agency's current assets were approximately HK\$6,955,000 and HK\$8,798,000, respectively. As at 31 March 2008, Century 21 Property Agency's current assets amounted to approximately HK\$17,763,000, representing an increase of approximately 101.9% over those as at 31 March 2007. The growth was due to the significant increase in turnover, which also resulted in an increase in ending cash balance. During the period, Century 21 Property Agency generated cash from operating activities of approximately HK\$8,502,000.

As at 31 March 2006 and 2007, Century 21 Property Agency's current liabilities were approximately HK\$6,175,000 and HK\$6,828,000 respectively. As at 31 March 2008, Century 21 Property Agency's current liabilities amounted to approximately HK\$6,492,000, representing a decrease of approximately 4.9% compared to those as at 31 March 2007. The decrease was due to the repayment of amount due to a related party. Century 21 Property Agency had no contingent liabilities as at 31 March 2006, 2007 and 2008. As at 31 March 2006, 2007 and 2008, the current ratios (calculated as current assets divided by current liabilities) of Century 21 Property Agency were approximately 1.1, 1.3 and 2.7 which were considered healthy.

Cash and cash equivalents

As at 31 March 2008, Century 21 Property Agency had cash and cash equivalents of approximately HK\$1,121,000.

Investments

As at 31 March 2008, Century 21 Property Agency did not have any material investments.

Foreign currency exposure

Century 21 Property Agency's businesses are primarily transacted in Hong Kong dollars and there is no foreign currency risk exposure.

Number of employees and remuneration policies

As at each of 31 March 2006, 2007 and 2008, Century 21 Property Agency had headcounts of 107, 58 and 52 respectively. Total staff costs incurred during the years ended 31 March 2006, 2007 and 2008 were approximately HK\$9,325,000, HK\$6,620,000 and HK\$6,022,000 respectively.

Material acquisitions and disposals of subsidiaries and associated companies

During the financial years as discussed above, there were no material acquisitions and disposals of subsidiaries and associated companies by Century 21 Property Agency.

Prospects of Century 21 Property Agency

Given that the property market sentiment in Hong Kong has improved significantly since the second half of 2007, Century 21 Property Agency believes that direct dial-in customers will increase constantly. In this regard, Century 21 Property Agency will actively seek good locations to open new branches in Hong Kong to capture market growth potential.

Information on Century 21 Surveyors

Set out below is the summary of the financial data of Century 21 Surveyors extracted from the accountants' report contained in Appendix VII to this circular.

Financial and business performance

	Year ended 31 March			
	2006	2007	2008	
	HK\$'000	HK\$'000	HK\$'000	
	(audited)	(audited)	(audited)	
Results				
Revenue	28,120	42,489	54,629	
Profit before tax	2,097	839	10,882	
Profit for the year	1,973	191	8,978	
	As at 31 March			
	2006	2007	2008	
	HK\$'000	HK\$'000	HK\$'000	
	(audited)	(audited)	(audited)	
Assets and liabilities				
Non-current assets	12	3	53	
Current assets	7,306	23,248	34,450	
Current liabilities	9,720	25,462	27,736	
Non-current liabilities	_	_	_	
Net assets/(liabilities)	(2,402)	(2,211)	6,767	

Year ended 31 March 2006

Turnover for the year reached approximately HK\$28,120,000 with profit before tax of approximately HK\$2,097,000. The turnover combined provision of surveying fee income and property agency service fee income. Other income included consultancy fee income, referral fee income, bank interest income, administrative fee income and sundry income. The operating expenses amounted to approximately HK\$26,926,000. Century 21 Surveyors achieved net profit of approximately HK\$1,973,000 for the year.

Year ended 31 March 2007

Turnover for the year reached approximately HK\$42,489,000, representing an increase of approximately 51.1% compared to 2006. The increase in turnover was attributed to the increase in rendering of service which was due to the shift of business from Century 21 HK in the primary market segment and additional business secured from the major developers. The other income recorded a slight increase of approximately 1.4% compared to 2006.

As a result of the increase in turnover and other income, the operating expenses which included commission expenses, employee benefit expenses, depreciation and other operating expenses increased by approximately HK\$15,640,000 compared to 2006. In particular, commission expenses in 2007 recorded an enormous increase of approximately 90.6% compared to 2006. Such increase was due to more incentive in the form of rebate was given to the customers while Century 21 Surveyors expanded its presence in the primary market. In summary, Century 21 Surveyors achieved profit before tax of approximately HK\$839,000 and net profit of approximately HK\$191,000 for the year, representing a decrease of approximately 60.0% and 90.3% respectively over the previous year.

Year ended 31 March 2008

Turnover for the year reached approximately HK\$54,629,000, representing an increase of approximately 28.6% compared to 2007. The increase in turnover was due to the additional businesses secured from the major developers compared with the same period in 2007. The other income recorded a slight decrease of approximately 1.3% compared to 2007.

As a result of the increase in turnover and other income, the operating expenses which included commission expenses, employee benefit expenses, depreciation and other operating expenses increased by approximately HK\$2,085,000, representing an increase of approximately 4.9% compared to 2007. For the financial year ended 2008, Century 21 Surveyors achieved profit before tax of approximately HK\$10,882,000 and net profit of approximately HK\$8,978,000, representing an increase of approximately 1,197.0% and 4,600.5% respectively over the previous year.

Financial resources and liquidity

Century 21 Surveyors's capital structure as at 31 March 2008 consisted of shareholders' equity of approximately HK\$6,767,000, compared to shareholders' equity of approximately HK\$2,211,000 as at 31 March 2007 and shareholders' equity of approximately HK\$2,402,000 as at 31 March 2006. The trade and other payables, which primarily comprised commission payable, amounted to approximately HK\$5,349,000, HK\$18,642,000 and HK\$20,097,000 as at 31 March 2006, 2007 and 2008 respectively. There were no bank borrowings as at 31 March 2006, 2007 and 2008 and therefore no gearing ratios were applicable. The amount due to directors amounted to approximately HK\$48,000, HK\$60,000 and HK\$87,000 as at 31 March 2006, 2007 and 2008 respectively and the amount due to related companies amounted to approximately HK\$4,163,000, HK\$6,440,000 and HK\$5,753,000 respectively. As at 31 March 2006, 2007 and 2008, Century 21 Surveyors did not have any charge on assets.

As at 31 March 2006 and 2007, Century 21 Surveyors's current assets were approximately HK\$7,306,000 and HK\$23,248,000 respectively. As at 31 March 2008, Century 21 Surveyors's current assets amounted to approximately HK\$34,450,000, representing an increase of approximately 48.2% over those as at 31 March 2007. The growth was due to the increase in turnover, which resulted in an increase in ending cash balance. During the period, Century 21 Surveyors generated cash from operating activities of approximately HK\$7,950,000.

As at 31 March 2006 and 2007, Century 21 Surveyors's current liabilities were approximately HK\$9,720,000 and HK\$25,462,000 respectively. As at 31 March 2008, Century 21 Surveyors's current liabilities amounted to approximately HK\$27,736,000, representing an increase of approximately 8.9% compared to those as at 31 March 2007. The increase was due to the increase in the trade and other payables. Century 21 Surveyors had no contingent liabilities as at 31 March 2006, 2007 and 2008. As at 31 March 2006, 2007 and 2008, the current ratios (calculated as current assets divided by current liabilities) of Century 21 Surveyors were approximately 0.8, 0.9 and 1.2 and are considered to be maintained at healthy levels.

Cash and cash equivalents

As at 31 March 2008, Century 21 Surveyors had cash and cash equivalents of approximately HK\$8,366,000.

Investments

As at 31 March 2008, Century 21 Surveyors did not have any material investments.

Foreign currency exposure

Century 21 Surveyors' businesses are primarily transacted in Hong Kong dollars and there is no foreign currency risk exposure.

Number of employees and remuneration policies

As at each of 31 March 2006, 2007 and 2008, Century 21 Surveyors had head counts of 61, 44 and 43 respectively. Total staff costs incurred during the years ended 31 March 2006, 2007 and 2008 were approximately HK\$5,554,000, HK\$4,995,000 and HK\$4,840,000 respectively.

Material acquisitions and disposals of subsidiaries and associated companies

During the financial years as discussed above, there were no material acquisitions and disposals of subsidiaries and associated companies by Century 21 Surveyors.

Prospect of Century 21 Surveyors

Leveraged on the close relationship with developers and its strategic partners, Century 21 China Real Estate and other regional Century 21 franchises, Century 21 Surveyors has and will continue to be benefited from this close alliance and gain buoyance in the fast growing China economy.

In the future, Century 21 Surveyors will continue its existing business on the provision of surveying, property project consulting service, property valuation, property agency services, aution and tendering.

Information on Consecutive Profits

Consecutive Profits is a limited liability company incorporated in the British Virgin Islands on 18 May 2001 with an authorized share capital of 50,000 ordinary shares of US\$1 each.

Consecutive Profits is an investment holding company and has not carried on any business and has no material asset or material liability save for its holding of the entire equity interest in Century Profit and 82.5% equity interest in Century 21 HK. In the future, Consecutive Profits will continue its investment on holding interests in Century Profit and Century 21 HK. Please refer to the paragraphs headed "Information on Century Profit" below and "Information on Century 21 HK" above for more details on Century Profit and Century 21 HK, respectively.

Information on Century Profit

Century Profit is a limited liability company incorporated in the British Virgin Islands on 26 July 2001 with an authorized share capital of 50,000 ordinary shares of US\$1 each.

Century Profit is an investment holding company and has not carried on any business and has no material asset or material liability save for its holding of 12.5% equity interest in Century 21 HK. In the future, Century Profit will continue its investment on holding interests in Century 21 HK. Please refer to the paragraph headed "Information on Century 21 HK" above for more detail on Century 21 HK.

Information on Real Clever

Real Clever is a limited liability company incorporated in the British Virgin Islands on 2 January 2002 with an authorized share capital of 50,000 ordinary shares of US\$1 each.

Real Clever is an investment holding company and has not carried on any business and has no material asset or material liability save for its holding of 80% equity interest in Century 21 Surveyors and 50% equity interest in Century 21 Property Agency. In the future, Real Clever will continue its investment on holding interests in Century 21 Surveyors and Century 21 Property Agency. Please refer to the paragraphs headed "Information on Century 21 Surveyors" and "Information on Century 21 Property Agency" above for more details on Century 21 Surveyors and Century 21 Property Agency, respectively.

Information on Pacific Pointer

Pacific Pointer is a limited liability company incorporated in the British Virgin Islands on 8 April 1998 with an authorized share capital of 50,000 ordinary shares of US\$1 each.

Pacific Pointer is an investment holding company. As at 31 March 2006, 2007 and 2008, the amounts due from a shareholder were HK\$800,000. Save for the above and its holding of 50% equity interest in Century 21 Property Agency and 20% equity interest in Century 21 Surveyors, Pacific Pointer has not carried on any business and has no material asset or material liability. In the future, Pacific Pointer will continue its investment on holding interests in Century 21 Property Agency and Century 21 Surveyors. Please refer to the paragraphs headed "Information on Century 21 Property Agency" and "Information on Century 21 Surveyors" above for more details on Century 21 Property Agency and Century 21 Surveyors, respectively.

Information on Century 21 Macau

Century 21 Macau is a limited liability company incorporated in Macau on 11 August 2005 with an authorized share capital of MOP 30,000 comprising 2 shares.

Century 21 Macau has not commenced operations since its date of incorporation to 31 March 2008, and its sole asset at 31 March 2006, 2007 and 2008 represented cash balance of MOP 30,000.

THE PLACING

On 30 April 2008, the Company and the Placing Agent entered into the Placing Agreement pursuant to which the Placing Agent shall procure, on a best effort basis, subscribers for (i) the Placing CNs with aggregate principal amount up to HK\$100,000,000; and (ii) up to 400,000,000 Placing Shares.

Date of the Placing Agreement

30 April 2008 (as supplemented on 6 May 2008)

Parties

- (i) the Company, as issuer; and
- (ii) the Placing Agent.

The Placing Agent is a corporation deemed licensed to carry on regulated activities 1, 4, 6 and 9 of the SFO. To the best of the Directors' knowledge, information and belief, the Placing Agent and its ultimate beneficial owners are third parties independent of the Company and its connected persons.

Securities to be placed

Subject to fulfilment of the conditions precedent to the Placing Agreement, the Placing Agent agrees to procure, on a best effort basis, subscribers to subscribe (i) up to HK\$100,000,000 principal amount of the Placing CN; and (ii) up to 400,000,000 Placing Shares at a price of HK\$0.125 per Placing Share.

Placees

The Placing Agent undertakes to use its best endeavours to procure not less than 6 individual, institutional and/or other professional investors for each of the Placing Shares and the Placing CN. The Placing Agent shall use all reasonable endeavours to ensure that the placees for the Placing Shares or the Placing CN and their respective ultimate beneficial owners shall be third parties independent of and not connected with or acting in concert with the Company or its connected persons. None of the placees for the Placing Shares or Placing CN and their respective concert parties shall become a substantial shareholder of the Company as a result of the subscription of the Placing Shares and/or the exercise of the conversion rights attached to the Placing CN.

Placing commission

2.5% of the aggregate principal amount of the Placing CN and subscription price for the Placing Shares for which the Placing Agent has procured subscribers to subscribe.

Conditions of the Placing Agreement

The obligations of the parties in relation to the Placing of the Placing CN and the Placing Shares under the Placing Agreement are conditional upon:

- (i) the passing of the ordinary resolutions by the Shareholders at the SGM approving (a) the Share Consolidation; and (b) the Placing, the issue and allotment of the Placing Shares and the creation and issue of the Placing CN under the Placing and the issue and allotment of the Placing CN Conversion Shares pursuant to the terms of the Placing Agreement;
- (ii) the Listing Committee of the Stock Exchange agreeing to grant the listing of, and permission to deal in, the New Shares, the Placing CN Conversion Shares and the Placing Shares;
- (iii) the compliance of any other requirements under the Listing Rules and the Takeovers Code or otherwise of the Stock Exchange and the Securities and Futures Commission of Hong Kong which requires compliance in relation to the Placing, the issue of the Placing Shares, the issue of the Placing CN and the Placing CN Conversion Shares;
- (iv) the Share Consolidation becoming effective in all respects in accordance with the Companies Act of Bermuda;
- (v) the Agreement becoming unconditional (other than any requirement of the Placing Agreement becoming unconditional) and not being terminated;
- (vi) (where required) the Bermuda Monetary Authority granting its permission to the issue of the Placing Shares and the Placing CN and the issue and allotment of the Placing CN Conversion Shares; and
- (vii) the obtaining of all consents from any relevant persons which are necessary or desirable in connection with the Placing and the issue of the Placing Shares and the Placing CN (and, where such consents are given subject to conditions, such conditions are on terms as may be reasonably acceptable to the Placing Agent and the Company).

If the above conditions precedent are not fulfilled within 90 days after the date of the SGM or 180 days of the date of the Placing Agreement, whichever is earlier, the Placing Agreement shall lapse and be terminated and all rights, obligations and liabilities of all parties hereunder in relation to the Placing shall cease and determine and no party shall have any claim against the other under the Placing Agreement except for antecedent breaches.

Completion of the Placing shall take place on the 5th business day after the date of fulfillment of the conditions of the Placing Agreement.

Principal terms of the Placing CN

Except for the aggregate principal amount to be issued, the Placing CNs and the Vendor CNs have identical terms and constitute securities within the same class.

Assuming Placing CNs with aggregate principal amount of HK\$100,000,000 are issued and upon exercise in full of the conversion rights attaching to the Placing CNs at the initial conversion price of HK\$0.1375 per New Share, a total of 727,272,727 New Shares will fall to be issued. Assuming the Share Consolidation has taken effect, the Placing CN Conversion Shares represent 58.11% of the existing issued share capital of the Company, 36.75% of the issued share capital of the Company as enlarged by the issue of the Placing CN Conversion Shares, and 21.88% of the issued share capital of the Company as enlarged by the issue of the Vendor CN Conversion Shares, the Placing CN Conversion Shares and the Placing Shares.

Comparison of the subscription price for the Placing Shares

The subscription price of HK\$0.125 per Placing Share:

- (i) represents an approximately 13.64% premium over the theoretical price of HK\$0.11 per New Share (based on the closing price of the Existing Shares of HK\$0.022 on 29 April 2008 (being the last trading day for the Existing Shares prior to the date of the Agreement) and assuming the Share Consolidation has taken effect);
- (ii) represents an approximately 13.64% premium over the theoretical average price of HK\$0.11 per New Share (based on the average closing price of the Existing Shares of HK\$0.022 for the five trading days up to and including 29 April 2008 and assuming the Share Consolidation has taken effect);
- (iii) represents an approximately 10.13% premium over the theoretical average price of HK\$0.1135 per New Share (based on the average closing price of the Existing Shares of HK\$0.0227 for the ten trading days up to and including 29 April 2008 and assuming the Share Consolidation has taken effect); and
- (iv) equal to the theoretical price of HK\$0.125 per New Share (based on the closing price of the Existing Shares of HK\$0.025 on the Latest Practicable Date and assuming the Share Consolidation has taken effect).

APPLICATION FOR LISTING

Application will be made by the Company to the Stock Exchange for the granting of the listing of and permission to deal in the Vendor CN Conversion Shares, the Placing CN Conversion Shares and the Placing Shares.

SHAREHOLDING STRUCTURES

The following chart depicts the effects of (i) the Share Consolidation; (ii) completion of the Placing of 400,000,000 Placing Shares; (iii) the exercise in full of the conversion rights attached to the Vendor CN and the completion of the Placing of 400,000,000 Placing Shares; (iv) the exercise in part of the conversion rights attached to the Vendor CN and the completion of the Placing of 400,000,000 Placing Shares; and (v) the exercise in full of the conversion rights attached to the Vendor CNs and the Placing CNs assuming an aggregate principal value of HK\$100,000,000 of Placing CNs are successfully placed and 400,000,000 Placing Shares are successfully placed, based on the issued share capital and shareholding structure of the Company as at the Latest Practicable Date:

	As at th	-	Upon the S Consolida	tion	Upon succe completio the placi of 400,000	n of ng ,000	Upon succe completio the placi of 400,000 Placing Sh and full conv of the Ven	n of ing ,000 ares version	Upon succe completio the placi of 400,000 Placing Sh and part con of the Ver	n of ing ,000 aares version	Upon succe completion the placi of 400,000 Placing Sh and full conv of the Vendo	n of ng 0,000 ares, version or CN
	Latest Practica Existing Shares	ible Date %	taking ef	fect %	Placing Sh New Shares	ares %	CN (Note New Shares	e 1) %	CN (Note New Share	? 2) %	and the Placi New Shares	ing CN %
Mr. Ng	6,616,992	0.11	1,323,398	0.11	1,323,398	0.08	1,323,398	0.05	1,323,398	0.06	1,323,398	0.04
Vendor	_	_	_	_	_	_	945,454,545	36.41	672,752,063	28.94	945,454,545	28.44
Subtotal	6,616,992	0.11	1,323,398	0.11	1,323,398	0.08	946,777,943	36.46	674,075,461	29.00	946,777,943	28.48
Holders of Placing Shares Holders of Placing CN Conversion Shares	_	_	-	_	400,000,000	24.22	400,000,000	15.40	400,000,000	17.21	400,000,000 727,272,727	12.03 21.88
Other public Shareholders	6,251,613,408	99.89	1,250,322,682	99.89	1,250,322,682	75.70	1,250,322,682	48.14	1,250,322,682	53.79	1,250,322,682	37.61
	6,258,230,400	100.00	1,251,646,080	100.00	1,651,646,080	100.00	2,597,100,625	100.00	2,324,398,143	100.00	3,324,373,352	100.00

Notes:

- 1. It is a term of the Vendor CN that the holders of the Vendor CN shall not exercise any conversion right attaching to the Vendor CN or to such an extent that results or will result in the holder of the Vendor CN and parties acting in concert with it (within the meaning under the Takeovers Code) beneficially holding more than 29% (or such percentage as may from time to time be specified in the Takeovers Code as being the level for triggering a mandatory general offer) of the then enlarged issued share capital of the Company at the relevant date of conversion of the relevant Vendor CN. Accordingly, there will be no change in control of the Company (within the meanings under the Takeovers Code) and this column is shown for illustration purpose only.
- 2. This column is shown to illustrate the shareholding structure if the Vendor, in accordance with the terms of the Vendor CN as described in note 1 above, exercises the conversion rights attaching to the Vendor CN which result in the Vendor and parties acting in concert with it (within the meanings under the Takeovers Code) beneficially holding up to 29% of the then issued share capital of the Company.

As at the Latest Practicable Date, the Company has no outstanding share options, warrants or other securities which carry rights to subscribe for or be converted into Shares.

DILUTION EFFECT ON SHAREHOLDING

In view of the future dilution to existing Shareholders on the exercise of the conversion rights attached to the Vendor CN and the Placing CN, the Company will keep the Shareholders informed of the level of dilution and details of conversion as follows:

- (i) the Company will make a monthly announcement (the "Monthly Announcement") on the websites of the Stock Exchange and the Company after the issue of the Vendor CN and the Placing CN. Such announcement will be made on or before the fifth business day following the end of each calendar month and will include the following details in a table form:
 - (a) whether there is any conversion of the Vendor CN or the Placing CN during the relevant month. If there is a conversion, details thereof including the conversion date, number of Vendor CN Conversion Shares and Placing CN Conversion Shares issued and conversion price for each conversion. If there is no conversion during the relevant month, a negative statement to the effect;
 - (b) the amount of outstanding Vendor CN and Placing CN after the conversion, if any;
 - (c) the total number of New Shares issued pursuant to other transactions during the relevant month, including any New Shares issued pursuant to exercise of options under any share options scheme(s) of the Company; and
 - (d) the total issued share capital of the Company as the commencement and the last day of the relevant month.

- (ii) In addition to the Monthly Announcement, if the cumulative amount of the Vendor CN Conversion Shares and the Placing CN Conversion Shares issued pursuant to the conversion of the Vendor CN and the Placing CN respectively reaches 5% of the issued share capital of the Company as disclosed in the last Monthly Announcement or any subsequent announcement made by the Company in respect of the Vendor CN and Placing CN (and thereafter in a multiple of such 5% threshold), the Company will make an announcement on the websites of the Stock Exchange and the Company including details stated in (i) above for the period commencing from the date of the last Monthly Announcement or any subsequent announcement made by he Company in respect of the Vendor CN and the Placing CN up to the date on which the total number of the Vendor CN Conversion Shares and the Placing CN Conversion Shares issued pursuant to the conversion amounted to 5% of the issued share capital of the Company as disclosed in the last Monthly Announcement or any subsequent announcement made by the Company in respect of the Vendor CN and the Placing CN; and
- (iii) if the Company forms the view that any issue of the Vendor CN Conversion Shares and the Placing CN Conversion Shares will trigger the disclosure requirements under Rule 13.09 of the Listing Rules, then the Company is obliged to make such disclosure regardless of the issue of any announcements in relation to the Vendor CN and the Placing CN as mentioned in (i) and (ii) above.

REASONS FOR THE SHARE CONSOLIDATION, THE ACQUISITION AND THE PLACING

The Company is an investment holding company and its subsidiaries are principally engaged in trading of toy, gift and premium products, and securities trading and investments.

The Share Consolidation will reduce the number of board lots in the market and will reduce the transaction costs for dealing in the shares of the Company. Based on the closing price of HK\$0.022 on 29 April 2008 (being the last trading day of the Shares prior to the date of the Agreement), the value per board lot of 20,000 Existing Shares was HK\$440. Upon the Share Consolidation taking effect, the market price of the shares in the Company will increase by 5 times theoretically and therefore the value per board lot of 20,000 New Shares will be HK\$2,200. Any trading costs or handling charges, which are calculated on per board lot basis, will therefore be lower.

The property market in Hong Kong in general has recovered from the trough since 2003. Despite there were periods during 2005 and 2006 when the market had turned a bit quiet, the sentiment since 2007 has been positive, with total number and value of property transactions both recording strong growth from those of 2006. According to data published by the Land Registry in Hong Kong, the number of residential property transactions in 2007 was 123,575, representing a nearly 50% increase over that of 2006, while the total transaction value in 2007 was about HK\$434 billion, representing an increase of over 80% from that of 2006. The growth was likewise seen in the non-residential property sector. Total number and value of non-residential property transactions in 2007 were 22,116 and approximately HK\$92 billion, compared to 16,615 and approximately HK\$83 billion in 2006. The Directors are optimistic about the property market in Hong Kong and believe the low interest rate environment, declining property supply and strong demand for residential properties will continue to support the property market and in turn benefit the business of the Target Group.

As stated in the final results announcement for the year ended 31 December 2007 of the Company dated 21 April 2008, it is the Company's primary ambition to seek prosperous and lucrative investments that will benefit the Group. The Target Group has been operating in Hong Kong since 1993 and has since established its brand recognition and local network in real estate market in Hong Kong and achieved a satisfactory track record in terms of profitability and number of completed transactions. The Directors consider the Target Group is well posed to capture market growth and increase its market share by expanding its network in Hong Kong through organic growth as well as acquisition of independent real estate agencies in area that the Target Group does not have presence at the moment. The property market in Macau also presents substantial potential for the Target Group. At present, Century 21 Macau has been established to engage in property agency related business in Macau. The Directors intend that after Completion, efforts will be made on building up the marketing and sales team in Macau with a view to boosting contribution to the Target Group. The management of the Company believe that the expansion plan of the Target Group is in line with the market trend. The Directors believe that the Acquisition presents a promising opportunity for the Group to broaden its business undertakings and to generate lucrative revenue from the real estate market in Hong Kong and Macau. The Directors also expect that with the recognition of the Century 21 brand name in worldwide property market, the integration of the Target Group into the Group would enhance the popularity of the Company among international investors. As at the Latest Practicable Date, the Directors had no intention to change the Company name after completion of the Agreement.

To facilitate the management of the acquired business, apart from relying on the existing team of the Target Group, the Vendor, who has extensive experience in the real estate sector, will be appointed as an executive Director on Completion. The Company will make further announcement as regards the appointment of executive Director according to the Listing Rules as and when appropriate.

Assuming the maximum principal value of HK\$100 million of the Placing CN and 400,000,000 Placing Shares are issued, the proceeds from the Placing would amount to approximately HK\$150 million. Based on the estimated expenses of approximately HK\$6 million in relation to the Placing, net proceeds from the Placing would amount to approximately HK\$144 million, and net placing price per New Share (including the Placing CN Conversion Shares and Placing Shares) would then amount to approximately HK\$0.128. The proceeds from the Placing will be used to partially fund the payment of the cash portion of the Consideration. The remaining balance of the cash portion of the Consideration shall be funded by the internal resources of the Group (including the proceeds raised from the rights issue of the Company completed in December 2007).

In light of the above, the Directors consider the terms of the Agreement (including the Consideration, the terms of the Vendor CN and the terms of the Promissory Note) are fair and reasonable and the Acquisition is in the interests of the Company and the Shareholders as a whole. The Directors also consider the Share Consolidation and the Placing are in the interests of the Company and the Shareholders as a whole.

FINANCIAL EFFECT OF THE ACQUISITION ON THE GROUP

Based on the unaudited pro forma financial information of the Enlarged Group as set out in Appendix IX to this circular, the pro forma net assets of the Enlarged Group following the Acquisition would increase by approximately HK\$7.8 million, comprising an increase of total assets and total liabilities of approximately HK\$255.6 million and HK\$247.8 million respectively. The respective unaudited pro forma net loss of the Enlarged Group following the Acquisition would decrease by approximately HK\$9.1 million. Given the historical financial performances of Century 21 HK, Century 21 Property Agency and Century 21 Surveyor, the Acquisition is expected to have positive effects on the revenue and earnings of the Enlarged Group.

FUND RAISING EXERCISE OF THE COMPANY IN THE PAST 12 MONTHS

Set out below are information on the fund raising exercises of the Company conducted in the past 12 months:

Date of announcement	Transaction	Date of completion of the transaction	Net proceeds (approximate)	Intended use of proceeds	Actual use of proceeds
26 January 2007	Placing of convertible notes with aggregate principal amount of HK\$34 million	23 July 2007	HK\$33.6 million	(i) HK\$10 million as general working capital of the Group; and (ii) HK\$23.6 million for future investment opportunities	Approximately HK\$10 million has been used as general working capital. Approximately HK\$17.9 million has been used for the acquisition of property. The remaining balance of approximately HK\$5.7 million has been used as part of the deposit for the Acquisition
14 August 2007	Placing of 70,000,000 new Existing Shares	20 August 2007	HK\$8.6 million	As general working capital of the Group	As general working capital of the Group
10 October 2007	Rights issue of 4,693,672,800 new Existing Shares	13 December 2007	HK\$172.65 million	(i) HK\$20 million as general working capital of the Group; and (ii) HK\$152.65 million for future investment opportunities	HK\$20 million has been used as general working capital. Approximately HK\$4.3 million has been used as part of the deposit for the Acquisition The remaining balance of approximately HK\$148.35 million has not been utilized and will be applied in funding the Acquisition as intended.

LISTING RULES IMPLICATIONS

The Acquisition constitutes a very substantial acquisition for the Company pursuant to Rule 14.06(5) of the Listing Rules. The Vendor, who is also a brother of Mr. Ng, is a connected person of the Company for the purposes of Chapter 14A of the Listing Rules. Accordingly, the Acquisition also constitutes a connected transaction of the Company pursuant to Chapter 14A of the Listing Rules and is subject to the approval by Independent Shareholders at the SGM by poll. As at the date of the Agreement and as at the Latest Practicable Date, Mr. Ng and his associates were interested in 6,616,992 Existing Shares, representing 0.11% of the total issued Existing Shares. They are required to abstain from voting in respect of the proposed ordinary resolution to approve the Agreement and the transactions contemplated therein at the SGM under the Listing Rules.

The Share Consolidation and the Placing are also subject to the approval of the Shareholders.

PROCEDURES FOR DEMANDING A POLL BY SHAREHOLDERS

Pursuant to bye-law 70 of the existing bye-laws of the Company, at any general meeting a resolution put to the vote of the meeting shall be decided on a show of hands unless (before or on the declaration of the result of the show of hands or on the withdrawal of any other demand for a poll) a poll is duly demanded:

- (a) by the chairman of such meeting; or
- (b) by at least three members present in person (or in the case of a member being a corporation by its duly authorized representative) or by proxy entitled to vote at the meeting; or
- (c) by any member or members present in person (or in the case of a member being a corporation by its duly authorized representative) or by proxy and representing not less than one-tenth of the total voting rights of all members having the right to vote at the meeting; or
- (d) by any member or members present in person (or in the case of a member being a corporation by its duly authorized representative) or by proxy and holding shares in the Company conferring a right to vote at the meeting being shares on which an aggregate sum has been paid up equal to not less than one-tenth of the total sum paid up on all shares conferring that right.

RECOMMENDATION

In relation to the Acquisition, your attention is drawn to the letter from the Independent Board Committee on page 41 and the letter from Veda Capital set out on pages 42 to 66 of this circular. The Directors believe that the proposed Share Consolidation and the Placing are in the interests of the Company and the Shareholders as a whole and, accordingly, the Directors recommend the Shareholders to vote in favour of the aforesaid resolutions to be proposed at the SGM.

The Independent Board Committee, having taken into account the advice of Veda Capital, considers that the terms of the Agreement are fair and reasonable so far as the Independent Shareholders are concerned and the Acquisition is in the interests of the Company and the Shareholders as a whole. Accordingly, the Independent Board Committee recommends the Independent Shareholders to vote in favour of the resolutions to be proposed at the SGM to approve the Agreement and the transactions contemplated therein. The full text of the letter from the Independent Board Committee is set out on page 41 of this circular.

GENERAL

Your attention is drawn to the additional information set out in the appendices to this circular.

Yours faithfully, For and on behalf of GFT Holdings Limited Ma Wai Man, Catherine Executive Director

LETTER FROM THE INDEPENDENT BOARD COMMITTEE

The following is the text of the letter of recommendation, prepared for the purpose of incorporation in this circular, from the Independent Board Committee to the Independent Shareholders in connection with the Acquisition:



(incorporated in Bermuda with limited liability)
(stock code: 1003)

28 June 2008

To the Independent Shareholders

Dear Sir or Madam,

VERY SUBSTANTIAL ACQUISITION AND CONNECTED TRANSACTION

We refer to the circular of the Company dated 28 June 2008 (the "Circular") of which this letter forms part. Unless the context specifies otherwise, capitalized terms used herein have the same meanings as defined in the Circular.

We have been appointed by the Board to advise the Independent Shareholders as to whether the terms of the Agreement are fair and reasonable insofar as the Independent Shareholders are concerned and whether the Acquisition is in the interests of the Company and the Shareholders as a whole. Veda Capital has been appointed as the independent financial adviser to advise you and us in this respect.

Having taken into account the principal reasons and factors considered by, and the advice of, Veda Capital as set out in its letter of advice to you and us on pages 42 to 66 of the Circular, we are of the opinion that the terms of the Agreement are fair and reasonable so far as the Independent Shareholders are concerned and the Acquisition is in the interests of the Company and the Shareholders as a whole. Accordingly, we recommend the Independent Shareholders to vote in favour of the ordinary resolution to be proposed at the SGM to approve the Acquisition and the transactions contemplated thereunder.

Yours faithfully,
For and on behalf of
Independent Board Committee
Cheng Yuk Wo, Chui Chi Yun, Robert, Leung Sau Fan, Sylvia
Independent non-executive Directors

^{*} for identification purpose only

The following is the full text of a letter of advice from Veda Capital to the Independent Board Committee and the Independent Shareholders in relation to the Acquisition prepared for the purpose of inclusion in this circular.



Veda Capital Limited

Suite 1302, 13/F, Takshing House 20 Des Voeux Road Central Hong Kong

28 June 2008

To the Independent Board Committee and the Independent Shareholders of GFT Holdings Limited

Dear Sirs,

VERY SUBSTANTIAL ACQUISITION AND CONNECTED TRANSACTION

INTRODUCTION

We refer to our appointment as the independent financial adviser to the Independent Board Committee and the Independent Shareholders in relation to the Acquisition, details of which are set out in the letter from the Board (the "Board Letter") contained in this circular (the "Circular") dated 28 June 2008 issued by the Company, of which this letter forms part. Capitalised terms used in this letter shall have the same meanings as defined in the Circular unless the context requires otherwise.

On 30 April 2008, Kingbox and the Company entered into the Agreement with the Vendor, pursuant to which Kingbox conditionally agreed to acquire and the Vendor conditionally agreed to sell the equity interests in the Targets for a total consideration of HK\$430 million. The Consideration shall be satisfied as to HK\$200 million in cash, as to HK\$130 million by the issue of the Vendor CN and as to HK\$100 million by the issue of the Promissory Note.

The Acquisition constitutes a very substantial acquisition for the Company under Chapter 14 of the Listing Rules and will be subject to the approval of the Shareholders at the SGM. Since the Vendor is a brother of Mr. Ng who is a director and substantial shareholder of a non-wholly owned subsidiary of the Company, the Vendor is considered as a connected person of the Company and the Acquisition also constitutes a connected transaction of the Company under Chapter 14A of the Listing Rules and will be subject to, amongst other things, the approval of the Independent Shareholders by poll at the SGM. To the best of the knowledge of the Directors, Mr. Ng and his associates are interested in 6,616,992 Existing Shares as at the Latest Practicable Date. Mr. Ng and his associates are required to abstain from voting for the approval of the Acquisition and the transactions contemplated therein at the SGM under the Listing Rules.

The Independent Board Committee has been established to advise whether the terms of the Acquisition are fair and reasonable and in the interests of the Company and the Independent Shareholders as a whole. The Independent Board Committee (comprising the independent non-executive Directors, namely Mr. Cheng Yuk Wo, Mr. Chui Chi Yun, Robert and Ms. Leung Sau Fan, Sylvia) which is not involved in nor has any interest in the Acquisition and thus being independent has been established. Veda Capital has been appointed by the Company to advise the Independent Board Committee and the Independent Shareholders as to (i) whether the terms of the Acquisition are on normal commercial terms, in the ordinary and usual course of business, fair and reasonable and in the interests of the Company and the Independent Shareholders as a whole; and (ii) whether the Independent Shareholders should vote in favour of the resolution to approve the Acquisition.

BASIS OF OUR ADVICE

In formulating our opinion to the Independent Board Committee and the Independent Shareholders, we have relied on the statements, information, opinions and representations contained in the Circular and the information and representations provided to us by the Company, Directors and management of the Company. We have no reason to believe that any information and representations relied on by us in forming our opinion is untrue, inaccurate or misleading, nor are we aware of any material facts the omission of which would render the information provided and the representations made to us untrue, inaccurate or misleading. We have assumed that all information, representations and opinions contained or referred to in the Circular, which have been provided by the Company, Directors and management of the Company and for which they are solely and wholly responsible, were true and accurate at the time they were made and continue to be true at the date of the SGM.

We have not made an independent evaluation or appraisal of the assets and liabilities of the Group and the Target Group and we have not been furnished with any such evaluation or appraisal, save and except for the valuation report (the "Valuation Report") on the market value of the entire equity interests in Century 21 HK, Century 21 Property Agency and Century 21 Surveyors prepared by BMI Appraisals Limited ("BMI"), an independent professional valuer. We are not experts in the valuation of companies and assets in all businesses and therefore have relied upon the Valuation Report for the market value of the entire equity interests in Century 21 HK, Century 21 Property Agency and Century 21 Surveyors as at 30 April 2008. Nevertheless, in order for us to form a better understanding on the Acquisition, we have taken various steps for our due diligence purpose, including but not limited to (i) conducting interviews with BMI regarding the methodology, basis and assumptions with regards to the valuation of the market value of the entire equity interests in Century 21 HK, Century 21 Property Agency and Century 21 Surveyors; and (ii) requesting for and obtained the supporting documents in relation to the valuation of the market value of the entire equity interests in Century 21 HK, Century 21 Property Agency and Century 21 Surveyors. We have also enquired into the Directors regarding the future expansion plans of the Enlarged Group in the number of franchisees and selfowned agencies in Hong Kong and Macau. We consider that we have no reason to believe any of the following information is not true or omits a material fact (i) the information relied on by us in forming our opinion; or (ii) any information relied on by BMI whose opinion we relied on in forming our opinion. We consider that we have taken sufficient and necessary steps to form a reasonable basis and an informed view for our recommendation and are in compliance with Rule 13.80(2) of the Listing Rules.

The Directors have collectively and individually accepted full responsibility for the accuracy of the information contained in the Circular and have confirmed, having made all reasonable enquiries, which to the best of their knowledge and belief, there are no other facts the omission of which would make any statement in the Circular misleading. We consider that we have been provided with sufficient information to reach an informed view and to provide a reasonable basis for our opinion. We have not, however, conducted any independent in-depth investigation into the business and affairs of the Company, the Targets or their respective subsidiaries and associated companies.

PRINCIPAL FACTORS AND REASONS CONSIDERED

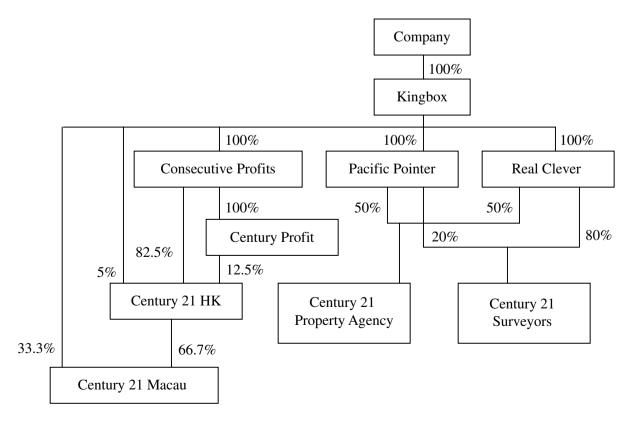
In assessing the Acquisition and in giving our recommendation to the Independent Board Committee and the Independent Shareholders, we have taken into account the following principal factors and reasons:

Background of and reasons for the Acquisition

The Company is an investment holding company and its subsidiaries are principally engaged in trading of toy, gift and premium products, and the securities trading and investments.

On 30 April 2008, Kingbox, the Company and the Vendor entered into the Agreement pursuant to which Kingbox has conditionally agreed to purchase and the Vendor has conditionally agreed to sell the equity interests in the Targets. The Target Group is principally engaged in the provision of franchise, consultancy, property agency services, surveying, property project consulting service, property valuation, auction and tendering in Hong Kong, Macau, Mainland China and other Asian Countries, namely Singapore.

Immediately upon Completion, the shareholding structure of the Target Group will become as follows:



Consecutive Profits, Pacific Pointer, Real Clever and Century Profit are investment holding companies and are neither engaged in any business nor holding any assets other than the shares in Century 21 HK, Century 21 Property Agency and Century 21 Surveyors. Century 21 Macau is currently dormant and has not commenced any operations and it has been established to engage in property agency related business in Macau. Since Century 21 HK, Century 21 Property Agency and Century 21 Surveyors are the three principal operating subsidiaries of the Target Group, we will focus our financial analysis on these three companies. Though immaterial, Independent Shareholders are reminded to also refer to the pro forma adjustments for elimination of inter-companies balances of the Target Group as stated in the unaudited pro forma financial information of the Enlarged Group as contained in Appendix IX to the Circular.

Historical financial performance of Century 21 HK

Century 21 HK is principally engaged in the provision of franchise, consultancy and property agency services in Hong Kong and Macau. The audited consolidated income statements of Century 21 HK for the three years ended 31 March 2006, 2007 and 2008 respectively, which were extracted from Appendix V to the Circular were summarised as follows:

	For the year ended 31 March				
	2006	2007	2008		
	HK\$'000	HK\$'000	HK\$'000		
Revenue	7,207	6,201	5,856		
Other income	3,060	2,147	3,522		
Employee benefit expenses	(2,647)	(2,277)	(1,643)		
Depreciation	(431)	(416)	(354)		
Other operating expenses	(6,806)	(5,277)	(4,924)		
Finance costs	(13)				
Profit before income tax	370	378	2,457		
Income tax expense	(65)	(67)	(433)		
Profit for the year	305	311	2,024		

Revenue for the year ended 31 March 2007 was approximately HK\$6.20 million, representing a decrease of approximately 14.0% from that for the year ended 31 March 2006 of approximately HK\$7.21 million, mainly because of the decrease in project management fee income in the amount of approximately HK\$1.14 million from the financial year 2006, which was due to the shift of business to Century 21 Surveyors in the primary market segment. Other income also decreased from approximately HK\$3.06 million for the year ended 31 March 2006 by approximately 29.8% to approximately HK\$2.15 million as a result of the significant decrease of referral fee income during the year ended 31 March 2007. Referral fee represents the income received from the referral of mortgage loans to relevant licensed financial institutions and such income has decreased by approximately 44.4% during the year ended 31 March 2007 from that for the year ended 31 March 2006. The referral business was highly related to the business volume of Century 21 Property Agency.

Century 21 HK recorded revenue of approximately HK\$5.9 million for the year ended 31 March 2008, representing a further decrease of approximately 5.56% from that of the previous financial year, mainly because of further decrease in project management fee income in the amount of approximately HK\$0.7 million. On the other hand, other income recorded a significant growth during the period and amounted to approximately HK\$3.52 million for the year ended 31 March 2008, representing an increase of approximately 64.0% from that for the year ended 31 March 2007. The increase in other income was due to the increase in the referral business which recorded a growth rate of approximately 111.1% for the year ended 31 March 2008 over that for the year ended 31 March 2007. The increase in the referral business benefited from the rebound of the real estate market in 2007.

Despite the decreasing revenues of Century 21 HK for the three years ended 31 March 2006, 2007 and 2008, as a result of better allocation of resources and costs control, the total operating expenses of Century 21 HK also decreased from approximately HK\$9.9 million for the year ended 31 March 2006 to approximately HK\$8.0 million for the year ended 31 March 2007 and to approximately HK\$6.9 million for the year ended 31 March 2008. Net profit for the three years ended 31 March 2006, 2007 and 2008 was on an increasing trend of approximately HK\$0.3 million, approximately HK\$0.3 million and approximately HK\$2.0 million respectively.

Historical financial performance of Century 21 Property Agency

Century 21 Property Agency is principally engaged in the provision of property agency services in Hong Kong and Macau. The audited consolidated income statements of Century 21 Property Agency for the three years ended 31 March 2006, 2007 and 2008 respectively, which were extracted from Appendix VI to the Circular were summarised as follows:

For the year ended 31 March				
2006	2007	2008		
HK\$'000	HK\$'000	HK\$'000		
29,171	17,240	28,435		
1,455	1,537	492		
(8,817)	(3,759)	(4,577)		
(9,325)	(6,620)	(6,022)		
(233)	(163)	(115)		
(10,740)	(7,176)	(6,460)		
(3)	(95)	(111)		
1,508	964	11,642		
(263)	(158)	(2,001)		
1,245	806	9,641		
	2006 HK\$'000 29,171 1,455 (8,817) (9,325) (233) (10,740) (3) 1,508 (263)	2006 2007 HK\$'000 HK\$'000 29,171 17,240 1,455 1,537 (8,817) (3,759) (9,325) (6,620) (233) (163) (10,740) (7,176) (3) (95) 1,508 964 (263) (158)		

Revenue for the year ended 31 March 2007 was approximately HK\$17.24 million, representing a decrease of approximately 40.9% from that for the year ended 31 March 2006 of approximately HK\$29.17 million, mainly attributed to the decrease of branches from 8 during the year ended 31 March 2006 to 4 during the year ended 31 March 2007. Other income remained stable for the year ended 31 March 2007 and recorded an increase of approximately 5.6% over that for the year ended 31 March 2006. Century 21 Property Agency recorded revenue of approximately HK\$28.44 million for the year ended 31 March 2008, representing a strong increase of approximately 64.9% from that of the previous financial year, primarily due to the boom of the secondary property market for the year ended 31 March 2008. However, other income decreased by approximately 68.0% and amounted to approximately HK\$0.49 million for the year ended 31 March 2008.

As a result of the decrease in turnover, the commission expenses dropped from approximately HK\$8.82 million for the year ended 31 March 2006 to approximately HK\$3.76 million for the year ended 31 March 2007, representing a decrease of approximately 57.4%. As a result of decrease in number of branches, other operating expenses was also decreased and amounted to approximately HK\$7.18 million for the year ended 31 March 2007, representing a decrease of approximately 33.1% when compared to financial year 2006. As a result of more direct dial-in customers during the year ended 31 March 2008, less commission is paid to the agents from Century 21 Property Agency, the commission expenses recorded a less significant growth relative to the increase in turnover and amounted to approximately HK\$4.58 million for the year ended 31 March 2008, representing an increase of 21.8% when compared to financial year 2007. The other operating expenses amounted to approximately HK\$6.46 million, representing a decrease of approximately 9% from financial year 2007 mainly due to the decrease of branches during the previous period. Although net profit of Century 21 Property Agency for the year ended 31 March 2007 of approximately HK\$0.8 million decreased by approximately 35.3% from the net profit of approximately HK\$1.2 million for the year ended 31 March 2006, net profit for the year ended 31 March 2008 increased significantly by approximately 11 times from the previous financial year to approximately HK\$9.6 million.

Historical financial performance of Century 21 Surveyors

Century 21 Surveyors is principally engaged in the provision of surveying and property agency services in Hong Kong. Century 21 Surveyors has established its China division in 2000 with a dedicated team of staff to provide real estate relating services namely project planning, consultancy, investment and corporate relocation services in Guangzhou and Beijing. The audited consolidated income statements of Century 21 Surveyors for the three years ended 31 March 2006, 2007 and 2008 respectively, which were extracted from Appendix VII to the Circular were summarised as follows:

	For the year ended 31 March				
	2006	2007	2008		
	HK\$'000	HK\$'000	HK\$'000		
Revenue	28,120	42,489	54,629		
Other income	903	916	904		
Commission expenses	(17,326)	(33,021)	(35,434)		
Employee benefit expenses	(5,554)	(4,995)	(4,840)		
Depreciation	(33)	(9)	(7)		
Other operating expenses	(4,013)	(4,541)	(4,370)		
Profit before income tax	2,097	839	10,882		
Income tax expense	(124)	(648)	(1,904)		
Profit for the year	1,973	191	8,978		

Revenue for the year ended 31 March 2007 was approximately HK\$42.49 million, representing an increase of approximately 51.1% from that for the year ended 31 March 2006 of approximately HK\$28.12 million, was mainly attributed to increase in the rendering of service which was due to the shift of business from Century 21 HK in the primary market segment. The other income for the year ended 31 March 2007 has a slight increase of approximately 1.4% when compared to that for the year ended 31 March 2006. Century 21 Surveyors recorded revenue of approximately HK\$54.63 million for the year ended 31 March 2008, representing a further increase of approximately 28.6% from that of the previous financial year, mainly due to additional secured businesses from major property developers for primary property segment during the year ended 31 March 2008. Other income for the year ended 31 March 2008 has a slight decrease of approximately 1.3% from that for the financial year 2007.

As a result of the increase in turnover and other income for the year ended 31 March 2007, the other operating expenses which include commission expenses, employee benefit expenses, depreciation and other operating expenses increased by approximately HK\$15.64 million when compared with the aggregate for the year ended 31 March 2006. In particular, the commission expenses for the year ended 31 March 2007 had an enormous increase of approximately 90.6% when compared to that for the year ended 31 March 2006. Such increase was due to more incentive in the form of rebate was given to the customers while Century 21 Surveyors also expanded its presence in the primary property market. Since turnover and other income increased for the year ended 31 March 2008, the other operating expenses which include commission expenses, employee benefit expenses, depreciation and other operating expenses also increased by approximately HK\$2.09 million, representing an increase of approximately 4.9% when compared to the aggregate for the year ended 31 March 2007. Although net profit for the year ended 31 March 2007 of approximately HK\$0.19 million decreased by approximately 90.32% from the net profit of approximately HK\$1.97 million for the year ended 31 March 2006, net profit for the year ended 31 March 2008 increased significantly by approximately 46 times from the previous financial year to approximately HK\$8.98 million.

Given the increasing trends of the aggregate of revenues and earnings for Century 21 HK, Century 21 Property Agency and Century 21 Surveyors for the three years ended 31 March 2006, 2007 and 2008 respectively and in particular, high rate of growth in earnings for Century 21 HK, Century 21 Property Agency and Century 21 Surveyors for the year ended 31 March 2008, we consider the Acquisition is beneficial to the Group in regard to the expected positive contribution to the results of the Group upon Completion.

Reasons for and prospect of the Acquisition

After the discontinuation of the secondary consumer products business during the year ended 31 December 2006, the Company made headway in the streamlining process by disposing its idle assets and underperformed manufacturing operation during the year ended 31 December 2007. The disposals caused the Group suffering from notable loss and substantial downsizing. On the other hand, the Company, with fund raised from the placements and the rights issue executed during the year ended 31 December 2007 with an aggregate net proceeds of approximately HK\$214.85 million, is relatively sufficient in resources and is ready to make the critical move when the opportunities emerge. As mentioned in the annual report of the Company for the year ended 31 December 2007, the Company's primary ambition is to seek prosperous and lucrative investments that will benefit the Group, especially after the above two disposals and the prevailing market conditions indicate that toy industry players are inevitably facing with difficult years.

The property market in Hong Kong in general has recovered from the bottom since the mid of 2003. Despite there were periods during 2005 and 2006 when the market had turned a bit quiet, the sentiment since 2007 has been positive, with total number and value of property transactions both recording strong growth from those of 2006. According to data published by the Land Registry in Hong Kong, the number of residential property transactions in 2007 was 123,575, representing a nearly 50% increase over that of 2006, while the total transaction value in 2007 was above HK\$434 billion, representing an increase of over 80% from that of 2006. The growth was likewise seen in the nonresidential property sector. Total number and value of non-residential property transactions in 2007 were 22,116 and approximately HK\$92 billion, compared to 16,615 and approximately HK\$83 billion in 2006. Transaction volume rose across the board, be it properties in the primary or secondary market, luxury homes or mass residential estates. Given that the savings ratio is high and gearing ratio is low among Hong Kong people, the Directors consider that a low interest rate environment will stimulate desire to buy homes. The Directors are optimistic about the property market in Hong Kong and believe the low interest rate environment, declining property supply and strong demand for residential properties will continue to support the property market and in turn benefit the business of the Target Group.

The Target Group has been operating in Hong Kong since 1993 and has since established its brand recognition and local network in real estate market in Hong Kong and achieved a satisfactory track record in terms of profitability and number of completed transactions. The Target Group at present operates over 120 (including 4 owned by the Target Group) licensed estate agencies in Hong Kong and Macau. The Directors consider the Target Group is well posed to capture market growth and increase its market share by expanding its network in Hong Kong through organic growth as well as acquisition of independent real estate agencies in Hong Kong and Macau that the Target Group does not have presence at the moment. Under the Subfranchise Agreement, Century 21 HK has been granted the exclusive perpetual right to sublicense certain Century 21 marks and to grant Century 21 franchises to licensed real estate brokers and to use the Century 21 system developed by Century 21 US for the establishment, development and operation of real estate brokerages offices in Hong Kong and Macau. Century 21 US is the original franchisor of the world's largest residential real estate sales organization, with more than 8,400 independently owned and operated franchised broker offices in over 58 countries and territories worldwide. Century 21 US has designed and developed standardized signs, making use of a logo type insignia, business cards, stationery, business forms, office procedure manuals, centralized advertising programs, sales training programs and personnel management and control system. Leveraged on the close relationship with property developers and its strategic partnership with Century 21 China Real Estate and other regional Century 21 franchises, the Directors expected that the Target Group has been and will continue to be benefited from this close alliance and gain buoyance in the fast growing economy in the PRC. Given the internationally recognised brand name of Century 21, its established presence in the property market and its strong international customer network, the Directors consider that the prospect of the Target Group is positive. The Directors expected that the Target Group will continue to increase the number of sub-franchises in Hong Kong and expand its presence in Macau.

We concur with the Directors that the Acquisition is in line with the business strategy of the Group to invest in prosperous and lucrative investments as mentioned in the annual report of the Company for the year ended 31 December 2007. Taking into account the positive prospects of the property market since mid-2003 leveraging on the growing in demand for all types of housing and the low level of interest rates, we concur with the Directors that the Acquisition is in the interests of the Company and the Independent Shareholders as a whole.

Consideration for the Acquisition

The Consideration for the Acquisition of HK\$430 million has been paid/shall be payable in the following manner:

- (a) as to HK\$10 million, has been paid by Kingbox in cash to the Vendor's solicitors as a deposit on signing of the Agreement, which shall be released to the Vendor on Completion;
- (b) as to HK\$190 million, shall be paid by Kingbox in cash to the Vendor on Completion;
- (c) as to HK\$100 million, by Kingbox issuing the Promissory Note to the Vendor or its nominee(s) at 100% of its face value at Completion; and
- (d) as to HK\$130 million, by the Company issuing the Vendor CN to the Vendor or its nominee(s) at 100% of its face value at Completion.

We consider that the issue of the Promissory Note and Vendor CN to Vendor for settling part of the Consideration is in the interests of the Company as it will not draw on the existing cash resources of the Group for the Acquisition and has no immediate dilution effect on the existing Shareholders. Please also refer to the sections headed "Vendor CN" and "Promissory Note" below for our evaluation of fairness and reasonableness of the terms of the Vendor CN and the Promissory Note.

As stated in the Board Letter, the Consideration has been arrived at after arm's length negotiation between the Company and the Vendor with reference to (i) the historical financial performance of the Target Group; (ii) the prospects and growth potential of the business of the Target Group; and (iii) the Guaranteed Profit (as defined below in the section headed "Profit guarantee").

The Consideration is subject to two adjusting events as detailed below:

(a) Profit Guarantee

The Vendor warrants and guarantees to Kingbox that the aggregate profits before tax of the Target Group for the year ended 31 March 2008 as reflected in the audited financial statements of Century 21 HK, Century 21 Property Agency and Century 21 Surveyors prepared in accordance with Hong Kong Financial Reporting Standards shall not be less than HK\$23 million (the "Guaranteed Profit").

The Vendor covenants with Kingbox that, in the event that the aggregate profits before tax of the Target Group for the year ended 31 March 2008 as reflected in the audited financial statement (the "Audited Profit") is less than HK\$23 million the Vendor shall compensate Kingbox by an amount equivalent to a percentage of the Consideration calculated as follows:

Since the aggregate of the audited profits before tax of Century 21 HK, Century 21 Property Agency and Century 21 Surveyors of approximately HK\$25.0 million for the year ended 31 March 2008 (being the Audited Profit) has exceeded the Guaranteed Profit, such adjustment mechanism will not take effect.

(b) Adjustment pursuant to a condition of the Agreement

Condition (iii) as disclosed in the section headed "Conditions of the Agreement" in the Board Letter stated that:

- "(iii) (a) the written consent from Century 21 AP to the sale of the shares of Consecutive Profits and Century 21 HK to Kingbox having been obtained pursuant to the Subfranchise Agreement;
 - (b) the option/right of Century 21 AP to purchase Century 21 HK's right under the Subfranchise Agreement having been unconditionally withdrawn, waived and/or cancelled by Century 21 AP in writing; and
 - (c) Kingbox having (as its own cost) obtained a legal opinion issued by a law firm from the United States of America acceptable to Kingbox on the legality, validity and enforceability of the Subfranchise Agreement,

all in such form and substance to the satisfaction of Kingbox, and the uninterrupted continuation of the current business of the Target Group and the current rights and business of the Target Group after Completion".

In the event that the condition referred to above cannot be fulfilled and Kingbox shall in its absolute discretion decide to waive such condition, the Consideration shall be reduced by the following percentage:

$$A = \frac{B}{C}$$

where:

"A" = percentage by which the Consideration is to be reduced

"B" = amount of the audited profit after tax of Century 21 HK for the year ended 31 March 2008

"C" = aggregate amount of the audited profits after tax of each of Century 21 HK, Century 21 Property Agency and Century 21 Surveyors for the year ended 31 March 2008

Based on the audited profits after tax of each of Century 21 HK, Century 21 Property Agency and Century 21 Surveyors for the year ended 31 March 2008 as contained in Appendix V, VI and VII in the amount of approximately HK\$2.02 million, approximately HK\$9.64 million and approximately HK\$8.98 million respectively, the percentage by which the Consideration is to be reduced is approximately 9.8%. In other words, should the above condition cannot be fulfilled and Kingbox shall in its discretion decide to waive such condition, the Consideration will be reduced by approximately HK\$42.14 million and adjusted to approximately HK\$387.86 million.

As stated in the Board Letter, Century 21 US has designed and developed standardized signs, making use of a logo type insignia, business cards, stationery, business forms, office procedure manuals, centralized advertising programs, sales training programs and personnel management and control system. Century 21 HK has been granted the right of use in Hong Kong and Macau of the said system under the Subfranchise Agreement. Century 21 HK has entered into agreements with both Century 21 Property Agency and Century 21 Surveyors respectively for franchise operation in Hong Kong. Century 21 AP (being the ultimate assignee of the rights of the franchisor under the Subfranchise Agreement as at the Latest Practicable Date) has the option/right to purchase Century 21 HK's rights under the Subfranchise Agreement during the last 12 months of the 15th year of the Subfranchise Agreement, i.e. from 12 August 2007 to 11 August 2008. As stated in the Board Letter, Century 21 AP is also entitled to exercise its right to repurchase Century 21 HK if there is any change in control of Century 21 HK. As advised by the Directors, Century 21 AP has not indicated that whether it will exercise its option/right to purchase Century 21 HK's rights under the Subfranchise Agreement or its right to repurchase Century 21 HK as at the Latest Practicable Date and the Directors believe that there is a very low possibility to foresee such exercises of rights by Century 21 AP. As stated in the Letter from the Board, in the event that Century 21 AP has decided to exercise its option/rights to purchase Century 21 HK's rights under the Subfranchise Agreement, like other franchisees in the region, Century 21 Property Agency and Century 21 Surveyors are entitled to continue to operate under their respective franchise arrangements with Century 21 HK and renegotiate such arrangements with Century 21 HK or its successor upon expiry of the existing franchise term which will end from year 2013 to year 2027 (subject to renewal) and the management of the Company also believes that given the business experience and track record of the Vendor, Century 21 Property Agency and Century 21 Surveyors in the property agency business, the business of Century 21 Property Agency and Century 21 Surveyors would not be affected adversely. However, Independent Shareholders should note that there is no provision in the Agreement to adjust the Consideration for such effect when the changes are materialized.

As advised by the Directors, condition (iii) of the Agreement has not been fulfilled or waived as at the Latest Practicable Date. Given that the Consideration will be reduced in proportion to the amount of audited profits after tax of Century 21 HK for the year ended 31 March 2008 as a percentage of the aggregate amount of the audited profits after tax of Century 21 HK, Century 21 Property Agency and Century 21 Surveyors for the year ended 31 March 2008, we consider that the adjustment to the Consideration pursuant to condition (iii) of the Agreement is fair and reasonable to the Independent Shareholders and the Company.

Valuation of Century 21 HK, Century 21 Property Agency and Century 21 Surveyors

As stated in the Board Letter, BMI has prepared the Valuation Report on the market value of the entire interests in Century 21 HK, Century 21 Property Agency and Century 21 Surveyors as at 30 April 2008, we consider it relevant and appropriate, for the purpose of evaluating the fairness and reasonableness of the Consideration, to compare the Consideration to such valuation. We have reviewed the Valuation Report and enquired into BMI on the methodology adopted and the assumptions used in arriving at the market value of the entire interests in Century 21 HK, Century 21 Property Agency and Century 21 Surveyors. We were advised by BMI that there are three classical appraisal approaches available for determining the value of different assets, namely the income approach, cost approach and market approach. We have enquired into BMI regarding the reasons for the adoption of market approach for the valuation of the market value of Century 21 HK, Century 21 Property Agency and Century 21 Surveyors and BMI explained to us that, (i) the income approach involves much more assumptions compared to the other two approaches; and (ii) the cost approach does not take future growth potential of Century 21 HK, Century 21 Property Agency and Century 21 Surveyors into consideration. Thus, BMI considered that the market approach is the most appropriate valuation approach for the subject valuation.

BMI adopted the market approach which provides indications of value by comparing Century 21 HK, Century 21 Property Agency and Century 21 Surveyors to similar businesses, business ownership interests, and securities that have been sold in the market. In addition, BMI were also of the view that the market approach is the best valuation method given that it involves less assumptions and uncertainty in the valuation. During the valuation process, BMI had selected three recent acquisitions that are related to companies which had similar business operation with Century 21 HK, Century 21 Property Agency and Century 21 Surveyors and determined their price to sales multiples.

Date of transaction	Name of target company	Country	Business description	Acquisition price	Latest published sales before the acquisition	Price to sales ratio
May 07	Foxtons Limited (Source 1)	United Kingdom	London's leading estate agency and independent mortgage broker group	GBP390 million	GBP100 million	3.90
May 07	Countrywide plc (Source 2)	United Kingdom	Largest estate agency group in the United Kingdom	GBP1,050 million	GBP654 million	1.61
Feb 06	Grand Panorama Limited (Source 3)	PRC	Engaged in real estate broking of properties and provision of property-related services in China	RMB30 million	RMB13.5 million	2.22

Sources:

- 1. http://business.timesonline.co.uk
- 2. http://www.hkexnews.hk
- 3. http://business.timesonline.co.uk

Then BMI had applied these price multiples to the sales data of Century 21 HK, Century 21 Property Agency and Century 21 Surveyors and determined the indicated value of Century 21 HK, Century 21 Property Agency and Century 21 Surveyors. Regarding the use of price to sales multiple in the valuation process, we have enquired into BMI such basis versus the use of price to earnings multiple or price to book value multiple which are other commonly used benchmarks in valuation. BMI considered that (i) first of all, the volatile and transitory nature of earnings makes the price to earnings multiple rather difficult to interpret; (ii) secondly, price to book value multiple was considered an inappropriate measure as the business of real estate agency is highly related to human capital, which is not reflected in the book value; (iii) price to sales multiple is not as volatile as the price to earnings multiple because the volatility of earnings is magnified by the effect of fixed costs because by definition, change in earnings equals to change in sales multiplied by the operating leverage, which is greater than 1 if there is any fixed cost involved; and (iv) price to sales multiple is particularly appropriate for valuing companies in the early expansion stage. As stated in the Board Letter, the Target Group is in its early expansion stage and is building up a critical number of franchisees and self-owned agencies in Hong Kong and Macau. The management of the Company also believes that such expansion plan of the Target Group is in line with the market trend. Regarding the selection of the three comparable transactions, we were advised by BMI that during the selection period between 1 January 2006 and the date of the Agreement, based on publicly available information, the three comparable transactions represented the only successfully completed transactions of real estate agencies. Given the three comparable transactions are all leading property agency companies in the relevant cities, BMI considered that they are representative as comparable basis in the Valuation Report.

Afterwards, BMI applied a discount rate to the indicated value based on price to sales multiple to determine the valuation as at the date of valuation. Such value was deducted with the expected capital expenditure based on the expansion plans provided by the senior management of the Company after the application of the same discount rate. Such discount rate is the sum of the risk-free rate and a related beta times the market risk premium with the formula stated as follows:

$$E(R_i) = R_f + \beta_{im} (E(R_m) - R_f)$$

where:

 $E(R_i)$ = the expected return on capital

 R_f = the risk-free rate of interest

 β_{im} = the sensitivity of the asset returns to the market returns ("beta")

 $E(R_m)$ = the expected return of the market

 $E(R_{...}) - R_{...}$ = the market premium or risk premium

We were advised by BMI that the yield rate of the 10-year Hong Kong Exchange Fund Notes as at the date of valuation was adopted as the risk-free rate. The beta has been determined as the median of betas of all listed companies in Hong Kong on the Stock Exchange (and four companies had been identified) which had similar business operation with Century 21 HK, Century 21 Property Agency and Century 21 Surveyors. In addition, since Century 21 HK, Century 21 Property Agency and Century 21 Surveyors are still at their early stage of expansion, an early stage risk premium is added. Lastly, in respect of non-systematic risks, BMI had considered the size difference, which is a company-specific risk between Century 21 HK, Century 21 Property Agency and Century 21 Surveyors and the underlying companies of the comparable transactions and thus had made an adjustment in the valuation of the market value of Century 21 HK, Century 21 Property Agency and Century 21 Surveyors with a discount rate to reflect the effect of size difference.

According to the Valuation Report, the market value of the entire equity interests in Century 21 HK, Century 21 Property Agency and Century 21 Surveyors was HK\$465 million. In light of that the Consideration represents a discount of approximately 7.52% to the valuation stated in the Valuation Report, we concur with the Directors that the Consideration is in the interests of the Company and the Independent Shareholders as a whole.

Conditions of the Agreement

Completion of the Agreement is conditional upon fulfillment of the conditions of the Agreement as set out in the section headed "Conditions of the Agreement" in the Board Letter. Given the conditions of the Agreement are for compliance of the relevant provisions of the Listing Rules, enabling due diligence on the Target Group, fulfilling the requirements under the Subfranchise Agreement and other regulatory authorities, keeping warranties true and correct in any material respect and obtaining relevant legal opinions on the Subfranchise Agreement and the Target Group, we concur with the Directors that the conditions of the Agreement are in normal commercial terms and fair and reasonable to the Company and the Independent Shareholders.

As stated in the Board Letter, if after fulfillment (or waiver, as the case may be) of all the conditions of the Agreement, Kingbox shall fail to complete the Acquisition in accordance with the terms and conditions of the Agreement, the deposit of HK\$10 million paid by Kingbox and the interest accrued thereon shall be released to the Vendor and the Vendor shall have no further claim against Kingbox under the Agreement whatsoever. If the Vendor shall fail to complete the Acquisition in accordance with the terms and conditions of the Agreement notwithstanding fulfillment (or waiver, as the case may be) of the conditions of the Agreement, or if the Vendor shall be in breach of any terms, conditions or warranties of the Agreement entitling Kingbox to rescind or terminate the Agreement and Kingbox does by notice in writing to the Vendor rescind or terminate the Agreement, the deposit of HK\$10 million paid by Kingbox shall be returned to Kingbox together with all interests accrued thereon forthwith without prejudice to any other claims and remedies Kingbox may have under the Agreement whatsoever. Given the Vendor may have forgone the possibility of negotiating the sale of the Target Group with other potential investors during the time pending for the completion of the Agreement, we share the view of the Directors that the terms of the refund are on normal commercial terms and fair and reasonable and in the interests of the Company and the Independent Shareholders as a whole.

Right of first refusal

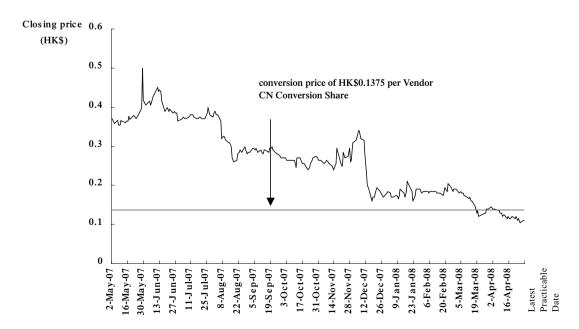
Under the Agreement, the Vendor warranted that he is the sole legal and beneficial owner of Grand Rich, a company incorporated in the BVI, which holds the franchise right to use the brand name "Century 21" in Singapore (the "Singapore Franchise") similar to the arrangement under the Subfranchise Agreement, and that company(ies) wholly-owned or controlled by the Vendor is/are operating a property agency and related business under such brand name in Singapore (collectively, the "Singapore Business"). In consideration of Kingbox entering into the Agreement, the Vendor has granted Kingbox (which the right may be exercisable by any nominee of Kingbox) the right of first refusal to purchase the same in the event that at any time within 5 years from the Completion Date, the Vendor decides or intends to dispose of his interest or shareholding in Grand Rich and/or any of the companies that operate the Singapore Business and/or Grand Rich decides or intends to dispose of the Singapore Franchise and/or any of the said companies decides or intends to dispose of the Singapore Business or any part thereof, such interest or shareholding shall be first offered to Kingbox on terms to be agreed. Given that Kingbox shall have the right but not the obligation to accept such offer under the Agreement, we consider such first right of refusal is in the interests of the Company and the Independent Shareholders.

Vendor CN

The Consideration will be partly satisfied by way of the issue of the Vendor CN in the amount of HK\$130 million to the Vendor or its nominee(s).

(i) Conversion price of the Vendor CN Conversion Shares

The closing price of the New Shares (assuming the Share Consolidation has become unconditional since 2 May 2007 in the context of this letter) during the last 12 months since 2 May 2007 up to and including the Latest Practicable Date were plotted against the conversion price of HK\$0.1375 per Vendor CN Conversion Share in the following graph:



Notes:

- 1. The closing prices of the New Shares (assuming the Share Consolidation becoming unconditional since 2 May 2007) were plotted in the above chart.
- 2. Trading of the New Shares was suspended on 14 August 2007, and 4 to 10 October 2007.
- 3. Closing price of the New Shares on or before 15 November 2007 had also been adjusted in relation to the rights issue of the Company as detailed in the announcement of the Company dated 10 October 2007.

As illustrated in the graph above, during the review period, the closing price of the New Shares dropped from the maximum at HK\$0.4988 on 29 May 2007 to the minimum at HK\$0.105 on 25 April 2008. The premium of the conversion price of each Vendor CN Conversion Share of HK\$0.1375 over the closing price of the New Shares for different periods are set out in the following table:

	Closing price/ average closing price per New Share for	Premium of the issue price over the closing price/average closing price per New Share in
Date/period	the period	the respective period
	(HK\$)	(%)
One month up to and including the Last Trading Day	0.1226	12.15
10 days up to and including the Last Trading Day	0.1135	21.15
5 days up to and including the Last Trading Day	0.11	25
As at the Last Trading Day	0.11	25

The above table shows that the premium of the conversion price over the closing price/average closing price per New Share in the respective period ranges from a premium of approximately 12.15% to a premium of 25%. Given the conversion price of the Vendor CN Conversion Shares represents premium over the recent closing price around the Last Trading Day, we consider the conversion price of the Vendor CN Conversion Shares is fair and reasonable.

(ii) Other principal terms of the Vendor CN

In order to assess the fairness and reasonableness of the terms of the Vendor CN, we have looked into all the recent issues in 2008 until the Latest Practicable Date of convertible bonds/ notes (the "CB Comparables") denominated in Hong Kong dollars by listed companies in Hong Kong on the main board or the growth enterprise market of the Stock Exchange with the principal amount of the convertible bond/note being issued to be more than HK\$100 million and less than HK\$500 million for reference. We believe that the CB Comparables may reflect the recent trend of the terms of convertible bonds/notes with similar size of the Vendor CN in the market. Set out below is a summary of the CB Comparables:

Date of announcement	Company (Stock code)	Principal amount of convertible bond/note (HK\$ million)	Maturity (Years)	Interest rate per annum	Premium/ (discount) of the initial conversion price over/to the closing price of shares on the last trading day prior to the date of the corresponding announcement (%)	Transferability
23 Jun 08	United Metals Holdings Limited (2302)	106.2	3	2	(63.51)	Freely transferable
3 Jun 08	Fulbond Holdings Limited (1041)	160.9	5	6	7.5	Upon prior written approval given by the company
27 May 08	Kai Yuan Holdings Limited (1215)	265.5	2	3.5	1.72	Upon prior written approval given by the company
22 May 08	Grandtop International Holdings Limited (2309)	200	3	0	(10.00)	Not transferable
21 May 08	Emcom International Limited (8220)	150	3	0	(88.60)	Upon prior consent given by the company
3 Apr 08	Shougang Concord Technology Holdings Limited (521)	385	3	3	15.80	Upon prior consent given by the company
25 Mar 08	Wang Sing International Holdings Group Limited (2389)	195.5	2	0	(8.00)	Upon prior written consent given by the company

Date of announcement	Company (Stock code)	Principal amount of convertible bond/note (HK\$ million)	Maturity (Years)	Interest rate per annum	Premium/ (discount) of the initial conversion price over/to the closing price of shares on the last trading day prior to the date of the corresponding announcement (%)	Transferability
10 Mar 08	Kai Yuan Holdings Limited (1215)	170.28	2	3.5	9.32	Upon prior written consent given by the company
5 Mar 08	Smart Rich Energy Finance (Holdings) Limited (1051)	117	3	1	12.32	Freely transferable
4 Mar 08	Riche Multi-Media Holdings Limited (764)	144	10	5	3.23	Upon prior consent given by the company
12 Feb 08	Wah Nam International Holdings Limited (159)	406.5	5	0	(45.45)	Freely transferable
12 Feb 08	Dickson Group Holdings Limited (in liquidation) (313)	225	2	0	(52.38)	Freely transferable
6 Feb 08	Sun Man Tai Holdings Company Limited (433)	444.696	3	0	0	Upon prior written consent given by the company
15 Jan 08	Artel Solutions Group Holdings Limited (931)	358	5	0	4.32	Upon prior written consent given by the company
		Highest	10.00	6.00	15.8	
	The Vendor CN	Lowest 130	2.00	0.00 2	(88.60) 25	Not transferable
	THE TENUOI CIT	150	J	2	23	for 1st year

Source: Website of the Stock Exchange (www.hkex.com.hk)

(a) Conversion and conversion price

The holder(s) of the Vendor CN may convert the whole or any part of the principal amount of the Vendor CN outstanding into New Shares at the price of HK\$0.1375 per Vendor CN Conversion Share. The holder(s) of the Vendor CN is/are restricted to exercise the conversion rights attaching on the Vendor CN to the extent that following such exercise, (i) the holder of the Vendor CN and parties acting in concert with it, taken together, will directly or indirectly, control or be interested in more than 29% (or such percentage as may from time to time be specified in the Takeovers Code as being the level for triggering a mandatory general offer) of the entire issued Shares, or (ii) the Company will be in breach of the minimum public float requirement (currently being 25%) under the Listing Rules. The conversion price of the Vendor CN of HK\$0.1375 per Vendor CN Conversion Share represents a premium of 25% over the closing price of HK\$0.11 per New Share (assuming the Share Consolidation has become unconditional) on the Last Trading Day.

As indicated in the above table setting out the CB Comparables, the premium of 25% represented by the conversion price of the Vendor CN to the closing price of HK\$0.11 per New Share (assuming the Share Consolidation has become unconditional) on the Last Trading Day is even more than the highest premium of approximately 15.8% represented by the CB Comparables on the relevant last trading days (which ranges between a discount of approximately 88.60% and a premium of approximately 15.8%). In this respect, we concur with the view of the Directors that the conversion price of the Vendor CN is fair and reasonable so far as the interests of the Company and the Independent Shareholders are considered.

(b) Interest rate

The Vendor CN carries an interest rate of 2% per annum on the principal amount of the Vendor CN outstanding from time to time payable on the anniversaries of the date of issue of the Vendor CN and on the maturity date of the Vendor CN. We also looked into the interest rates of the CB Comparables to assess the fairness and reasonableness of the Vendor CN. The CB Comparables carry annual interest rates ranging from 0% to 6% (the "Interest Range"). Thus, the 2% interest rate of the Vendor CN lies within the Interest Range.

Based on the above analysis, we consider that the interest rate of the Vendor CN is fair and reasonable so far as the interests of the Company and the Independent Shareholders are concerned.

(c) Maturity and transferability

The Vendor CN has a maturity period of three years from the date of issue, which lies on the lower end of the range of maturity period of the CB Comparables from 2 to 10 years.

The Vendor CN is not transferable within one year from Completion (please also refer to the section headed "Lock-up arrangement for Vendor CN and Vendor CN Conversion Shares" below in this letter) and may be assigned or transferred to any third party (but may not be assigned or transferred to any company or other person which is a connected person of the Company) with the prior written consent of the Company after one year from Completion. As noted from the comparison table above, 9 out of the 14 CB Comparables are transferable upon prior consent given by the relevant companies.

Consequently, we consider that the terms of the Vendor CN in relation to maturity and transferability are normal for convertible debt securities of similar kind.

Having considered the above, we are of the view that the principal terms of the Vendor CN are fair and reasonable and the issue of the Vendor CN as a whole is on normal commercial terms and in the interests of the Company and the Independent Shareholders as a whole.

Lock-up arrangement for Vendor CN and Vendor CN Conversion Shares

The Vendor will at Completion undertake to the Company that he (or his nominee(s)) will not, without the prior consent of the Purchaser, transfer, sell, assign, charge, mortgage or otherwise encumber or dispose of or in any other way deal with the Vendor CN or the Vendor CN Conversion Shares (should the Vendor CN be converted), any part thereof or any interest therein or enter into any agreement to do any of the aforesaid within one year from Completion. We consider that such restriction arrangement on the Vendor CN and the Vendor CN Conversion Shares (should the Vendor CN be converted) is fair and reasonable to the Company and the Independent Shareholders so that the Vendor (or its nominee(s)) would remain as long-term financier(s)/investor(s) of the Company, which may minimize the negative impact on the short term volatility of the New Shares.

Promissory Note

The Promissory Note in the principal sum of HK\$100 million shall be issued by Kingbox to the Vendor or its nominee(s) at Completion to partly satisfy the Consideration and the Company shall join in to execute the Promissory Note as the guarantor of Kingbox.

(i) Interest rate

The interest rate of the Promissory Note is 3% per annum, commencing from the date of issue of the Promissory Note and shall be paid annually and on its maturity. We concur with the Directors that the interest rate of 3% for the Promissory Note is consistent with those offered by the commercial banks in Hong Kong nowadays.

(ii) Prepayment and repayment

The outstanding principal sum of the Promissory Note shall be repaid in full on the last day of the 18 months after the date of issue of the Promissory Note. The Promissory Note may be prepaid all or part on or before the due date for repayment by giving not less than 7 days' prior written notice. We considered that the flexibility associated with the early prepayment feature of the Promissory Note so that the finance cost of the Group in association of the Promissory Note could be controlled with respect to the financing requirement of the Group is fair and reasonable and is in the interests of the Company and the Independent Shareholders as a whole.

(iii) Other terms of the Promissory Note

No application will be made for a listing of the Promissory Note on the Stock Exchange or any other stock exchange.

Holders of the Promissory Note may at any time assign or transfer all or any part of the Promissory Note to a third party not connected to the Company or connected persons of the Company.

As advised by the Directors, in view of the lack of a sustainable profit trend, the Group has experienced difficulties in obtaining sizable bank loans and thus bank financing is considered not the appropriate course to take for the Company to finance part of the Consideration under the present circumstances and the provision of "vendor-financing" by issue of the Promissory Note to the Vendor is in the interests of the Independent Shareholders and the Company. In addition, given the interest rate of the Promissory Note is consistent with those offered by the commercial banks in Hong Kong nowadays and the flexibility associated with the early prepayment feature of the Promissory Note so that the finance cost of the Group in association of the Promissory Note could be controlled with respect to the financing requirement of the Group, we consider that the terms of the Promissory Note, including the interest rate, are fair and reasonable.

Financial effects of the Acquisition

(i) Accounting effect

Following Completion, the financial results of the Target Group will be consolidated into the Group's financial results. In addition, the implementation of the Acquisition is expected to give rise to goodwill. Goodwill represents the excess of the cost of investments (i.e. the Consideration of HK\$430 million) over the fair value of the net identifiable assets of the Target Group to be acquired at Completion. Goodwill is initially recognized as an asset at cost and is subsequently measured at cost less any accumulated impairment losses. The extent to which any goodwill impairment provision may be required in the Group's future financial statement would depend on the assessment as to whether any impairment on goodwill may be necessary.

(ii) Earnings

According to the unaudited pro forma consolidated income statement of the Enlarged Group as set out in Appendix IX to the Circular, net loss attributable to the Shareholders of approximately HK\$73.58 million for the year ended 31 December 2007 would be improved by approximately HK\$9.07 million to approximately HK\$64.51 million upon completion of the Acquisition for the Enlarged Group.

(iii) Net assets

The audited net asset value of the Group attributable to the Shareholders was approximately HK\$247.63 million as at 31 December 2007. According to the unaudited pro forma consolidated balance sheet of the Enlarged Group after the Acquisition as set out in Appendix IX to the Circular, upon completion of the Acquisition, the unaudited pro forma net asset value of the Enlarged Group attributable to the Shareholders would be increased by approximately HK\$7.78 million to approximately HK\$255.41 million.

(iv) Gearing

The gearing ratio of the Group, calculated as total liabilities divided by total assets, was approximately 5.74% as at 31 December 2007. Based on the unaudited pro forma consolidated balance sheet of the Enlarged Group after the Acquisition as set out in Appendix IX to the Circular, the gearing ratio of the Group upon Completion would be approximately 50.72% as at 31 December 2007.

(v) Cashflow

The issue of the Vendor CN to the Vendor is in the interests of the Company as it will not draw on the existing cash resources of the Group for the Acquisition and has no immediate dilution effect on the existing Shareholders. In addition, management of the Company advised that the Company will look for suitable financing methods to cover the shortfall, if any, of the Vendor CN and Promissory Note upon their respective maturities.

The substantial increase in gearing ratio is mainly because of the issue of the Vendor CN and the Promissory Note. We consider that the issue of the Promissory Note and Vendor CN to Vendor for settling part of the Consideration is in the interests of the Company as it will not draw on the existing cash resources of the Group for the Acquisition and has no immediate dilution effect on the existing Shareholders. On the other hand, having considered the benefits of improving the net assets and earnings of the Enlarged Group attributable to the Shareholders upon Completion, we consider that the Acquisition is fair and reasonable in so far as the Company and the Independent Shareholders are concerned. However, it should be noted that the aforementioned analyses based on the unaudited pro forma financial information of the Enlarged Group are for illustrative purpose only and does not purport to represent how the actual results or financial position of the Enlarged Group will be upon Completion.

Dilution effect on the shareholding interests of the Independent Shareholders

The changes in shareholdings of the Company upon Completion under different scenarios are illustrated in the following table:

	As at the Latest Practicable Date		Upon Share Consolidation taking effect		Upon full conversion of the Vendor CN (Note 1)		Upon partial conversion of the Vendor CN (Note 2)	
	Existing Shares	%	New Shares	%	New Shares	%	New Shares	%
Mr. Ng	6,616,992	0.11	1,323,398	0.11	1,323,398	0.06	1,323,398	0.08
Vendor	_	_	_	_	945,454,545	43.03	509,371,782	28.92
Subtotal Independent	6,616,992	0.11	1,323,398	0.11	946,777,943	43.09	510,695,180	29.00
Shareholders	6,251,613,408	99.89	1,250,322,682	99.89	1,250,322,682	56.91	1,250,322,682	71.00
Total	6,258,230,400	100.00	1,251,646,080	100.00	2,197,100,625	100.00	1,761,017,862	100.00

Notes:

- 1. It is a term of the Vendor CN that the holders of the Vendor CN shall not exercise any conversion right attaching to the Vendor CN or to such an extent that results or will result in the holder of the Vendor CN and parties acting in concert with it (within the meaning under the Takeovers Code) beneficially holding more than 29% (or such percentage as may from time to time be specified in the Takeovers Code as being the level for triggering a mandatory general offer) of the then enlarged issued share capital of the Company at the relevant date of conversion of the relevant Vendor CN. Accordingly, this column is shown for illustration purpose only.
- 2. This column is shown to illustrate the shareholding structure if the Vendor, in accordance with the terms of the Vendor CN as described in note 1 above, exercises the conversion rights attaching to the Vendor CN which result in the Vendor and parties acting in concert with it (within the meanings under the Takeovers Code) beneficially holding up to 29% of the then issued share capital of the Company.

Based on the shareholding structure of the Company as set out in the above table, 6,251,613,408 Existing Shares (or 1,250,322,682 New Shares) were held by the Independent Shareholders, representing approximately 99.89% of the issued share capital of the Company as at the Latest Practicable Date. Immediately upon Completion and after full conversion of the Vendor CN, the Independent Shareholders will hold 1,250,322,682 New Shares, representing approximately 56.91% of the enlarged issued share capital of the Company. However, it is a term of the Vendor CN that the holders of the Vendor CN shall not exercise any conversion right attaching to the Vendor CN or to such an extent that results or will result in the holder of the Vendor CN and parties acting in concert with it (within the meaning under the Takeovers Code) beneficially holding more than 29% (or such percentage as may from time to time be specified in the Takeovers Code as being the level for triggering a mandatory general offer) of the then enlarged issued share capital of the Company at the relevant date of conversion of the relevant Vendor CN. Accordingly, this scenario is for illustration purpose only. Immediately upon Completion and after partial conversion of the Vendor CN Conversion Shares so that the Vendor and parties acting in concert with it (within the meanings under the Takeovers Code) beneficially holding up to 29% of the then issued share capital of the Company, Independent Shareholders will still hold 1,250,322,682 New Shares, representing approximately 71% of the enlarged issued share capital of the Company. Independent Shareholder should also note the dilution effect from the issue of the Placing Shares and the conversion of the Placing CN as stated under the section headed "Shareholding structures" in the Board Letter.

RECOMMENDATION

Taking into consideration of the above mentioned principal factors and reasons, in particular:

- (i) the Acquisition is in line with the business strategy of the Group to seek prosperous and lucrative investments that will benefit the Group;
- (ii) the property market in Hong Kong in general has recovered from the bottom since the mid of 2003;

- (iii) the low interest rate environment, declining property supply and strong demand for residential properties will continue to support the property market and in turn benefit the business of the Target Group;
- (iv) the increasing trends of the aggregate of revenues and earnings for Century 21 HK, Century 21 Property Agency and Century 21 Surveyors for the three years ended 31 March 2008 respectively and in particular, high rate of growth in earnings for Century 21 HK, Century 21 Property Agency and Century 21 Surveyors for the year ended 31 March 2008;
- (v) the Consideration represents a discount of approximately 7.52% to the valuation stated in the Valuation Report;
- (vi) the conditions of the Agreement are in normal commercial terms and fair and reasonable to the Company and the Independent Shareholders;
- (vii) the issue of the Vendor CN to the Vendor is in the interests of the Company as it will not draw on the existing cash resources of the Group for the Acquisition and has no immediate dilution effect on the existing Shareholders and management of the Company advised that the Company will look for suitable financing methods to cover the shortfall, if any, of the Vendor CN and Promissory Note upon their respective maturities;
- (viii) the premium of 25% represented by the conversion price of the Vendor CN to the closing price of HK\$0.11 per New Share (assuming the Share Consolidation has become unconditional) on the Last Trading Day is even more than the highest premium of approximately 15.8% represented by the CB Comparables on the relevant last trading days (which ranges between a discount of approximately 88.60% and a premium of approximately 15.8%);
- (ix) the 2% interest rate of the Vendor CN lies within the Interest Range;
- (x) the terms of the Vendor CN in relation to maturity and transferability are normal for convertible debt securities of similar kind:
- (xi) the lock-up arrangement on the Vendor CN and the Vendor CN Conversion Shares (should the Vendor CN be converted) is fair and reasonable to the Company and the Independent Shareholders so that the Vendor (or its nominee(s)) would remain as long-term financier(s)/ investor(s) of the Company, which may minimize the negative impact on the short term volatility of the New Shares;
- (xii) with the lack of a sustainable profit trend, the Group has experienced difficulties in obtaining sizable bank loans and thus bank financing is considered not the appropriate course to take for the Company to finance part of the Consideration under the present circumstances and the provision of "vendor-financing" by issue of the Promissory Note to the Vendor is in the interests of the Independent Shareholders and the Company;
- (xiii) the interest rate of 3% for the Promissory Note is consistent with those offered by the commercial banks in Hong Kong nowadays;

- (xiv) the flexibility associated with the early prepayment feature of the Promissory Note so that the finance cost of the Group in association of the Promissory Note could be controlled with respect to the financing requirement of the Group; and
- (xv) the improvement in net assets and earnings of the Enlarged Group attributable to the Shareholders upon Completion,

we consider that, the terms of the Acquisition (including the issue of Vendor CN) are fair and reasonable so far as the Independent Shareholders are concerned and the Acquisition (including the issue of Vendor CN) is in the interests of the Company and the Independent Shareholders as a whole. We also consider that the terms of the Agreement were entered into upon normal commercial terms and in the ordinary and usual course of business of the Group. Accordingly, we recommend the Independent Shareholders, as well as the Independent Board Committee to advise the Independent Shareholders, to vote in favour of the ordinary resolution to be proposed at the SGM to approve the Acquisition (including the issue of Vendor CN).

Yours faithfully,
For and on behalf of
Veda Capital Limited
Hans Wong Julisa Fong
Managing Director Executive Director

1. SUMMARY OF FINANCIAL INFORMATION

A summary of the published results and the assets, liabilities and minority interests of the Group for the last three financial years ended 31 December 2007 are set out below. This summary does not form part of the audited financial statements.

Results

	For the year ended 31 December 2005 2006		
	HK\$'000	HK\$'000	2007 HK\$'000
Turnover	179,128	132,632	132,987
(Loss) Profit before taxation Taxation	12,044 (873)	(36,457) (76)	(74,799) (171)
(Loss) Profit for the year	11,171	(36,533)	(74,970)
Attributable to: Equity holders of the Company Minority interests	10,056 1,115 11,171	(36,610) 77 (36,533)	(73,579) (1,391) (74,970)
Assets, liabilities and minority interests	_		
	2005 HK\$'000	At 31 December 2006 HK\$'000	2007 HK\$'000
Total assets Total liabilities	140,282 (53,090)	126,653 (57,039)	262,708 (15,074)
Net Assets	87,192	69,614	247,634
Equity attributable to equity holders of the Company Minority interests	85,646 1,546	68,152 1,462	247,634 —
Total Equity	87,192	69,614	247,634

2. AUDITED FINANCIAL INFORMATION ON THE GROUP

Set out below is a reporduction of the text of the audited financial statements of the Group together with the notes to the financial statements contained on pages 27 to 111 of the annual report of the Company for the year ended 31 December 2007.

CONSOLIDATED INCOME STATEMENT

For the year ended 31 December 2007

	Notes	2007 HK\$'000	2006 HK\$'000
Continuing operations			
Turnover and revenue Cost of sales	5	132,987 (129,977)	130,085 (129,847)
Gross profit Other income Distribution costs Administrative expenses Loss on assignment of an amount due from a	6	3,010 2,061 (3,379) (21,985)	238 1,178 (2,258) (28,465)
subsidiary upon disposal Other expenses Gain on disposal of subsidiaries Finance costs	33(a) 8(a)	(68,559) (5,420) 20,413 (940)	(6,152) — (930)
Loss before taxation	8	(74,799)	(36,389)
Taxation	11	(171)	(76)
Loss for the year from continuing operations	11	(74,970)	(36,465)
Discontinued operation Loss for the year from discontinued operation	12	_	(68)
Loss for the year		(74,970)	(36,533)
Attributable to: Equity holders of the Company Minority interests	14	(73,579) (1,391)	(36,610)
Loss for the year		(74,970)	(36,533)
		HK cents	HK cents (restated)
Loss per share From continuing and discontinued operations	15		
Basic Diluted		(3.30) N/A	(3.15) N/A
From continuing operations Basic Diluted	60	(3.30) N/A	(3.14) N/A

CONSOLIDATED BALANCE SHEET

As at 31 December 2007

	Notes	2007 HK\$'000	2006 HK\$'000
Non-current assets Property, plant and equipment Goodwill Prepaid lease payments Club debenture	16 17 18	155 — — —	52,551 4,201 3,327 220
		155	60,299
Current assets Inventories Trade and other receivables Financial assets at fair value	20 21	15,546	7,175 32,648
through profit or loss Current portion of prepaid	22	11,339	_
lease payments Bank balances and cash Tax recoverable	18 23	235,437 231 262,553	72 7,136 196 47,227
Non-current assets classified as held for sale	13		
Current liabilities Trade and other payables Current portion of	24	15,074	42,532
interest-bearing borrowings Current portion of obligations	25	_	8,800
under finance leases	26		1,813
		15,074	53,145
Liabilities associated with non-current assets classified as held for sale	13		2,093
		15,074	55,238
Net current assets		247,479	11,116
Total assets less current liabilities		247,634	71,415

	Notes	2007 HK\$'000	2006 <i>HK</i> \$'000
Non-current liabilities			
Long-term obligations under			
finance leases	26		1,801
			1,801
NET ASSETS		247,634	69,614
Capital and Reserves			
Share capital	29	156,456	19,536
Reserves		91,178	48,616
Equity attributable to equity			
holders of the Company		247,634	68,152
Minority interests			1,462
TOTAL EQUITY		247,634	69,614

BALANCE SHEET

As at 31 December 2007

	Notes	2007 HK\$'000	2006 HK\$'000
Non-current asset			
Interest in subsidiaries	19	1	1
Current assets			
Other receivables	21	242,988	69,604
Bank balances and cash	23	19,307	1,947
		262,295	71,551
Current liabilities			
Other payables	24	1,745	2,941
Net current assets		260,550	68,610
NET ASSETS		260,551	68,611
Capital and reserves			
Share capital	29	156,456	19,536
Reserves	30	104,095	49,075
TOTAL EQUITY		260,551	68,611

CONSOLIDATED STATEMENT OF CHANGES IN EQUITY

Attributable to	aanity l	naldare af	tha C	amnany

				Share	Convertible	I	Accumulated			
	Share	Share	Capital	options	notes equity	Translation	profits		Minority	Total
	capital	premium	reserve	reserve	reserve	reserve	(losses)	Total	interests	equity
	HK\$'000	HK\$'000	HK\$'000	HK\$'000	HK\$'000	HK\$'000	HK\$'000	HK\$'000	HK\$'000	HK\$'000
At 1 January 2006	15,785	35,193	2,099			1,399	31,170	85,646	1,546	87,192
Exchange difference on translation of financial statements of overseas subsidiaries recognised										
directly in equity	_	_	_	_	_	1,710	_	1,710	_	1,710
Released on disposal of										
subsidiaries	_	_	_	_	_	_	_	_	(161)	(161)
(Loss) Profit for the year							(36,610)	(36,610)	77	(36,533)
Total recognised income and										
expenses for the year						1,710	(36,610)	(34,900)	(84)	(34,984)
Issue of shares upon										
placement of shares	3,000	9,000	_	_	_	_	_	12,000	_	12,000
Equity settled share-based										
payment transactions	_	_	_	1,868	_	_	_	1,868	_	1,868
Issue of shares upon										
exercise of share options	751	4,799	_	(1,868)	_	_	_	3,682	_	3,682
Share issue expense		(144)						(144)		(144)
At 31 December 2006	19,536	48,848	2,099			3,109	(5,440)	68,152	1,462	69,614

Attributable to equity holders of the Company

				Share	Convertible					
	Share	Share	Capital	options	notes equity	Translation	Accumulated		Minority	Total
	capital	premium	reserve	reserve	reserve	reserve	losses	Total	interests	equity
	HK\$'000	HK\$'000	HK\$'000	HK\$'000	HK\$'000	HK\$'000	HK\$'000	HK\$'000	HK\$'000	HK\$'000
At 1 January 2007	19,536	48,848	2,099			3,109	(5,440)	68,152	1,462	69,614
Released on disposal of										
subsidiaries	_	_	_	_	_	(3,109)	_	(3,109)	(71)	(3,180)
Loss for the year							(73,579)	(73,579)	(1,391)	(74,970)
Total recognised income and										
expenses for the year						(3,109)	(73,579)	(76,688)	(1,462)	(78,150)
Issue of shares upon										
placement of shares	10,250	32,710	_	_	_	_	_	42,960	_	42,960
Equity settled share-based										
payment transactions	_	_	_	2,282	_	_	_	2,282	_	2,282
Issue of shares upon										
exercise of share options	828	6,086	_	(2,282)	_	_	_	4,632	_	4,632
Issue of convertible notes	_	_	_	_	4,361	_	_	4,361	_	4,361
Issue of shares upon conversion of										
convertible notes	8,500	26,032	_	_	(4,361)	_	_	30,171	_	30,171
Rights issue	117,342	61,017	_	_	_	_	_	178,359	_	178,359
Share issue expense		(6,595)						(6,595)		(6,595)
At 31 December 2007	156,456	168,098	2,099				(79,019)	247,634		247,634

CONSOLIDATED CASH FLOW STATEMENT

	2007 HK\$'000	2006 HK\$'000
Cash flows from operating activities		
Loss before taxation	(74,799)	(36,457)
Adjustments for:	(,)	(==, == ,)
Depreciation of property,		
plant and equipment	1,901	5,336
Impairment loss recognised in	,	,
respect of trade receivables	_	1,451
Impairment loss on goodwill	4,201	1,136
Provision for obsolete inventories		1,516
Loss on assignment of an amount		
due from a subsidiary upon		
disposal	68,559	_
Equity settled share-based		
transactions	2,282	1,868
Loss on disposal of property,		
plant and equipment	62	42
Gain on disposal of subsidiaries	(20,413)	(355)
Amortisation of prepaid lease		102
payments	63	182
Net exchange gain	040	(398)
Finance costs	940	930
Interest income	(1,470)	(71)
Operating loss before working		
capital changes	(18,674)	(24,820)
(Increase) Decrease in inventories	(2,289)	16
Increase in financial assets at fair	(-,,	
value through profit or loss	(11,339)	
Decrease in trade and other	, ,	
receivables	3,285	9,666
Increase in trade and other		
payables	1,082	4,047
Cash used in operations	(27,935)	(11,091)
Income taxes refund (paid)	114	(2,006)
NI-A I I 'n I'n		
Net cash used in operating activities	(27.921)	(12.007)
activities	(27,821)	(13,097)
Cash flows from investing activities		
Interest received	1,470	71
Purchase of property, plant	,	
and equipment	(44)	(4,194)
Deposit paid for acquisition of	` ,	, , ,
property, plant and equipment	(2,657)	
Net cash outflow from disposal of		
subsidiaries	(4,279)	(242)
Not such used in immedia a		
Net cash used in investing activities	(5.510)	(1.265)
activities	(5,510)	(4,365)

	2007 HK\$'000	2006 HK\$'000
Cash flows from financing activities		
Net proceeds from issue of new shares	221,319	11,856
Issue of shares on exercise of	4.600	2.602
share options	4,632	3,682
Proceeds from issue of convertible notes	34,000	
Shares issue expenses	(6,595)	_
Interest paid	(314)	(543)
Proceeds from new interest-bearing	(314)	(343)
borrowings	9,200	10,000
Repayment of interest-bearing	, , , ,	-,
borrowings	_	(4,262)
Interest element paid on obligations		
under finance leases	(94)	(387)
Repayment of obligations under		
finance leases	(587)	(1,656)
N 1 1 C		
Net cash generated from	261.561	10.600
financing activities	261,561	18,690
Net increase in cash and cash		
equivalents	228,230	1,228
oqui, uionis	===,===	1,220
Cash and cash equivalents		
at beginning of year	7,207	6,044
700		(C.
Effect on exchange rate changes		(65)
Cook and cook assistatores		
Cash and cash equivalents		
at end of year, represented by bank balances and cash	235,437	7,207
by bank balances and cash	233,737	7,207
Analysis of the haloness of each and		
Analysis of the balances of cash and cash equivalents		
Bank balances and cash	235,437	7,136
Cash and cash equivalents attributable	233,437	7,130
to the non-current assets held		
for sale	_	71
	235,437	7,207

NOTES TO THE FINANCIAL STATEMENTS

For the year ended 31 December 2007

1. GENERAL INFORMATION

GFT Holdings Limited (the "Company") is a limited liability company incorporated in Bermuda and its shares are listed on The Stock Exchange of Hong Kong Limited (the "Stock Exchange"). The address of the Company's registered office and principal place of business are disclosed in the Corporate Information section on page 2 of this annual report.

The principal activities of the Company and its subsidiaries (the "Group") are trading of toy, gift and premium products and securities trading and investments.

The financial statements on pages 27 to 111 have been prepared in accordance with Hong Kong Financial Reporting Standards ("HKFRSs"), which collective term includes all applicable individual Hong Kong Financial Reporting Standards, Hong Kong Accounting Standards and Interpretations issued by the Hong Kong Institute of Certified Public Accountants ("HKICPA"). These financial statements also include the applicable disclosure requirements of the Hong Kong Companies Ordinance and the Rules Governing the Listing of Securities on the Stock Exchange (the "Listing Rules").

The financial statements for the year ended 31 December 2007 were approved by the board of directors on 21 April 2008.

2. ADOPTION OF NEW OR AMENDED HKFRSS

From 1 January 2007, the Group has applied, for the first time, the following new standards, amendment and interpretations (the "new HKFRSs") issued by the HKICPA, which are first effective for the Group's accounting period beginning on 1 January 2007 and are relevant to the Group.

HKAS 1 (Amendment) Capital Disclosures

HKFRS 7 Financial Instruments: Disclosures

The adoption of HKAS 1 (Amendment) and HKFRS 7 has had no material financial impact on the Group's results and financial position in the current and prior accounting periods but gives rise to additional disclosures in the consolidated financial statements:

2.1 HKAS 1 (Amendment) – Capital Disclosures

HKAS 1 (Amendment) introduces additional disclosure requirements to provide information about the level of capital and the Group's capital management objectives, policies and procedures. The new disclosures that become necessary due to this change are set out in note 35.

2. ADOPTION OF NEW OR AMENDED HKFRSS (Continued)

2.2 HKFRS 7 – Financial Instruments : Disclosures

HKFRS 7 is mandatory for accounting period beginning on or after 1 January 2007. It replaces and amends the disclosure requirements previously set out in HKAS 32 -Financial Instruments: Presentation and Disclosures. As a result of the adoption of HKFRS 7, the Group's financial statements for the year ended 31 December 2007 include expanded disclosure about the significance of the Group's financial instruments and the nature and the extent of risks arising from those instruments, compared with the information previously required to be disclosed by HKAS 32.

2.3 New and amended HKFRSs that have been issued but are not yet effective

The Group has not early adopted the following standards or interpretations that have been issued but are not yet effective as at 31 December 2007.

HKAS 1 (Revised)	Presentation of Financial Statements ¹
------------------	---------------------------------------------------

HKAS 23 (Revised) Borrowing Costs¹

HKAS 27 (Revised) Consolidated and Separate Financial Statements⁵

HKFRS 2 (Amendment) Share-based Payment - Vesting Conditions and Concellations¹

HKFRS 3 (Revised) Business Combinations⁵

HKFRS 8 Operating Segments¹

HK(IFRIC) – Int 11 HKFRS 2 - Group and Treasury Share Transactions²

HK(IFRIC) – Int 12 Service Concession Arrangements³

HK(IFRIC) – Int 13 Customer Loyalty Programmes⁴

HK(IFRIC) – Int 14 HKAS 19 – The Limit on a Defined Benefit Asset, Minimum

Funding Requirements and their Interaction³

Notes:

- Effective for annual periods beginning on or after 1 January 2009
- ² Effective for annual periods beginning on or after 1 March 2007
- Effective for annual periods beginning on or after 1 January 2008
- ⁴ Effective for annual periods beginning on or after 1 July 2008
- ⁵ Effective for annual periods beginning on or after 1 July 2009

2. ADOPTION OF NEW OR AMENDED HKFRSS (Continued)

2.3 New and amended HKFRSs that have been issued but are not yet effective (Continued)

Among these new standards and interpretations, HKAS 1 (Revised) is expected to be relevant to the Group's financial statements.

Amendment to HKAS 1 - Presentation of Financial Statements

This amendment affects the presentation of owner changes in equity and introduces a statement of comprehensive income. Preparers will have the option of presenting items of income and expense and components of other comprehensive income either in a single statement of comprehensive income with subtotals, or in two separate statements (a separate income statement followed by a statement of other comprehensive income). This amendment does not affect the financial position or results of the Group but will give rise to additional disclosures. Management is currently assessing the detailed impact of this amendment on the Group's consolidated financial statements.

The directors of the Company are currently assessing the impact of the other new standards and interpretations but are not yet in a position to state whether they would have material impact on the Group's financial statements.

3. SUMMARY OF SIGNIFICANT ACCOUNTING POLICIES

3.1 Basis of preparation

The measurement basis used in the preparation of these financial statements is historical cost, except for (1) certain financial instruments, which are measured at fair value as explained in note 22 to the financial statements; and (2) non-current assets held for sales, which are stated at lower of carrying amount and fair value less costs to sell as explained in note 13 to the financial statements.

3.2 Basis of consolidation

The consolidated financial statements include the financial statements of the Company and all of its subsidiaries made up to 31 December each year.

3.3 Subsidiaries

A subsidiary is an entity, in which the Company, directly or indirectly, has the power to govern the financial and operating policies so as to obtain benefits from its activities.

Investment in subsidiaries is included in the Company's balance sheet at cost less impairment losses. The carrying amount of investment is reduced to its recoverable amount on an individual basis. The results of subsidiaries are accounted for by the Company on the basis of dividends received and receivable.

All intra-group transactions and balances, income and expenses are eliminated on consolidation. Unrealised losses resulting from intra-group transactions are eliminated in the same way as unrealised profits but only to the extent that there is no evidence of impairment.

3. SUMMARY OF SIGNIFICANT ACCOUNTING POLICIES (Continued)

3.3 Subsidiaries (Continued)

Minority interest represents the portion of the profit or loss and net assets of a subsidiary attributable to equity interests that are not owned by the Group and are not the Group's financial liabilities.

Minority interests are presented in the consolidated balance sheet within equity, separately from the equity attributable to the equity holders of the Company. Profit or loss attributable to the minority interests are presented separately in the consolidated income statement as an allocation of the Group's results. Where losses applicable to the minority exceeds the minority interests in the subsidiary's equity, the excess and further losses applicable to the minority are allocated against the minority interest to the extent that the minority has a binding obligation and is able to make an additional investment to cover the losses. Otherwise, the losses are charged against the Group's interests. If the subsidiary subsequently reports profits, such profits are allocated to the minority interest only after the minority's share of losses previously absorbed by the Group has been recovered.

3.4 Goodwill

Goodwill represents the excess of the cost of a business combination or an investment over the Group's interest in the net fair value of the acquiree's identifiable assets, liabilities and contingent liabilities.

Goodwill is stated at cost less accumulated impairment losses. Goodwill is allocated to cash-generating units and is tested annually for impairment, see note 17 to the financial statements.

Any excess of the Group's interest in the net fair value of the acquiree's identifiable assets, liabilities and contingent liabilities over the cost of a business combination is recognised immediately in profit or loss.

On subsequent disposal of a subsidiary, the attributable amount of goodwill capitalised is included in the determination of the amount of gain or loss on disposal.

3.5 Property, plant and equipment

Property, plant and equipment, other than construction in progress, are stated at cost less accumulated depreciation and accumulated impairment losses. The cost of an item of property, plant and equipment comprises its purchase price and any directly attributable costs of bringing the asset to its working condition and location for its intended use. Repairs and maintenance are charged to the income statement during the year in which they are incurred.

3. SUMMARY OF SIGNIFICANT ACCOUNTING POLICIES (Continued)

3.5 Property, plant and equipment (Continued)

Depreciation is provided to write off the cost less accumulated impairment losses of property, plant and equipment, other than construction in progress, over their estimated useful lives as set out below from the date on which they are available for use and after taking into account their estimated residual values, using the straight-line method. Where parts of an item of property, plant and equipment have different useful lives, the cost or valuation of the item is allocated on a reasonable basis and depreciated separately at the following rate per annum:

Buildings Over the shorter of the term of the prepaid land lease or

50 years

Leasehold improvements Over the shorter of the term of the prepaid land lease or 5

years

Plant and machinery 20% - 33.33% Furniture, fixtures and equipment 20% - 33.33% Motor vehicles 20% - 33.33%

Assets held under finance leases are depreciated over the shorter of their expected useful lives or the term of the leases.

The gain or loss arising on disposal is determined as the difference between the sales proceeds and the carrying amount of the asset and is recognised in the income statement.

Subsequent costs are included in the asset's carrying amount or recognised as a separate asset, as appropriate, only when it is probable that future economic benefits associated with the item will flow the Group and the cost of the item can be measured reliably. All other repairs and maintenance are charged to the income statement during the financial period in which they are incurred.

3.6 Construction in progress

Construction in progress is stated at cost less accumulated impairment losses. Cost includes all construction expenditure and other direct costs, including interest costs, attributable to such projects. Costs on completed construction works are transferred to the appropriate asset category. No depreciation is provided in respect of construction in progress until it is completed and available for use.

3.7 Prepaid lease payments

Prepaid lease payments are up-front payments to acquire fixed term interests in lessee-occupied land. The premiums are stated at cost and are amortised over the period of the lease on a straight-line basis to the income statement.

3. SUMMARY OF SIGNIFICANT ACCOUNTING POLICIES (Continued)

3.8 Financial assets

The Group's financial assets include trade and other receivables, financial assets at fair value through profit or loss, cash and cash equivalents and investments in subsidiaries.

The Group's accounting policy for financial assets other than investments in subsidiaries is set out below:

(i) Financial assets at fair value through profit or loss

Finance assets at fair value through profit or loss include financial assets held for trading and financial assets designated upon initial recognition as at fair value through profit or loss.

Financial assets are classified as held for trading if they are acquired for the purpose of selling in the near term. Derivative financial instruments, including equity linked investments are also classified as held for trading unless they are designated upon initial recognition as at fair value through profit or loss.

At balance sheet date, the financial assets are measured at fair value by reference to price quotations for equivalent instruments in an active market provided by financial institutions. Any changes in fair value are recognised in the income statement.

Where a contract contains one or more embedded derivatives, the entire hybrid contract may be designated as a financial asset at fair value through profit or loss, except where the embedded derivative does not significantly modify the cash flows or it is clear that separation of the embedded derivative is prohibited.

Financial assets may be designated at initial recognition as at fair value through profit or loss if the following criteria are met:

- the designation eliminates or significantly reduces the inconsistent treatment that would otherwise arise from measuring the assets or recognising gains or losses on them on a different basis; or
- the assets are part of a group of financial assets which are managed and their performance evaluated on a fair value basis, in accordance with a documented risk management strategy and information about the group of financial assets is provided internally on that basis to the key management personnel; or
- the financial asset contains an embedded derivative that would need to be separately recorded.

Subsequent to initial recognition, the financial assets included in this category are measured at fair value with changes in fair value recognised in income statement.

3. SUMMARY OF SIGNIFICANT ACCOUNTING POLICIES (Continued)

3.8 Financial assets (Continued)

(ii) Loans and receivables

Loans and receivables are non-derivative financial assets with fixed or determinable payments that are not quoted in an active market. Loans and receivables are subsequently measured at amortised cost using the effective interest method, less any impairment losses. Amortised cost is calculated taking into account any discount or premium on acquisition and includes fee that are an integral part of the effective interest rate and transaction cost.

Management determines the classification of its financial assets at initial recognition depending on the purpose for which the financial assets were acquired and where allowed and appropriate, reevaluates this designation at every reporting date.

All financial assets are recognised when, and only when, the Group becomes a party to the contractual provisions of the instrument. Regular way purchases of financial assets are recognised on trade date. When financial assets are recognised initially, they are measured at fair value, plus, in the case of investments not at fair value through profit or loss, directly attributable transaction costs.

Derecognition of financial assets occurs when the rights to receive cash flows from the financial assets expire or are transferred and substantially all of the risks and rewards of ownership have been transferred. At each balance sheet date, financial assets are reviewed to assess whether there is objective evidence of impairment. If any such evidence exists, impairment loss is determined and recognised based on the classification of the financial asset.

Impairment of financial assets

At each balance sheet date, financial assets other than at fair value through profit or loss are reviewed to determine whether there is any objective evidence of impairment. If any such evidence exists, the impairment loss is measured and recognised as follows:

Loans and receivables

If there is objective evidence that an impairment loss on loans and receivables has been incurred, the amount of the loss is measured as the difference between the asset's carrying amount and the present value of estimated future cash flows (excluding future credit losses that have not been incurred) discounted at the financial asset's original effective interest rate (i.e. the effective interest rate computed at initial recognition). The amount of the loss is recognised in income statement for the period in which the impairment occurs.

3. SUMMARY OF SIGNIFICANT ACCOUNTING POLICIES (Continued)

3.8 Financial assets (Continued)

Impairment of financial assets (Continued)

Loans and receivables (Continued)

If, in subsequent period, the amount of the impairment loss decreases and the decrease can be related objectively to an event occurring after the impairment was recognised, the previously recognised impairment loss is reversed to the extent that it does not result in a carrying amount of the financial asset exceeding what the amortised cost would have been had the impairment not been recognised at the date the impairment is reversed. The amount of the reversal is recognised in income statement for the period in which the reversal occurs.

3.9 Financial liabilities

The Group's financial liabilities include trade and other payables, borrowings, finance leases obligations and convertible notes.

Financial liabilities are recognised when the Group becomes a party to the contractual provisions of the instrument. All interest related charges are recognised as an expense in finance costs in the income statement. A financial liability is derecognised when the obligation under the liability is discharged or cancelled or expires.

Where an existing financial liability is replaced by another from the same lender on substantially different terms, or the terms of an existing liability are substantially modified, such an exchange or modification is treated as a derecognition of the original liability and the recognition of a new liability, and the difference in the respective carrying amount is recognised in the income statement.

(i) Trade and other payables

Trade and other payables are recognised initially at fair value and subsequently measured at amortised cost using the effective interest method.

(ii) Borrowings

Borrowings are recognised initially at fair value, net of transaction costs incurred. Borrowings are subsequently stated at amortised cost; any difference between the proceeds (net of transaction costs) and the redemption value is recognised in the income statement over the period of the borrowings using the effective interest method.

Borrowings are classified as current liabilities unless the Group has an unconditional right to defer settlement of the liability for at least twelve months after the balance sheet date.

3. SUMMARY OF SIGNIFICANT ACCOUNTING POLICIES (Continued)

3.9 Financial liabilities (Continued)

(iii) Finance lease liabilities

Finance lease liabilities are measured at initial value less the capital element of lease repayments. (See note 3.16)

(iv) Convertible notes that contain an equity component

Convertible notes that can be converted to equity share capital at the option of the holder, where the number of shares that would be issued on conversion and the value of the consideration that would be received at that time do not vary, are accounted for as compound financial instruments which contain both a liability component and an equity component.

Convertible note issued by the Company that contain both financial liability and equity components are classified separately into respective liability and equity components on initial recognition. On initial recognition, the fair value of the liability component is determined using the prevailing market interest rate for similar non-convertible debts. The difference between the proceeds of the issue of the convertible note and the fair value assigned to the liability component, representing the call option for conversion of the note into equity, is included in equity as convertible note equity reserve.

The liability component is subsequently carried at amortised cost using the effective interest method. The equity component will remain in equity until conversion or redemption of the note.

When the note is converted, the convertible note equity reserve and the carrying value of the liability component at the time of conversion, is transferred to share capital and share premium as consideration for the shares issued. If the note is redeemed, the convertible note equity reserve is released directly to retained profits.

3.10 Cash equivalents

For the purpose of the cash flow statement, cash equivalents represent short-term highly liquid investments which are readily convertible into known amounts of cash and which are subject to an insignificant risk of changes in value, net of bank overdrafts.

3.11 Revenue recognition

Revenue is recognised when it is probable that the economic benefits will flow to the Group and when the revenue and costs, if applicable, can be measured reliably and on the following bases.

Sale of goods is recognised on transfer of risks and rewards of ownership, which generally coincides with the time when the goods are delivered to customers and the title is passed.

3. SUMMARY OF SIGNIFICANT ACCOUNTING POLICIES (Continued)

3.11 Revenue recognition (Continued)

Interest income from financial asset is accrued on a time basis, by reference to the principal outstanding and at the effective interest rate applicable.

Rental income is recognised when the properties are let out and on the straight-line basis over the lease terms.

3.12 Foreign currency translation

Items included in the financial statements of each of the group entities, including subsidiaries are measured using the currency of the primary economic environment in which the group entities operate ("functional currency"). The consolidated financial statements are presented in Hong Kong Dollars (HK\$), which is the Company's functional and presentation currency.

Foreign currency transactions are translated into the functional currency using the exchange rates prevailing at the dates of the transaction. Foreign exchange gains and losses resulting from the settlement of such transactions and from the translation at year-end exchange rates of monetary assets and liabilities denominated in foreign currencies are recognised in the income statement.

Non-monetary items carried at fair value that are denominated in foreign currencies are retranslated at the rates prevailing on the date when the fair value was determined and are reported as part of the fair value gain or loss. Non-monetary items that are measured in terms of historical cost in a foreign currency are not retranslated.

On consolidation, the results and financial position of all the group entities that have a functional currency different from the presentation currency are translated as follows:

- (a) assets and liabilities for each balance sheet presented are translated at the closing rate at the date of the balance sheet:
- (b) income and expenses for each income statement are translated at average exchange rates;
- (c) all resulting exchange differences are recognised as a separate component of equity;
- (d) upon disposal of a group entity, exchange differences relating thereto and previously recognised in reserves are recognised in the income statement as part of the gain or loss on disposal; and
- (e) goodwill and fair value adjustments on identifiable assets acquired arising on an acquisition of a foreign entity are treated as assets and liabilities of that foreign entity and translated at the closing rates. Exchange differences arising are recognised in the translation reserve.

3. SUMMARY OF SIGNIFICANT ACCOUNTING POLICIES (Continued)

3.13 Inventories

Inventories are stated at the lower of cost and net realisable value. Cost, which comprises all costs of purchase and, where applicable, cost of conversion and other costs that have been incurred in bringing the inventories to their present location and condition, is calculated using the weighted average cost method. Net realisable value represents the estimated selling price in the ordinary course of business less the estimated costs of completion and the estimated costs necessary to make the sale.

3.14 Club debenture

Club debenture has indefinite useful life and is measured at cost less accumulated impairment losses.

3.15 Impairment of other assets

At each balance sheet date, the Group reviews internal and external sources of information to determine whether its property, plant and equipment, prepaid lease payments, club debenture and investment in subsidiaries have suffered an impairment loss or impairment loss previously recognised no longer exists or may be reduced. If any such indication exists, the recoverable amount of the asset is estimated, based on the higher of its fair value less costs to sell and value in use. Where it is not possible to estimate the recoverable amount of an individual asset, the Group estimates the recoverable amount of the smallest group of assets that generates cash flows independently (i.e. cash-generating unit).

If the recoverable amount of an asset or a cash-generating unit is estimated to be less than its carrying amount, the carrying amount of the asset or cash-generating unit is reduced to its recoverable amount. Impairment losses are recognised as an expense immediately.

A reversal of impairment loss is limited to the carrying amount of the asset or cash-generating unit that would have been determined had no impairment loss been recognised in prior years. Reversal of impairment loss is recognised in income statement.

3.16 Leases

Leases are classified as finance leases whenever the terms of the lease transfer substantially all the risks and rewards of ownership to the lessee. All other leases are classified as operating leases.

3. SUMMARY OF SIGNIFICANT ACCOUNTING POLICIES (Continued)

3.16 Leases (Continued)

Assets held under finance leases are recognised as assets of the Group at the lower of the fair value of the leased assets and the present value of the minimum lease payments. The corresponding liability to the lessor is included in the balance sheet as finance lease obligation. Finance charges, which represent the difference between the total leasing commitments and the fair value of the assets acquired, are charged to the income statement over the term of the relevant lease so as to produce a constant periodic rate of charge on the remaining balance of the obligations for each accounting period.

Rentals payable under operating leases are charged to income on a straight-line basis over the term of the relevant lease.

Lease incentives are recognised in the income statement as an integral part of the net consideration agreed for the use of the leased asset. Contingent rentals are recognised as expenses in the accounting period in which they are incurred.

3.17 Employee benefits

Defined contribution plans

The obligations for contributions to defined contribution retirement scheme are recognised as an expense in the income statement as incurred and are reduced by contributions forfeited by those employees who leave the scheme prior to vesting fully in the contributions. The assets of the scheme are held separately from those of the Group in an independently administered fund.

3.18 Share-based payment transactions

Equity-settled transactions

The fair value of share options granted to employees is recognised as an employee cost with a corresponding increase in a reserve within equity. The fair value is measured at grant date using the Black-Scholes pricing model, taking into account the terms and conditions upon which the options were granted. Where the employees have to meet vesting conditions before becoming unconditionally entitled to the options, the total estimated fair value of the options is spread over the vesting period, taking into account the probability that the options will vest.

3. SUMMARY OF SIGNIFICANT ACCOUNTING POLICIES (Continued)

3.18 Share-based payment transactions (Continued)

Equity-settled transactions (Continued)

During the vesting period, the number of share options that is expected to vest is reviewed. Any adjustment to the cumulative fair value recognised in prior years is charged/credited to the income statement for the year of the review, unless the original employee expenses qualify for recognition as an asset, with a corresponding adjustment to the share options reserve. On vesting date, the amount recognised as an expense is adjusted to reflect the actual number of options that vest (with a corresponding adjustment to the capital reserve) except where forfeiture is only due to not achieving vesting conditions that relate to the market price of the Group's shares. The equity amount is recognised in the share options reserve until either the option is exercised (when it is transferred to the share premium account) or the option expires (when it is released directly to accumulated profits). Share-based payment transactions in which the Company grants share options to subsidiaries' employees are accounted for as an increase in value of investments in subsidiaries in the Company's balance sheet which is eliminated on consolidation.

3.19 Taxation

The charge for current income tax is based on the results for the year as adjusted for items that are non-assessable or disallowed. It is calculated using tax rates that have been enacted or substantively enacted by the balance sheet date.

Deferred tax is provided, using the liability method, on all temporary differences at the balance sheet date between the tax bases of assets and liabilities and their carrying amounts in the financial statements. However, if the deferred tax arises from initial recognition of an asset or liability in a transaction other than a business combination that at the time of the transaction affects neither the accounting profit nor taxable profit or loss, it is not accounted for.

The deferred tax liabilities and assets are measured at the tax rates that are expected to apply to the period when the asset is recovered or the liability is settled, based on tax rates and tax laws that have been enacted or substantively enacted at the balance sheet date. Deferred tax assets are recognised to the extent that it is probable that future taxable profit will be available against which the deductible temporary differences, tax losses and credits can be utilised.

3. SUMMARY OF SIGNIFICANT ACCOUNTING POLICIES (Continued)

3.20 Related parties

A party is related to the Group if

- (a) directly, or indirectly through one or more intermediaries, the party controls, is controlled by, or is under common control with, the Group; or has an interest in the Group that gives it significant influence over the Group; or has joint control over the Group;
- (b) the party is an associate of the Group;
- (c) the party is a joint venture in which the Group is a venturer;
- (d) the party is a member of the key management personnel of the Group or its parent;
- (e) the party is a close member of the family of any individual referred to in (a) or (d);
- (f) the party is an entity that is controlled, jointly controlled or significantly influenced by or for which significant voting power in such entity resides with, directly or indirectly, any individual referred to in (d) or (e); or
- (g) the party is a post-employment benefit plan for the benefit of employees of the Group, or of any entity that is a related party of the Group.

3.21 Segment reporting

A segment is a distinguishable component of the Group that is engaged either in providing products or services (business segment), or in providing products or services within a particular economic environment (geographical segment), which is subject to risks and rewards that are different from those of other segments.

In accordance with the Group's internal financial reporting system, the Group has chosen business segment information as the primary reporting format and geographical segment information as the secondary reporting format for the purposes of these financial statements.

Segment revenue, expenses, results, assets and liabilities include items directly attributable to a segment as well as those that can be allocated on a reasonable basis to that segment. Segment revenue, expenses, assets and liabilities are determined before intra-group balances and intra-group transactions are eliminated as part of the consolidation process, except to the extent that such intra-group balances and transactions are between Group entities within a single segment. Inter-segment pricing is based on similar terms as those available to other external parties.

Segment capital expenditure is the total cost incurred during the period to acquire segment assets (both tangible and intangible) that are expected to be used for more than one period.

3. SUMMARY OF SIGNIFICANT ACCOUNTING POLICIES (Continued)

3.21 Segment reporting (Continued)

Unallocated items mainly comprise financial and corporate assets, interest-bearing loans, borrowings, tax balances, corporate and financing expenses.

3.22 Assets held for sale

Assets and disposal group are classified as held for sale if their carrying amount is recovered principally through a sale transaction rather than through continuing use. This condition is regarded as met only when the sale is highly probable and the asset (or disposal group) is available for immediate sale in its present condition. Those assets (and disposal group), other than financial assets, classified as held for sale are measured at the lower of carrying amount and fair value less costs to sell.

3.23 Discontinued operation

A discontinued operation is a clearly distinguishable component of the Group's business that has been disposed of or is classified as held for sale, which represents a separate major line of business or geographical area of operations of the Group.

4. CRITICAL ACCOUNTING ESTIMATES AND JUDGEMENTS

Estimates and judgements are continually evaluated and are based on historical experience and other factors, including expectations of future events that are believed to be reasonable under the circumstances.

The Group makes estimates and assumptions concerning the future. The resulting accounting estimates will, by definition, seldom equal the related actual results. The estimates and assumptions that have a significant risk of causing a material adjustment to the carrying amounts of assets and liabilities within the next financial year are discussed below:

Estimated useful life and depreciation of property, plant and equipment

The Group depreciates the property, plant and equipment over their estimated useful lives and after taking into account of their estimated residual values, using the straight line method. The estimated useful life reflects the directors' estimate of the periods that the Group intends to derive future economic benefits from the use of the Group's property, plant and equipment. The residual values reflect the directors' estimated amount that the Group would currently obtain from disposal of the assets, after deducting the estimated costs of disposal, if the assets were already of the age and in the condition expected at the end of its useful life.

4. CRITICAL ACCOUNTING ESTIMATES AND JUDGEMENTS (Continued)

Estimated impairment of goodwill

Determining whether goodwill is impaired required an estimated of the value in use of the cash-generating units to which goodwill has been allocated. The value in use calculation requires the Group to estimate the future cash flows expected to arise from the cash-generating units and a suitable discount rate in order to calculate the present value. Where the actual cash flows are less than expected, a material impairment loss may arise. During the year, the directors determined that goodwill has impaired and such impairment has been recognised in the consolidated income statement.

Estimated impairment of receivables and other receivables

The policy for the impairment of receivables and other receivables of the Group is based on, where appropriate, the evaluation and ageing analysis of accounts. A considerable amount of judgement is required in assessing the ultimate realisation of these receivables, including the current creditworthiness and the past collection history for each debtor. If the financial conditions of debtors of the Group were to deteriorate, resulting in an impairment of their ability to make payments, additional provision for impairment may be required.

5. TURNOVER AND REVENUE

Turnover and revenue represent sale of goods at invoiced value to customers net of return and discounts.

		2007	2006
		HK\$'000	HK\$'000
	Continuing operations	132,987	130,085
	Discontinued operation (Note 12)		2,547
		132,987	132,632
6.	OTHER INCOME		
		2007	2006
		HK\$'000	HK\$'000
	Interest income on financial assets		
	carried at amortised cost	1,631	71
	Rental income	_	159
	Sundry income	430	948
		2,061	1,178

7. SEGMENT INFORMATION

Segment information is presented in respect of the Group's business and geographical segments. Business segments information is chosen as the primary reporting format because it is more relevant to the Group's internal financial reporting.

An analysis of the Group's turnover, operating results, assets, liabilities and other information by business segment is presented as below:

Nature of business

Business segments

Business Segment

The Group comprises the following main business segments:

1.	Toy products trading and manufacturing	Sourcing, manufacturing and distribution of toy, gift and premium products
2.	Securities trading and investments	Trading and investing of marketable securities
3.	Consumer products trading and manufacturing (note)	Sourcing, manufacturing and distribution of consumer products

activities

Note: The disposal transactions of this business segment have been completed on 22 June 2006, no discontinued operation presented in the business segments for the year ended 31 December 2007.

7. **SEGMENT INFORMATION** (Continued)

Business segments (Continued)

	Continuing operations				
	Toy products	Securities			
	trading and	trading and			
	manufacturing	investments	Consolidated		
	HK\$'000	HK\$'000	HK\$'000		
Turnover					
Revenue from external customers	132,987		132,987		
Segment results	(14,343)	(746)	(15,089)		
Unallocated other income			1,177		
Unallocated operating					
expenses			(11,801)		
Loss on assignment of an					
amount due from a					
subsidiary upon disposal			(68,559)		
Gain on disposal of subsidiaries			20,413		
Finance costs			(940)		
Loss before taxation			(74,799)		
Taxation			(171)		
Loss for the year			(74,970)		

Business segments (Continued)

	Continuing operations		
	Toy products	Securities	
	trading and	trading and	
	manufacturing	investments	Consolidated
	HK\$'000	HK\$'000	HK\$'000
ASSETS			
Segment assets	15,606	26,574	42,180
Unallocated corporate assets			220,528
Total assets			262,708
Liabilities			
Segment liabilities	13,269	_	13,269
Unallocated corporate liabilities			1,805
Total liabilities			15,074
Other information			
Capital expenditure:			
Business segment	12	_	12
Unallocated items			32
Depreciation:			
Business segment	1,878	_	1,878
Unallocated items			23
Amortisation on prepaid lease			
payments	63	_	63
Significant non-cash expenses			
(other than depreciation			
and amortisation):			
Business segment	2,282	1,218	3,500
Unallocated items			4,263

Business segments (Continued)

	Con	tinuing operations		Discontinued operation	
	Toy products trading and manufacturing HK\$'000	Securities trading and investments HK\$'000	Total HK\$'000	Consumer products trading and manufacturing HK\$'000	Consolidated HK\$'000
Turnover					
Revenue from external					
customers	130,085		130,085	2,547	132,632
Segment results	(26,285)	(18)	(26,303)	(423)	(26,726)
Unallocated other income			113	_	113
Unallocated operating					
expenses			(9,269)	_	(9,269)
Gain on disposal of					
subsidiaries			_	355	355
Finance costs		-	(930)		(930)
Loss before taxation			(36,389)	(68)	(36,457)
Taxation		-	(76)		(76)
Loss for the year		:	(36,465)	(68)	(36,533)

Business segments (Continued)

	Con	tinuing operation	s	Discontinued operation	
	Toy products trading and manufacturing HK\$'000	Securities trading and investments HK\$'000	Total HK\$'000	Consumer products trading and manufacturing HK\$'000	Consolidated HK\$'000
ASSETS					
Segment assets	119,556	408	119,964	_	119,964
Unallocated corporate assets			6,689		6,689
Total assets			126,653		126,653
Liabilities					
Segment liabilities	53,684		53,684	_	53,684
Unallocated corporate					
liabilities			3,355		3,355
Total liabilities			57,039		57,039
Other information					
Capital expenditure	4,194	_	4,194	_	4,194
Depreciation:					
Business segment	5,112	12	5,124	_	5,124
Unallocated items			212	_	212
Amortisation on prepaid					
lease payments	182	_	182	_	182
Significant non-cash expenses					
(other than depreciation					
and amortisation):					
Business segment	4,851	_	4,851	26	4,877
Unallocated items			1,136		1,136

Geographical segments

The Group's business is managed on a worldwide basis, but participates in the principal economic environments as shown in the table below. Japan and Hong Kong are the major markets for all of the Group's businesses. The location of the toy products manufacturing was in the People's Republic of China (the "PRC") prior to disposal of the toy manufacturing business.

In presenting information on the basis of geographical segments, segment revenue is based on the geographical location of customers. Segment assets and capital expenditure are based on the geographical location of the assets.

2007	Revenue	Total assets	Capital expenditure
2007	HK\$'000	HK\$'000	HK\$'000
Japan	84,570	3,189	_
PRC	22,043	1,568	_
Hong Kong	11,081	235,175	44
Canada	7,589	313	_
Europe	2,376	325	_
Taiwan	2,304	1,104	_
Singapore	1,631	19,646	_
Others	1,393	1,388	_
			
	132,987	262,708	44
			Capital
	Revenue	Total assets	Capital expenditure
2006	Revenue HK\$'000	Total assets HK\$'000	expenditure
2006	Revenue HK\$'000	Total assets HK\$'000	=
2006 Japan			expenditure
	HK\$'000	HK\$'000	expenditure
Japan	HK\$'000 52,623	<i>HK\$</i> '000 5,534	expenditure HK\$'000
Japan PRC	HK\$'000 52,623 32,426	<i>HK</i> \$'000 5,534 100,722	expenditure HK\$'000
Japan PRC Hong Kong	<i>HK</i> \$'000 52,623 32,426 35,531	5,534 100,722 19,136	expenditure HK\$'000
Japan PRC Hong Kong Europe	52,623 32,426 35,531 4,408	5,534 100,722 19,136	expenditure HK\$'000
Japan PRC Hong Kong Europe Taiwan	52,623 32,426 35,531 4,408 4,915	5,534 100,722 19,136	expenditure HK\$'000
Japan PRC Hong Kong Europe Taiwan Singapore	52,623 32,426 35,531 4,408 4,915 1,834	5,534 100,722 19,136 390	expenditure HK\$'000
Japan PRC Hong Kong Europe Taiwan Singapore	52,623 32,426 35,531 4,408 4,915 1,834	5,534 100,722 19,136 390	expenditure HK\$'000

8. LOSS BEFORE TAXATION

		2007 HK\$'000	2006 HK\$'000
	before taxation is arrived at after rging (crediting):		
(a)	Finance costs		
	Interest on bank loans and other		
	borrowings wholly repayable	214	5.42
	within five years Finance charges on obligations	314	543
	under finance leases	94	387
	Interest on convertible notes	532	
	increst on convertible notes		
	Total interest expenses on financial		
	liabilities at amortised cost	940	930
(b)	Other items		
	Staff costs (include directors'		
	emoluments):		
	Salaries, wages and other benefits	9,144	17,444
	Share-based payment in respect	1.260	1.0/0
	of share options granted Contribution to defined contribution	1,369	1,868
	plans	135	2,362
	plans		
		10,648	21,674
	Cost of inventories	127,924	131,923
	Auditors' remuneration	475	897
	Depreciation on property, plant and equipment	1,901	5,336
	Amortisation on prepaid lease	1,901	5,550
	payments	63	182
	Provision for obsolete inventories	_	1,516
	Provision for impairment losses		,
	— Goodwill (included in		
	other expenses)	4,201	1,136
	— Trade receivables (included		
	in administrative expenses)	_	1,451
	Loss on change in fair value of		
	financial assets at fair value through profit or loss (included		
	in other expenses)	1,218	
	Net exchange losses	1,834	152
	Loss on disposal of property,	1,031	132
	plant and equipment	62	42
	Operating lease payments for		
	premises	185	463

9. DIRECTORS' REMUNERATION

The emoluments paid or payable to every director for the years ended 31 December 2007 and 2006 are set out below:

2007	Directors' fees HK\$'000	Salaries, allowances and benefits in kinds <i>HK</i> \$'000	Retirement scheme contribution HK\$'000	Total HK\$'000
Executive directors:				
Ha Kee Choy, Eugene	200	_	_	200
Leung Wai Ho				
(resigned on				
1 October 2007)	_	300	6	306
Wong Chung Shun				
(resigned on				
1 October 2007)	_	270	6	276
Ma Wai Man, Catherine				
(appointed on				
1 October 2007)	_	455	3	458
Non-executive directors:				
Chui Chi Yun, Robert	120	_	_	120
Lai Wing Leung, Peter	120	_	_	120
Lam Kwok Cheong				
(resigned on				
12 October 2007)	100	_	_	100
Cheng Yuk Wo				
(appointed on				
1 October 2007)	25			25
	565	1,025	15	1,605

9. DIRECTORS' REMUNERATION (Continued)

		Salaries, allowances	Retirement	
	Directors'	and benefits	scheme	
	fees	in kinds	contribution	Total
2006	HK\$'000	HK\$'000	HK\$'000	HK\$'000
Executive directors:				
Ha Kee Choy, Eugene	200	_	_	200
Leung Wai Ho				
(resigned on				
1 October 2007)	_	650	12	662
Wong Chung Shun				
(resigned on				
1 October 2007)	_	585	12	597
Non-executive directors:				
Chui Chi Yun, Robert	120	_	_	120
Lai Wing Leung, Peter	120	_		120
Lam Kwok Cheong (resigned on				
12 October 2007)	120			120
	560	1,235	24	1,819

No directors have waived emoluments in respect of the years ended 31 December 2007 and 2006.

10. FIVE HIGHEST PAID INDIVIDUALS

Of the five individuals with the highest emoluments in the Group, one (2006: two) are directors of the Company whose emoluments are included in the disclosures in note 9 above. The emoluments of the remaining four (2006: three) individuals were as follows:

	2007	2006
	HK\$'000	HK\$'000
Salaries, allowances and benefits in kinds	1,687	1,723
Retirement schemes contributions	40	41
Share-based payments	1,369	934
	3,096	2,698

APPENDIX I

FINANCIAL INFORMATION OF THE GROUP

10. FIVE HIGHEST PAID INDIVIDUALS (Continued)

The emoluments of the four (2006: three) individuals with the highest emoluments are within following bands:

	2007 Number of individuals	2006 Number of Individuals
Nil - HK\$1,000,000 HK\$1,000,001 - HK\$1,500,000	4 	2 1
	4	3

11. TAXATION

Hong Kong Profits Tax has been provided at the rate of 17.5% (2006: 17.5%) on the Group's estimated assessable profits arising from Hong Kong during the year.

	2007 HK\$'000	2006 <i>HK</i> \$'000
Current tax Hong Kong	_	59
Under provision in prior years	171	17
Tax charge for the year	171	76
Reconciliation of tax expense:		
	2007 HK\$'000	2006 <i>HK</i> \$'000
Loss before taxation Continuing operations Discontinued operation (Note 12)	(74,779) 	(36,389)
	(74,779)	(36,457)
Income tax at applicable tax rate		
of 17.5% (2006: 17.5%)	(13,090)	(6,380)
Non-deductible expenses	12,150	902
Tax exempt revenue	(420)	(353)
Unrecognised tax losses	1,344	5,240
Unrecognised temporary differences	16	13
Effect of different tax rates of subsidiaries		
operating in other jurisdictions	_	637
Under provision in prior years		17
Tax charge for the year	<u>171</u>	76

12. DISCONTINUED OPERATION

On 22 June 2006, the Group disposed two non-wholly owned subsidiaries, which manufacture and trade electronic components and were a separate business segment of the Group. The disposal transactions have been completed on 22 June 2006, details of the assets and liabilities disposed of are disclosed in note 33(b) to the financial statements.

An analysis of the results and cash flows of the discontinued operations included in the consolidated income statement and the consolidated cash flow statement is as follows:

	2006 HK\$'000
Loss for the year from discontinued	
operation	
Revenue	2,547
Gain on disposal of subsidiaries	
(Note 33(b))	355
Expenses	(2,970)
Loss before taxation	(68)
Taxation	
Loss for the year from discontinued operation	(68)
Cash flows used in discontinued operation	
Net cash flows used in operating activities	(114)
Net cash flows	(114)

13. NON-CURRENT ASSETS HELD FOR SALE

On 24 November 2006, the directors announced that the Company entered into an agreement with a third party on 23 November 2006 to dispose of all its interest in Good Prosper Trading Limited ("GPTL") and its subsidiaries ("GPTL Group") for an aggregate consideration of HK\$20,000,000. The principal assets held by GPTL Group are land use rights in respect of parcels of land situated in the PRC. The assets and liabilities of GPTL Group were classified as held for sale as at 31 December 2006. The disposal was completed on 28 June 2007 and details of the assets and liabilities disposed of are set out in note 33(a) to the financial statements.

13. NON-CURRENT ASSETS HELD FOR SALE (Continued)

The major classes of assets and liabilities of the GPTL Group classified as held for sale at the balance sheet date are as follows:

	2006
	HK\$'000
Non-current assets classified as	
held for sale	
Goodwill	396
Property, plant and equipment	13,060
Prepaid lease payments	5,600
Bank balance and cash	71
	19,127
Liabilities associated with non-current	
assets classified as held for sale	
Due to a related company (note)	(2,093)
Net assets classified as held for sale	17,034

Note: The amount due was unsecured, interest-free and repayable on demand. The related company is owned and controlled by Mr. Leung Wai Ho and Mr. Wong Chung Shun, former directors and substantial shareholders of the Company.

14. LOSS ATTRIBUTABLE TO EQUITY HOLDERS OF THE COMPANY

The loss attributable to equity holders of the Company is dealt with in the financial statements of the Company to the extent of loss of HK\$64,230,000 (2006: HK\$18,165,000).

15. LOSS PER SHARE

(a) For continuing and discontinued operations

The calculation of the basic loss per share attributable to the equity holders of the Company are based on the following data:

Loss

	HK\$'000	HK\$'000
Loss for the year attributable to equity		
holders of the Company for the		
purpose of basic loss per share	(73,579)	(36,610)
Number of shares		
	Number of	Number of
	shares	shares
	'000	'000
		(restated)

Weighted average number of ordinary shares for the purpose of basic loss per share

1,161,941

2007

2006

Note: The number of shares in 2007 and 2006 were adjusted to reflect the share consolidation of every five shares of HK\$0.01 each of the Company into two shares of HK\$0.025 each and the rights issue on the basis of three rights shares for every one share, which became effective on 6 March 2007 and 13 December 2007 respectively.

Diluted loss per share for the years ended 31 December 2007 and 2006 have not been presented because the impact of the exercise of share options and conversion of convertible notes were antidilutive.

15. LOSS PER SHARE (Continued)

(b) For continuing operations

The calculation of the basic loss per share from continuing operations attributable to the equity holders of the Company are based on the following data:

Loss

	2007 HK\$'000	2006 HK\$'000
Loss for the year attributable to equity holders of the Company	(73,579)	(36,610)
Adjust:		
Loss for the year from discontinued operation		67
Loss for the purpose of basic loss		
per share from continuing		
operations	(73,579)	(36,543)

The denominators used are the same as those detailed above for basic loss per share.

Diluted loss per share from continuing operations for the years ended 31 December 2007 and 2006 have not been presented because the impact of the exercise of share options and conversion of convertible notes were anti-dilutive.

(c) For discontinued operation

Basic and diluted loss per share for the discontinued operation is not applicable for the year ended 31 December 2007.

Basic loss per share for the discontinued operation is HK0.01 cent per share for the year ended 31 December 2006 and diluted loss per share for the discontinued operation is not applicable for 2006, based on the loss for the year ended 31 December 2006 from the discontinued operation of HK\$67,000 and the denominator detailed above for the basic loss per share.

16. PROPERTY, PLANT AND EQUIPMENT

				Group			
	Buildings HK\$'000	Leasehold improvements HK\$'000	Plan and machinery HK\$'000	Furniture, fixtures and equipment HK\$'000	Motor vehicles HK\$'000	Construction in progress HK\$'000	Total HK\$'000
COST							
At 1 January 2006	44,649	170	19,181	2,221	480	3,410	70,111
Exchange adjustments	1,563	_	441	60	2	119	2,185
Additions	3,570	_	570	47	7	_	4,194
Transfer	3,200	_	295	_	_	(3,495)	_
Disposals	_	(43)	_	(22)	_	_	(65)
Eliminated on disposal of							
a subsidiary	_	(74)	(49)	(75)	_	_	(198)
Reclassified as held for sale	(13,576)						(13,576)
At 31 December 2006	39,406	53	20,438	2,231	489	34	62,651
Additions	_	_	_	44	_	_	44
Disposals	_	(53)	_	(246)	_	_	(299)
Eliminated on disposal of							
subsidiaries	(39,406)		(20,438)	(1,816)	(71)	(34)	(61,765)
At 31 December 2007				213	418		631
DEPRECIATION							
At 1 January 2006	929	85	3,310	569	197	_	5,090
Exchange adjustments	70	_	219	25	1	_	315
Charged for the year	931	15	3,880	410	100	_	5,336
Disposals	_	(16)	_	(7)	_	_	(23)
Eliminated on disposal of		(10)		(*)			(20)
a subsidiary	_	(48)	(26)	(28)	_	_	(102)
Reclassified as held for sale	(516)						(516)
At 31 December 2006	1,414	36	7,383	969	298	_	10,100
Charged for the year	268	4	1,364	175	90	_	1,901
Disposals	_	(40)		(195)	_	_	(235)
Eliminated on disposal of		(10)		(175)			(233)
subsidiaries	(1,682)		(8,747)	(821)	(40)		(11,290)
At 31 December 2007				128	348		476
NET BOOK VALUE							
At 31 December 2007				85	70		155
At 31 December 2006	37,992	17	13,055	1,262	191	34	52,551

As at 31 December 2006, the net book value of the Group's property, plant and equipment included an amount of HK\$4,800,000 in respect of assets held under finance leases; as at 31 December 2007, no property, plant and equipment in respect of assets held under finance leases were included.

16. PROPERTY, PLANT AND EQUIPMENT (Continued)

Property, plant and equipment with an aggregate net book value of HK\$42,792,000 were pledged to secure banking facilities granted to a subsidiary of the Group as at 31 December 2006; no property, plant and equipment were pledged as at 31 December 2007.

17. GOODWILL

	Group HK\$'000
COST	
At 1 January 2006	6,642
Eliminated on disposal of a subsidiary	(909)
Reclassified as held for sale	(396)
At 31 December 2006	5,337
Eliminated on disposal of subsidiaries	(1,136)
At 31 December 2007	4,201
IMPAIRMENT	
At 1 January 2006	909
Eliminated on disposal of a subsidiary	(909)
Provided for the year	1,136
At 31 December 2006	1,136
Eliminated on disposal of subsidiaries	(1,136)
Provided for the year	4,201
At 31 December 2007	4,201
NET BOOK VALUE	
At 31 December 2007	
At 31 December 2006	4,201

17. GOODWILL (Continued)

Impairment testing of goodwill

Goodwill is allocated to the Group's cash-generating units ("CGU") identified according to business segment and country of operation. The entire amount of goodwill has been allocated to the toy products trading segment located in Hong Kong.

The recoverable amount of the CGU is determined based on a value-in-use calculation. These calculation uses cash flow projections based on financial budgets approved by management covering a five-year period, and a discount rate of 7.8% per annum (2006: 7.8%). In 2007, cash flows for the five-year period were extrapolated using a 4% growth rate (2006: 10%) in considering the economic conditions of the market. Another key assumption for the value in use calculations is the budgeted gross margin, which is determined based on the unit's past performance and management's expectations for the market development. Management believes that any reasonably possible change in the key assumptions on which recoverable amount is based would not cause the aggregate carrying amount to exceed the aggregate recoverable amount of this CGU.

18. PREPAID LEASE PAYMENTS

Prepaid lease payments represent cost paid for medium term leasehold land outside Hong Kong. The cost is amortised over the leasehold period.

As a result of disposal of subsidiaries, no prepaid lease payments were recorded as at 31 December 2007. As at 31 December 2006, the amount to be amortised more than twelve months after the balance sheet date amounted to HK\$3,327,000 while the amount to be amortised within the next twelve months after the balance sheet date of HK\$72,000 is included in current assets.

As at 31 December 2006, all the leasehold lands were pledged to secure banking facilities granted to a subsidiary of the Group.

19. INTEREST IN SUBSIDIARIES

	Company		
	2007	2006	
	HK\$'000	HK\$'000	
Unlisted shares, at cost	1	1	
Equity share-based payment in subsidiaries	3,215	1,868	
	3,216	1,869	
Less: impairment losses	(3,215)	(1,868)	
	1	1	

In accordance with HKFRS 2 Share-based payment, share-based payment transactions in which an entity receives services from its employees as consideration for equity instruments of the entity are accounted for as equity-settled transactions (see note 3.18). The Company recognises the grant of equity instruments to its subsidiaries' employees and eligible participants amounted to HK\$2,282,000 (2006: HK\$1,868,000) as capital contributions to its subsidiaries.

Particulars of the Company's subsidiaries at the balance sheet date, which in the opinion of the directors principally affected the results, assets or liabilities of the Group are set out in note 42 to the financial statements.

20. INVENTORIES

	Group	Group		
	2007	2006		
	HK\$'000	HK\$'000		
Raw material	_	4,866		
Work in progress	_	1,918		
Finished goods		391		
		7,175		

All inventories, excluding those fully provided for with nil carrying value, are stated at cost.

21. TRADE AND OTHER RECEIVABLES

	Group		Compa	ny	
	2007	2006	2007	2006	
	HK\$'000	HK\$'000	HK\$'000	HK\$'000	
Trade receivables					
(Note 21 (b))	8,895	24,457	_		
Less: provision for					
impairment of receivables	_	(1,451)	_	_	
	8,895	23,006	_		
Deposits, prepayments and					
other receivables	6,651	9,642	627	224	
Due from subsidiaries					
(Note 21 (a))	_	_	242,361	69,380	
	6,651	9,642	242,988	69,604	
	15,546	32,648	242,988	69,604	

(a) Due from subsidiaries

The amounts due are unsecured, interest-free and repayable on demand.

(b) Trade receivables

The Group allows an average credit period ranging from 30 to 90 days to its trade customers. The ageing analysis of trade receivables (net of impairment losses for bad and doubtful debts) as of the balance sheet date is as follows:

	Group		
	2007	2006	
	HK\$'000	HK\$'000	
0 to 60 days	7,374	10,851	
61 to 90 days	535	3,803	
Over 90 days	986	8,352	
	8,895	23,006	

Impairment losses in respect of trade receivables are recorded using an allowance account unless the Group is satisfied that recovery of the amount is remote, in which case the impairment loss is written off against trade receivables directly. The movement in the provision for impairment of trade receivables is as follows:

21. TRADE AND OTHER RECEIVABLES (Continued)

(b) Trade receivables (Continued)

	Group		
	2007	2006	
	HK\$'000	HK\$'000	
At 1 January	1,451	_	
Amount written off	(899)	_	
Eliminated on disposal of a subsidiary	(552)	_	
Impairment loss charged to the			
income statement		1,451	
At 31 December	<u> </u>	1,451	

At each of the balance sheet date, the Group's trade receivables were individually determined to be impaired. The individually impaired receivables are recognised based on the credit history of its customers. Consequently, specific impairment was recognised.

The Group allows a credit period from 30 to 90 days to its trade customers. The ageing analysis of trade receivables that are past due but not impaired is as follows:

	Group		
	2007		
	HK\$'000	HK\$'000	
Neither past due nor impaired	6,396	7,024	
1 - 90 days past due	1,837	10,113	
91 - 180 days past due	294	5,461	
Over 180 days past due	368	408	
	2,499	15,982	
	8,895	23,006	

Receivables that were neither past due nor impaired related to a wide range of customers for whom there was no recent history of default. Receivables that were past due but not impaired related to a number of customers that have a good track record with the Group. Based on past experience, the management believes that no impalement allowance is necessary in respect of these balances as there has not been a significant change in credit qualify and the balances are still considered fully recoverable. The Group does not hold any collateral over these balances.

22. FINANCIAL ASSETS AT FAIR VALUE THROUGH PROFIT OR LOSS

	Group		
	2007	2006	
	HK\$'000	HK\$'000	
Analysis of financial assets at fair			
value through profit or loss:			
Held for trading, at market value			
Equity securities listed in Hong Kong	7,308	_	
Derivative financial instruments			
Equity linked investments	4,031	_	
	11,339	_	

23. BANK BALANCES AND CASH

	Group		Compa	ny
	2007	2006	2007	2006
	HK\$'000	HK\$'000	HK\$'000	HK\$'000
Cash at banks and in hand	6,270	7,136	2,912	1,947
Short-term bank deposits	229,167		16,395	
	235,437	7,136	19,307	1,947

The effective interest rate at the balance sheet date of short-term bank deposits is charged on interest rates ranging from 1.35% to 3.95% per annum (2006: Nil). These deposits have maturity periods ranging from 1 day to 14 days depending on the immediate cash requirements of the Group.

24. TRADE AND OTHER PAYABLES

	Group		Company	
	2007	2006	2007	2006
	HK\$'000	HK\$'000	HK\$'000	HK\$'000
Trade payables				
(Note 24 (a))	3,900	20,099		
Accrued charges and				
other creditors	11,174	17,606	1,745	2,941
Due to related companies				
(Note 24 (b))		4,827		
	11,174	22,433	1,745	2,941
	15,074	42,532	1,745	2,941

24. TRADE AND OTHER PAYABLES (Continued)

(a) Trade payables

The ageing analysis of trade payables as at the balance sheet date is as follows:

	Group		
	2007		
	HK\$'000	HK\$'000	
0 to 60 days	3,900	5,540	
61 to 90 days	_	836	
Over 90 days		13,723	
	3,900	20,099	

(b) Due to related companies

The amounts due were unsecured, interest-free and repayable on demand. The related companies are owned and controlled by Mr. Leung Wai Ho and Mr. Wong Chung Shun, former directors and substantial shareholders of the Company.

25. INTEREST-BEARING BORROWINGS

	Group		
	2007	2006	
	HK\$'000	HK\$'000	
Bank loans, secured		8,800	
		8,800	
Less: Current portion due within			
one year included under			
current liabilities		(8,800)	
Non-current portion included			
under non-current liabilities	_		

The bank loan as at 31 December 2006 was interest-bearing at 7.254% per annum and repayable within 1 year. The loan was secured by certain leasehold land and buildings held by the Group in PRC and personal guarantee by Mr. Leung Wai Ho, a former director and substantial shareholder of the Company.

26. OBLIGATIONS UNDER FINANCE LEASES

	Group						
		Present value of minimum					
	Minimum lease	payments	lease payn	nents			
	2007	2006	2007	2006			
	HK\$'000	HK\$'000	HK\$'000	HK\$'000			
Amount payable:							
Within one year	_	2,043		1,813			
In the second to fifth							
years inclusive		1,873	<u> </u>	1,801			
		2.016		2 (14			
	_	3,916		3,614			
Future finance charges		(302)	<u> </u>				
Present value of lease							

Interest rate underlying all obligations under finance leases as at 31 December 2006 was fixed at 8.4% per annum. No arrangements have been entered into for contingent rental payments.

3,614

3,614

27. DEFERRED TAXATION

obligations

As at 31 December 2007, the Group has unused tax losses of HK\$27,763,000 (2006: HK\$52,947,000) available for offset against future profits. No deferred tax asset has been recognised in respect of such tax losses due to the unpredictability of future profit streams. As at 31 December 2007, the tax losses will not expire; as at 31 December 2006, unused tax losses of HK\$22,659,000 will expire if they were not utilised to set off against the income within five years from the year in which they arose under the current tax legislation.

28. CONVERTIBLE NOTES

On 23 July 2007, the Company issued convertible notes with aggregate principal amount of HK\$34 million (the "Convertible Notes"), which were non-interest bearing and would mature on 23 July 2009 (the "Maturity Date"). The Convertible Notes were convertible into shares of the Company at conversion price of HK\$0.10 per share (subject to anti-dilutive adjustments). Unless previously redeemed or converted, the Company would redeem the Convertible Notes on the Maturity Date at 105% of the outstanding principal amount.

28. CONVERTIBLE NOTES (Continued)

The convertible notes recognised in the balance sheet were calculated as follows:

	Group and Company		
	Liability	Equity component	
	component		
	HK\$'000	HK\$'000	
Net carrying amounts on initial recognition	29,639	4,361	
Imputed interest expenses	532		
Exercise of conversion rights	(30,171)	(4,361)	
Net carrying amounts at 31 December 2007			

The fair value of the liability component, included in the Convertible Notes, was calculated using a market interest rate for an equivalent non-convertible note. The residual amount representing the value of the equity conversion component, is included in shareholders' equity in convertible notes equity reserve.

During the year ended 31 December 2007, all Convertible Notes were converted into ordinary shares of the Company. Total number of ordinary shares converted was 340,000,000 (Note 29).

Interest expenses on the Convertible Notes are calculated using the effective interest method by applying the effective interest rate of 9.75% to the adjusted liability component.

29. SHARE CAPITAL

	Number of shares	Share capital <i>HK</i> \$'000
Authorised :		
Ordinary shares		
At 1 January 2006 and		
31 December 2006,		
at HK\$0.01 each	50,000,000	500,000
Share consolidation (note a)	(30,000,000)	
At 31 December 2007,		
at HK\$0.025 each	20,000,000	500,000
Issued and fully paid:		
Ordinary shares		
At 1 January 2006,		
at HK\$0.01 each	1,578,540	15,785
Issue of shares upon placing		
of shares (note b)	300,000	3,000
Issue of shares upon exercise of		
share options (note c)	75,142	751
At 31 December 2006,		
at HK\$0.01 each	1,953,682	19,536
Share consolidation (note a)	(1,172,210)	_
Issue of shares upon placing		
of shares (note d & e)	410,000	10,250
Issue of shares upon exercise		
of share options (note f)	33,085	828
Issue of shares upon conversion		
of convertible notes (note g)	340,000	8,500
Rights issue (note h)	4,693,673	117,342
At 31 December 2007,		
at HK\$0.025 each	6,258,230	156,456

29. SHARE CAPITAL (Continued)

Notes:

- a. Pursuant to an ordinary resolution passed in a special general meeting of the Company on 5 March 2007, every five issued and unissued shares of HK\$0.01 each in the capital of the Company were consolidated into two shares of HK\$0.025 each (the "Shares") with effect from 6 March 2007.
- b. Pursuant to a placing and subscription agreement dated 11 October 2006, the placing agent agreed to place 300,000,000 shares of the Company held by Charm Management Limited ("Charm"), a former substantial shareholder of the Company, at a placing price of HK\$0.04 per share. The Company also agreed to allot and issue 300,000,000 shares of the Company to Charm at a subscription price of HK\$0.04 per share. On 25 October 2006, 300,000,000 shares of HK\$0.01 each were issued and allotted to Charm at a consideration of HK\$0.04 per share.
- c. During the year ended 31 December 2006, 75,141,600 shares of HK\$0.01 each were issued and allotted at the exercise price of HK\$0.049 per share pursuant to the options granted under the share option scheme of the Company.
- d. Pursuant to a placing agreement dated 24 January 2007 (as amended by a supplemental agreement dated 9 February 2007), 220,000,000 Shares and 120,000,000 Shares were issued and allotted at a consideration of HK\$0.10 per Share on 14 March 2007 and 11 April 2007 respectively.
- e. Pursuant to a placing and subscription agreement dated 14 August 2007, the placing agent agreed to place 70,000,000 Shares held by Charm at a placing price of HK\$0.128 per Share and the Company agreed to allot and issue 70,000,000 Shares to Charm at a subscription price of HK\$0.128 per Share. On 20 August 2007, 70,000,000 Shares were issued and allotted to Charm at a consideration of HK\$0.128 per Share.
- f. During the year ended 31 December 2007, 33,084,960 Shares were issued and allotted at the exercise price of HK\$0.14 per Share pursuant to the options granted under the share option scheme of the Company.
- g. On 23 July 2007, the Company issued Convertible Notes with aggregate principal amount of HK\$34,000,000, details of which is disclosed in note 28. Holders of the Convertibles Notes with principal amounts of HK\$10,000,000 and HK\$24,000,000 exercised their conversion rights on 9 August 2007 and 15 November 2007 respectively. Accordingly, a total of 340,000,000 Shares were issued and allotted during the year.
- h. An ordinary resolution was passed in a special general meeting of the Company on 23 November 2007 to approve a rights issue on the basis of three rights shares for every one Share held by the shareholders on the register of members on 23 November 2007 at a subscription price of HK\$0.038 per rights share (the "Rights Issue"). The Rights Issue became unconditional on 12 December 2007 and 4,693,672,800 Shares were issued and allotted on 13 December 2007 for a total cash consideration, before share issue expenses, of approximately HK\$178.360,000.

All the Shares issued during the years ended 31 December 2007 and 2006 rank pari passu with the existing Shares in all respects.

30. RESERVES

Share premium	Contribution	Convertible	Share		
	Contribution				
premium		notes equity	options	Accumulated	
	surplus	reserve	reserve	losses	Total
HK\$'000	HK\$'000	HK\$'000	HK\$'000	HK\$'000	HK\$'000
35,193	49,948	_	_	(31,556)	53,585
9,000	_	_	_	_	9,000
_	_	_	1,868	_	1,868
4,799	_	_	(1,868)	_	2,931
(144)	_	_	_	_	(144)
_	_	_	_	(18,165)	(18,165)
48,848	49,948	_	_	(49,721)	49,075
32,710	_	_	_	_	32,710
_	_	_	2,282	_	2,282
6,086	_	_	(2,282)	_	3,804
_	_	4,361	_	_	4,361
26,032	_	(4,361)	_	_	21,671
61,017	_	_	_	_	61,017
(6,595)	_	_	_	_	(6,595)
				(64,230)	(64,230)
168,098	49,948	<u>-</u>		(113,951)	104,095
	HK\$'000 35,193 9,000 4,799 (144) 48,848 32,710 6,086 - 26,032 61,017 (6,595) - -	HK\$'000 HK\$'000 35,193 49,948 9,000 — 4,799 — (144) — 48,848 49,948 32,710 — 6,086 — — — 26,032 — 61,017 — (6,595) — — —	HK\$'000 HK\$'000 HK\$'000 35,193 49,948 — 9,000 — — — — — 4,799 — — (144) — — — — — 48,848 49,948 — 32,710 — — — — — 6,086 — — — — 4,361 26,032 — (4,361) 61,017 — — — — — — — — — — —	HK\$'000 HK\$'000 HK\$'000 HK\$'000 35,193 49,948 — — 9,000 — — — — — — 1,868 4,799 — — (1,868) (144) — — — — — — — 48,848 49,948 — — — — — 2,282 6,086 — — (2,282) — — 4,361 — 26,032 — (4,361) — 61,017 — — — — — — — — — — —	HK\$'000 HK\$'000 HK\$'000 HK\$'000 35,193 49,948 — — (31,556) 9,000 — — — — — — — — — 4,799 — — (1,868) — (144) — — — — — — — — (18,165) 48,848 49,948 — — (49,721) 32,710 — — — — — — — 2,282 — — — 4,361 — — — — 4,361 — — 26,032 — (4,361) — — 61,017 — — — — — — — — — — — — — — — — — — — — — — — — — — —

The contribution surplus represented reduction in issued capital pursuant to a capital restructuring in 2004. Under the Company Law of Bermuda, the contributed surplus of the Company is available for distribution. However, the Company cannot declare or pay a dividend, or make a distribution out of contributed surplus if:

- a. it is, or would after the payment be, unable to pay its liabilities as they become due; or
- b. the realisable value of its assets would thereby be less than the aggregate of its liabilities and its issued share capital and share premium accounts.

31. SHARE OPTIONS

Pursuant to the resolution passed at a special general meeting held on 17 September 2004, the Company adopted a new share option scheme (the "Scheme"). The Company operates the Scheme for the purpose of providing incentives and rewards to eligible participants who contribute to the success of the Group's operations. The eligible participants of the Scheme include the Company's or its subsidiaries' executive directors, non-executive directors and employees, and any business consultants, agents, financial or legal advisers and any other persons who the Board consider, at its sole discretion, will contribute or have contributed to the Group.

The grant of share options should be accepted within 30 days from the date of the grant, at a consideration of HK\$1, being payable by the grantee upon the acceptance of grant. The options may be exercised at any time within the period commencing from the date of grant of the options and expiring on the date determined by the directors, but in any event such exercise period shall not exceed a period of ten years commencing on the date the relevant option is deemed to be granted.

The exercise price of the share options was determinable by the directors, but was not able to be less than the higher of (i) the closing price of the shares as stated in the Stock Exchange's daily quotations sheet on the date of grant, which must be a business day; (ii) the average closing price of the shares as stated in the Stock Exchange's daily quotation sheet for the five business days immediately preceding the date of grant and (iii) the nominal value of the Company's share.

Pursuant to the Scheme, the maximum number of shares in the Company in respect of which options may be granted when aggregated with any other share option scheme of the Company is not permitted to exceed 127,854,000 shares, representing 10% of the issued share capital of the Company as at the date of adoption of the Scheme. Subject to the issue of a circular and the approval of the shareholders of the Company in general meeting and/or such other requirements prescribed under the Listing Rules from time to time, the Board may refresh the limit at any time to 10% of the total number of shares in issue as at the date of approval by the shareholders of the Company in general meeting. Notwithstanding the foregoings, the shares which may be issued upon exercise of all outstanding options granted and yet to be exercised under the Scheme and any other share option schemes of the Company at any time shall not exceed 30% of the shares in issue from time to time.

No option may be granted to any person if the total number of shares of the Company already issued and issuable to him under all the options granted to him in any 12 month period up to and including the date of grant exceeding 1% of total number of shares in issue as at the date of grant. Any further grant of options in excess of this 1% limit shall be subject to the issue of a circular by the Company and the approval of the shareholders in general meeting. Such participant and his associates (as defined in the Listing Rules) abstaining from voting and/or other requirements prescribed under the Listing Rules from time to time. Options granted to substantial shareholders or independent non-executive directors in excess of 0.1% of the Company's share capital or with a value in excess of HK\$5 million must be approved in advance by the Company's shareholders.

31. SHARE OPTIONS (Continued)

(a) Movements in share options

The following table discloses movements of the Company's share options during the year.

					Number of	share options	
				At	Granted	Exercised	At 31
	Date of	Exercise	Exercise	1 January	during	during	December
	grant	period	price	2007	the year	the year	2007
			(note)		(note)		
			HK\$				
Employees	13 January 2007	13 January 2007 to 12 January 2009	0.140	_	19,850,976	(19,850,976)	_
Others	13 January 2007	13 January 2007 to 12 January 2009	0.140	_	13,233,984	(13,233,984)	_
W. L. L.					33,084,960	(33,084,960)	
Weighted av exercise p	erage rices (HK\$)			N/A	0.140	0.140	N/A

Note: The exercise price and number of share options granted during the year were adjusted to reflect the share consolidation of every five shares of HK\$0.01 each of the Company into two shares of HK\$0.025 each which became effective on 6 March 2007.

31. SHARE OPTIONS (Continued)

(a) Movements in share options (Continued)

The following table discloses movements of the Company's share options during the prior year.

				Number of share options				
				At	Granted	Exercised	Lapsed	At 31
	Date of	Exercise	Exercise	1 January	during	during	during	December
	grant	period	price HK\$	2006	the year	the year	the year	2006
Directors	1 December 2004	31 December 2004 to 30 December 2006	0.0676	7,671,240	_	_	(7,671,240)	-
Employees	1 December 2004	31 December 2004 to 30 December 2006	0.0676	51,141,600	-	_	(51,141,600)	-
	16 November 2006	16 November 2006 to 15 November 2008	0.0490	_	37,570,800	(37,570,800)	-	-
other	1 December 2004	31 December 2004 to 30 December 2006	0.0676	43,470,360	_	_	(43,470,360)	-
	16 November 2006	16 November 2006 to 15 November 2008	0.0490		37,570,800	(37,570,800)		
				102,283,200	75,141,600	(75,141,600)	(102,283,200)	
Weighted avera	-			0.0676	0.0490	0.0490	0.0676	N/A

At the balance sheet date, the weighted average remaining contractual life of the Company's share options was zero year (2006: zero).

31. SHARE OPTIONS (Continued)

(b) Share options exercised during the year

All share options granted during the year ended 31 December 2007 were immediately exercisable and exercised at the exercise price of HK\$0.140 per share. The weighted average closing price of the shares of the Company immediately before the dates on which the options were exercised was HK\$0.191 per share.

(c) Fair value of share options granted during the year and assumptions

The fair value of the share options granted during the year is HK\$0.0690 (2006: HK\$0.0249). The estimate of the fair value of the share options granted is measured based on Black-Scholes pricing model. The inputs into the model were as follows:

Closing price of the shares at the date of grant

Exercise price

HK\$0.1450

Expected volatility

78.55%

Risk-free interest rate

Option life

2 years

Expected dividend yield

0.00%

The expected volatility was determined by using the historical volatility of the share price of the Company over the previous one year.

The Black-Scholes pricing model has been used to estimate the fair value of the options. The variables and assumptions used in computing the fair value of the share options are based on the directors' best estimate. The value of an option varies with different variables of certain subjective assumptions.

32. RETIREMENT BENEFIT SCHEME

The Group operates a Mandatory Provident Fund Scheme ("MPF Scheme") for all qualifying employees in Hong Kong. The assets of the schemes are held separately from those of the Group in funds under the control of trustees. The Group contributes 5% of relevant payroll costs to the MPF Scheme, this contribution is matched by employees.

The employees of the Group's subsidiaries in the PRC are members of a state-managed retirement benefit plan operated by the government of the PRC. The subsidiaries are required to contribute a specified percentage of payroll costs to the retirement benefit scheme to fund the benefit. The only obligation of the Group with respect to the retirement benefit plan is to make the specified contributions.

32. RETIREMENT BENEFIT SCHEME (Continued)

During the year, the total amounts contributed by the Group to the relevant retirement benefit schemes are as follows:

	2007 HK\$'000	2006 <i>HK</i> \$'000
MPF Scheme	135	210
State-management retirement benefit schemes		2,152
	135	2,362

33. DISPOSAL OF SUBSIDIARIES

(a) During the year, the Group disposed of its entire interests in (i) GPTL Group; (ii) GFT Holding Limited and its subsidiaries (the "GFT Holding Group"); (iii) Capital Prosper Limited; and (iv) Prosper Services Limited. The details of assets and liabilities disposed of, total consideration and an analysis of the net inflow of cash and cash equivalents in respect of the disposals of the above subsidiaries are summarised as follows:

33. DISPOSAL OF SUBSIDIARIES (Continued)

(a) (Continued)

					2007
	GPTL	GFT Holding	Capital Prosper	Prosper Services	
	Group	Group	Limited	Limited	Total
	HK\$'000	HK\$'000	HK\$'000	HK\$'000	HK\$'000
	(Note i)	(Note ii)	(Note iii)	(Note iv)	
Net liabilities disposed of by the Group:					
Property, plant and equipment	12,970	50,477	_	_	63,447
Prepaid lease payments	5,561	3,375	_	_	8,936
Club debenture	_	220	_	_	220
Inventories	_	9,463	_	_	9,463
Trade and other receivables	_	34,215	_	28	34,243
Bank balances and cash	69	6,815	_	103	6,987
Bank loans	_	(18,000)	_	_	(18,000)
Obligations under finance leases	_	(3,027)	_	_	(3,027)
Trade and other payables	_	(29,140)	_	(19)	(29,159)
Amount due to group companies	(17,309)	(67,248)	_	_	(84,557)
Amount due to related companies	(2,096)	(877)	(25)	(157)	(3,155)
Tax payable		(319)			(319)
	(805)	(14,046)	(25)	(45)	(14,921)
Minority interests	_	(71)	_	_	(71)
Translation reserve	(1,859)	(1,250)	_	_	(3,109)
Attributable goodwill	396		<u> </u>		396
	(2,268)	(15,367)	(25)	(45)	(17,705)
Gain on disposal	4,976	15,367	25	45	20,413
Total consideration satisfied by cash	2,708				2,708
Net cash inflow (outflow)					
arising on disposal :					
Cash consideration	2,708	_	_	_	2,708
Bank balances and cash					
disposed of	(69)	(6,815)	<u> </u>	(103)	(6,987)
	2,639	(6,815)		(103)	(4,279)

33. DISPOSAL OF SUBSIDIARIES (Continued)

(a) (Continued)

Notes:

(i) The Company entered into an agreement in November 2006 to dispose of its entire equity interest in and the amount due from GPTL Group to the Group (the "Debt") to an independent third party, Sky Hawk International Limited ("Sky Hawk") for an aggregate consideration of HK\$20 million, The principal assets of GPTL Group are the land use rights in respect of parcels of adjacent lands situated at Boluo, Huizhou and the infrastructure erected thereon. HK\$2 million was paid by Sky Hawk upon signing of the agreement and the balance was to be settled on completion.

Pursuant to the deed of assignment dated 28 June 2007, the Group assigned the Debt to Sky Hawk. GPTL became indebted to Sky Hawk in amount of approximately HK\$17 million.

Pursuant to the supplemental agreement dated 28 June 2007, Sky Hawk paid a further sum of HK\$2 million and delivered to the Company a promissory note with a principal amount of HK\$16 million which was interest free, due on 31 December 2007 and secured by the entire issued share capital of GPTL. Sky Hawk fully settled the amount before the balance sheet date.

(ii) On 16 April 2007, the Company entered into an agreement with Innovative Sonic International Limited ("Innovative Sonic"), a company beneficially owned by Mr. Leung Wai Ho, and Mr. Wong Chung Shun, former directors and substantial shareholders of the Company. Pursuant to the agreement, the Company agreed to sell and Innovative Sonic agreed to purchase the entire equity interest of and the amount from GFT Holding Group (the "Loan") at an aggregate consideration of HK\$2. GFT Holding Group engages in toy manufacturing and toy trading.

Pursuant to the deed of assignment dated 28 June 2007, the Group assigned the Loan to Innovative Sonic. Great Force Technology Limited, a subsidiary of GFT Holding Limited became indebted to Innovative Sonic in amount of approximately HK\$68.6 million.

- (iii) On 28 December 2007, the Group disposed of its entire interest in Capital Prosper Limited, which was inactive, to independent third parties for an aggregate consideration of HK\$2.
- (iv) On 28 December 2007, the Group disposed of its entire interest in Prosper Services Limited which was principally engaged in the provision of management services to the Group, to independent third parties for an aggregate consideration of HK\$2.

33. DISPOSAL OF SUBSIDIARIES (Continued)

(b) On 22 June 2006, the Group disposed of its entire interests in 51% owned subsidiaries, Thunder Force Limited and Thunder Tech Electronic Co., Limited. Thunder Force Limited was engaged in trading and manufacturing of electronic components while Thunder Tech Electronic Co., Limited was inactive. The disposals were completed on 22 June 2006.

	2006 HK\$'000
Net liabilities disposed of by	
the Group:	
Property, plant and equipment	96
Inventories	60
Trade and other receivables	1,854
Bank balances and cash	292
Trade and other payables	(2,446)
	(144)
Minority interests	(161)
	(305)
Gain on disposal - Discontinued	
operation (Note 12)	355
Total consideration satisfied by cash	50
Net cash outflow arising on disposal:	
Cash consideration	50
Bank balances and cash	
disposed of	(292)
	(242)

34. FINANCIAL RISK MANAGEMENT OBJECTIVES AND POLICIES

The Group's major financial instruments include trade and other receivables, financial assets at fair value through profit or loss, bank balances and cash, trade and other payables, borrowings, finance lease obligations and details of these financial instruments are disclosed in respective notes. The risks associated with these financial instruments and the policies on how to mitigate these risks are set out below. The management manages and monitors these exposures to ensure appropriate measures are implemented on a timely and effective manner.

34. FINANCIAL RISK MANAGEMENT OBJECTIVES AND POLICIES (Continued)

Foreign exchange risk

The Group is exposed to foreign exchange risk arising from various currency exposures, primarily with respect to United States Dollars ("US dollar") and Renminbi ("RMB"). Foreign exchange risk arises from commercial transactions and recognised assets and liabilities. In addition, the conversion of RMB into foreign currencies is subject to the rules and regulations of foreign exchange control promulgated by the PRC government.

Substantial portion of the Group's revenue is derived in US dollar and substantial portion of costs are in RMB. Thus, when the RMB strengthens in value against the HK dollar, as has occurred in 2006 and 2007, the Group's operating margins are negatively impacted unless recovered from customers in the form of price increases. The HK dollar is pegged to US dollar and thus foreign exchange exposure is considered as minimal. The Group currently does not have a foreign currency hedging policy.

As at 31 December 2007, if HK dollar had weakened/strengthened by 5% against RMB, with all other variables held constant, loss after tax for the year and accumulated losses would have been HK\$109,000 (2006: HK\$132,000) lower/higher, mainly as a result of foreign exchange gains/losses on translation of RMB denominated trade receivables and trade payables.

Interest rate risk

The Group has no borrowings which bear fixed or floating interest rate except for the bank borrowing and finance leases of the former subsidiaries which have been disposed of by the Group in June 2007. The risk of change in interest rate in this respect is insignificant.

The Group has no significant interest-bearing assets except for deposits held in banks, the Group determined that the reasonably possible change in interest rates on bank deposits in the coming twelve months had been 0.5%. As at 31 December 2007, if interest rates on bank deposits had been 0.5% higher/lower, with all other variable held constant, the Group's loss after tax for the year and accumulated losses would decrease/increase by HK\$1,177,000 (2006: HK\$36,000).

Equity price risk

The Group is exposed to equity price risk arising from its investments in equity securities, equity linked investments which are classified as at fair value through profit or loss. The Group manages this exposure by maintaining a portfolio of investments with different risk and return profiles.

As at 31 December 2007, if equity prices had been 5% higher/lower, with all other variables held constant, the Group's loss after tax for the year and accumulated losses would have been HK\$567,000 (2006: Nil) lower/higher. There will be no impact on other components of equity.

34. FINANCIAL RISK MANAGEMENT OBJECTIVES AND POLICIES (Continued)

Credit risk

Credit risk refers to the risk that debtors will default on their obligations to repay the amounts owing to the Group, resulting in a loss to the Group. The Group has adopted procedures in extending credit terms to customers and in monitoring its credit risk.

The Group's credit policy practices include assessment and valuation of customer's credit reliability and periodic review of their financial status to determine the credit limits to be granted.

As at the balance sheet date, the Group has no significant concentration of credit risk, with exposure spread over a number of customers and counter parties.

Trading of investment securities and derivative financial instruments, including equity linked investments, are mainly entered with counterparties with sound credit rating and the management does not expect any investment counterparty to fail to meet its obligations. In this regard, the Group does not expect to incur material credit losses on managing financial instruments.

There is no significant credit risk in relation to the Group's cash and cash equivalents as bank balances and cash are placed with reputable banks and financial institutions with good credit ratings.

The maximum exposure to credit risk at the balance date is the carrying amount of each class of financial assets.

Liquidity risk

In managing liquidity risk, the Group maintains sufficient cash and cash equivalents to finance its operations, investment opportunities and expansion. The Group finances its working capital requirements mainly by funds generated from operations and from fund raising activities such as placement and rights issue. The Group has net current assets of HK\$247,479,000 and HK\$11,116,000 as at 31 December 2007 and 2006 respectively. In the opinion of directors, the Group's exposure to liquidity risk is limited.

As at 31 December 2007, the Group's financial liabilities (including trade and other payables, current portion of interest-bearing borrowings and current portion of obligation under finance leases), amounted to HK\$15,074,000 (2006: \$53,145,000), will be settled within 12 months (2006: 12 months) from the balance sheet date. Non-current portion of obligation under finance leases amounted to Nil (2006: HK\$1,801,000) will be due in the second to fifth years inclusive. Based on the assessment of the Directors, liquidity risk encountered by the Group is minimal.

Fair value risk

The fair value of the Group's current financial assets and liabilities are not materially different from their carrying amounts because of the immediate or short term maturity.

34. FINANCIAL RISK MANAGEMENT OBJECTIVES AND POLICIES (Continued)

Summary of financial assets and liabilities by category

The carrying amounts of the Group's financial assets and liabilities as recognised as at 31 December 2007 and 2006 may be categorised as follows. See notes 3.8 and 3.9 for explanations about how the category of financial instruments affects their subsequent measurement.

	Group		
	2007	2006	
	HK\$'000	HK\$'000	
Financial assets			
Club debenture	_	220	
Bank balances and cash	235,437	7,136	
Financial assets at fair value			
through profit or loss	11,339	_	
Loans and receivables:			
Trade and other receivables	12,889	32,648	
	259,665	40,004	
Financial liabilities			
At amortised cost:			
Current liabilities			
Trade and other payables	15,074	42,532	
Current portion of interest-bearing			
borrowings	_	8,800	
Current portion of obligation			
under finance leases		1,813	
	15.054	52 145	
	15,074	53,145	
Non-current liabilities			
Non-current portion of obligation			
under finance leases		1,801	
ander manee reases		1,001	

35. CAPITAL MANAGEMENT

The Group's objectives when managing capital are:

- to safeguard the Group's ability to continue as a going concern, so that it continues to provide returns for shareholders and benefits for other stakeholders;
- to support the Group's stability and growth; and
- to provide capital for the purpose of strengthening the Group's risk management capability.

The Group actively and regularly reviews and manages its capital structure to ensure optimal capital structure and shareholder returns, taking into consideration the future capital requirements of the Group and capital efficiency, prevailing and projected profitability and projected operating cash flows. The Group currently has not adopted any formal dividend policy.

Management regards total equity as capital for capital management purpose. The amount of capital as at 31 December 2007 and 2006 amounted to approximately HK\$247,634,000 and HK\$69,614,000 respectively, which management considers as optimal having considered the projected capital expenditures and the projected strategic investment opportunities.

36. RELATED PARTY TRANSACTIONS

In addition to the transactions/information disclosed elsewhere in these financial statements, during the year, the Group had the following transactions with related parties.

		2007	2006
Related party relationship	Nature of transactions	HK\$'000	HK\$'000
Key management	Compensation		
personnel, including	Short-term benefits	2,991	3,021
directors (note)	Post employment benefits	31	48
	_	3,022	3,069
Companies under common	Administrative		
control by executive directors	expenses paid:		
and shareholders of the	— security	155	403
Company	— Staff welfare	128	157
	— transportation	52	39
		335	599
	Sales of goods	<u> </u>	84

Note: The remuneration of directors and key executives is determined by the board of directors having regard to the performance of individuals and market trends.

37. CAPITAL COMMITMENT

As at 31 December 2007, the Group had capital commitment in respect of expenditure on property, plant and equipment of approximately HK\$15,056,000 (2006: nil) contracted but not provided for in the financial statements.

38. OPERATING LEASES

The Group as lessee

Operating lease payments represent rentals payable by the Group for certain of its warehouses and office premises and photocopying machines. Leases are negotiated for an average term of two to five years (2006: two years) and rentals are fixed during the lease period.

At the balance sheet date, the Group had total future minimum lease payments under non-cancellable operating leases, which are payable as follows:

	2007	2006
	HK\$'000	HK\$'000
Within one year	466	300
In the second to fifth year inclusive	403	157
	869	457

The Group as lessor

The Group leases out part of its properties under operating leases with average lease terms of 2 to 3 years. The future aggregate minimum rental receivables under non-cancellable operating leases are as follows:

	2007	2006
	HK\$'000	HK\$'000
Within one year	_	47
In the second to fifth year inclusive	_	43
	<u></u>	90

39. PLEDGE OF ASSETS

The banking facilities granted to a subsidiary are secured by cash deposits and marketable securities with aggregate net book value of HK\$19,103,000 million (2006: nil) of the subsidiary as at 31 December 2007.

40. CONTINGENT LIABILITIES

On 8 October 2004, Mr. Kwok Chin Wing ("Kwok"), a former director of the Company, commenced legal proceedings ("the Action") against the Company in respect of the loans due from two former subsidiaries of the Company, namely, Rockapetta Industrial Company Limited and Grand Extend Investment Limited, for a sum of approximately HK\$44.5 million and accrued interest thereof.

The Action is still pending in the High Court of Hong Kong SAR. The Company had already completed discovery of all documentary evidence and exchange of witness statements as to the fact pursuant to the directions of the Court and also obtained Counsel's advice on the pleadings, evidence and merit of defence in the Action. The Company was ready to proceed with the trial of the Action since early 2006.

However, Kwok took out applications in the Action in July 2006 for substantial amendments to his Re-Re-Amended Statement of Claim ("the Amendment Application") and joinder of party to the Action ("the Joinder Application"). The Amendment Application and the Joinder Application had substantially delayed the setting down of the Action for trial.

The Amendment Application and the Joinder Application were granted by the Court on 19 April 2007. The newly joined Defendant had filed his Defence and the Company had also properly dealt with all consequential amendments to the pleadings. Discovery and inspection of documentary evidence between Kwok and the newly joined Defendant were completed and the Action is now pending the exchange of Witness Statements as to facts between Kwok and the newly joined Defendant. It is foreseeable that the Action will set down for trial after the completion of exchange of Witness Statements as to facts between Kwok and the newly joined Defendant.

Notwithstanding the substantial amendments made to the Re-Re-Amended Statement of Claim and the joining of a new party to the Action, the Solicitors and Counsel acting for the Company still hold good of their advice previously delivered to the Company. With the benefit of the advice of Solicitors and Counsel acting for the Company, the directors of the Company formed the opinion that Kwok does not have a valid claim against the Company and therefore it is unlikely to have any material adverse financial impact on the Group.

41. POST BALANCE SHEET EVENTS

On 3 October 2007, the Company entered into a conditional placing agreement (as amended by a supplemental agreement dated 9 October 2007, the "Placing Agreement") whereby the placing agent agreed to place on a best effort basis convertible bonds with aggregate principal amount of up to HK\$300,000,000 to be issued by the Company (the "Convertible Bonds"). The Convertible Bonds would bear interest at 4% per annum, mature on the second anniversary of the issue date and entitle the holders to convert the principal amount into Shares at an initial conversion price of HK\$0.041 per Share. The Placing Agreement, among others, was approved by the shareholders of the Company at a special general meeting held on 23 November 2007.

However, because of changes in market conditions after the approval, certain conditions set out in the Placing Agreement have not been fulfilled before the long stop date and the Placing Agreement has thus automatically lapsed on 21 February 2008.

42. PARTICULARS OF SUBSIDIARIES OF THE COMPANY

Name of company	Place of incorporation	Place of operation	Issued and fully paid up capital	Effective percentage holding	Principal activities
Elite Mind Holdings Limited	British Virgin Islands	Hong Kong	1 ordinary share of US\$1	100%	Investment holding
Jet Fame Limited	Hong Kong	Hong Kong	1 ordinary share of HK\$1	100%	Inactive
Kennex Investments Limited	Hong Kong	Hong Kong	1 ordinary share of HK\$1	100%	Property holding
Prosper Overseas Limited	Hong Kong	Hong Kong	2 ordinary shares of HK\$1	100%	Investment holding
Wellgain Glory Limited	British Virgin Islands	Hong Kong	1 ordinary share of US\$1	100%	Investment holding
Wiz Investments Limited	Hong Kong	Hong Kong	1 ordinary share of HK\$1	100%	Security trading and investment
Wiz Limited	Hong Kong	Hong Kong	1 ordinary share of HK\$1	100%	Provision of management services to the Group
Yanyan Force Limited	Hong Kong	Hong Kong	100 ordinary shares of HK\$1	60%	Trading of toy, gift and premium products

3. MANAGEMENT DISCUSSION AND ANALYSIS

The following is the management discussion and analysis extracted from pages 3 to 9 of the annual report of the Company for the year ended 31 December 2007.

BUSINESS AND OPERATION REVIEW

After the discontinuation of the secondary consumer products business in year 2006, the Company made headway in the streamlining process by disposing its idle assets and underperformed manufacturing operation during the year under review. The disposals caused the Group suffering from notable loss and substantial downsizing. Nevertheless, such decisive moves relieved the Group's financial and management resources from those detrimental businesses to more viable operations.

Despite that a significant part of assets was discarded in the first half of the year, the Group still maintained to record a turnover of HK\$133.0 million for its toy segment in this year, being a marginal increase of 2.2% when compared with last year. However, competition in toy industry is getting more intensive and, in order to sustain market share, margin is unavoidably weakened. The persistent appreciation of Renminbi and increasing operation cost in mainland China that hampering the Group's suppliers have causal adverse impact on the Group's cost of supply. Loss for the toy segment in the year under review was HK\$14.3 million.

The Group ceased to have any contribution from the disposed consumer products business in the year under review but it reactivated, in November 2007, the inactive securities trading and investments business. Since the securities market is becoming volatile, the Group is very cautious in its investing strategy and the market value of its portfolio was kept at HK\$11.3 million only as at 31 December 2007. The Group recorded a mild loss of HK\$0.7 million from this segment for the year, mainly attributable to the decrease in the fair value of the marketable securities.

Material disposal of subsidiaries

Good Prosper Trading Limited

The Company entered into an agreement in November 2006 to dispose of its entire equity interest in and the amount due from Good Prosper Trading Limited ("GPTL"), the principal assets of which are the land use rights in respect of parcels of adjacent lands situated at Boluo, Huizhou and the infrastructure erected thereon ("GPTL Disposal") to an independent third party, Sky Hawk International Limited ("Sky Hawk"), for an aggregate consideration of HK\$20.0 million. HK\$2.0 million was paid by Sky Hawk upon signing of the agreement and the balance would be settled on completion.

At the request of Sky Hawk, the payment terms for the outstanding consideration of HK\$18.0 million were revised pursuant to a supplemental agreement entered into between the Company and Sky Hawk. According to the supplemental agreement, Sky Hawk paid a further sum of HK\$2.0 million and delivered to the Company a promissory note with a principal amount of HK\$16.0 million, which was interest free, due on 31 December 2007 and secured by the entire issued share capital of GPTL on 28 June 2007, the completion date of GPTL Disposal. The deferred consideration was fully settled in accordance with the terms of the promissory note.

As a result of GPTL Disposal, the Group recorded a gain on disposal of subsidiaries of approximately HK\$5.0 million.

GFT Holding Limited

On 16 April 2007, Prosper Overseas Limited, a wholly owned subsidiary of the Company, entered into an agreement to dispose its entire interest in and amounts due from GFT Holding Limited and its subsidiaries (the "Disposed Group"), a sub-group of the Company engaged in toy manufacturing at Boluo, Huizhou and toy trading, to a company beneficially owned by Mr. Leung Wai Ho and Mr. Wong Chung Shun, both were the former directors and substantial shareholders of the Company, at an aggregate consideration of HK\$2.0 ("GFT Disposal").

GFT Disposal constituted a major disposal and connected transaction for the Company under the Rules Governing the Listing of Securities on The Stock Exchange of Hong Kong Limited and was approved by the independent shareholders of the Company in a special general meeting held on 28 May 2007.

Completion of GFT Disposal took place on 28 June 2007, upon which the obligations of the Company as a corporate guarantor under the banking facilities granted to the Disposal Group has been released by the bank and the Company ceased its operation in manufacturing of toy products. As a result of GFT Disposal, the Group recorded a gain on disposal of subsidiaries of approximately HK\$15.4 million and wrote off an amount due from a subsidiary in approximately HK\$68.6 million.

PROSPECTS

It is the Company's primary ambition to seek prosperous and lucrative investments that will benefit the Group, especially after GPTL Disposal and GFT Disposal and the prevailing market conditions indicate that toy industry players are inevitably facing with difficult years. The Company, with fund raised from the placements and the rights issue executed in year 2007, is relatively sufficient in resources and is ready to make the critical move when the opportunities emerge.

However, the worldwide securities and capital markets step into downturn and become vulnerable after the peak at October 2007. Investment sentiment is shaky and hence the directors are paying extra caution on the Group's activity in securities investment and the identification of new investments / business for future expansion. No matter how difficult the situation is, the directors are ready to dedicate and work in utmost good faith for enhancing the betterment and value of the Group.

FINANCIAL REVIEW

Review of Results

The Group reported a turnover of HK\$133.0 million for the year ended 31 December 2007, being a marginal increment of HK\$2.9 million or 2.2% when compared with last year. Gross profits increased by HK\$2.8 million from HK\$0.2 million for last year to HK\$3.0 million, mainly due to the fact that the Group ceased to bear the fixed cost incurred by the underutilized manufacturing plant after its disposal in the first half of the year. For the same reason, operation expenses of the Group declined during the year under review.

Despite that gain on disposal of subsidiaries of HK\$20.4 million was recognized from the disposals discussed above, the Group, on the other side, has to write off an amount due from a disposed subsidiary in HK\$68.6 million, which largely explained the substantial loss for the year incurred by the Group in HK\$75.0 million.

Capital Structure

On 23 July 2007, the Company issued convertible notes in an aggregate principal amount of HK\$34.0 million to finance the working capital and future expansion of the Group. The convertible notes were non-interest bearing, would be matured on 23 July 2009 and were convertible into shares of the Company at conversion price of HK\$0.10 per share (subject to anti-dilutive adjustments). All the convertible notes were converted during the year and 340,000,000 new shares of the Company were issued and allotted. The Group has no debt capital as at 31 December 2007.

Liquidity and Financial Resources

The Group has no borrowings as at 31 December 2007. As at 31 December 2006, total borrowings of the Group amounted to HK\$12.4 million, of which HK\$10.6 million was repayable within one year.

The Group maintained sufficient working capital as at 31 December 2007 with net current assets of HK\$247.5 million (31 December 2006: HK\$11.1 million) and bank balances and cash of HK\$235.4 million (31 December 2006: HK\$7.1 million). As the Group has no borrowing as at 31 December 2007, gearing ratio, expressed as the percentage of total borrowings over total equity, of the Group was zero (31 December 2006: 17.8%).

Charges on Assets

As at 31 December 2007, certain financial assets and bank deposits in HK\$19.1 million were pledged to a bank to secure banking facilities of US\$7.0 million, of which no bank loan has ever been drawn. As at 31 December 2006, certain building, land use right and plant and machinery with carrying value of HK\$38.0 million, HK\$3.4 million and HK\$4.8 million respectively were pledged to banks to secure bank loans and finance leases granted to the Group.

Exposure to Exchange Rates

Most of the Group's business transactions, assets and liabilities are denominated in Hong Kong dollars, United States dollars and Renminbi. The Group's exposure to United States dollars currency risk is minimal as Hong Kong dollars is pegged to United States dollars. Nevertheless, as Renminbi is becoming more volatile, the Group's operations and performances might thus be affected. Presently, the Group does not have any currency hedging policy but will closely monitor the fluctuation of Renminbi exchange rate and take appropriate measures to minimize any adverse impact that may be caused by such fluctuation.

Contingent Liabilities

The Group has no material contingent liabilities save that a writ of summons dated 8 October 2004 was filed by Mr. Kwok Chin Wing, a former director of the Company, against the Company in respect of the loans due from two former subsidiaries of the Company for a sum of approximately HK\$44.5 million together with accrued interests thereof (the "Action").

The Company had already completed discovery of all documentary evidence and exchange of witness statement and was ready to proceed with the trial since early 2006. However, Mr. Kwok took out applications in July 2006 for substantial amendments to his Re-Re-Amended Statement of Claim (the "Amendment Application") and joinder of party to the Action (the "Joinder Application"). The Amendment Application and the Joinder Application had substantially delayed the setting down of the Action for trial.

The Amendment Application and the Joinder Application were granted by the Court on 19 April 2007. The newly joined defendant had filed his defence and the Company had also properly dealt with all consequential amendments to the pleadings. Discovery and inspection of documentary evidence between Mr. Kwok and the newly joined defendant were completed and the Action is now pending the exchange of witness statements as to facts between Mr. Kwok and the newly joined defendant. It is foreseeable that the Action will set down for trial after the completion of exchange of witness statements as to the facts between Mr. Kwok and the newly joined defendant.

Notwithstanding the substantial amendments made to the Re-Re-Amended Statement of Claim and the joining of a new party to the Action, the solicitors and counsel acting for the Company still hold good for their advice previously delivered to the Company. With the benefit of the advice of the solicitors and counsel acting for the Company, the directors of the Company formed the opinion that Mr. Kwok does not have a valid claim against the Company and therefore it is unlikely to have any material adverse financial impact on the Group.

EMPLOYEES

As at 31 December 2007, the Group had 8 employees (31 December 2006: approximately 2,200). The substantial decrease in the number of staff during the year is attributable to the disposal of the Disposal Group (as detailed in the section under the heading "Material Disposal of Subsidiaries") which employs over 2,000 workers and staff in Hong Kong and the PRC.

To attract, retain and motivate its employees, the Group has developed effective remuneration policies that are subject to review on regular basis. The Group's employees are remunerated with competitive packages which are in line with prevailing industry practice and individual performance. Furthermore, share option and performance-based bonus scheme are also in place to recognize the outstanding employees.

4. STATEMENT OF INDEBTEDNESS

At the close of business on 30 April 2008, being the latest practicable date for this statement of indebtedness prior to the printing of the circular, the Enlarged Group had outstanding indebtedness of approximately HK2.8 million comprising secured short-term bank borrowings of approximately HK\$2 million, amount due to a related company of approximately HK\$414,000 and obligation under finance lease of approximately HK\$4,000. As at 30 April 2008, the secured short-term bank borrowing were secured by the buildings of China Perfect Limited and were guaranteed by the Vendor, Ms. Hsia Bin and China Perfect Limited. The amount due to a related company was unsecured, interest free and repayable on demand. Obligation under finance lease was secured by the related leased asset with nil carrying amount as at 30 April 2008.

Save as aforesaid, at the close of business on 30 April 2008, the Enlarged Group did not have outstanding bankdrafts, loans or other similar indebtedness, liabilities under acceptances or acceptance credits, debentures, mortgages, charges, finance lease commitments, guarantees or other material contingent liabilities.

The Directors confirmed that there is no material change in indebtedness and contingent liabilities since 30 April 2008 and up to the Latest Practicable Date.

5. MATERIAL ADVERSE CHANGE

As at the Latest Practicable Date, the Directors were not aware of any material adverse change in the financial or trading position of the Group since 31 December 2007, being the date of which the latest published audited financial statements of the Group were made up.

6. WORKING CAPITAL

Taking account of the Enlarged Group's internal resources and presently available banking and other facilities, the Directors are of the opinion that in the absence of unforeseen circumstances, the Enlarged Group shall have sufficient working capital for a period of twelve months from the date of this circular.

APPENDIX II ACCOUNTANTS' REPORT ON CONSECUTIVE PROFITS

The following is the text of a report, prepared for the sole purpose of inclusion in this circular, received from the independent reporting accountants, HLB Hodgson Impey Cheng, Chartered Accountants, Certified Public Accountants, Hong Kong.



Chartered Accountants
Certified Public Accountants

31/F, Gloucester Tower The Landmark 11 Pedder Street Central Hong Kong

28 June 2008

The board of directors GFT Holdings Limited Unit 707, Tower II, Admiralty Centre 18 Harcourt Road Hong Kong

Dear Sirs.

We set out below our report on the financial information (the "Financial Information") regarding Consecutive Profits Limited for each of the three years ended 31 March 2006, 2007 and 2008 (the "Relevant Periods"), for inclusion in the circular dated 28 June 2008 (the "Circular") issued by GFT Holdings Limited (the "Company") in connection with, *inter alia*, the very substantial acquisition and connected transaction whereby Kingbox Investments Limited (a wholly-owned subsidiary of the Company) conditionally agreed to acquire the entire equity interests in Consecutive Profits Limited.

Consecutive Profits Limited is a limited liability company incorporated in the British Virgin Islands on 18 May 2001 with an authorized share capital of 50,000 ordinary shares of US\$1 each. The registered office of Consecutive Profits Limited is situated at P.O. Box 957, Offshore Incorporations Centre, Road Town, Tortola, the British Virgin Islands. As at the date of this report, the issued share capital of Consecutive Profits Limited amounted to HK\$78 comprising 10 ordinary shares of US\$1 each, which were held by Mr. Ng Kai Man. Consecutive Profits Limited is an investment holding company and has not carried on any business and has no material asset save for its holding of the entire equity interest in Century Profit Investments Limited and 82.5% equity interest in Century 21 Hong Kong Limited.

APPENDIX II ACCOUNTANTS' REPORT ON CONSECUTIVE PROFITS

As at the date of this report, Consecutive Profits Limited had the following subsidiaries:

Name	Form of business structure, place and date of incorporation	Issued and fully paid capital	Principal activities	Attributable interests held by Consecutive Profits Limited
Century Profit Investments Limited	Limited liability company incorporated in the British Virgin Islands on 26 July 2001	1 ordinary share of US\$1 each	Investment holding	100% (direct)
Century 21 Hong Kong Limited	Limited liability company incorporated in Hong Kong on 18 May 1993	3,880,000 ordinary shares of HK\$1 each	Provision of franchise, consultancy and property agency services in Hong Kong	82.5% (direct) 12.5% (indirect)
Century 21 Limited	Limited liability company incorporated in Macau on 11 August 2005	MOP30,000 comprising 2 shares	Dormant and not yet commenced operations	63.4% (indirect)

No audited financial statements have been prepared for Consecutive Profits Limited, Century Profit Investments Limited and Century 21 Limited up to the date of this report as they were incorporated in jurisdictions where there were no statutory audit requirements.

The statutory financial statements of Century 21 Hong Kong Limited for each of the three years ended 31 March 2006, 2007 and 2008 were prepared in accordance with accounting principles generally accepted in Hong Kong. The statutory financial statements of Century 21 Hong Kong Limited for the years ended 31 March 2006 and 2007 were audited by Johnny Chan & Co. Limited and Robert Chui & Co., certified public accountants, Hong Kong, respectively. We have acted as auditors to Century 21 Hong Kong Limited in respect of the year ended 31 March 2008.

The consolidated income statements, consolidated cash flow statements and consolidated statements of changes in equity of Consecutive Profits Limited for each of the Relevant Periods and the consolidated balance sheets of Consecutive Profits Limited as at 31 March 2006, 2007 and 2008 as set out in this report have been prepared based on the management accounts of Consecutive Profits Limited, Century Profit Investments Limited and Century 21 Limited and the audited financial statements of Century 21 Hong Kong Limited (the "Underlying Financial Statements") for the Relevant Periods for the purpose of preparing our report for inclusion in the Circular.

For the purpose of this report, we have examined and carried out independent audit procedures on the Financial Information for the Relevant Periods in accordance with Hong Kong Standards on Auditing issued by the Hong Kong Institute of Certified Public Accountants ("HKICPA"), and have carried out such additional procedures as we consider necessary in accordance with Auditing Guideline 3.340 "Prospectuses and the Reporting Accountant" issued by the HKICPA.

No adjustments to the Underlying Financial Statements have been considered necessary in preparing the Financial Information for the purpose of this report.

The Underlying Financial Statements are the responsibility of the respective directors of Consecutive Profits Limited, Century Profit Investments Limited, Century 21 Limited and Century 21 Hong Kong Limited who approved their issue. The directors of the Company are responsible for the contents of the Circular in which this report is included. It is our responsibility to compile the Financial Information from the Underlying Financial Statements, to form an independent opinion on the Financial Information and to report our opinion to you.

In our opinion, the Financial Information gives, for the purpose of this report, a true and fair view of the consolidated balance sheets of Consecutive Profits Limited as at 31 March 2006, 2007 and 2008 and of the consolidated results and consolidated cash flows of Consecutive Profits Limited for each of the three years ended 31 March 2006, 2007 and 2008.

I. FINANCIAL INFORMATION

Consolidated income statements

		Year ended	Year ended	Year ended
	31	March 2006	31 March 2007	31 March 2008
	Note	HK\$'000	HK\$'000	HK\$'000
		(Audited)	(Audited)	(Audited)
Revenue	4	7,207	6,201	5,856
Other income	5	3,060	2,147	3,522
Employee benefit expenses	7	(2,647)	(2,277)	(1,643)
Depreciation		(431)	(416)	(354)
Other operating expenses		(6,806)	(5,277)	(4,924)
Finance costs	8	(13)		
Profit before income tax	6	370	378	2,457
Income tax expense	9	(65)	(67)	(433)
Profit for the year		305	311	2,024
Attributable to:				
Equity holders of Consecutive				
Profits Limited		252	257	1,923
Minority interests		53	54	101
		305	311	2,024

Consolidated balance sheets				
	31	As at March 2006	As at 31 March 2007	As at 31 March 2008
	Note	HK\$'000	HK\$'000	HK\$'000
		(Audited)	(Audited)	(Audited)
Non-current assets	11	780	368	17
Property, plant and equipment Deferred income tax assets	20	37	97	147
Zereniew mieemie wan waasen	_ ~	817	465	164
Current assets				
Trade and other receivables	13	1,572	1,630	938
Amounts due from related	10	1,5 / 2	1,000	750
companies	14	4,238	4,556	3,191
Current income tax assets		52	_	_
Cash and cash equivalents	15	211	345	3,407
		6,073	6,531	7,536
Total assets		6,890	6,996	7,700
Current liabilities				
Obligation under finance lease	16	12	12	5
Trade and other payables	17	2,483	2,475	2,599
Amount due to a related	10			
company	18	4.062	9	2.542
Amount due to a director Current income tax liabilities	19	4,063	3,825 44	2,543 388
Current income tax madrities				
		6,558	6,365	5,535
Net current assets/(liabilities)		(485)	166	2,001
Total assets less current liabilit	ies	332	631	2,165
Non-current liabilities				
Obligation under finance lease	16	17	5	
Net assets		315	626	2,165
Capital and reserves				
Share capital	21	_	_	_
(Accumulated losses)/Retained				
earnings		(308)	(51)	1,872
Equity attributable to the equity holders of Consecutive Profits				
Limited		(308)	(51)	1,872
Minority interests		623	677	293
Total equity		315	626	2,165

Balance sheets

	Note	As at 31 March 2006 HK\$'000 (Audited)	As at 31 March 2007 <i>HK</i> \$'000 (Audited)	As at 31 March 2008 <i>HK</i> \$'000 (Audited)
Non-current assets Investments in subsidiaries		3,201	3,201	3,201
Current assets Amount due from a subsidiary				485
Total assets		3,201	3,201	3,686
Current liabilities Amount due to a director	19	3,201	3,201	3,686
Net assets		_	_	
Capital Share capital	21			

Consolidated statements of changes in equity

	(A	ccumulated		
		losses)/		
	Share	Retained	Minority	Total
	capital	earnings	interests	equity
	HK\$'000	HK\$'000	HK\$'000	HK\$'000
Balance at 1 April 2005	_	(560)	560	
Capital contribution				
from minority shareholders			10	10
Profit for the year		252	53	305
Balance at 31 March 2006		(308)	623	315
Profit for the year		257	54	311
Balance at 31 March 2007	_	(51)	677	626
Acquisition of a subsidiary		(31)	(485)	(485)
•	_	1 022	` ′	
Profit for the year		1,923	101	2,024
Balance at 31 March 2008		1,872	293	2,165

Consolidated cash flow statements

3	Year ended 31 March 2006 HK\$'000 (Audited)	Year ended 31 March 2007 HK\$'000 (Audited)	Year ended 31 March 2008 HK\$'000 (Audited)
Cash flows from operating activities			
Profit before income tax	370	378	2,457
Adjustments for:			
Depreciation	431	416	354
— Finance costs	13	_	_
Changes in working capital:			
— Trade and other receivables	4,452	(58)	692
— Amounts due from related companie		(318)	1,365
— Trade and other payables	(3,003)	(8)	124
— Amount due to a related company	71.5	9	(9)
— Amount due to a director	715	(238)	(1,282)
Cash generated from operations	1,248	181	3,701
Hong Kong profits tax paid	(149)	(31)	(139)
Net cash generated from operating activities	1,099	150	3,562
C1 fl f :			
Cash flows from investing activities Acquisition of a subsidiary Purchase of property, plant and	_	_	(485)
equipment	(1,135)	(4)	(3)
Net cash used in investing activities	(1,135)	(4)	(488)
Cash flows from financing activities Capital contribution from minority			
shareholders	10		
Capital element of finance lease payme	nt (12)	(12)	(12)
Interest paid	(13)		
Net cash used in financing activities	(15)	(12)	(12)
Net (decrease)/increase in cash and			
cash equivalents	(51)	134	3,062
Cash and cash equivalents at beginning of the year	ng262	211	345
Cash and cash equivalents at end of the year	211	345	3,407
Analysis of balances of cash and cash equivalents			
Cash and cash equivalents	211	345	3,407

NOTES TO THE FINANCIAL INFORMATION

1. SUMMARY OF SIGNIFICANT ACCOUNTING POLICIES

The principal accounting policies applied in the preparation of these financial statements are set out below. These policies have been consistently applied to all the years presented, unless otherwise stated.

Basis of preparation

The financial statements have been prepared in accordance with Hong Kong Financial Reporting Standards ("HKFRS") issued by the Hong Kong Institute of Certified Public Accountants and the disclosure requirements of the Hong Kong Companies Ordinance and the Rules Governing the Listing of Securities on The Stock Exchange of Hong Kong Limited. The financial statements have been prepared under the historical cost convention.

The preparation of financial statements in conformity with HKFRS requires the use of certain critical accounting estimates. It also requires management to exercise its judgment in the process of applying Consecutive Profits Limited's accounting policies. The areas involving a higher degree of judgment or complexity, or areas where assumptions and estimates are significant to the financial statements, are disclosed in note 3.

Consolidation

Subsidiaries

Subsidiaries are all entities over which Consecutive Profits Limited has the power to govern the financial and operating policies generally accompanying a shareholding of more than one half of the voting rights. The existence and effect of potential voting rights that are currently exercisable or convertible are considered when assessing whether Consecutive Profits Limited controls another entity. Subsidiaries are fully consolidated from the date on which control is transferred to Consecutive Profits Limited. They are deconsolidated from the date that control ceases.

The purchase method of accounting is used to account for the acquisition of subsidiaries by Consecutive Profits Limited. The cost of an acquisition is measured as the fair value of the assets given, equity instruments issued and liabilities incurred or assumed at the date of exchange, plus costs directly attributable to the acquisition. Identifiable assets acquired and liabilities and contingent liabilities assumed in a business combination are measured initially at their fair values at the acquisition date, irrespective of the extent of any minority interest. The excess of the cost of acquisition over the fair value of Consecutive Profits Limited's share of the identifiable net assets acquired is recorded as goodwill. If the cost of acquisition is less than the fair value of the net assets of the subsidiary acquired, the difference is recognized directly in the income statement.

Inter-company transactions, balances and unrealized gains on transactions between group companies are eliminated. Unrealized losses are also eliminated but considered an impairment indicator of the asset transferred. Accounting policies of subsidiaries have been changed where necessary to ensure consistency with the policies adopted by Consecutive Profits Limited.

1. SUMMARY OF SIGNIFICANT ACCOUNTING POLICIES (continued)

Consolidation (continued)

Transactions and minority interests

Consecutive Profits Limited applies a policy of treating transactions with minority interests as transactions with parties external to Consecutive Profits Limited. Disposals to minority interests result in gains and losses for Consecutive Profits Limited that are recorded in the income statement. Purchases from minority interests result in goodwill, being the difference between any consideration paid and the relevant share acquired of the carrying value of net assets of the subsidiary.

Foreign currency translation

(a) Functional and presentation currency

Items included in the financial statements of Consecutive Profits Limited are measured using the currency of the primary economic environment in which the entity operates (the "functional currency"). The financial statements are presented in Hong Kong dollars, which is Consecutive Profits Limited's functional and presentation currency.

(b) Transactions and balances

Foreign currency transactions are translated into the functional currency using the exchange rates prevailing at the dates of the transactions. Foreign exchange gains and losses resulting from the settlement of such transactions and from the translation at year-end exchange rates of monetary assets and liabilities denominated in foreign currencies are recognized in the income statement.

Property, plant and equipment

Property, plant and equipment is stated at historical cost less depreciation and impairment losses. Historical cost includes expenditure that is directly attributable to the acquisition of the items.

Subsequent costs are included in the asset's carrying amount or recognized as a separate asset, as appropriate, only when it is probable that future economic benefits associated with the item will flow to Consecutive Profits Limited and the cost of the item can be measured reliably. The carrying amount of the replaced part is derecognized. All other repairs and maintenance are charged in the income statement during the financial period in which they are incurred.

Depreciation on property, plant and equipment is calculated using the straight-line method to allocate their costs to their residual values over their estimated useful lives at an annual rate of 33-1/3%.

The assets' residual values and useful lives are reviewed, and adjusted if appropriate, at each balance sheet date.

An asset's carrying amount is written down immediately to its recoverable amount if the asset's carrying amount is greater than its estimated recoverable amount.

Gains or losses on disposals are determined by comparing the proceeds with carrying amount and are recognized in the income statement.

1. SUMMARY OF SIGNIFICANT ACCOUNTING POLICIES (continued)

Impairment of non-financial assets

Assets that have an indefinite useful life or are not yet available for use are not subject to amortization and are tested annually for impairment. Assets that are subject to amortization are reviewed for impairment whenever events or changes in circumstances indicate that the carrying amount may not be recoverable. An impairment loss is recognized for the amount by which the asset's carrying amount exceeds its recoverable amount. The recoverable amount is the higher of an asset's fair value less costs to sell and value in use. For the purposes of assessing impairment, assets are grouped at the lowest levels for which there are separately identifiable cash flows (cash-generating units). Assets other than goodwill that suffered an impairment are reviewed for possible reversal of the impairment at each reporting date.

Trade and other receivables

Trade and other receivables are recognized initially at fair value and subsequently measured at amortized cost using the effective interest method, less provision for impairment. A provision for impairment of trade and other receivables is established when there is objective evidence that Consecutive Profits Limited will not be able to collect all amounts due according to the original terms of receivables. The amount of the provision is the difference between the asset's carrying amount and the present value of estimated future cash flows, discounted at the effective interest rate. The carrying amount of the assets is reduced through the use of an allowance account, and the amount of the loss is recognized in the income statement. When a trade receivable is uncollectible, it is written off against the allowance account for trade receivables. Subsequent recoveries of amounts previously written off are credited to the income statement.

Cash and cash equivalents

Cash and cash equivalents include cash in hand, deposits held at call with banks and other short-term highly liquid investments with original maturities of three months or less, and bank overdrafts. Bank overdrafts are shown within borrowings in current liabilities on the balance sheet.

Share capital

Ordinary shares are classified as equity.

Trade payables

Trade payables are recognized initially at fair value and subsequently measured at amortized cost using the effective interest method.

Deferred income tax

Deferred income tax is provided in full, using the liability method, on temporary differences arising between the tax bases of assets and liabilities and their carrying amounts in the financial statements. However, the deferred income tax is not accounted for if it arises from initial recognition of an asset or liability in a transaction other than a business combination that at the time of the transaction affects neither accounting nor taxable profit or loss. Deferred income tax is determined using tax rates (and laws) that have been enacted or substantively enacted by the balance sheet date and are expected to apply when the related deferred income tax asset is realized or the deferred income tax liability is settled.

1. SUMMARY OF SIGNIFICANT ACCOUNTING POLICIES (continued)

Deferred income tax (continued)

Deferred income tax assets are recognized to the extent that it is probable that future taxable profit will be available against which the temporary differences can be utilized.

Employee benefits

Contributions to defined contribution retirement schemes which are available to all employees, calculated at rates specified in the rules of the schemes, are charged to the income statement when the contributions are payable to the fund.

Provisions

Provisions are recognized when Consecutive Profits Limited has a present legal or constructive obligation as a result of past events; it is probable that an outflow of resources will be required to settle the obligation; and the amount has been reliably estimated.

Where there are a number of similar obligations, the likelihood that an outflow will be required in settlement is determined by considering the class of obligations as a whole. A provision is recognized even if the likelihood of an outflow with respect to any one item included in the same class of obligations may be small.

Provisions are measured at the present value of the expenditures expected to be required to settle the obligation using a pre-tax that reflects current market assessments of the time value of money and the risks specific to the obligation. The increase in the provision due to passage of time is recognized as interest expense.

Revenue recognition

Revenue comprises the fair value of services and sales of goods in the ordinary course of the activities of Consecutive Profits Limited. Revenue is shown net of sales tax, returns, rebates, and discounts and other revenue reducing factors.

Revenue is recognized when it is probable that the economic benefits will flow to Consecutive Profits Limited, the amount can be measured reliably and specific criteria for each of the activities have been met.

Commission income and other services income are recognized in the period in which the services are rendered.

Franchise income is recognized on an accrual basis in accordance with the terms of the relevant franchise agreement and when Consecutive Profits Limited's entitlement to payment has been established.

Interest income is recognized on a time-apportioned basis using the effective interest method.

Operating leases (as the lessee)

Leases in which a significant portion of the risks and rewards of ownership are retained by the lessor re classified as operating leases. Payments made under operating leases (net of any incentives received from the lessor) are charged to the income statement on a straight-line basis over the period of the lease.

2. FINANCIAL RISK MANAGEMENT

2.1 Financial risk factors

Consecutive Profits Limited's activities expose it to a variety of financial risks: market risk (including currency risk, fair value interest-rate risk, cash flow interest-rate risk and price risk), credit risk and liquidity risk. Consecutive Profits Limited's overall risk management programme focuses on the unpredictability of financial markets and seeks to minimize potential adverse effects on Consecutive Profits Limited's financial performance.

(a) Market risk

(i) Foreign currency risk

Consecutive Profits Limited is not exposed to significant foreign currency risk.

(ii) Price risk

Consecutive Profits Limited is not exposed to significant price risk.

(iii) Cash flow and fair value interest-rate risk

As Consecutive Profits Limited has no significant interest-bearing assets, Consecutive Profits Limited's income and operating cash flows are substantially independent of changes in market interest rates.

(b) Credit risk

Credit risk arises from cash and cash equivalents and credit exposures to customers. Consecutive Profits Limited has no significant concentrations of credit risk as Consecutive Profits Limited has a large number of customers. Services provided to customers are settled in cash or cheque payments.

(c) Liquidity risk

Prudent liquidity risk management implies maintaining sufficient cash and the availability of funding through an adequate amount of committed credit facilities. Due to the dynamic nature of the underlying businesses, Consecutive Profits Limited employs a prudent liquidity policy. Consecutive Profits Limited regularly reviews its major funding positions to ensure that it has adequate financial resources in meeting its financial obligations.

Consecutive Profits Limited's financial liabilities principally comprise trade and other payables, obligation under finance lease and amount due to a director, all of which are expected to be settled within 1 year and are included in current liabilities. As at 31 March 2008, Consecutive Profits Limited did not have any borrowings or derivative financial liabilities.

2. FINANCIAL RISK MANAGEMENT (continued)

2.2 Capital risk management

Consecutive Profits Limited's objectives when managing capital are to safeguard its ability to continue as a going concern in order to provide returns for shareholders and benefits for other stakeholders and to maintain an optimal capital structure to reduce the cost of capital.

In order to maintain or adjust the capital structure, Consecutive Profits Limited may adjust the amount of dividends paid to shareholders, return capital to shareholders, issue new shares or sell assets to reduce debt. Consecutive Profits Limited is not subject to any externally imposed capital requirements. No changes were made in the objectives, policies or processes during the Relevant Periods.

2.3 Fair value estimation

The carrying value les impairment provision of trade receivables and payables are a reasonable approximation of their fair values.

3. CRITICAL ACCOUNTING ESTIMATES AND JUDGMENTS

Estimates and judgments are continually evaluated and are based on historical experience and other factors, including expectations of future events that are believed to be reasonable under the circumstances.

Consecutive Profits Limited makes estimates and assumptions concerning the future. The resulting accounting estimates will, by definition, seldom equal the related actual results. The estimates and assumptions that have a significant risk of causing a material adjustment to the carrying amounts of assets and liabilities within the next financial year are discussed below.

Estimated recoverability of trade and other receivables

Consecutive Profits Limited's management determines the provision for impairment of trade and other receivables based on ongoing assessment of the recoverability of the receivables. This assessment is based on the credit history of its customers and other debtors and current market conditions, and requires the use of judgments and estimates. Management reassesses the provision for impairment of trade and other receivables at each balance sheet date.

4. REVENUE AND SEGMENT INFORMATION

Revenue recognized during the Relevant Periods is as follows:

	Year ended	Year ended	Year ended
	31 March 2006	31 March 2007	31 March 2008
	HK\$'000	HK\$'000	HK\$'000
Project management fee income	3,898	2,758	2,059
Franchise service fee income	3,034	3,140	3,515
Administrative fee income	275	303	282
	7,207	6,201	5,856

No business segment and geographical segment information has been presented as Consecutive Profits Limited and its subsidiaries operate in a single business and geographical segment during the Relevant Periods which is the provision of franchise, consultancy and property agency services in Hong Kong.

5. OTHER INCOME

	Year ended	Year ended	Year ended
	31 March 2006	31 March 2007	31 March 2008
	HK\$'000	HK\$'000	HK\$'000
Consultancy fee income	125	3	4
Training fee income	416	333	420
Advertising income	49	30	26
Referral fee income	2,263	1,259	2,658
Sundry income	207	522	414
	3,060	2,147	3,522

6. PROFIT BEFORE INCOME TAX

Profit before income tax is stated after charging:

	Year ended	Year ended	Year ended
	31 March 2006	31 March 2007	31 March 2008
	HK\$'000	HK\$'000	HK\$'000
Depreciation:			
— owned assets	411	403	354
— leased assets	20	13	
	431	416	354
Auditors' remuneration	24	26	20
Operating lease payments in respect			
of rented premises	670	807	463
Bad debts written off	65	16	22

7. EMPLOYEE BENEFIT EXPENSES

	Year ended 31 March 2006 HK\$'000	Year ended 31 March 2007 HK\$'000	Year ended 31 March 2008 HK\$'000
Salaries and allowances Pension costs — defined	2,534	2,180	1,575
contribution plan	113	97	68
	2,647	2,277	1,643

(a) Directors' emoluments

The remuneration of every director for the Relevant Periods is set out below:

Year ended 31 March 2008

			Employer's contribution	
Name of		Salaries and	to pension	
director	Fees	other benefits	scheme	Total
	HK\$'000	HK\$'000	HK\$'000	HK\$'000
Mr. Ng Kai Man		60	3	63
		60	3	63

Year ended 31 March 2007

			Employer's contribution	
Name of director	Fees	Salaries and other benefits	to pension scheme	Total
	HK\$'000	HK\$'000	HK\$'000	HK\$'000
Mr. Ng Kai Man		136	6	142
	_	136	6	142

Year ended 31 March 2006

			Employer's contribution	
Name of		Salaries and	to pension	
director	Fees	other benefits	scheme	Total
	HK\$'000	HK\$'000	HK\$'000	HK\$'000
Mr. Ng Kai Man		288	12	300
	_	288	12	300

7. EMPLOYEE BENEFIT EXPENSES (continued)

(b) Five highest paid individuals

The five individuals whose emoluments were the highest in Consecutive Profits Limited for the years ended 31 March 2006, 2007 and 2008 include one, nil and nil director whose emoluments are reflected in the analysis presented above. The emoluments payable to the remaining four, five and five individuals for the years ended 31 March 2006, 2007 and 2008 are as follows:

	Year ended 31 March 2006 <i>HK\$</i> '000	Year ended 31 March 2007 <i>HK</i> \$'000	Year ended 31 March 2008 HK\$'000
Salaries, allowances and benefits in kind	1,107	1,362	987
Pension costs — defined contribution plan	46	57	41
	1,153	1,419	1,028

The emoluments were below HK\$1,000,000.

8. FINANCE COSTS

	Year ended	Year ended	Year ended
	31 March 2006	31 March 2007	31 March 2008
	HK\$'000	HK\$'000	HK\$'000
Interest on bank overdrafts	13	<u></u>	

9. INCOME TAX EXPENSE

Consecutive Profits Limited was incorporated in the British Virgin Islands and is exempted from payment of the British Virgin Islands income tax.

Hong Kong profits tax has been provided at the rate of 17.5% on the estimated assessable profits arising in Hong Kong for the Relevant Periods.

	Year ended 31 March 2006 <i>HK</i> \$'000	Year ended 31 March 2007 <i>HK\$</i> '000	Year ended 31 March 2008 HK\$'000
Current income tax			
— Hong Kong profits tax	84	127	483
Deferred income tax	(19)	(60)	(50)
	65	67	433

9. INCOME TAX EXPENSE (continued)

The tax on the profit before income tax differs from the theoretical amount that would arise using the Hong Kong profits tax rate of 17.5% as follows:

	Year ended 31 March 2006 <i>HK</i> \$'000	Year ended 31 March 2007 <i>HK</i> \$'000	Year ended 31 March 2008 <i>HK</i> \$'000
Profit before income tax	370	378	2,457
Tax calculated at the Hong Kong profits tax rate Tax effect of:	65	66	430
— Non-deductible expenses		1	3
Income tax expense	65	67	433

10. EARNINGS PER SHARE

Earnings per share has not been presented as such information is not considered meaningful for the purpose of this report.

11. PROPERTY, PLANT AND EQUIPMENT

	Furniture and fixtures	Leasehold	Total
	HK\$'000	improvements HK\$'000	HK\$'000
At 1 April 2005			
Cost	242	376	618
Accumulated depreciation	(166)	(376)	(542)
Net carrying amount	76		76
- · · · · · · · · · · · · · · · · · · ·			
Year ended 31 March 2006			
Opening net carrying amount	76	_	76
Additions	260	875	1,135
Depreciation	(139)	(292)	(431)
Closing net carrying amount	197	583	780
At 31 March 2006			
Cost	502	875	1,377
Accumulated depreciation	(305)	(292)	(597)
Net carrying amount	197	583	780
Year ended 31 March 2007			
Opening net carrying amount	197	583	780
Additions	4	_	4
Depreciation	(125)	(291)	(416)
Closing net carrying amount	76	292	368
At 31 March 2007			
Cost	506	875	1,381
Accumulated depreciation	(430)	(583)	(1,013)
Net carrying amount	76	292	368
Year ended 31 March 2008			
Opening net carrying amount	76	292	368
Additions	3	_	3
Depreciation	(62)	(292)	(354)
Closing net carrying amount	17		17
At 31 March 2008			
Cost	509	875	1,384
Accumulated depreciation	(492)	(875)	(1,367)
Net carrying amount	17		17

12. FINANCIAL INSTRUMENTS BY CATEGORY

13.

The accounting policies for financial instruments have been applied to the line items below:

Assets per consolidated		As at	As at	As at
balance sheets		31 March 2006	31 March 2007	31 March 2008
	Note	HK\$'000	HK\$'000	HK\$'000
Loans and receivables				
Trade and other receivables	13	1,562	1,620	935
Amounts due from related				
companies	14	4,238	4,556	3,191
Cash and cash equivalents	15	211	345	3,407
Total (maximum exposure				
to credit risk)		6,011	6,521	7,533
Liabilities per consolidated		As at	As at	As at
balance sheets		31 March 2006	31 March 2007	31 March 2008
butunee sheets	Note	HK\$'000	HK\$'000	HK\$'000
	11010	π, σσσ	π, σου	πφ σσσ
Financial liabilities at amortized cost				
Obligation under finance lease	16	29	17	5
Trade and other payables	17	2,476	2,475	2,599
Amount due to a related		_,	_,	_,-,-,-
company	18	_	9	_
Amount due to a director	19	4,063	3,825	2,543
Total		6,568	6,326	5,147
TRADE AND OTHER RECEI	VABLE	S		
		As at	As at	As at
		31 March 2006	31 March 2007	31 March 2008
		HK\$'000	HK\$'000	HK\$'000
Trade receivables		1,234	1,278	808
Other receivables, prepayments				
and deposits		338	352	130
		1,572	1,630	938

13. TRADE AND OTHER RECEIVABLES (continued)

Services provided to customers are settled in cash or cheque payments. At the balance sheet dates, the ageing analysis of the trade receivables were as follows:

	As at	As at	As at
	31 March 2006	31 March 2007	31 March 2008
	HK\$'000	HK\$'000	HK\$'000
0 — 30 days	434	427	206
31 — 60 days	281	177	214
61 — 90 days	87	210	87
Over 90 days	432	464	301
	1,234	1,278	808

The carrying amounts of the trade and other receivables are denominated in Hong Kong dollars.

The maximum exposure to credit risk at the reporting date is the carrying value of the trade receivables mentioned above.

14. AMOUNTS DUE FROM RELATED COMPANIES

	As at 31 March 2006 <i>HK</i> \$'000	As at 31 March 2007 <i>HK\$</i> '000	As at 31 March 2008 <i>HK\$</i> '000
Century 21 Property Agency Limited	30	201	258
Century 21 Surveyors Limited	4,208	4,355	2,812
Century 21 Best Mortgage Limited			121
	4,238	4,556	3,191

The amounts due are unsecured, interest-free and have no fixed terms of repayment.

Mr. Ng Kai Man is the common beneficial owner of Consecutive Profits Limited and these related companies.

15. CASH AND CASH EQUIVALENTS

	As at	As at	As at
	31 March 2006	31 March 2007	31 March 2008
	HK\$'000	HK\$'000	HK\$'000
Cash at bank and in hand	211	345	3,407
Maximum exposure to credit risk	211	345	3,407

The carrying amounts of the cash and cash equivalents are denominated in Hong Kong dollars.

The bank balances are deposited with creditworthy banks with no recent history of default.

16. OBLIGATION UNDER FINANCE LEASE

	As at 31 March 2006 <i>HK</i> \$'000	As at 31 March 2007 <i>HK</i> \$'000	As at 31 March 2008 <i>HK</i> \$'000
Amounts payable under finance lease:			
— within one year	12	12	5
— in the second to fifth years inclusive	17	5	
Less: amount due for settlement within	29	17	5
one year	(12)	(12)	(5)
Amount due for settlement after one year	17	5	

17. TRADE AND OTHER PAYABLES

	As at	As at	As at
	31 March 2006	31 March 2007	31 March 2008
	HK\$'000	HK\$'000	HK\$'000
Trade payables	790	738	284
Other payables and accruals	298	153	153
Deposits received	1,395	1,584	2,162
	2,483	2,475	2,599

At the balance sheet dates, the ageing analysis of the trade payables were as follows:

	As at	As at	As at
	31 March 2006	31 March 2007	31 March 2008
	HK\$'000	HK\$'000	HK\$'000
0 — 30 days	208	266	44
31 — 60 days	199	113	68
61 — 90 days	37	138	38
Over 90 days	346	221	134
	790	738	284

The carrying amounts of the trade and other payables are denominated in Hong Kong dollars.

ACCOUNTANTS' REPORT ON CONSECUTIVE PROFITS APPENDIX II

18. AMOUNT DUE TO A RELATED COMPANY

The amount due is unsecured, interest-free and has no fixed terms of repayment.

AMOUNT DUE TO A DIRECTOR 19.

The amount due is unsecured, interest-free and has no fixed terms of repayment.

20. DEFERRED INCOME TAX ASSETS

Depreciation in excess of related depreciation allowances

HK\$'000

At 1 April 2005	18
Credited to the income statement	19
At 31 March 2006	37
Credited to the income statement	60
At 31 March 2007	97
Credited to the income statement	50
At 31 March 2008	147

21. SHARE CAPITAL

	As at 31 March 2006 <i>HK</i> \$'000	As at 31 March 2007 <i>HK</i> \$'000	As at 31 March 2008 <i>HK</i> \$'000
Authorized,: 50,000 ordinary shares of US\$1 each	390	390	390
Issued and fully paid: 10 ordinary shares of US\$1 each			

22. **OPERATING LEASE COMMITMENTS**

At the balance sheet dates, the future aggregate minimum lease payments under non-cancellable operating leases in respect of rented premises are as follows:

	As at 31 March 2006 <i>HK</i> \$'000	As at 31 March 2007 <i>HK</i> \$'000	As at 31 March 2008 <i>HK\$</i> '000
No later than one year Later than one year and no later than	786	378	55
five years	297		
	1,083	378	55

23. SIGNIFICANT RELATED PARTY TRANSACTIONS

In addition to the transactions and balances disclosed elsewhere in the Financial Information, Consecutive Profits Limited entered into the following significant related party transactions during the Relevant Periods:

	Year ended 31 March 2006 HK\$'000	Year ended 31 March 2007 HK\$'000	Year ended 31 March 2008 HK\$'000
Century 21 Surveyors Limited (note (i))			
Referral fee expenses	(290)	(56)	(103)
Administration fee expenses	_	(43)	· <u> </u>
Consultancy fee income	280	240	240
Advertising income	6	6	12
Training fee income	200	180	180
Service fee income	34	36	36
Commission income	955	134	4
Century 21 Property Agency Limited			
(note (i))			
Referral fee expenses	(136)	(32)	(65)
Advertising income	50	39	38
Sundry income	12		_
Service fee income	245	117	57
Centurion Award income	11		
Century 21 Best Mortgage Limited (note (i))			
Referral fee income	17	246	445
CSI Investment Limited (note (i))			
Administration fee income	33	_	_
Year-end balance with related parties			
Non-trade balance due from related			
companies	2,896	3,206	2,771
Non-trade balance due to related companies		(9)	_
Non-trade balance due to a director	(4,063)	(3,825)	(2,543)
Trade balance due from related companies		1,350	420
Compensation to key management personnel			
Short-term employee benefits	288	136	60
Post-employment benefits	12	6	3
	300	142	63

Note:

⁽i) Mr. Ng Kai Man is the common beneficial owner of Consecutive Profits Limited and these related companies.

II. SEPARATE FINANCIAL STATEMENTS OF CONSECUTIVE PROFITS LIMITED

Income statements

	Year ended 31 March 2006 HK\$'000 (Audited)	Year ended 31 March 2007 HK\$'000 (Audited)	Year ended 31 March 2008 HK\$'000 (Audited)
Revenue Expenses			
Results for the year			
Balance sheets			
	As at 31 March 2006 <i>HK</i> \$'000 (Audited)	As at 31 March 2007 <i>HK</i> \$'000 (Audited)	As at 31 March 2008 <i>HK</i> \$'000 (Audited)
Non-current assets Investments in subsidiaries	3,201	3,201	3,201
Current assets Amount due from a subsidiary			485
Total assets	3,201	3,201	3,686
Current liabilities Amount due to a director	3,201	3,201	3,686
Net assets			
Capital Share capital			

Cash flow statements

Cash flow statements have not been presented as Consecutive Profits Limited did not have any cash and cash equivalents during the Relevant Periods.

III. SEPARATE FINANCIAL STATEMENTS OF CENTURY PROFIT INVESTMENTS LIMITED

Income statement

	Period from
	15 August 2007
	(date of acquisition
	by Consecutive
	Profits Limited)
	to 31 March 2008
	HK\$'000
	(Audited)
Revenue	_
Expenses	
Results for the year	_
Results for the year	
Balance sheet	
	As at
	31 March 2008
	HK\$'000
	(Audited)
Non-current assets	
Investment in Century 21 Hong Kong Limited	485
Current liabilities	
Amount due to immediate holding company	485
Net assets	_
1100 855005	
Capital	
Share capital	_

Cash flow statement

Cash flow statement has not been presented as Century Profit Investments Limited did not have any cash and cash equivalents during the period from 15 August 2007 (date of acquisition by Consecutive Profits Limited) to 31 March 2008.

IV. SUBSEQUENT EVENTS

Save as disclosed in the Financial Information, there were no significant events subsequent to 31 March 2008.

V. SUBSEQUENT FINANCIAL STATEMENTS

No audited financial statements of Consecutive Profits Limited have been prepared in respect of any period subsequent to 31 March 2008.

Yours faithfully, **HLB Hodgson Impey Cheng** Chartered Accountants Certified Public Accountants Hong Kong

The following is the text of a report, prepared for the sole purpose of inclusion in this circular, received from the independent reporting accountants, HLB Hodgson Impey Cheng, Chartered Accountants, Certified Public Accountants, Hong Kong.



Chartered Accountants
Certified Public Accountants

31/F, Gloucester Tower The Landmark 11 Pedder Street Central Hong Kong

28 June 2008

The board of directors GFT Holdings Limited Unit 707, Tower II, Admiralty Centre 18 Harcourt Road Hong Kong

Dear Sirs.

We set out below our report on the financial information (the "Financial Information") regarding Real Clever Profits Limited for each of the three years ended 31 March 2006, 2007 and 2008 (the "Relevant Periods"), for inclusion in the circular dated 28 June 2008 (the "Circular") issued by GFT Holdings Limited (the "Company") in connection with, *inter alia*, the very substantial acquisition and connected transaction whereby Kingbox Investments Limited (a wholly-owned subsidiary of the Company) conditionally agreed to acquire the entire equity interests in Real Clever Profits Limited.

Real Clever Profits Limited is a limited liability company incorporated in the British Virgin Islands on 2 January 2002 with an authorized share capital of 50,000 ordinary shares of US\$1 each. The registered office of Real Clever Profits Limited is situated at P.O. Box 957, Offshore Incorporations Centre, Road Town, Tortola, the British Virgin Islands. As at the date of this report, the issued share capital of Real Clever Profits Limited amounted to HK\$7.8 comprising 1 ordinary share of US\$1 each, which was held by Mr. Ng Kai Man. Real Clever Profits Limited is an investment holding company and has not carried on any business and has no material asset save for its holding of 80% equity interest in Century 21 Surveyors Limited and 50% equity interest in Century 21 Property Agency Limited.

As at the date of this report, Real Clever Profits Limited had the following subsidiary:

Name	Form of business structure, place and date of incorporation	Issued and fully paid capital	Principal activities	Attributable interest held by Real Clever Profits Limited
Century 21 Surveyors Limited	Limited liability company incorporated in Hong Kong on 19 December 1995	100 shares of HK\$1 each	Provision of surveying and property agency services in Hong Kong	80% (direct)

No audited financial statements have been prepared for Real Clever Profits Limited up to the date of this report as it was incorporated in a jurisdiction where there were no statutory audit requirements.

The statutory financial statements of Century 21 Property Agency Limited for each of the three years ended 31 March 2006, 2007 and 2008 were prepared in accordance with accounting principles generally accepted in Hong Kong. The statutory financial statements of Century 21 Property Agency Limited for the year ended 31 March 2006 were audited by Lak & Associates C.P.A. Limited, certified public accountants, Hong Kong. We have acted as auditors to Century 21 Property Agency Limited in respect of the years ended 31 March 2007 and 2008.

The statutory financial statements of Century 21 Surveyors Limited for each of the three years ended 31 March 2006, 2007 and 2008 were prepared in accordance with accounting principles generally accepted in Hong Kong. The statutory financial statements of Century 21 Surveyors Limited for the year ended 31 March 2006 were audited by Lak & Associates C.P.A. Limited, certified public accountants, Hong Kong. We have acted as auditors to Century 21 Surveyors Limited in respect of the years ended 31 March 2007 and 2008.

The consolidated income statements, consolidated cash flow statements and consolidated statements of changes in equity of Real Clever Profits Limited for each of the Relevant Periods and the consolidated balance sheets of Real Clever Profits Limited as at 31 March 2006, 2007 and 2008 as set out in this report have been prepared based on the management accounts of Real Clever Profits Limited and the audited financial statements of Century 21 Property Agency Limited and Century 21 Surveyors Limited (the "Underlying Financial Statements") for the Relevant Periods for the purpose of preparing our report for inclusion in the Circular.

For the purpose of this report, we have examined and carried out independent audit procedures on the Financial Information for the Relevant Periods in accordance with Hong Kong Standards on Auditing issued by the Hong Kong Institute of Certified Public Accountants ("HKICPA"), and have carried out such additional procedures as we consider necessary in accordance with Auditing Guideline 3.340 "Prospectuses and the Reporting Accountant" issued by the HKICPA.

No adjustments to the Underlying Financial Statements have been considered necessary in preparing the Financial Information for the purpose of this report.

The Underlying Financial Statements are the responsibility of the respective directors of Real Clever Profits Limited, Century 21 Property Agency Limited and Century 21 Surveyors Limited who approved their issue. The directors of the Company are responsible for the contents of the Circular in which this report is included. It is our responsibility to compile the Financial Information from the Underlying Financial Statements, to form an independent opinion on the Financial Information and to report our opinion to you.

In our opinion, the Financial Information gives, for the purpose of this report, a true and fair view of the consolidated balance sheets of Real Clever Profits Limited as at 31 March 2006, 2007 and 2008 and of the consolidated results and consolidated cash flows of Real Clever Profits Limited for each of the three years ended 31 March 2006, 2007 and 2008.

I. FINANCIAL INFORMATION

Consolidated income statements

	Note	Year ended 31 March 2006 HK\$'000 (Audited)	Year ended 31 March 2007 HK\$'000 (Audited)	Year ended 31 March 2008 HK\$'000 (Audited)
Revenue	4	28,120	42,489	54,629
Other income	5	903	916	904
Commission expenses		(17,326)	(33,021)	(35,434)
Employee benefit expenses	7	(5,554)	(4,995)	(4,840)
Depreciation		(33)	(9)	(7)
Other operating expenses		(4,013)	(4,541)	(4,370)
Share of results of an associate		623	111	4,820
Profit before income tax	6	2,720	950	15,702
Income tax expense	8	(124)	(648)	(1,904)
Profit for the year		2,596	302	13,798
Attributable to: Equity holders of Real				
Clever Profits Limited		2,201	264	12,002
Minority interests		395	38	1,796
		2,596	302	13,798

Consolidated balance sheets

	Note	As at 31 March 2006 HK\$'000 (Audited)	As at 31 March 2007 HK\$'000 (Audited)	As at 31 March 2008 HK\$'000 (Audited)
Non-current assets				
Property, plant and equipment	10	12	3	53
Investment in an associate	11	678	789	5,609
		690	792	5,662
Current assets				
Trade and other receivables	13	4,597	20,006	22,535
Amount due from a director	14	1,993	2,814	3,477
Amount due from an associate	11	446	_	
Amount due from a related company	14		172	72
Current income tax assets		215	_	
Cash and cash equivalents	15	55	256	8,366
		7,306	23,248	34,450
Total assets		7,996	24,040	40,112
Current liabilities				
Bank overdrafts	16	160		
Trade and other payables	17	5,349	18,642	20,097
Amounts due to related parties	18	48	60	87
Amount due to an associate	11	_	2,066	2,941
Amount due to a related company	19	4,163	4,374	2,812
Current income tax liabilities			320	1,799
		9,720	25,462	27,736
Net current assets/(liabilities)		(2,414)	(2,214)	6,714
Net assets/(liabilities)		(1,724)	(1,422)	12,376
Capital and reserves				
Share capital	20	_	_	_
Retained earnings/ (Accumulated losses)		(1,244)	(980)	11,022
Equity attributable				
to the equity holders of Real Clever Profits Limited		(1,244)	(980)	11,022
Minority interests		(480)	(442)	1,354
without interests		(400)	(442)	
Total equity		(1,724)	(1,422)	12,376

Balance sheets

	Note	As at 31 March 2006 HK\$'000 (Audited)	As at 31 March 2007 HK\$'000 (Audited)	As at 31 March 2008 HK\$'000 (Audited)
Non-current assets Investment in a subsidiary Investment in an associate	11	678 678	789 789	5,609
Capital and reserves Share capital Retained earnings Total equity	20	678 678		5,609

Consolidated statements of changes in equity

	(4	Accumulated		
		losses)/		
	Share capital HK\$'000	Retained earnings HK\$'000	Minority interests HK\$'000	Total equity HK\$'000
Balance at 1 April 2005	_	(3,445)	(875)	(4,320)
Profit for the year		2,201	395	2,596
Balance at 31 March 2006	_	(1,244)	(480)	(1,724)
Profit for the year		264	38	302
Balance at 31 March 2007		(980)	(442)	(1,422)
Profit for the year		12,002	1,796	13,798
Balance at 31 March 2008		11,022	1,354	12,376

Consolidated cash flow statements

	Year ended 31 March 2006 HK\$'000 (Audited)	Year ended 31 March 2007 HK\$'000 (Audited)	Year ended 31 March 2008 HK\$'000 (Audited)
Cash flows from operating activities			
Profit before income tax	2,720	950	15,702
Adjustments for:			
— Depreciation	33	9	7
— Interest income	(1)	(9)	(6)
— Share of results of an associate Changes in working capital:	(623)	(111)	(4,820)
— Trade and other receivables	2,493	(15,409)	(2,529)
— Amount due from a related company		(172)	100
— Trade and other payables	(1,456)	13,293	1,455
 Amounts due to related parties 	(84)	12	27
 Amount due to a related company 	1,310	211	(1,562)
Cash generated from/(used in) operations	4,392	(1,226)	8,374
Hong Kong profits tax paid	(339)	(113)	(425)
Net cash generated from/(used in)			
operating activities	4,053	(1,339)	7,949
Cash flows from investing activities	1	0	6
Interest received	1 (299)	9	6
Advance to a related company Repayment to a related company	547	<u>—</u>	_
Advance from an associate	1,350	3,330	875
Repayment to an associate		(818)	-
Purchase of property, plant and equipment	_	_	(57)
Net cash generated from investing activities	1,599	2,521	824
Cash flows from financing activities			
Advance from a director	4,918	3,588	2,310
Repayment to loan from a director	(10,900)	(4,409)	(2,973)
Net cash used in financing activities	(5,982)	(821)	(663)
Net (decrease)/increase in cash,			
cash equivalents and bank overdrafts	(330)	361	8,110
Cash, cash equivalents and bank overdrafts		301	0,110
at beginning of the year	225	(105)	256
Cash, cash equivalents and bank overdrafts	5		
at end of the year	(105)	256	8,366
Analysis of balances of cash,			
cash equivalents and bank overdrafts			
Cash and cash equivalents	55	256	8,366
Bank overdrafts	(160)		
	(105)	256	8,366
	(103)		0,300

NOTES TO THE FINANCIAL INFORMATION

1. SUMMARY OF SIGNIFICANT ACCOUNTING POLICIES

The principal accounting policies applied in the preparation of these financial statements are set out below. These policies have been consistently applied to all the years presented, unless otherwise stated.

Basis of preparation

The financial statements have been prepared in accordance with Hong Kong Financial Reporting Standards ("HKFRS") issued by the Hong Kong Institute of Certified Public Accountants and the disclosure requirements of the Hong Kong Companies Ordinance and the Rules Governing the Listing of Securities on The Stock Exchange of Hong Kong Limited. The financial statements have been prepared under the historical cost convention.

The preparation of financial statements in conformity with HKFRS requires the use of certain critical accounting estimates. It also requires management to exercise its judgment in the process of applying Real Clever Profits Limited's accounting policies. The areas involving a higher degree of judgment or complexity, or areas where assumptions and estimates are significant to the financial statements, are disclosed in note 3.

Consolidation

Subsidiaries

Subsidiaries are all entities over which Real Clever Profits Limited has the power to govern the financial and operating policies generally accompanying a shareholding of more than one half of the voting rights. The existence and effect of potential voting rights that are currently exercisable or convertible are considered when assessing whether Real Clever Profits Limited controls another entity. Subsidiaries are fully consolidated from the date on which control is transferred to Real Clever Profits Limited. They are deconsolidated from the date that control ceases.

The purchase method of accounting is used to account for the acquisition of subsidiaries by Real Clever Profits Limited. The cost of an acquisition is measured as the fair value of the assets given, equity instruments issued and liabilities incurred or assumed at the date of exchange, plus costs directly attributable to the acquisition. Identifiable assets acquired and liabilities and contingent liabilities assumed in a business combination are measured initially at their fair values at the acquisition date, irrespective of the extent of any minority interest. The excess of the cost of acquisition over the fair value of Real Clever Profits Limited's share of the identifiable net assets acquired is recorded as goodwill. If the cost of acquisition is less than the fair value of the net assets of the subsidiary acquired, the difference is recognized directly in the income statement.

Inter-company transactions, balances and unrealized gains on transactions between group companies are eliminated. Unrealized losses are also eliminated but considered an impairment indicator of the asset transferred. Accounting policies of subsidiaries have been changed where necessary to ensure consistency with the policies adopted by Real Clever Profits Limited.

1. SUMMARY OF SIGNIFICANT ACCOUNTING POLICIES (continued)

Consolidation (continued)

Transactions and minority interests

Real Clever Profits Limited applies a policy of treating transactions with minority interests as transactions with parties external to Real Clever Profits Limited. Disposals to minority interests result in gains and losses for Real Clever Profits Limited that are recorded in the income statement. Purchases from minority interests result in goodwill, being the difference between any consideration paid and the relevant share acquired of the carrying value of net assets of the subsidiary.

Associates

Associates are all entities over which Real Clever Profits Limited has significant influence but not control, generally accompanying a shareholding of between 20% and 50% of the voting rights. Investments in associates are accounted for using the equity method of accounting and are initially recognized at cost. Real Clever Profits Limited's investment in associates includes goodwill (net of any accumulated impairment loss) identified on acquisition.

Real Clever Profits Limited's share of its associates' post-acquisition profits or losses is recognized in the income statement, and its share of post-acquisition movements in reserves is recognized in reserves. The cumulative post-acquisition movements are adjusted against the carrying amount of the investment. When Real Clever Profits Limited's share of losses in an associate equals or exceeds its interest in the associate, including any other unsecured receivables, Real Clever Profits Limited does not recognize further losses, unless it has incurred obligations or made payments on behalf of the associate.

Unrealized gains on transactions between Real Clever Profits Limited and its associates are eliminated to the extent of Real Clever Profits Limited's interest in the associates. Unrealized losses are also eliminated unless the transaction provides evidence of an impairment of the asset transferred. Accounting policies of associates have been changed where necessary to ensure consistency with the policies adopted by Real Clever Profits Limited.

Dilution gains and losses in associates are recognized in the consolidated income statement.

Foreign currency translation

(a) Functional and presentation currency

Items included in the financial statements of Real Clever Profits Limited are measured using the currency of the primary economic environment in which the entity operates (the "functional currency"). The financial statements are presented in Hong Kong dollars, which is Real Clever Profits Limited's functional and presentation currency.

(b) Transactions and balances

Foreign currency transactions are translated into the functional currency using the exchange rates prevailing at the dates of the transactions. Foreign exchange gains and losses resulting from the settlement of such transactions and from the translation at year-end exchange rates of monetary assets and liabilities denominated in foreign currencies are recognized in the income statement.

1. SUMMARY OF SIGNIFICANT ACCOUNTING POLICIES (continued)

Property, plant and equipment

Property, plant and equipment is stated at historical cost less depreciation and impairment losses. Historical cost includes expenditure that is directly attributable to the acquisition of the items.

Subsequent costs are included in the asset's carrying amount or recognized as a separate asset, as appropriate, only when it is probable that future economic benefits associated with the item will flow to Real Clever Profits Limited and the cost of the item can be measured reliably. The carrying amount of the replaced part is derecognized. All other repairs and maintenance are charged in the income statement during the financial period in which they are incurred.

Depreciation on property, plant and equipment is calculated using the straight-line method to allocate their costs to their residual values over their estimated useful lives at an annual rate of 20%.

The assets' residual values and useful lives are reviewed, and adjusted if appropriate, at each balance sheet date.

An asset's carrying amount is written down immediately to its recoverable amount if the asset's carrying amount is greater than its estimated recoverable amount.

Gains or losses on disposals are determined by comparing the proceeds with carrying amount and are recognized in the income statement.

Impairment of non-financial assets

Assets that have an indefinite useful life or are not yet available for use are not subject to amortization and are tested annually for impairment. Assets that are subject to amortization are reviewed for impairment whenever events or changes in circumstances indicate that the carrying amount may not be recoverable. An impairment loss is recognized for the amount by which the asset's carrying amount exceeds its recoverable amount. The recoverable amount is the higher of an asset's fair value less costs to sell and value in use. For the purposes of assessing impairment, assets are grouped at the lowest levels for which there are separately identifiable cash flows (cash-generating units). Assets other than goodwill that suffered an impairment are reviewed for possible reversal of the impairment at each reporting date.

1. SUMMARY OF SIGNIFICANT ACCOUNTING POLICIES (continued)

Trade and other receivables

Trade and other receivables are recognized initially at fair value and subsequently measured at amortized cost using the effective interest method, less provision for impairment. A provision for impairment of trade and other receivables is established when there is objective evidence that Real Clever Profits Limited will not be able to collect all amounts due according to the original terms of receivables. The amount of the provision is the difference between the asset's carrying amount and the present value of estimated future cash flows, discounted at the effective interest rate. The carrying amount of the assets is reduced through the use of an allowance account, and the amount of the loss is recognized in the income statement. When a trade receivable is uncollectible, it is written off against the allowance account for trade receivables. Subsequent recoveries of amounts previously written off are credited to the income statement.

Cash and cash equivalents

Cash and cash equivalents include cash in hand, deposits held at call with banks and other short-term highly liquid investments with original maturities of three months or less, and bank overdrafts. Bank overdrafts are shown within borrowings in current liabilities on the balance sheet.

Share capital

Ordinary shares are classified as equity.

Trade payables

Trade payables are recognized initially at fair value and subsequently measured at amortized cost using the effective interest method.

Deferred income tax

Deferred income tax is provided in full, using the liability method, on temporary differences arising between the tax bases of assets and liabilities and their carrying amounts in the financial statements. However, the deferred income tax is not accounted for if it arises from initial recognition of an asset or liability in a transaction other than a business combination that at the time of the transaction affects neither accounting nor taxable profit or loss. Deferred income tax is determined using tax rates (and laws) that have been enacted or substantively enacted by the balance sheet date and are expected to apply when the related deferred income tax asset is realized or the deferred income tax liability is settled.

Deferred income tax assets are recognized to the extent that it is probable that future taxable profit will be available against which the temporary differences can be utilized.

1. SUMMARY OF SIGNIFICANT ACCOUNTING POLICIES (continued)

Employee benefits

Contributions to defined contribution retirement schemes which are available to all employees, calculated at rates specified in the rules of the schemes, are charged to the income statement when the contributions are payable to the fund.

Provisions

Provisions are recognized when Real Clever Profits Limited has a present legal or constructive obligation as a result of past events; it is probable that an outflow of resources will be required to settle the obligation; and the amount has been reliably estimated.

Where there are a number of similar obligations, the likelihood that an outflow will be required in settlement is determined by considering the class of obligations as a whole. A provision is recognized even if the likelihood of an outflow with respect to any one item included in the same class of obligations may be small.

Provisions are measured at the present value of the expenditures expected to be required to settle the obligation using a pre-tax that reflects current market assessments of the time value of money and the risks specific to the obligation. The increase in the provision due to passage of time is recognized as interest expense.

Revenue recognition

Revenue comprises the fair value of services and sales of goods in the ordinary course of the activities of Real Clever Profits Limited. Revenue is shown net of sales tax, returns, rebates, and discounts and other revenue reducing factors.

Revenue is recognized when it is probable that the economic benefits will flow to Real Clever Profits Limited, the amount can be measured reliably and specific criteria for each of the activities have been met.

Commission income and other services income are recognized in the period in which the services are rendered

Interest income is recognized on a time-apportioned basis using the effective interest method.

Operating leases (as the lessee)

Leases in which a significant portion of the risks and rewards of ownership are retained by the lessor are classified as operating leases. Payments made under operating leases (net of any incentives received from the lessor) are charged to the income statement on a straight-line basis over the period of the lease.

2. FINANCIAL RISK MANAGEMENT

2.1 Financial risk factors

Real Clever Profits Limited's activities expose it to a variety of financial risks: market risk (including currency risk, fair value interest-rate risk, cash flow interest—rate risk and price risk), credit risk and liquidity risk. Real Clever Profits Limited's overall risk management programme focuses on the unpredictability of financial markets and seeks to minimize potential adverse effects on Real Clever Profits Limited's financial performance.

(a) Market risk

(i) Foreign currency risk

Real Clever Profits Limited is not exposed to significant foreign currency risk.

(ii) Price risk

Real Clever Profits Limited is not exposed to significant price risk.

(iii) Cash flow and fair value interest-rate risk

As Real Clever Profits Limited has no significant interest-bearing assets, Real Clever Profits Limited's income and operating cash flows are substantially independent of changes in market interest rates.

(b) Credit risk

Credit risk arises from cash and cash equivalents and credit exposures to customers. Real Clever Profits Limited has no significant concentrations of credit risk as Real Clever Profits Limited has a large number of customers. Services provided to customers are settled in cash or cheque payments.

(c) Liquidity risk

Prudent liquidity risk management implies maintaining sufficient cash and the availability of funding through an adequate amount of committed credit facilities. Due to the dynamic nature of the underlying businesses, Real Clever Profits Limited employs a prudent liquidity policy. Real Clever Profits Limited regularly reviews its major funding positions to ensure that it has adequate financial resources in meeting its financial obligations.

Real Clever Profits Limited's financial liabilities principally comprise trade and other payables, amounts due to related parties, amount due to an associate and amount due to a related company, all of which are expected to be settled within 1 year and are included in current liabilities. As at 31 March 2008, Real Clever Profits Limited did not have any borrowings or derivative financial liabilities.

2. FINANCIAL RISK MANAGEMENT (continued)

2.2 Capital risk management

Real Clever Profits Limited's objectives when managing capital are to safeguard its ability to continue as a going concern in order to provide returns for shareholders and benefits for other stakeholders and to maintain an optimal capital structure to reduce the cost of capital.

In order to maintain or adjust the capital structure, Real Clever Profits Limited may adjust the amount of dividends paid to shareholders, return capital to shareholders, issue new shares or sell assets to reduce debt. Real Clever Profits Limited is not subject to any externally imposed capital requirements. No changes were made in the objectives, policies or processes during the Relevant Periods.

2.3 Fair value estimation

The carrying value less impairment provision of trade receivables and payables are a reasonable approximation of their fair values.

3. CRITICAL ACCOUNTING ESTIMATES AND JUDGMENTS

Estimates and judgments are continually evaluated and are based on historical experience and other factors, including expectations of future events that are believed to be reasonable under the circumstances.

Real Clever Profits Limited makes estimates and assumptions concerning the future. The resulting accounting estimates will, by definition, seldom equal the related actual results. The estimates and assumptions that have a significant risk of causing a material adjustment to the carrying amounts of assets and liabilities within the next financial year are discussed below.

Estimated recoverability of trade and other receivables

Real Clever Profits Limited's management determines the provision for impairment of trade and other receivables based on ongoing assessment of the recoverability of the receivables. This assessment is based on the credit history of its customers and other debtors and current market conditions, and requires the use of judgments and estimates. Management reassesses the provision for impairment of trade and other receivables at each balance sheet date.

4. REVENUE AND SEGMENT INFORMATION

Revenue recognized during the Relevant Periods is as follows:

	Year ended	Year ended	Year ended
	31 March	31 March	31 March
	2006	2007	2008
	HK\$'000	HK\$'000	HK\$'000
Rendering of services	28,120	42,489	54,629

No business segment and geographical segment information has been presented as Real Clever Profits Limited and its subsidiary operate in a single business and geographical segment during the Relevant Periods which is the provision of surveying and property agency services in Hong Kong.

5. OTHER INCOME

	Year ended 31 March 2006 <i>HK</i> \$'000	Year ended 31 March	Year ended 31 March	
		2006	2006 2007	2008
		HK\$'000 HK\$'000	HK\$'000	
Consultancy fee income	465	_	_	
Referral fee income	295	136	224	
Bank interest income	1	9	6	
Administrative fee income	_	461	_	
Sundry income	142	310	674	
	903	916	904	

6. PROFIT BEFORE INCOME TAX

Profit before income tax is stated after charging:

	Year ended 31 March 2006 HK\$'000	Year ended 31 March 2007 HK\$'000	Year ended 31 March 2008 <i>HK</i> \$'000
Depreciation of owned assets	33	9	7
Auditors' remuneration	50	50	50
Operating lease payments in respect			
of rented premises	1,034	1,317	1,680
Provision for impairment of trade receivables	203	21	94

7. EMPLOYEE BENEFIT EXPENSES

	Year ended 31 March 2006 <i>HK</i> \$'000	Year ended 31 March 2007 HK\$'000	Year ended 31 March 2008 HK\$'000
Salaries and allowances	5,153	4,747	4,579
Pension costs-defined contribution plan	298	238	255
Staff welfare and messing	7	10	6
Provision for annual leave	96		
	5,554	4,995	4,840

(a) Directors' emoluments

The remuneration of every director for the Relevant Periods is set out below:

Year ended 31 March 2008	Fees	Salaries and other benefits	Employer's contribution to pension scheme	Total
Name of director	HK\$'000	HK\$'000	HK\$'000	HK\$'000
Mr. Ng Kai Man				
Year ended 31 March 2007	Fees	Salaries and other benefits	Employer's contribution to pension scheme	Total
Name of director	HK\$'000	HK\$'000	HK\$'000	HK\$'000
Mr. Ng Kai Man				
=				
Year ended 31 March 2006		Salaries and other	Employer's contribution to pension	
	Fees	benefits	scheme	Total
Name of director	HK\$'000	HK\$'000	HK\$'000	HK\$'000
Mr. Ng Kai Man				

7. EMPLOYEE BENEFIT EXPENSES (continued)

(b) Five highest paid individuals

The five individuals whose emoluments were the highest in Real Clever Profits Limited for the years ended 31 March 2006, 2007 and 2008 include nil, nil and nil director whose emoluments are reflected in the analysis presented above. The emoluments payable to the remaining five, five and five individuals for the years ended 31 March 2006, 2007 and 2008 are as follows:

	Year ended	Year ended	Year ended
	31 March	31 March	31 March
	2006	2007	2008
	HK\$'000	HK\$'000	HK\$'000
Salaries, allowances and benefits in kind	2,564	2,327	3,495
Pension costs-defined contribution plan	5	46	17
	2,569	2,373	3,512

The emoluments were below HK\$1,000,000.

8. INCOME TAX EXPENSE

Real Clever Profits Limited was incorporated in the British Virgin Islands and is exempted from payment of the British Virgin Islands income tax.

Hong Kong profits tax has been provided at the rate of 17.5% on the estimated assessable profits arising in Hong Kong for the Relevant Periods.

	Year ended 31 March 2006 <i>HK</i> \$'000	Year ended 31 March 2007 <i>HK</i> \$'000	Year ended 31 March 2008 HK\$'000
Current income tax — Hong Kong profits tax — Under-provision in prior years	124 	106 542	1,904
	124	648	1,904

8. INCOME TAX EXPENSE (continued)

The tax on the profit before income tax differs from the theoretical amount that would arise using the Hong Kong profits tax rate of 17.5% as follows:

	Year ended 31 March 2006 HK\$'000	Year ended 31 March 2007 <i>HK</i> \$'000	Year ended 31 March 2008 <i>HK</i> \$'000
Profit before income tax	2,720	950	15,702
Tax calculated at the Hong Kong			
profits tax rate	476	166	2,748
Tax effect of:			
— Income not subject to tax	(109)	(20)	(845)
— Non-deductible expenses	11	_	_
 Under-provision in prior years 		542	
— Utilization of tax loss not			
previously recognized	(257)	_	_
 Depreciation allowance in excess 			
of related depreciation		(40)	1
— Others	3		
Income tax expense	124	648	1,904

Deferred income tax

No deferred income tax liabilities or assets are recognized in the financial statements as Real Clever Profits Limited did not have material temporary difference arising between the tax bases of liabilities or assets and their carrying amounts as at 31 March 2006, 2007 and 2008.

9. EARNINGS PER SHARE

Earnings per share has not been presented as such information is not considered meaningful for the purpose of this report.

10. PROPERTY, PLANT AND EQUIPMENT

	Furniture,		
	fixtures and	Motor	
	office equipments	vehicle	Total
	HK\$'000	HK\$'000	HK\$'000
At 1 April 2005			
Cost	397	27	424
Accumulated depreciation	(357)	(22)	(379)
Net carrying amount	40	5	45
Year ended 31 March 2006			
Opening net carrying amount	40	5	45
Depreciation	(28)	(5)	(33)
Closing net carrying amoun	12		12
At 31 March 2006			
Cost	397	_	397
Accumulated depreciation	(385)	<u> </u>	(385)
Net carrying amount	12	<u> </u>	12
Year ended 31 March 2007			
Opening net carrying amount	12	_	12
Depreciation			(9)
Closing net carrying amount	3	<u> </u>	3
At 31 March 2007			
Cost	46	_	46
Accumulated depreciation	(43)	<u> </u>	(43)
Net carrying amount	3	<u> </u>	3
Year ended 31 March 2008			
Opening net carrying amount	3	_	3
Additions	57	_	57
Depreciation	(7)	<u> </u>	(7)
Closing net carrying amount	53	<u> </u>	53
At 31 March 2008			
Cost	103		103
Accumulated depreciation	(50)	<u> </u>	(50)
Net carrying amount	53		53

11. INVESTMENT IN AN ASSOCIATE

	As at	As at	As at
	31 March	31 March	31 March
	2006	2007	2008
	HK\$'000	HK\$'000	HK\$'000
Beginning of the year	55	678	789
Share of profit	623	111	4,820
End of the year	678	789	5,609

The investment represents Real Clever Profits Limited's 50% equity interests in Century 21 Property Agency Limited. The financial information relating to Century 21 Property Agency Limited for each of the three years ended 31 March 2006, 2007 and 2008 is set out in Appendix VI to the Circular.

Amount due from and due to associate

The amount due from and due to an associate is unsecured, interest-free and has no fixed terms of repayment.

12. FINANCIAL INSTRUMENTS BY CATEGORY

The accounting policies for financial instruments have been applied to the line items below:

		As at	As at	As at
Assets per consolidated		31 March	31 March	31 March
balance sheets		2006	2007	2008
	Note	HK\$'000	HK\$'000	HK\$'000
Loans and receivables				
Trade and other receivables	13	4,573	19,974	22,499
Amount due from a director	14	1,993	2,814	3,477
Amount due from an associate	11	446	_	_
Amount due from a related company	14	_	172	72
Cash and cash equivalents	15	55	256	8,366
Total (maximum exposure				
to credit risk)		7,067	23,216	34,414
		As at	As at	As at
Liabilities per consolidated		As at 31 March	As at 31 March	As at 31 March
Liabilities per consolidated balance sheets				
	Note	31 March	31 March	31 March
	Note	31 March 2006	31 March 2007	31 March 2008
balance sheets	Note	31 March 2006	31 March 2007	31 March 2008
balance sheets Financial liabilities at	Note 16	31 March 2006	31 March 2007	31 March 2008
Financial liabilities at amortized cost		31 March 2006 HK\$'000	31 March 2007	31 March 2008
Financial liabilities at amortized cost Bank overdrafts	16	31 March 2006 HK\$'000	31 March 2007 HK\$'000	31 March 2008 HK\$'000
Financial liabilities at amortized cost Bank overdrafts Trade and other payables	16 17	31 March 2006 HK\$'000	31 March 2007 HK\$'000	31 March 2008 HK\$'000
Financial liabilities at amortized cost Bank overdrafts Trade and other payables Amounts due to related parties	16 17 18	31 March 2006 HK\$'000	31 March 2007 HK\$'000	31 March 2008 HK\$'000

13. TRADE AND OTHER RECEIVABLES

	As at 31 March 2006 HK\$'000	As at 31 March 2007 HK\$'000	As at 31 March 2008 HK\$'000
Trade receivables	3,774	19,035	22,043
Less: provision for impairment of receivables	(203)	(21)	(115)
Trade receivables-net	3,571	19,014	21,928
Other receivables, prepayments and deposits	1,026	992	607
	4,597	20,006	22,535

Services provided to customers are settled in cash or cheque payments. At the balance sheet dates, the ageing analysis of the trade receivables were as follows:

	As at	As at	As at
	31 March	31 March	31 March
	2006	2007	2008
	HK\$'000	HK\$'000	HK\$'000
0 — 30 days	2,452	5,678	2,354
31 — 60 days	268	2,077	2,712
61 — 90 days	4	1,308	2,126
Over 90 days	1,050	9,972	14,851
	3,774	19,035	22,043

The carrying amounts of the trade and other receivables are denominated in Hong Kong dollars.

Movements on the provision for impairment of trade receivables are as follows:

	As at 31 March 2006 <i>HK</i> \$'000	As at 31 March 2007 <i>HK</i> \$'000	As at 31 March 2008 HK\$'000
At beginning of the year Provision for receivable impairment	203	203 21	21 94
Unused amounts reversed At end of the year	203	(203)	115

13. TRADE AND OTHER RECEIVABLES (continued)

The individually impaired trade receivables relate to customers that were in financial difficulties, in default or invoices in dispute and only a portion of the receivables is expected to be recovered. Real Clever Profits Limited does not hold any collateral or other credit enhancements over these balances.

The maximum exposure to credit risk at the reporting date is the carrying value of the trade receivables mentioned above.

14. AMOUNTS DUE FROM A RELATED COMPANY/A DIRECTOR

	As at	As at	As at
	31 March	31 March	31 March
Name of related company/director	2006	2007	2008
	HK\$'000	HK\$'000	HK\$'000
Mr. Ng Kai Man	1,993	2,814	3,477
Century 21 Best Mortgage Limited		172	72
,	1,993	2,986	3,549
	As at	As at	As at
	31 March	31 March	31 March
Maximum amount outstanding during the year:	2006	2007	2008
	HK\$'000	HK\$'000	HK\$'000
Mr. Ng Kai Man	1,993	2,814	5,550
Century 21 Best Mortgage Limited		172	172

The amounts due are unsecured, interest-free and have no fixed terms of repayment.

Mr. Ng Kai Man is the common beneficial owner of Real Clever Profits Limited and Century 21 Best Mortgage Limited.

15. CASH AND CASH EQUIVALENTS

	As at 31 March 2006 HK\$'000	As at 31 March 2007 HK\$'000	As at 31 March 2008 HK\$'000
Cash at bank and in hand	55	256	8,366
Maximum exposure to credit risk	55	256	8,366

The carrying amounts of the cash and cash equivalents are denominated in Hong Kong dollars.

The bank balances are deposited with creditworthy banks with no recent history of default.

16. BANK BORROWINGS

	As at 31 March 2006 HK\$'000	As at 31 March 2007 <i>HK</i> \$'000	As at 31 March 2008 <i>HK</i> \$'000
Current			
Bank overdrafts	160		

The bank overdrafts are denominated in Hong Kong dollars and bear interest at prevailing interest rate.

17. TRADE AND OTHER PAYABLES

	As at 31 March 2006 HK\$'000	As at 31 March 2007 HK\$'000	As at 31 March 2008 <i>HK</i> \$'000
Trade payables	4,248	17,746	19,858
Other payables and accruals	1,101	896	239
	5,349	18,642	20,097

At the balance sheet dates, the ageing analysis of the trade payables were as follows:

	As at 31 March 2006 HK\$'000	As at 31 March 2007 HK\$'000	As at 31 March 2008 <i>HK</i> \$'000
0 — 30 days	2,485	4,371	1,450
31 — 60 days	148	1,342	2,053
61 — 90 days	48	869	1,463
Over 90 days	1,567	11,164	14,892
	4,248	17,746	19,858

The carrying amounts of the trade and other payables are denominated in Hong Kong dollars.

18. AMOUNTS DUE TO RELATED PARTIES

The amounts due are unsecured, interest-free and have no fixed terms of repayment.

19. AMOUNT DUE TO A RELATED COMPANY

The amount due is unsecured, interest-free and has no fixed terms of repayment.

20. SHARE CAPITAL

	As at	As at	As at
	31 March	31 March	31 March
	2006	2007	2008
	HK\$'000	HK\$'000	HK\$'000
Authorized:			
50,000 ordinary shares of US\$1 each	390	390	390
Issued and fully paid:			
1 ordinary share of US\$1 each			
1 Ordinary share of OS\$1 each			

21. OPERATING LEASE COMMITMENTS

At the balance sheet dates, the future aggregate minimum lease payments under non-cancellable operating leases in respect of rented premises are as follows:

	As at 31 March 2006 HK\$'000	As at 31 March 2007 HK\$'000	As at 31 March 2008 HK\$'000
No later than one year Later than one year and no	903	1,605	1,469
later than five years		1,337	
	903	2,942	1,469

22. SIGNIFICANT RELATED PARTY TRANSACTIONS

In addition to the transactions and balances disclosed elsewhere in the Financial Information, Real Clever Profits Limited entered into the following significant related party transactions during the Relevant Periods:

	Year ended 31 March 2006	Year ended 31 March 2007	Year ended 31 March 2008
	HK\$'000	HK\$'000	HK\$'000
Century 21 Hong Kong Limited (note (i))			
Consultancy fee expenses	(280)	(240)	(240)
Advertising expenses	(6)	(6)	(12)
Training fees	(200)	(180)	(180)
Service fees	(34)	(36)	(36)
Commission expenses	(955)	(134)	(4)
Referral fee income	290	56	103
Administration fee income		43	
Richway Properties Group Limited (note (i))			
Motor vehicles expenses	(40)	_	_
Commission expenses	(150)		
Century 21 Best Mortgage Limited (note (i))			
Referral fee income	6	75	121
Administration fee income		376	
Century 21 Property Agency Limited			
Referral expenses	(22)	_	_
Commission expenses	(22) —	(1,721)	(851)
Service fees		(450)	
China Parfect I imited (note (i))			
China Perfect Limited (note (i)) Commission expenses	(200)	_	_
Empire Base Limited (note (i))	(250)		
Commission expenses	(250)		
Precheer Limited (note (i))			
Commission expenses	(250)		
Grand Rich Resources Limited (note (i))			
Commission expenses	(3,300)		
Pacific Pointer Limited (note (i))			
Commission expenses	(300)	_	_

22. SIGNIFICANT RELATED PARTY TRANSACTIONS (continued)

	Year ended 31 March 2006 HK\$'000	Year ended 31 March 2007 HK\$'000	Year ended 31 March 2008 HK\$'000
Year-end balance with related parties			
Non-trade balance due from a director	1,993	2,814	3,477
Trade balance due from a related company	_	172	72
Trade balance due to a related company	(4,163)	(4,374)	(2,812)
Trade balance due to related parties	(48)	(60)	(87)
Compensation to key			
management personnel			
Short-term employee benefits	818	723	779
Post-employment benefits	30	30	24
	848	753	803

Note:

II. SEPARATE FINANCIAL STATEMENTS OF REAL CLEVER PROFITS LIMITED

Income statements

	Year ended	Year ended	Year ended
	31 March	31 March	31 March
	2006	2007	2008
	HK\$'000	HK\$'000	HK\$'000
	(Audited)	(Audited)	(Audited)
Revenue		_	_
Expenses			
Results for the year			_

⁽i) Mr. Ng Kai Man is the common beneficial owner of Real Clever Profits Limited and these related companies.

Balance sheets

	As at 31 March 2006 HK\$'000 (Audited)	As at 31 March 2007 HK\$'000 (Audited)	As at 31 March 2008 HK\$'000 (Audited)
Non-current assets Investment in a subsidiary Investment in an associate			
Capital Share capital			

Cash flow statements

Cash flow statements have not been presented as Real Clever Profits Limited did not have any cash and cash equivalents during the Relevant Periods.

III. SUBSEQUENT EVENTS

Save as disclosed in the Financial Information, there were no significant events subsequent to 31 March 2008.

IV. SUBSEQUENT FINANCIAL STATEMENTS

No audited financial statements of Real Clever Profits Limited have been prepared in respect of any period subsequent to 31 March 2008.

Yours faithfully, **HLB Hodgson Impey Cheng** *Chartered Accountants Certified Public Accountants* Hong Kong

APPENDIX IV

ACCOUNTANTS' REPORT ON PACIFIC POINTER

The following is the text of a report, prepared for the sole purpose of inclusion in this circular, received from the independent reporting accountants, HLB Hodgson Impey Cheng, Chartered Accountants, Certified Public Accountants, Hong Kong.



Chartered Accountants
Certified Public Accountants

31/F, Gloucester Tower The Landmark 11 Pedder Street Central Hong Kong

28 June 2008

The board of directors GFT Holdings Limited Unit 707, Tower II, Admiralty Centre 18 Harcourt Road Hong Kong

Dear Sirs.

We set out below our report on the financial information (the "Financial Information") regarding Pacific Pointer Limited for each of the three years ended 31 March 2006, 2007 and 2008 (the "Relevant Periods"), for inclusion in the circular dated 28 June 2008 (the "Circular") issued by GFT Holdings Limited (the "Company") in connection with, *inter alia*, the very substantial acquisition and connected transaction whereby Kingbox Investments Limited (a wholly-owned subsidiary of the Company) conditionally agreed to acquire the entire equity interests in Pacific Pointer Limited.

Pacific Pointer Limited is a limited liability company incorporated in the British Virgin Islands on 8 April 1998 with an authorized share capital of 50,000 ordinary shares of US\$1 each. The registered office of Pacific Pointer Limited is situated at P.O. Box 957, Offshore Incorporations Centre, Road Town, Tortola, the British Virgin Islands. As at the date of this report, the issued share capital of Pacific Pointer Limited amounted to HK\$7.8 comprising 1 ordinary share of US\$1 each, which was held by Mr. Ng Kai Man. Pacific Pointer Limited is an investment holding company and holds 50% equity interest in Century 21 Property Agency Limited and 20% equity interest in Century 21 Surveyors Limited.

No audited financial statements have been prepared for Pacific Pointer Limited up to the date of this report as it was incorporated in a jurisdiction where there were no statutory audit requirements.

The statutory financial statements of Century 21 Property Agency Limited for each of the three years ended 31 March 2006, 2007 and 2008 were prepared in accordance with accounting principles generally accepted in Hong Kong. The statutory financial statements of Century 21 Property Agency Limited for the year ended 31 March 2006 were audited by Lak & Associates C.P.A. Limited, certified public accountants, Hong Kong. We have acted as auditors to Century 21 Property Agency Limited in respect of the years ended 31 March 2007 and 2008.

The statutory financial statements of Century 21 Surveyors Limited for each of the three years ended 31 March 2006, 2007 and 2008 were prepared in accordance with accounting principles generally accepted in Hong Kong. The statutory financial statements of Century 21 Surveyors Limited for the year ended 31 March 2006 were audited by Lak & Associates C.P.A. Limited, certified public accountants, Hong Kong. We have acted as auditors to Century 21 Surveyors Limited in respect of the years ended 31 March 2007 and 2008.

The income statements, cash flow statements and statements of changes in equity of Pacific Pointer Limited for each of the Relevant Periods and the balance sheets of Pacific Pointer Limited as at 31 March 2006, 2007 and 2008 as set out in this report have been prepared based on the management accounts of Pacific Pointer Limited and the audited financial statements of Century 21 Property Agency Limited and Century 21 Surveyors Limited (the "Underlying Financial Statements") for the Relevant Periods for the purpose of preparing our report for inclusion in the Circular.

For the purpose of this report, we have examined and carried out independent audit procedures on the Financial Information for the Relevant Periods in accordance with Hong Kong Standards on Auditing issued by the Hong Kong Institute of Certified Public Accountants ("HKICPA"), and have carried out such additional procedures as we consider necessary in accordance with Auditing Guideline 3.340 "Prospectuses and the Reporting Accountant" issued by the HKICPA.

No adjustments to the Underlying Financial Statements have been considered necessary in preparing the Financial Information for the purpose of this report.

The Underlying Financial Statements are the responsibility of the respective directors of Pacific Pointer Limited, Century 21 Property Agency Limited and Century 21 Surveyors Limited who approved their issue. The directors of the Company are responsible for the contents of the Circular in which this report is included. It is our responsibility to compile the Financial Information from the Underlying Financial Statements, to form an independent opinion on the Financial Information and to report our opinion to you.

In our opinion, the Financial Information gives, for the purpose of this report, a true and fair view of the state of affairs of Pacific Pointer Limited as at 31 March 2006, 2007 and 2008 and of the results of Pacific Pointer Limited for each of the three years ended 31 March 2006, 2007 and 2008.

I. FINANCIAL INFORMATION

Income statements

	Note	Year ended 31 March 2006 HK\$'000 (Audited)	Year ended 31 March 2007 HK\$'000 (Audited)	Year ended 31 March 2008 HK\$'000 (Audited)
Revenue	4			_
Other income	5	800	_	
Expenses		_	_	_
Share of results of associates	8	623	149	6,616
Profit for the year	6	1,423	149	6,616

Balance sheets

	Note	As at 31 March 2006 HK\$'000 (Audited)	As at 31 March 2007 HK\$'000 (Audited)	As at 31 March 2008 HK\$'000 (Audited)
Non-current assets				
Investments in associates	8	678	827	7,443
Current assets Amount due from				
a shareholder	10	800	800	800
Net assets		1,478	1,627	8,243
Capital and reserves attributable to the equity holders of Pacific Pointer Limited				
Share capital	11	_	_	_
Retained earnings		1,478	1,627	8,243
Total equity		1,478	1,627	8,243

Statements of changes in equity

	Share capital HK\$'000	Retained earnings <i>HK</i> \$'000	Total equity HK\$'000
Balance at 1 April 2005		55	55
Profit for the year		1,423	1,423
Balance at 31 March 2006	_	1,478	1,478
Profit for the year		149	149
Balance at 31 March 2007	_	1,627	1,627
Profit for the year		6,616	6,616
Balance at 31 March 2008		8,243	8,243

Cash flow statements

Cash flow statements have not been presented as Pacific Pointer Limited did not have any cash and cash equivalents during the Relevant Periods.

NOTES TO THE FINANCIAL INFORMATION

1. SUMMARY OF SIGNIFICANT ACCOUNTING POLICIES

The principal accounting policies applied in the preparation of these financial statements are set out below. These policies have been consistently applied to all the years presented, unless otherwise stated.

Basis of preparation

The financial statements have been prepared in accordance with Hong Kong Financial Reporting Standards ("HKFRS") issued by the Hong Kong Institute of Certified Public Accountants and the disclosure requirements of the Hong Kong Companies Ordinance and the Rules Governing the Listing of Securities on The Stock Exchange of Hong Kong Limited.

The financial statements have been prepared under the historical cost convention.

The preparation of financial statements in conformity with HKFRS requires the use of certain critical accounting estimates. It also requires management to exercise its judgment in the process of applying Pacific Pointer Limited's accounting policies. The areas involving a higher degree of judgment or complexity, or areas where assumptions and estimates are significant to the financial statements, are disclosed in note 3.

Associates

Associates are all entities over which Pacific Pointer Limited has significant influence but not control, generally accompanying a shareholding of between 20% and 50% of the voting rights. Investments in associates are accounted for using the equity method of accounting and are initially recognized at cost. Pacific Pointer Limited's investment in associates includes goodwill (net of any accumulated impairment loss) identified on acquisition.

Pacific Pointer Limited's share of its associates' post-acquisition profits or losses is recognized in the income statement, and its share of post-acquisition movements in reserves is recognized in reserves. The cumulative post-acquisition movements are adjusted against the carrying amount of the investment. When Pacific Pointer Limited's share of losses in an associate equals or exceeds its interest in the associate, including any other unsecured receivables, Pacific Pointer Limited does not recognize further losses, unless it has incurred obligations or made payments on behalf of the associate.

Unrealized gains on transactions between Pacific Pointer Limited and its associates are eliminated to the extent of Pacific Pointer Limited's interest in the associates. Unrealized losses are also eliminated unless the transaction provides evidence of an impairment of the asset transferred. Accounting policies of associates have been changed where necessary to ensure consistency with the policies adopted by Pacific Pointer Limited.

1. SUMMARY OF SIGNIFICANT ACCOUNTING POLICIES (continued)

Foreign currency translation

(a) Functional and presentation currency

Items included in the financial statements of Pacific Pointer Limited are measured using the currency of the primary economic environment in which the entity operates (the "functional currency"). The financial statements are presented in Hong Kong dollars, which is Pacific Pointer Limited's functional and presentation currency.

(b) Transactions and balances

Foreign currency transactions are translated into the functional currency using the exchange rates prevailing at the dates of the transactions. Foreign exchange gains and losses resulting from the settlement of such transactions and from the translation at year-end exchange rates of monetary assets and liabilities denominated in foreign currencies are recognized in the income statement.

Trade and other receivables

Trade and other receivables are recognized initially at fair value and subsequently measured at amortized cost using the effective interest method, less provision for impairment. A provision for impairment of trade and other receivables is established when there is objective evidence that Pacific Pointer Limited will not be able to collect all amounts due according to the original terms of receivables. The amount of the provision is the difference between the asset's carrying amount and the present value of estimated future cash flows, discounted at the effective interest rate. The carrying amount of the assets is reduced through the use of an allowance account, and the amount of the loss is recognized in the income statement. When a trade receivable is uncollectible, it is written off against the allowance account for trade receivables. Subsequent recoveries of amounts previously written off are credited to the income statement.

Share capital

Ordinary shares are classified as equity.

Trade payables

Trade payables are recognized initially at fair value and subsequently measured at amortized cost using the effective interest method.

1. SUMMARY OF SIGNIFICANT ACCOUNTING POLICIES (continued)

Provisions

Provisions are recognized when Pacific Pointer Limited has a present legal or constructive obligation as a result of past events; it is probable that an outflow of resources will be required to settle the obligation; and the amount has been reliably estimated.

Where there are a number of similar obligations, the likelihood that an outflow will be required in settlement is determined by considering the class of obligations as a whole. A provision is recognized even if the likelihood of an outflow with respect to any one item included in the same class of obligations may be small.

Provisions are measured at the present value of the expenditures expected to be required to settle the obligation using a pre-tax that reflects current market assessments of the time value of money and the risks specific to the obligation. The increase in the provision due to passage of time is recognized as interest expense.

Revenue recognition

Revenue comprises the fair value of services and sales of goods in the ordinary course of the activities of Pacific Pointer Limited. Revenue is shown net of sales tax, returns, rebates, and discounts and other revenue reducing factors.

Revenue is recognized when it is probable that the economic benefits will flow to Pacific Pointer Limited, the amount can be measured reliably and specific criteria for each of the activities have been met.

Commission income and other services income are recognized in the period in which the services are rendered.

2. FINANCIAL RISK MANAGEMENT

2.1 Financial risk factors

Pacific Pointer Limited's activities expose it to a variety of financial risks: market risk (including currency risk, fair value interest-rate risk, cash flow interest-rate risk and price risk), credit risk and liquidity risk. Pacific Pointer Limited's overall risk management programme focuses on the unpredictability of financial markets and seeks to minimize potential adverse effects on Pacific Pointer Limited's financial performance.

(a) Market risk

(i) Foreign currency risk

Pacific Pointer Limited is not exposed to significant foreign currency risk.

(ii) Price risk

Pacific Pointer Limited is not exposed to significant price risk.

(iii) Cash flow and fair value interest-rate risk

As Pacific Pointer Limited has no significant interest-bearing assets, Pacific Pointer Limited's income and operating cash flows are substantially independent of changes in market interest rates.

(b) Credit risk

Pacific Pointer Limited is not exposed to significant credit risk.

(c) Liquidity risk

Prudent liquidity risk management implies maintaining sufficient cash and the availability of funding through an adequate amount of committed credit facilities. Due to the dynamic nature of the underlying businesses, Pacific Pointer Limited employs a prudent liquidity policy. Pacific Pointer Limited regularly reviews its major funding positions to ensure that it has adequate financial resources in meeting its financial obligations.

As at 31 March 2008, Pacific Pointer Limited did not have any liabilities.

2. FINANCIAL RISK MANAGEMENT (continued)

2.2 Capital risk management

Pacific Pointer Limited's objectives when managing capital are to safeguard its ability to continue as a going concern in order to provide returns for shareholders and benefits for other stakeholders and to maintain an optimal capital structure to reduce the cost of capital.

In order to maintain or adjust the capital structure, Pacific Pointer Limited may adjust the amount of dividends paid to shareholders, return capital to shareholders, issue new shares or sell assets to reduce debt. Pacific Pointer Limited is not subject to any externally imposed capital requirements. No changes were made in the objectives, policies or processes during the Relevant Periods.

2.3 Fair value estimation

The carrying value less impairment provision of trade receivables and payables are a reasonable approximation of their fair values.

3. CRITICAL ACCOUNTING ESTIMATES AND JUDGMENTS

Estimates and judgments are continually evaluated and are based on historical experience and other factors, including expectations of future events that are believed to be reasonable under the circumstances.

Pacific Pointer Limited makes estimates and assumptions concerning the future. The resulting accounting estimates will, by definition, seldom equal the related actual results. There are no estimates and assumptions that have a significant risk of causing a material adjustment to the carrying amounts of assets and liabilities within the next financial year.

4. REVENUE AND SEGMENT INFORMATION

Pacific Pointer Limited did not generate any revenue arising from investment holding during the Relevant Periods.

No business segment and geographical segment information has been presented as Pacific Pointer Limited operates in a single business and geographical segment during the Relevant Periods which is investment holding.

5. OTHER INCOME

	Year ended	Year ended	Year ended
	31 March	31 March	31 March
	2006	2007	2008
	HK\$'000	HK\$'000	HK\$'000
Commission income from:			
— Century 21 Surveyors Limited	300	_	
— Century 21 Property Agency Limited	450	_	_
Referral fee income from:			
— Century 21 Property Agency Limited	50		
	800		

6. PROFIT FOR THE YEAR

Profit for the year is stated after charging:

	Year ended	Year ended	Year ended
	31 March	31 March	31 March
	2006	2007	2008
	HK\$'000	HK\$'000	HK\$'000
Auditors' remuneration	_	_	_
Directors' remuneration			_

7. EARNINGS PER SHARE

Earnings per share has not been presented as such information is not considered meaningful for the purpose of this report.

8. INVESTMENTS IN ASSOCIATES

	As at	As at	As at
	31 March	31 March	31 March
	2006	2007	2008
	HK\$'000	HK\$'000	HK\$'000
Beginning of the year	55	678	827
Share of profit	623	149	6,616
End of the year	678	827	7,443

The investments represent Pacific Pointer Limited's 50% equity interests in Century 21 Property Agency Limited and 20% equity interests in Century 21 Surveyors Limited. The financial information relating to Century 21 Property Agency Limited and Century 21 Surveyors Limited for each of the three years ended 31 March 2006, 2007 and 2008 are set out in Appendix VI and VII to the Circular, respectively.

9. FINANCIAL INSTRUMENTS BY CATEGORY

The accounting policies for financial instruments have been applied to the line items below:

Assets per balance sheets		As at 31 March 2006	As at 31 March 2007	As at 31 March 2008
	Note	HK\$'000	HK\$'000	HK\$'000
Loans and receivables				
Amount due from a shareholder	10	800	800	800
Total (maximum exposure				
to credit risk)		800	800	800

10. AMOUNT DUE FROM A SHAREHOLDER

The amount due is unsecured, interest-free and has no fixed terms of repayment.

11. SHARE CAPITAL

	As at 31 March	As at 31 March	As at 31 March
	2006	2007	2008
	HK\$'000	HK\$'000	HK\$'000
Authorized:			
50,000 ordinary shares of US\$1 each	390	390	390
Issued and fully paid:			
1 ordinary share of US\$1 each		_	_

II. SEPARATE FINANCIAL STATEMENTS OF PACIFIC POINTER LIMITED

Income statements

	Year ended 31 March 2006 HK\$'000 (Audited)	Year ended 31 March 2007 HK\$'000 (Audited)	Year ended 31 March 2008 HK\$'000 (Audited)
Revenue Other income Expenses	800		
Profit for the year	800		
Balance sheets			
	As at 31 March 2006 HK\$'000 (Audited)	As at 31 March 2007 HK\$'000 (Audited)	As at 31 March 2008 HK\$'000 (Audited)
Non-current assets Investments in associates			
Current assets Amount due from a shareholder	800	800	800
Net assets	800	800	800
Capital and reserves			
Share capital Retained earnings	800	800	800
Total equity	800	800	800

III. SUBSEQUENT EVENTS

Save as disclosed in the Financial Information, there were no significant events subsequent to 31 March 2008.

IV. SUBSEQUENT FINANCIAL STATEMENTS

No audited financial statements of Pacific Pointer Limited have been prepared in respect of any period subsequent to 31 March 2008.

Yours faithfully, **HLB Hodgson Impey Cheng** *Chartered Accountants Certified Public Accountants* Hong Kong

ACCOUNTANTS' REPORT ON CENTURY 21 HK

The following is the text of a report, prepared for the sole purpose of inclusion in this circular, received from the independent reporting accountants, HLB Hodgson Impey Cheng, Chartered Accountants, Certified Public Accountants, Hong Kong.



Chartered Accountants
Certified Public Accountants

31/F, Gloucester Tower The Landmark 11 Pedder Street Central Hong Kong

28 June 2008

The board of directors GFT Holdings Limited Unit 707, Tower II, Admiralty Centre 18 Harcourt Road Hong Kong

Dear Sirs.

We set out below our report on the financial information (the "Financial Information") regarding Century 21 Hong Kong Limited for each of the three years ended 31 March 2006, 2007 and 2008 (the "Relevant Periods"), for inclusion in the circular dated 28 June 2008 (the "Circular") issued by GFT Holdings Limited (the "Company") in connection with, *inter alia*, the very substantial acquisition and connected transaction whereby Kingbox Investments Limited (a wholly-owned subsidiary of the Company) conditionally agreed to acquire the entire equity interests in Century 21 Hong Kong Limited.

Century 21 Hong Kong Limited was incorporated in Hong Kong with limited liability under the Hong Kong Companies Ordinance on 18 May 1993. The registered office and principal place of business of Century 21 Hong Kong Limited is situated at 10/F., No. 88 Gloucester Road, Wanchai, Hong Kong. As at the date of this report, the issued share capital of Century 21 Hong Kong Limited comprised 3,880,000 ordinary shares of HK\$1 each, and was held as to 82.5% by Consecutive Profits Limited, as to 12.5% by Century Profit Investments Limited and as to 5% by Mr. Ng Kai Man. Century 21 Hong Kong Limited is principally engaged in the provision of franchise, consultancy and property agency services in Hong Kong.

As at the date of this report, Century 21 Hong Kong Limited had the following subsidiary:

Name	Form of business structure, place and date of incorporation	Issued and fully paid capital	Principal activities	Attributable interest held by Century 21 Hong Kong Limited
Century 21 Limited	Limited liability company incorporated in Macau on 11 August 2005	MOP 30,000 comprising 2 shares	Dormant and not yet commenced operations	66.7 (direct)

The statutory financial statements of Century 21 Hong Kong Limited for each of the three years ended 31 March 2006, 2007 and 2008 were prepared in accordance with accounting principles generally accepted in Hong Kong. The statutory financial statements of Century 21 Hong Kong Limited for the years ended 31 March 2006 and 2007 were audited by Johnny Chan & Co. Limited and Robert Chui & Co., certified public accountants, Hong Kong, respectively. We have acted as auditors to Century 21 Hong Kong Limited in respect of the year ended 31 March 2008.

The consolidated income statements, consolidated cash flow statements and consolidated statements of changes in equity of Century 21 Hong Kong Limited for each of the Relevant Periods and the consolidated balance sheets of Century 21 Hong Kong Limited as at 31 March 2006, 2007 and 2008 as set out in this report have been prepared based on the management accounts of Century 21 Limited and the audited financial statements of Century 21 Hong Kong Limited (the "Underlying Financial Statements") for the Relevant Periods for the purpose of preparing our report for inclusion in the Circular.

For the purpose of this report, we have examined and carried out independent audit procedures on the Financial Information for the Relevant Periods in accordance with Hong Kong Standards on Auditing issued by the Hong Kong Institute of Certified Public Accountants ("HKICPA"), and have carried out such additional procedures as we consider necessary in accordance with Auditing Guideline 3.340 "Prospectuses and the Reporting Accountant" issued by the HKICPA.

No adjustments to the Underlying Financial Statements have been considered necessary in preparing the Financial Information for the purpose of this report.

The Underlying Financial Statements are the responsibility of the respective directors of Century 21 Hong Kong Limited and Century 21 Limited who approved their issue. The directors of the Company are responsible for the contents of the Circular in which this report is included. It is our responsibility to compile the Financial Information from the Underlying Financial Statements, to form an independent opinion on the Financial Information and to report our opinion to you.

In our opinion, the Financial Information gives, for the purpose of this report, a true and fair view of the consolidated balance sheets of Century 21 Hong Kong Limited as at 31 March 2006, 2007 and 2008 and of the consolidated results and consolidated cash flows of Century 21 Hong Kong Limited for each of the three years ended 31 March 2006, 2007 and 2008.

I. FINANCIAL INFORMATION

Consolidated income statements

	Note	Year ended 31 March 2006 HK\$'000 (Audited)	Year ended 31 March 2007 HK\$'000 (Audited)	Year ended 31 March 2008 HK\$'000 (Audited)
Revenue	4	7,207	6,201	5,856
Other income	5	3,060	2,147	3,522
Employee benefit expenses	7	(2,647)	(2,277)	(1,643)
Depreciation		(431)	(416)	(354)
Other operating expenses		(6,806)	(5,277)	(4,924)
Finance costs	8	(13)		
Profit before income tax	6	370	378	2,457
Income tax expense	9	(65)	(67)	(433)
Profit for the year		305	311	2,024

Consolidated balance sheets

	Note	As at 31 March 2006 HK\$'000 (Audited)	As at 31 March 2007 HK\$'000 (Audited)	As at 31 March 2008 HK\$'000 (Audited)
Non-current assets Property, plant and equipment	11	780	368	17
Deferred income tax assets	20	37	97	147
		817	465	164
Current assets Trade and other receivables Amounts due from	13	1,572	1,630	938
related companies	14	4,238	4,556	3,191
Amount due from a director Current income tax assets	14		<u> </u>	1,142
Cash and cash equivalents	15	211	345	3,407
		6,073	6,531	8,678
Total assets		6,890	6,996	8,842
Current liabilities Obligation under finance lease Trade and other payables Amount due to a related company Amount due to a director Current income tax liabilities Net current assets	16 17 18 19	12 2,483 863 —————————————————————————————————	12 2,475 9 625 44 3,165 3,366	2,599
Total assets less current liabilities		3,532	3,831	5,850
Non-current liabilities Obligation under finance lease	16	17	5	
Net assets		3,515	3,826	5,850
Capital and reserves Share capital (Accumulated losses)/ Retained earnings	21	3,880 (375)	3,880 (64)	3,880 1,960
Equity attributable to the equity holders of Century 21 Hong Kong Limited Minority interests		3,505	3,816	5,840 10
Total equity		3,515	3,826	5,850

D al	lance	 4 .
Dal	анс	 eers

Datance sheets	Note	As at 31 March 2006 HK\$'000 (Audited)	As at 31 March 2007 HK\$'000 (Audited)	As at 31 March 2008 HK\$'000 (Audited)
Non-current assets				
Property, plant and equipment	11	780	368	17
Investment in a subsidiary Deferred income tax assets	20	20 37	20 97	20 147
Deferred income tax assets	20			
		837	485	184
Current assets				
Trade and other receivables	13	1,572	1,630	938
Amounts due from related		,	,	
companies	14	4,238	4,556	3,191
Amount due from a director	14		_	1,142
Current income tax assets		52	_	_
Cash and cash equivalents		181	315	3,377
		6,043	6,501	8,648
Total assets		6,880	6,986	8,832
Current liabilities				
Obligation under finance lease	16	12	12	5
Trade and other payables	17	2,483	2,475	2,599
Amount due to a related company	18	_	9	_
Amount due to a director	19	863	625	_
Current income tax liabilities			44	388
		3,358	3,165	2,992
Net current assets		2,685	3,336	5,656
Total assets less current liabilities		3,522	3,821	5,840
Non-current liabilities				
Obligation under finance lease	16	17	5	
Net assets		3,505	3,816	5,840
Capital and reserves				
Share capital	21	3,880	3,880	3,880
(Accumulated losses)/	<i>41</i>	3,000	3,000	3,000
Retained earnings		(375)	(64)	1,960
Total equity		3,505	3,816	5,840

Consolidated statements of changes in equity

	(A	Accumulated		
		losses)/		
	Share capital HK\$'000	Retained earnings HK\$'000	Minority interests HK\$'000	Total equity HK\$'000
	πκφ σσσ	ΠΚΨ 000	πκφ σσσ	m_{ϕ} 000
Balance at 1 April 2005 Capital contribution	3,880	(680)	_	3,200
from minority shareholders	_	_	10	10
Profit for the year	_	305		305
Balance at 31 March 2006	3,880	(375)	10	3,515
Profit for the year		311		311
Balance at 31 March 2007	3,880	(64)	10	3,826
Profit for the year		2,024		2,024
Balance at 31 March 2008	3,880	1,960	10	5,850

Consolidated cash flow statements

	Year ended 31 March 2006 HK\$'000 (Audited)	Year ended 31 March 2007 HK\$'000 (Audited)	Year ended 31 March 2008 HK\$'000 (Audited)
Cash flows from operating activities Profit before income tax	370	378	2,457
Adjustments for: — Depreciation — Finance costs Changes in working capital:	431 13	416 —	354
 Trade and other receivables Amount due from related companies Amount due from a director 	4,452 (1,730)	(58) (318) —	692 1,365 (1,142)
Trade and other payablesAmount due to a related companyAmount due to a director	(3,003)	(8) 9 (238)	124 (9) (625)
Cash generated from operations Hong Kong profits tax paid	1,248 (149)	181 (31)	3,216 (139)
Net cash generated from operating activities	1,099	150	3,077
Cash flows from investing activities Purchase of property, plant and equipment	(1,135)	(4)	(3)
Net cash used in investing activities	(1,135)	(4)	(3)
Cash flows from financing activities Capital contribution from minority shareholders Capital element of finance lease payment Interest paid	10 (12) (13)	— (12) —	— (12) —
Net cash used in financing activities	(15)	(12)	(12)
Net (decrease)/increase in cash and cash equivalents Cash and cash equivalents	(51)	134	3,062
at beginning of the year Cash and cash equivalents at end of the year	<u>262</u> 211	211 345	3,407
Analysis of balances of cash and cash equivalents Cash and cash equivalents	211	345	3,407

NOTES TO THE FINANCIAL INFORMATION

1. SUMMARY OF SIGNIFICANT ACCOUNTING POLICIES

The principal accounting policies applied in the preparation of these financial statements are set out below. These policies have been consistently applied to all the years presented, unless otherwise stated.

Basis of preparation

The financial statements have been prepared in accordance with Hong Kong Financial Reporting Standards ("HKFRS") issued by the Hong Kong Institute of Certified Public Accountants and the disclosure requirements of the Hong Kong Companies Ordinance and the Rules Governing the Listing of Securities on The Stock Exchange of Hong Kong Limited. The financial statements have been prepared under the historical cost convention.

The preparation of financial statements in conformity with HKFRS requires the use of certain critical accounting estimates. It also requires management to exercise its judgment in the process of applying Century 21 Hong Kong Limited's accounting policies. The areas involving a higher degree of judgment or complexity, or areas where assumptions and estimates are significant to the financial statements, are disclosed in note 3.

Consolidation

Subsidiaries

Subsidiaries are all entities over which Century 21 Hong Kong Limited has the power to govern the financial and operating policies generally accompanying a shareholding of more than one half of the voting rights. The existence and effect of potential voting rights that are currently exercisable or convertible are considered when assessing whether Century 21 Hong Kong Limited controls another entity. Subsidiaries are fully consolidated from the date on which control is transferred to Century 21 Hong Kong Limited. They are deconsolidated from the date that control ceases.

The purchase method of accounting is used to account for the acquisition of subsidiaries by Century 21 Hong Kong Limited. The cost of an acquisition is measured as the fair value of the assets given, equity instruments issued and liabilities incurred or assumed at the date of exchange, plus costs directly attributable to the acquisition. Identifiable assets acquired and liabilities and contingent liabilities assumed in a business combination are measured initially at their fair values at the acquisition date, irrespective of the extent of any minority interest. The excess of the cost of acquisition over the fair value of Century 21 Hong Kong Limited's share of the identifiable net assets acquired is recorded as goodwill. If the cost of acquisition is less than the fair value of the net assets of the subsidiary acquired, the difference is recognized directly in the income statement.

Inter-company transactions, balances and unrealized gains on transactions between group companies are eliminated. Unrealized losses are also eliminated but considered an impairment indicator of the asset transferred. Accounting policies of subsidiaries have been changed where necessary to ensure consistency with the policies adopted by Century 21 Hong Kong Limited.

1. SUMMARY OF SIGNIFICANT ACCOUNTING POLICIES (continued)

Consolidation (continued)

Transactions and minority interests

Century 21 Hong Kong Limited applies a policy of treating transactions with minority interests as transactions with parties external to Century 21 Hong Kong Limited. Disposals to minority interests result in gains and losses for Century 21 Hong Kong Limited that are recorded in the income statement. Purchases from minority interests result in goodwill, being the difference between any consideration paid and the relevant share acquired of the carrying value of net assets of the subsidiary.

Foreign currency translation

(a) Functional and presentation currency

Items included in the financial statements of Century 21 Hong Kong Limited are measured using the currency of the primary economic environment in which the entity operates (the "functional currency"). The financial statements are presented in Hong Kong dollars, which is Century 21 Hong Kong Limited's functional and presentation currency.

(b) Transactions and balances

Foreign currency transactions are translated into the functional currency using the exchange rates prevailing at the dates of the transactions. Foreign exchange gains and losses resulting from the settlement of such transactions and from the translation at year-end exchange rates of monetary assets and liabilities denominated in foreign currencies are recognized in the income statement.

Property, plant and equipment

Property, plant and equipment is stated at historical cost less depreciation and impairment losses. Historical cost includes expenditure that is directly attributable to the acquisition of the items.

Subsequent costs are included in the asset's carrying amount or recognized as a separate asset, as appropriate, only when it is probable that future economic benefits associated with the item will flow to Century 21 Hong Kong Limited and the cost of the item can be measured reliably. The carrying amount of the replaced part is derecognized. All other repairs and maintenance are charged in the income statement during the financial period in which they are incurred.

Depreciation on property, plant and equipment is calculated using the straight-line method to allocate their costs to their residual values over their estimated useful lives at an annual rate of 33-1/3%.

The assets' residual values and useful lives are reviewed, and adjusted if appropriate, at each balance sheet date.

An asset's carrying amount is written down immediately to its recoverable amount if the asset's carrying amount is greater than its estimated recoverable amount.

1. SUMMARY OF SIGNIFICANT ACCOUNTING POLICIES (continued)

Property, plant and equipment (continued)

Gains or losses on disposals are determined by comparing the proceeds with carrying amount and are recognized in the income statement.

Impairment of non-financial assets

Assets that have an indefinite useful life or are not yet available for use are not subject to amortization and are tested annually for impairment. Assets that are subject to amortization are reviewed for impairment whenever events or changes in circumstances indicate that the carrying amount may not be recoverable. An impairment loss is recognized for the amount by which the asset's carrying amount exceeds its recoverable amount. The recoverable amount is the higher of an asset's fair value less costs to sell and value in use. For the purposes of assessing impairment, assets are grouped at the lowest levels for which there are separately identifiable cash flows (cash-generating units). Assets other than goodwill that suffered an impairment are reviewed for possible reversal of the impairment at each reporting date.

Trade and other receivables

Trade and other receivables are recognized initially at fair value and subsequently measured at amortized cost using the effective interest method, less provision for impairment. A provision for impairment of trade and other receivables is established when there is objective evidence that Century 21 Hong Kong Limited will not be able to collect all amounts due according to the original terms of receivables. The amount of the provision is the difference between the asset's carrying amount and the present value of estimated future cash flows, discounted at the effective interest rate. The carrying amount of the assets is reduced through the use of an allowance account, and the amount of the loss is recognized in the income statement. When a trade receivable is uncollectible, it is written off against the allowance account for trade receivables. Subsequent recoveries of amounts previously written off are credited to the income statement.

Cash and cash equivalents

Cash and cash equivalents include cash in hand, deposits held at call with banks and other short-term highly liquid investments with original maturities of three months or less, and bank overdrafts. Bank overdrafts are shown within borrowings in current liabilities on the balance sheet.

Share capital

Ordinary shares are classified as equity.

Trade payables

Trade payables are recognized initially at fair value and subsequently measured at amortized cost using the effective interest method.

1. SUMMARY OF SIGNIFICANT ACCOUNTING POLICIES (continued)

Deferred income tax

Deferred income tax is provided in full, using the liability method, on temporary differences arising between the tax bases of assets and liabilities and their carrying amounts in the financial statements. However, the deferred income tax is not accounted for if it arises from initial recognition of an asset or liability in a transaction other than a business combination that at the time of the transaction affects neither accounting nor taxable profit or loss. Deferred income tax is determined using tax rates (and laws) that have been enacted or substantively enacted by the balance sheet date and are expected to apply when the related deferred income tax asset is realized or the deferred income tax liability is settled.

Deferred income tax assets are recognized to the extent that it is probable that future taxable profit will be available against which the temporary differences can be utilized.

Employee benefits

Contributions to defined contribution retirement schemes which are available to all employees, calculated at rates specified in the rules of the schemes, are charged to the income statement when the contributions are payable to the fund.

Provisions

Provisions are recognized when Century 21 Hong Kong Limited has a present legal or constructive obligation as a result of past events; it is probable that an outflow of resources will be required to settle the obligation; and the amount has been reliably estimated.

Where there are a number of similar obligations, the likelihood that an outflow will be required in settlement is determined by considering the class of obligations as a whole. A provision is recognized even if the likelihood of an outflow with respect to any one item included in the same class of obligations may be small.

Provisions are measured at the present value of the expenditures expected to be required to settle the obligation using a pre-tax that reflects current market assessments of the time value of money and the risks specific to the obligation. The increase in the provision due to passage of time is recognized as interest expense.

Revenue recognition

Revenue comprises the fair value of services and sales of goods in the ordinary course of the activities of Century 21 Hong Kong Limited. Revenue is shown net of sales tax, returns, rebates, and discounts and other revenue reducing factors.

Revenue is recognized when it is probable that the economic benefits will flow to Century 21 Hong Kong Limited, the amount can be measured reliably and specific criteria for each of the activities have been met.

1. SUMMARY OF SIGNIFICANT ACCOUNTING POLICIES (continued)

Revenue recognition (continued)

Commission income and other services income are recognized in the period in which the services are rendered.

Franchise income is recognized on an accrual basis in accordance with the terms of the relevant franchise agreement and when Century 21 Hong Kong Limited's entitlement to payment has been established.

Interest income is recognized on a time-apportioned basis using the effective interest method.

Operating leases (as the lessee)

Leases in which a significant portion of the risks and rewards of ownership are retained by the lessor re classified as operating leases. Payments made under operating leases (net of any incentives received from the lessor) are charged to the income statement on a straight-line basis over the period of the lease.

2. FINANCIAL RISK MANAGEMENT

2.1 Financial risk factors

Century 21 Hong Kong Limited's activities expose it to a variety of financial risks: market risk (including currency risk, fair value interest-rate risk, cash flow interest-rate risk and price risk), credit risk and liquidity risk. Century 21 Hong Kong Limited's overall risk management programme focuses on the unpredictability of financial markets and seeks to minimize potential adverse effects on Century 21 Hong Kong Limited's financial performance.

(a) Market risk

(i) Foreign currency risk

Century 21 Hong Kong Limited is not exposed to significant foreign currency risk.

(ii) Price risk

Century 21 Hong Kong Limited is not exposed to significant price risk.

(iii) Cash flow and fair value interest-rate risk

As Century 21 Hong Kong Limited has no significant interest-bearing assets, Century 21 Hong Kong Limited's income and operating cash flows are substantially independent of changes in market interest rates.

2. FINANCIAL RISK MANAGEMENT (continued)

2.1 Financial risk factors (continued)

(b) Credit risk

Credit risk arises from cash and cash equivalents and credit exposures to customers. Century 21 Hong Kong Limited has no significant concentrations of credit risk as Century 21 Hong Kong Limited has a large number of customers. Services provided to customers are settled in cash or cheque payments.

(c) Liquidity risk

Prudent liquidity risk management implies maintaining sufficient cash and the availability of funding through an adequate amount of committed credit facilities. Due to the dynamic nature of the underlying businesses, Century 21 Hong Kong Limited employs a prudent liquidity policy. Century 21 Hong Kong Limited regularly reviews its major funding positions to ensure that it has adequate financial resources in meeting its financial obligations.

Century 21 Hong Kong Limited's financial liabilities principally comprise trade and other payables, obligation under finance lease and amounts due to related parties, all of which are expected to be settled within 1 year and are included in current liabilities. As at 31 March 2008, Century 21 Hong Kong Limited did not have any borrowings or derivative financial liabilities.

2.2 Capital risk management

Century 21 Hong Kong Limited's objectives when managing capital are to safeguard its ability to continue as a going concern in order to provide returns for shareholders and benefits for other stakeholders and to maintain an optimal capital structure to reduce the cost of capital.

In order to maintain or adjust the capital structure, Century 21 Hong Kong Limited may adjust the amount of dividends paid to shareholders, return capital to shareholders, issue new shares or sell assets to reduce debt. Century 21 Hong Kong Limited is not subject to any externally imposed capital requirements. No changes were made in the objectives, policies or processes during the Relevant Periods.

2.3 Fair value estimation

The carrying value les impairment provision of trade receivables and payables are a reasonable approximation of their fair values.

3. CRITICAL ACCOUNTING ESTIMATES AND JUDGMENTS

Estimates and judgments are continually evaluated and are based on historical experience and other factors, including expectations of future events that are believed to be reasonable under the circumstances.

Century 21 Hong Kong Limited makes estimates and assumptions concerning the future. The resulting accounting estimates will, by definition, seldom equal the related actual results. The estimates and assumptions that have a significant risk of causing a material adjustment to the carrying amounts of assets and liabilities within the next financial year are discussed below.

Estimated recoverability of trade and other receivables

Century 21 Hong Kong Limited's management determines the provision for impairment of trade and other receivables based on ongoing assessment of the recoverability of the receivables. This assessment is based on the credit history of its customers and other debtors and current market conditions, and requires the use of judgments and estimates. Management reassesses the provision for impairment of trade and other receivables at each balance sheet date.

4. REVENUE AND SEGMENT INFORMATION

Revenue recognized during the Relevant Periods is as follows:

	Year ended	Year ended	Year ended	Year ended
	31 March	31 March	31 March	
	2006	2007	2008	
	HK\$'000	HK\$'000	HK\$'000	
Project management fee income	3,898	2,758	2,059	
Franchise service fee income	3,034	3,140	3,515	
Administrative fee income	275	303	282	
	7,207	6,201	5,856	

No business segment and geographical segment information has been presented as Century 21 Hong Kong Limited and its subsidiary operate in a single business and geographical segment during the Relevant Periods which is the provision of franchise, consultancy and property agency services in Hong Kong.

5. OTHER INCOME

	Year ended 31 March 2006 HK\$'000	Year ended 31 March 2007 <i>HK</i> \$'000	Year ended 31 March 2008 HK\$'000
Consultancy fee income	125	3	4
Training fee income	416	333	420
Advertising income	49	30	26
Referral fee income	2,263	1,259	2,658
Sundry income	207	522	414
	3,060	2,147	3,522

6. PROFIT BEFORE INCOME TAX

Profit before income tax is stated after charging:

	Year ended	Year ended Year ended	Year ended
	31 March	31 March	31 March
	2006	2007	2008
	HK\$'000	HK\$'000	HK\$'000
Depreciation:			
— owned assets	411	403	354
— leased assets	20	13	
	431	416	354
Auditors' remuneration	24	26	20
Operating lease payments in respect of			
rented premises	670	807	463
Bad debts written off	65	16	22

7. EMPLOYEE BENEFIT EXPENSES

	Year ended 31 March 2006 <i>HK</i> \$'000	Year ended 31 March 2007 HK\$'000	Year ended 31 March 2008 HK\$'000
Salaries and allowances Pension costs - defined contribution plan	2,534	2,180	1,575
	2,647	2,277	1,643

(a) Directors' emoluments

The remuneration of every director for the Relevant Periods is set out below:

Year ended 31 March 2008

			Employer's	
			contribution to	
		Salaries and	pension	
Name of director	Fees	other benefits	scheme	Total
	HK\$'000	HK\$'000	HK\$'000	HK\$'000
Mr. Ng Kai Man	_	60	3	63
Ms. Hsia Bin	_	_	_	_
Ms. Ng Chui Yiu, Jennifer				
	_	60	3	63

Year ended 31 March 2007

			Employer's contribution to	
Name of director	Fees HK\$'000	Salaries and other benefits <i>HK</i> \$'000	pension scheme HK\$'000	Total <i>HK</i> \$'000
Mr. Ng Kai Man Ms. Hsia Bin	_ _	136	6	142
Ms. Ng Chui Yiu, Jennifer				
		136	6	142

7. EMPLOYEE BENEFIT EXPENSES (continued)

(a) Directors' emoluments (continued)

Year ended 31 March 2006

			Employer's contribution to	
Name of director	Fees HK\$'000	Salaries and other benefits HK\$'000	pension scheme HK\$'000	Total HK\$'000
Mr. Ng Kai Man	_	288	12	300
Ms. Hsia Bin	_	_	_	_
Ms. Ng Chui Yiu, Jennifer				
		288	12	300

(b) Five highest paid individuals

The five individuals whose emoluments were the highest in Century 21 Hong Kong Limited for the years ended 31 March 2006, 2007 and 2008 include one, nil and nil director whose emoluments are reflected in the analysis presented above. The emoluments payable to the remaining four, five and five individuals for the years ended 31 March 2006, 2007 and 2008 are as follows:

	Year ended	Year ended	Year ended
	31 March	31 March	31 March
	2006	2007	2008
	HK\$'000	HK\$'000	HK\$'000
Salaries, allowances and benefits in kind	1,107	1,362	987
Pension costs - defined contribution plan	46	57	41
	1,153	1,419	1,028

The emoluments were below HK\$1,000,000.

8. FINANCE COSTS

	Year ended	Year ended	Year ended
	31 March	31 March	31 March
	2006	2007	2008
	HK\$'000	HK\$'000	HK\$'000
Interest on bank overdrafts	13		

9. INCOME TAX EXPENSE

Hong Kong profits tax has been provided at the rate of 17.5% on the estimated assessable profits arising in Hong Kong for the Relevant Periods.

	Year ended 31 March 2006 <i>HK</i> \$'000	Year ended 31 March 2007 <i>HK</i> \$'000	Year ended 31 March 2008 HK\$'000
Current income tax — Hong Kong profits tax	84	127	483
Deferred income tax	(19) 65	(60) 67	(50)

The tax on the profit before income tax differs from the theoretical amount that would arise using the Hong Kong profits tax rate of 17.5% as follows:

	Year ended 31 March 2006 <i>HK</i> \$'000	Year ended 31 March 2007 HK\$'000	Year ended 31 March 2008 HK\$'000
Profit before income tax	370	378	2,457
Tax calculated at the Hong Kong profits tax rate Tax effect of: — Non-deductible expenses	65	66	430
Income tax expense	65	67	433

10. EARNINGS PER SHARE

Earnings per share has not been presented as such information is not considered meaningful for the purpose of this report.

11. PROPERTY, PLANT AND EQUIPMENT

	Furniture and fixtures HK\$'000	Leasehold improvements HK\$'000	Total HK\$'000
At 1 April 2005			
Cost	242	376	618
Accumulated depreciation	(166)	(376)	(542)
Net carrying amount	76		76
Year ended 31 March 2006			
Opening net carrying amount	76	_	76
Additions	260	875	1,135
Depreciation	(139)	(292)	(431)
Closing net carrying amount	197	583	780
At 31 March 2006			
Cost	502	875	1,377
Accumulated depreciation	(305)	(292)	(597)
Net carrying amount	197	583	780
Year ended 31 March 2007			
Opening net carrying amount	197	583	780
Additions	4	_	4
Depreciation	(125)	(291)	(416)
Closing net carrying amount	76	292	368
At 31 March 2007			
Cost	506	875	1,381
Accumulated depreciation	(430)	(583)	(1,013)
Net carrying amount	76	292	368
Year ended 31 March 2008			
Opening net carrying amount	76	292	368
Additions	3	_	3
Depreciation	(62)	(292)	(354)
Closing net carrying amount	17		17
At 31 March 2008			
Cost	509	875	1,384
Accumulated depreciation	(492)	(875)	(1,367)
Net carrying amount	17	<u> </u>	17

12. FINANCIAL INSTRUMENTS BY CATEGORY

The accounting policies for financial instruments have been applied to the line items below:

Assets per consolidated balance sheets

	Note	As at 31 March 2006 HK\$'000	As at 31 March 2007 HK\$'000	As at 31 March 2008 <i>HK</i> \$'000
Loans and receivables				
Trade and other receivables	13	1,562	1,620	935
Amounts due from related				
companies	14	4,238	4,556	3,191
Amount due from a director	14	_	_	1,142
Cash and cash equivalents	15	211	345	3,407
Total (maximum exposure to				
credit risk)		6,011	6,521	8,675
Liabilities per consolidated balance	ce sheets			
		As at 31 March 2006	As at 31 March 2007	As at 31 March 2008
	Note	HK\$'000	HK\$'000	HK\$'000
Financial liabilities at amortized cost				
Obligation under finance lease	16	29	17	5
Trade and other payables	17	2,476	2,475	2,599
Amount due to a related company	18	· <u>—</u>	9	—
Amount due to a director	19	863	625	
Total		3,368	3,126	2,604

13. TRADE AND OTHER RECEIVABLES

	As at 31 March 2006 HK\$'000	As at 31 March 2007 <i>HK</i> \$'000	As at 31 March 2008 <i>HK</i> \$'000
Trade receivables Other receivables, prepayments and deposits	1,234	1,278 352	808 130
	1,572	1,630	938

Services provided to customers are settled in cash or cheque payments. At the balance sheet dates, the ageing analysis of the trade receivables were as follows:

	As at 31 March	As at 31 March	As at 31 March
	2006	2007	2008
	HK\$'000	HK\$'000	HK\$'000
0 - 30 days	434	427	206
31 - 60 days	281	177	214
61 - 90 days	87	210	87
Over 90 days	432	464	301
	1,234	1,278	808

The carrying amounts of the trade and other receivables are denominated in Hong Kong dollars.

The maximum exposure to credit risk at the reporting date is the carrying value of the trade receivables mentioned above.

14. AMOUNTS DUE FROM RELATED COMPANIES/A DIRECTOR

	As at 31 March 2006 HK\$'000	As at 31 March 2007 HK\$'000	As at 31 March 2008 HK\$'000
Mr. Ng Kai Man	_		1,142
Century 21 Property Agency Limited	30	201	258
Century 21 Surveyors Limited	4,208	4,355	2,812
Century 21 Best Mortgage Limited			121
	4,238	4,556	4,333

The amounts due are unsecured, interest-free and have no fixed terms of repayment.

15. CASH AND CASH EQUIVALENTS

	As at 31 March 2006 <i>HK</i> \$'000	As at 31 March 2007 <i>HK</i> \$'000	As at 31 March 2008 HK\$'000
Cash at bank and in hand	211	345	3,407
Maximum exposure to credit risk	211	345	3,407

The carrying amounts of the cash and cash equivalents are denominated in Hong Kong dollars.

The bank balances are deposited with creditworthy banks with no recent history of default.

16. OBLIGATION UNDER FINANCE LEASE

	As at 31 March 2006 <i>HK\$</i> ,000	As at 31 March 2007 <i>HK</i> \$'000	As at 31 March 2008 <i>HK</i> \$'000
Amounts payable under finance lease: — within one year	12	12	5
— in the second to fifth years inclusive	<u>17</u>	<u>5</u> 17	
Less: amount due for settlement within one year	(12)	(12)	(5)
Amount due for settlement after one year	17	5	

17. TRADE AND OTHER PAYABLES

	As at	As at	As at
	31 March	31 March	31 March
	2006	2007	2008
	HK\$'000	HK\$'000	HK\$'000
Trade payables	790	738	284
Other payables and accruals	298	153	153
Deposits received	1,395	1,584	2,162
	2,483	2,475	2,599

At the balance sheet dates, the ageing analysis of the trade payables were as follows:

	As at 31 March 2006 HK\$'000	As at 31 March 2007 HK\$'000	As at 31 March 2008 HK\$'000
0 - 30 days	208	266	44
31 - 60 days	199	113	68
61 - 90 days	37	138	38
Over 90 days	346	221	134
	790	738	284

The carrying amounts of the trade and other payables are denominated in Hong Kong dollars.

18. AMOUNT DUE TO A RELATED COMPANY

The amount due is unsecured, interest-free and has no fixed terms of repayment.

19. AMOUNT DUE TO A DIRECTOR

The amount due is unsecured, interest-free and has no fixed terms of repayment.

21.

ACCOUNTANTS' REPORT ON CENTURY 21 HK

20. DEFERRED INCOME TAX ASSETS

			Depreciation in excess of related depreciation allowances HK\$'000
At 1 April 2005			18
Credited to the income statement			19
At 31 March 2006			37
Credited to the income statement			60
At 31 March 2007			97
Credited to the income statement			50
At 31 March 2008			147
SHARE CAPITAL			
	As at	As at	As at
	31 March	31 March	31 March
	2006	2007	2008
	HK\$'000	HK\$'000	HK\$'000
Authorized, issued and fully paid:			
3,880,000 ordinary shares of HK\$1 each	3,880	3,880	3,880

22. OPERATING LEASE COMMITMENTS

At the balance sheet dates, the future aggregate minimum lease payments under non-cancellable operating leases in respect of rented premises are as follows:

	As at	As at	As at	As at	As at	As at	As at	As at
	31 March	31 March	31 March					
	2006	2007	2008					
	HK\$'000	HK\$'000	HK\$'000					
No later than one year	786	378	55					
Later than one year and no later than five years	297							
	1,083	378	55					

23. SIGNIFICANT RELATED PARTY TRANSACTIONS

In addition to the transactions and balances disclosed elsewhere in the Financial Information, Century 21 Hong Kong Limited entered into the following significant related party transactions during the Relevant Periods:

	Year ended 31 March 2006	Year ended 31 March 2007	Year ended 31 March 2008
	HK\$'000	HK\$'000	HK\$'000
Century 21 Surveyors Limited (note (i))			
Referral fee expenses	(290)	(56)	(103)
Administration fee expenses	_	(43)	_
Consultancy fee income	280	240	240
Advertising income	6	6	12
Training fee income	200	180	180
Service fee income	34	36	36
Commission income	955	134	4
Century 21 Property Agency Limited (note (i))			
Referral fee expenses	(136)	(32)	(65)
Advertising income	50	39	38
Sundry income	12	_	_
Service fee income	245	117	57
Centurion Award income	11	_	_
!			
Century 21 Best Mortgage Limited (note (i))			
Referral fee income	17	246	445
CSI Investment Limited (note (i))			
Administration fee income	33		
Administration for income			
Year-end balance with related parties			
Non-trade balance due from related companies	2,896	3,206	2,771
Non-trade balance due to a related company	_	(9)	_
Non-trade balance due from a director	_	_	1,142
Non-trade balance due to a director	(863)	(625)	_
Trade balance due from related companies	1,342	1,350	420
Compensation to key management personnel			
Short-term employee benefits	288	136	60
Post-employment benefits	12	6	3
	300	142	63

Note:

⁽i) Mr. Ng Kai Man is the common beneficial owner of Century 21 Hong Kong Limited and these related companies.

II. SEPARATE FINANCIAL STATEMENTS OF CENTURY 21 HONG KONG LIMITED

Income statements

	Year ended 31 March	Year ended 31 March	Year ended 31 March
	2006	2007	2008
	HK\$'000	HK\$'000	HK\$'000
	(Audited)	(Audited)	(Audited)
Revenue	7,207	6,201	5,856
Other income	3,060	2,147	3,522
Employee benefit expenses	(2,647)	(2,277)	(1,643)
Depreciation	(431)	(416)	(354)
Other operating expenses	(6,806)	(5,277)	(4,924)
Finance costs	(13)		
Profit before income tax	370	378	2,457
Income tax expense	(65)	(67)	(433)
Profit for the year	305	311	2,024

Balance sheets

	As at 31 March 2006 HK\$'000 (Audited)	As at 31 March 2007 HK\$'000 (Audited)	As at 31 March 2008 HK\$'000 (Audited)
Non-current assets			
Property, plant and equipment	780	368	17
Investment in a subsidiary	20	20	20
Deferred income tax assets	37	97	147
	837	485	184
Current assets			
Trade and other receivables	1,572	1,630	938
Amounts due from related companies	4,238	4,556	3,191
Amount due from a director			1,142
Current income tax assets	52		
Cash and cash equivalents	181	315	3,377
	6,043	6,501	8,648
Total assets	6,880	6,986	8,832
Current liabilities			
Obligation under finance lease	12	12	5
Trade and other payables	2,483	2,475	2,599
Amount due to a related company	_	9	_
Amount due to a director	863	625	_
Current income tax liabilities		44	388
	3,358	3,165	2,992
Net current assets	2,685	3,336	5,656
Total assets less current liabilities	3,522	3,821	5,840
Non-current liabilities			
Obligation under finance lease	17	5	
Net assets	3,505	3,816	5,840
Capital and reserves			
Share capital	3,880	3,880	3,880
(Accumulated losses)/Retained earnings	(375)	(64)	1,960
Total equity	3,505	3,816	5,840

Cash flow statements

	Year ended 31 March 2006 HK\$'000	Year ended 31 March 2007 HK\$'000	Year ended 31 March 2008 HK\$'000
	(Audited)	(Audited)	(Audited)
Cash flows from operating activities			
Profit before income tax	370	378	2,457
Adjustments for:			
— Depreciation	431	416	354
— Finance costs	13	_	
Changes in working capital:	4.450	(50)	602
— Trade and other receivables	4,452	(58)	692
— Amount due from related companies	(1,730)	(318)	1,365
— Amount due from a director	(2.002)	<u> </u>	(1,142)
— Trade and other payables	(3,003)	(8)	124
— Amount due to a related company— Amount due to a director	715	9	(9)
— Amount due to a director	715	(238)	(625)
Cash generated from operations	1,248	181	3,216
Hong Kong profits tax paid	(149)	(31)	(139)
Net cash generated from operating activities	1,099	150	3,077
Cash flows from investing activities			
Purchase of property, plant and equipment	(1,135)	(4)	(3)
Net cash used in investing activities	(1,135)	(4)	(3)
Cash flows from financing activities			
Acquisition of a subsidiary	(20)	_	
Capital element of finance lease payment	(12)	(12)	(12)
Interest paid	(13)		
Net cash used in financing activities	(45)	(12)	(12)
Net (decrease)/increase in cash and cash equivalents	(01)	124	2.062
Cash and cash equivalents at beginning	(81)	134	3,062
of the year	262	181	315
Cash and cash equivalents at end			
of the year	181	315	3,377
Analysis of balances of cash			
and cash equivalents			
Cash and cash equivalents	181	315	3,377

III. SUBSEQUENT EVENTS

Save as disclosed in the Financial Information, there were no significant events subsequent to 31 March 2008.

IV. SUBSEQUENT FINANCIAL STATEMENTS

No audited financial statements of Century 21 Hong Kong Limited have been prepared in respect of any period subsequent to 31 March 2008.

Yours faithfully, **HLB Hodgson Impey Cheng** *Chartered Accountants Certified Public Accountants* Hong Kong

APPENDIX VI

ACCOUNTANTS' REPORT ON CENTURY 21 PROPERTY AGENCY

The following is the text of a report, prepared for the sole purpose of inclusion in this circular, received from the independent reporting accountants, HLB Hodgson Impey Cheng, Chartered Accountants, Certified Public Accountants, Hong Kong.



Chartered Accountants Certified Public Accountants 31/F, Gloucester Tower The Landmark 11 Pedder Street Central Hong Kong

28 June 2008

The board of directors GFT Holdings Limited Unit 707, Tower II, Admiralty Centre 18 Harcourt Road Hong Kong

Dear Sirs,

We set out below our report on the financial information (the "Financial Information") regarding Century 21 Property Agency Limited for each of the three years ended 31 March 2006, 2007 and 2008 (the "Relevant Periods"), for inclusion in the circular dated 28 June 2008 (the "Circular") issued by GFT Holdings Limited (the "Company") in connection with, *inter alia*, the very substantial acquisition and connected transaction whereby Kingbox Investments Limited (a wholly-owned subsidiary of the Company) conditionally agreed to acquire the entire equity interests in Century 21 Property Agency Limited.

Century 21 Property Agency Limited was incorporated in Hong Kong with limited liability under the Hong Kong Companies Ordinance on 8 September 1999. The registered office of Century 21 Property Agency Limited is situated at G/F., No. 5A MacDonnell Road, Hong Kong, and the principal place of business of Century 21 Property Agency Limited is situated at 10/F., No. 88 Gloucester Road, Wanchai, Hong Kong. As at the date of this report, the issued share capital of Century 21 Property Agency Limited comprised 2 ordinary shares of HK\$1 each, and was held as to 50% by Pacific Pointer Limited and as to 50% by Real Clever Profits Limited. Century 21 Property Agency Limited is principally engaged in the provision of property agency services in Hong Kong.

APPENDIX VI

ACCOUNTANTS' REPORT ON CENTURY 21 PROPERTY AGENCY

The statutory financial statements of Century 21 Property Agency Limited for each of the three years ended 31 March 2006, 2007 and 2008 were prepared in accordance with accounting principles generally accepted in Hong Kong. The statutory financial statements of Century 21 Property Agency Limited for the year ended 31 March 2006 were audited by Lak & Associates C.P.A. Limited, certified public accountants, Hong Kong. We have acted as auditors to Century 21 Property Agency Limited in respect of the years ended 31 March 2007 and 2008.

The income statements, cash flow statements and statements of changes in equity of Century 21 Property Agency Limited for each of the Relevant Periods and the balance sheets of Century 21 Property Agency Limited as at 31 March 2006, 2007 and 2008 as set out in this report have been prepared based on the audited financial statements of Century 21 Property Agency Limited (the "Underlying Financial Statements") for the Relevant Periods for the purpose of preparing our report for inclusion in the Circular.

For the purpose of this report, we have examined and carried out independent audit procedures on the Financial Information for the Relevant Periods in accordance with Hong Kong Standards on Auditing issued by the Hong Kong Institute of Certified Public Accountants ("HKICPA"), and have carried out such additional procedures as we consider necessary in accordance with Auditing Guideline 3.340 "Prospectuses and the Reporting Accountant" issued by the HKICPA.

No adjustments to the Underlying Financial Statements have been considered necessary in preparing the Financial Information for the purpose of this report.

The Underlying Financial Statements are the responsibility of the directors of Century 21 Property Agency Limited who approved their issue. The directors of the Company are responsible for the contents of the Circular in which this report is included. It is our responsibility to compile the Financial Information from the Underlying Financial Statements, to form an independent opinion on the Financial Information and to report our opinion to you.

In our opinion, the Financial Information gives, for the purpose of this report, a true and fair view of the state of affairs of Century 21 Property Agency Limited as at 31 March 2006, 2007 and 2008 and of the results and cash flows of Century 21 Property Agency Limited for each of the three years ended 31 March 2006, 2007 and 2008.

I. FINANCIAL INFORMATION

Income statements

	Note	Year ended 31 March 2006 HK\$'000 (Audited)	Year ended 31 March 2007 HK\$'000 (Audited)	Year ended 31 March 2008 HK\$'000 (Audited)
Revenue	4	29,171	17,240	28,435
Other income	5	1,455	1,537	492
Commission expenses		(8,817)	(3,759)	(4,577)
Employee benefit expenses	7	(9,325)	(6,620)	(6,022)
Depreciation		(233)	(163)	(115)
Other operating expenses		(10,740)	(7,176)	(6,460)
Finance costs	8	(3)	(95)	(111)
Profit before income tax	6	1,508	964	11,642
Income tax expense	9	(263)	(158)	(2,001)
Profit for the year		1,245	806	9,641

Balance sheets

Note	As at 31 March 2006 HK\$'000 (Audited)	As at 31 March 2007 HK\$'000 (Audited)	As at 31 March 2008 HK\$'000 (Audited)
11	586	192	532
13 14 14 14 15	5,794 — — — — — — — — — —	2,246 114	7,652 2,000 3,970 3,020 1,121
	6,955	8,798	17,763
	7,541	8,990	18,295
16 16 17 18 19 20	627 1,988 2,278 122 881 279 6,175	84 2,000 1,260 2,098 324 615 447	2,000 1,047 — 325 672 2,448 — 6,492
	780	1,970	11,271
	1,366	2,162	11,803
21	1,356	2,162	11,803
22	1,356 1,356	2,162 2,162	
	11 13 14 14 14 15 16 16 17 18 19 20	Note 31 March 2006 HK\$'000 (Audited)	Note 31 March 2006 2007 31 March 2007 HK\$'000 (Audited) HK\$'000 (Audited) 11 586 192 13 5,794 4,438 4,438 14 — 2,000 14 14 — 2,246 15 15 1,161 114 114 6,955 8,798 7,541 8,990 16 627 84 84 16 — 2,000 17 1,988 1,260 18 2,278 2,098 19 122 324 20 881 615 279 447 6,175 6,828 780 1,970 1,366 2,162 21 10 — — 1,356 2,162 2

APPENDIX VI

ACCOUNTANTS' REPORT ON CENTURY 21 PROPERTY AGENCY

Statements of changes in equity

	Share capital HK\$'000	Retained earnings HK\$'000	Total equity HK\$'000
Balance at 1 April 2005	_	111	111
Profit for the year		1,245	1,245
Balance at 31 March 2006	_	1,356	1,356
Profit for the year		806	806
Balance at 31 March 2007	_	2,162	2,162
Profit for the year		9,641	9,641
Balance at 31 March 2008		11,803	11,803

Cash flow statements

	Year ended 31 March 2006 HK\$'000 (Audited)	Year ended 31 March 2007 HK\$'000 (Audited)	Year ended 31 March 2008 HK\$'000 (Audited)
Cash flows from operating activities			
Profit before income tax	1,508	964	11,642
Adjustments for:	1,200	,,,,	11,012
— Depreciation	233	163	115
— Interest income	(6)	(9)	(10)
— Finance costs	3	95	111
— (Reversal of)/impairment loss in respect of			
property, plant and equipment	27	(27)	
— (Gain)/loss on disposal of property,		. ,	
plant and equipment	_	(70)	13
— Property, plant and equipment written off	91	_	_
Changes in working capital:			
— Trade and other receivables	2,904	1,356	(3,214)
— Trade and other payables	(1,506)	(728)	(213)
— Amounts due to directors	(207)	202	1
— Amounts due to related companies	(588)	(10)	57
Net cash generated from operating activities	2,459	1,936	8,502
Cash flows from investing activities			
Interest received	6	9	10
Proceeds from disposal of property,			
plant and equipment	_	351	25
Purchase of property, plant and equipment	(106)	(23)	(493)
Net cash generated from/(used in)			
investing activities	(100)	337	(458)

Cash flow statements (continued)

	Year ended 31 March 2006	Year ended 31 March 2007	Year ended 31 March 2008
	HK\$'000	HK\$'000	HK\$'000
	(Audited)	(Audited)	(Audited)
Cash flows from financing activities			
Proceeds from borrowings	_	2,000	2,000
Repayment of borrowings			(2,000)
Advance to a related party	_	(2,000)	(2,000)
Repayment from a related party	_	_	2,000
Advance from a related party	5,444	1,159	3,928
Repayment to a related party	(5,522)	(1,339)	(9,996)
Advances from related companies	641	1,284	727
Repayments to related companies	(1,880)	(3,786)	(1,501)
Capital element of finance lease payment	(161)	_	_
Interest paid	_	(95)	(111)
Finance lease charges	(3)		
Net cash used in financing activities	(1,481)	(2,777)	(6,953)
Net increase/(decrease) in cash,			
cash equivalents and bank overdrafts	878	(504)	1,091
Cash, cash equivalents and			
bank overdrafts at beginning of the year	(344)	534	30
Cash, cash equivalents and			
bank overdrafts at end of the year	534	30	1,121
Analysis of balances of cash, cash equivalents and bank overdrafts			
Cash and cash equivalents	1,161	114	1,121
Bank overdrafts	(627)	(84)	
	534	30	1,121

NOTES TO THE FINANCIAL INFORMATION

1. SUMMARY OF SIGNIFICANT ACCOUNTING POLICIES

The principal accounting policies applied in the preparation of these financial statements are set out below. These policies have been consistently applied to all the years presented, unless otherwise stated.

Basis of preparation

The financial statements have been prepared in accordance with Hong Kong Financial Reporting Standards ("HKFRS") issued by the Hong Kong Institute of Certified Public Accountants and the disclosure requirements of the Hong Kong Companies Ordinance and the Rules Governing the Listing of Securities on The Stock Exchange of Hong Kong Limited. The financial statements have been prepared under the historical cost convention.

The preparation of financial statements in conformity with HKFRS requires the use of certain critical accounting estimates. It also requires management to exercise its judgment in the process of applying Century 21 Property Agency Limited's accounting policies. The areas involving a higher degree of judgment or complexity, or areas where assumptions and estimates are significant to the financial statements, are disclosed in note 3.

Foreign currency translation

(a) Functional and presentation currency

Items included in the financial statements of Century 21 Property Agency Limited are measured using the currency of the primary economic environment in which the entity operates (the "functional currency"). The financial statements are presented in Hong Kong dollars, which is Century 21 Property Agency Limited's functional and presentation currency.

(b) Transactions and balances

Foreign currency transactions are translated into the functional currency using the exchange rates prevailing at the dates of the transactions. Foreign exchange gains and losses resulting from the settlement of such transactions and from the translation at year-end exchange rates of monetary assets and liabilities denominated in foreign currencies are recognized in the income statement.

1. SUMMARY OF SIGNIFICANT ACCOUNTING POLICIES (continued)

Property, plant and equipment

Property, plant and equipment is stated at historical cost less depreciation and impairment losses. Historical cost includes expenditure that is directly attributable to the acquisition of the items.

Subsequent costs are included in the asset's carrying amount or recognized as a separate asset, as appropriate, only when it is probable that future economic benefits associated with the item will flow to Century 21 Property Agency Limited and the cost of the item can be measured reliably. The carrying amount of the replaced part is derecognized. All other repairs and maintenance are charged in the income statement during the financial period in which they are incurred.

Depreciation on property, plant and equipment is calculated using the straight-line method to allocate their costs to their residual values over their estimated useful lives at an annual rate of 20%.

The assets' residual values and useful lives are reviewed, and adjusted if appropriate, at each balance sheet date.

An asset's carrying amount is written down immediately to its recoverable amount if the asset's carrying amount is greater than its estimated recoverable amount.

Gains or losses on disposals are determined by comparing the proceeds with carrying amount and are recognized in the income statement.

Impairment of non-financial assets

Assets that have an indefinite useful life or are not yet available for use are not subject to amortization and are tested annually for impairment. Assets that are subject to amortization are reviewed for impairment whenever events or changes in circumstances indicate that the carrying amount may not be recoverable. An impairment loss is recognized for the amount by which the asset's carrying amount exceeds its recoverable amount. The recoverable amount is the higher of an asset's fair value less costs to sell and value in use. For the purposes of assessing impairment, assets are grouped at the lowest levels for which there are separately identifiable cash flows (cash-generating units). Assets other than goodwill that suffered an impairment are reviewed for possible reversal of the impairment at each reporting date.

Trade and other receivables

Trade and other receivables are recognized initially at fair value and subsequently measured at amortized cost using the effective interest method, less provision for impairment. A provision for impairment of trade and other receivables is established when there is objective evidence that Century 21 Property Agency Limited will not be able to collect all amounts due according to the original terms of receivables. The amount of the provision is the difference between the asset's carrying amount and the present value of estimated future cash flows, discounted at the effective interest rate. The carrying amount of the assets is reduced through the use of an allowance account, and the amount of the loss is recognized in the income statement. When a trade receivable is uncollectible, it is written off against the allowance account for trade receivables. Subsequent recoveries of amounts previously written off are credited to the income statement.

APPENDIX VI

ACCOUNTANTS' REPORT ON CENTURY 21 PROPERTY AGENCY

1. SUMMARY OF SIGNIFICANT ACCOUNTING POLICIES (continued)

Cash and cash equivalents

Cash and cash equivalents include cash in hand, deposits held at call with banks and other short-term highly liquid investments with original maturities of three months or less, and bank overdrafts. Bank overdrafts are shown within borrowings in current liabilities on the balance sheet.

Share capital

Ordinary shares are classified as equity.

Trade payables

Trade payables are recognized initially at fair value and subsequently measured at amortized cost using the effective interest method.

Deferred income tax

Deferred income tax is provided in full, using the liability method, on temporary differences arising between the tax bases of assets and liabilities and their carrying amounts in the financial statements. However, the deferred income tax is not accounted for if it arises from initial recognition of an asset or liability in a transaction other than a business combination that at the time of the transaction affects neither accounting nor taxable profit or loss. Deferred income tax is determined using tax rates (and laws) that have been enacted or substantively enacted by the balance sheet date and are expected to apply when the related deferred income tax asset is realized or the deferred income tax liability is settled.

Deferred income tax assets are recognized to the extent that it is probable that future taxable profit will be available against which the temporary differences can be utilized.

Employee benefits

Contributions to defined contribution retirement schemes which are available to all employees, calculated at rates specified in the rules of the schemes, are charged to the income statement when the contributions are payable to the fund.

APPENDIX VI

ACCOUNTANTS' REPORT ON CENTURY 21 PROPERTY AGENCY

1. SUMMARY OF SIGNIFICANT ACCOUNTING POLICIES (continued)

Provisions

Provisions are recognized when Century 21 Property Agency Limited has a present legal or constructive obligation as a result of past events; it is probable that an outflow of resources will be required to settle the obligation; and the amount has been reliably estimated.

Where there are a number of similar obligations, the likelihood that an outflow will be required in settlement is determined by considering the class of obligations as a whole. A provision is recognized even if the likelihood of an outflow with respect to any one item included in the same class of obligations may be small.

Provisions are measured at the present value of the expenditures expected to be required to settle the obligation using a pre-tax that reflects current market assessments of the time value of money and the risks specific to the obligation. The increase in the provision due to passage of time is recognized as interest expense.

Revenue recognition

Revenue comprises the fair value of services and sales of goods in the ordinary course of the activities of Century 21 Property Agency Limited. Revenue is shown net of sales tax, returns, rebates, and discounts and other revenue reducing factors.

Revenue is recognized when it is probable that the economic benefits will flow to Century 21 Property Agency Limited, the amount can be measured reliably and specific criteria for each of the activities have been met.

Commission income and other services income are recognized in the period in which the services are rendered

Interest income is recognized on a time-apportioned basis using the effective interest method.

Operating leases (as the lessee)

Leases in which a significant portion of the risks and rewards of ownership are retained by the lessor are classified as operating leases. Payments made under operating leases (net of any incentives received from the lessor) are charged to the income statement on a straight-line basis over the period of the lease.

2. FINANCIAL RISK MANAGEMENT

2.1 Financial risk factors

Century 21 Property Agency Limited's activities expose it to a variety of financial risks: market risk (including currency risk, fair value interest-rate risk, cash flow interest-rate risk and price risk), credit risk and liquidity risk. Century 21 Property Agency Limited's overall risk management programme focuses on the unpredictability of financial markets and seeks to minimize potential adverse effects on Century 21 Property Agency Limited's financial performance.

(a) Market risk

(i) Foreign currency risk

Century 21 Property Agency Limited is not exposed to significant foreign currency risk.

(ii) Price risk

Century 21 Property Agency Limited is not exposed to significant price risk.

(iii) Cash flow and fair value interest-rate risk

As Century 21 Property Agency Limited has no significant interest-bearing assets, Century 21 Property Agency Limited's income and operating cash flows are substantially independent of changes in market interest rates.

(b) Credit risk

Credit risk arises from cash and cash equivalents and credit exposures to customers. Century 21 Property Agency Limited has no significant concentrations of credit risk as Century 21 Property Agency Limited has a large number of customers. Services provided to customers are settled in cash or cheque payments.

(c) Liquidity risk

Prudent liquidity risk management implies maintaining sufficient cash and the availability of funding through an adequate amount of committed credit facilities. Due to the dynamic nature of the underlying businesses, Century 21 Property Agency Limited employs a prudent liquidity policy. Century 21 Property Agency Limited regularly reviews its major funding positions to ensure that it has adequate financial resources in meeting its financial obligations.

Century 21 Property Agency Limited's financial liabilities principally comprise trade and other payables and amounts due to related parties, all of which are expected to be settled within 1 year and are included in current liabilities. As at 31 March 2008, Century 21 Property Agency Limited did not have any borrowings or derivative financial liabilities.

2. FINANCIAL RISK MANAGEMENT (continued)

2.2 Capital risk management

Century 21 Property Agency Limited's objectives when managing capital are to safeguard its ability to continue as a going concern in order to provide returns for shareholders and benefits for other stakeholders and to maintain an optimal capital structure to reduce the cost of capital.

In order to maintain or adjust the capital structure, Century 21 Property Agency Limited may adjust the amount of dividends paid to shareholders, return capital to shareholders, issue new shares or sell assets to reduce debt. Century 21 Property Agency Limited is not subject to any externally imposed capital requirements. No changes were made in the objectives, policies or processes during the Relevant Periods.

2.3 Fair value estimation

The carrying value les impairment provision of trade receivables and payables are a reasonable approximation of their fair values.

3. CRITICAL ACCOUNTING ESTIMATES AND JUDGMENTS

Estimates and judgments are continually evaluated and are based on historical experience and other factors, including expectations of future events that are believed to be reasonable under the circumstances.

Century 21 Property Agency Limited makes estimates and assumptions concerning the future. The resulting accounting estimates will, by definition, seldom equal the related actual results. The estimates and assumptions that have a significant risk of causing a material adjustment to the carrying amounts of assets and liabilities within the next financial year are discussed below.

Estimated recoverability of trade and other receivables

Century 21 Property Agency Limited's management determines the provision for impairment of trade and other receivables based on ongoing assessment of the recoverability of the receivables. This assessment is based on the credit history of its customers and other debtors and current market conditions, and requires the use of judgments and estimates. Management reassesses the provision for impairment of trade and other receivables at each balance sheet date.

4. REVENUE AND SEGMENT INFORMATION

Revenue recognized during the Relevant Periods is as follows:

	Year ended	Year ended	Year ended
	31 March	31 March	31 March
	2006	2007	2008
	HK\$'000	HK\$'000	HK\$'000
Rendering of services	29,171	17,240	28,435

No business segment and geographical segment information has been presented as Century 21 Property Agency Limited operates in a single business and geographical segment during the Relevant Periods which is the provision of property agency services in Hong Kong.

5. OTHER INCOME

	Year ended	Year ended	Year ended
	31 March	31 March	31 March
	2006	2007	2008
	HK\$'000	HK\$'000	HK\$'000
Agency fee income	1,000	_	_
Consultancy fee income	_	450	_
Administrative fee income	116	321	_
Referral fee income	175	176	219
Bank interest income	6	9	10
Loan interest income	_	95	111
Handling fee income	_	90	_
Gain on disposal of property, plant and equipment	_	70	_
Reversal of impairment loss in respect of			
property, plant and equipment	_	27	_
Sundry income	158	299	152
<u>-</u>	1,455	1,537	492

6. PROFIT BEFORE INCOME TAX

Profit before income tax is stated after charging:

	Year ended 31 March 2006 HK\$'000	Year ended 31 March 2007 <i>HK</i> \$'000	Year ended 31 March 2008 <i>HK</i> \$'000
Depreciation:			
— owned assets	193	163	115
— leased assets	40		
	233	163	115
Auditors' remuneration	50	50	50
Impairment loss in respect of property,			
plant and equipment	27	_	_
Operating lease payments in respect of			
rented premises	4,771	4,181	3,432
Loss on disposal of property, plant and			
equipment	_	_	13
Property, plant and equipment written off	91	_	_
Provision for impairment of trade receivables	286	31	221

7. EMPLOYEE BENEFIT EXPENSES

	Year ended	Year ended	Year ended
	31 March	31 March	31 March
	2006	2007	2008
	HK\$'000	HK\$'000	HK\$'000
Salaries and allowances	8,649	6,288	5,666
Pension costs - defined contribution plan	483	316	260
Staff welfare and messing	193	16	96
	9,325	6,620	6,022

7. EMPLOYEE BENEFIT EXPENSES (continued)

(a) Directors' emoluments

The remuneration of every director for the Relevant Periods is set out below:

Year ended 31 March 2008

			Employer's	
			contribution to	
		Salaries and	pension	
Name of director	Fees	other benefits	scheme	Total
	HK\$'000	HK\$'000	HK\$'000	HK\$'000
Mr. Cheng Chi Chung	_	1,085	12	1,097
Mr. Tsang Ying Fung	_	1,226	12	1,238
I Agent Limited				
		2,311	24	2,335

Year ended 31 March 2007

			Employer's	
			contribution to	
		Salaries and	pension	
Name of director	Fees	other benefits	scheme	Total
	HK\$'000	HK\$'000	HK\$'000	HK\$'000
Mr. Cheng Chi Chung	_	542	12	554
Mr. Tsang Ying Fung	_	770	12	782
I Agent Limited				
		1,312	24	1,336

7. EMPLOYEE BENEFIT EXPENSES (continued)

(a) Directors' emoluments (continued)

Year ended 31 March 2006

			Employer's	
			contribution to	
		Salaries and	pension	
Name of director	Fees	other benefits	scheme	Total
	HK\$'000	HK\$'000	HK\$'000	HK\$'000
Mr. Cheng Chi Chung	_	479	12	491
Mr. Tang Hing Nin				
(Resigned on				
3 January 2006)	_	967	9	976
Mr. Tsang Ying Fung				
(Appointed on				
3 January 2006)	_	78	3	81
I Agent Limited	_	_	_	_
		1,524	24	1,548

(b) Five highest paid individuals

The five individuals whose emoluments were the highest in Century 21 Property Agency Limited for the years ended 31 March 2006, 2007 and 2008 include two, two and two directors whose emoluments are reflected in the analysis presented above. The emoluments payable to the remaining three, three and three individuals for the years ended 31 March 2006, 2007 and 2008 are as follows:

	Year ended 31 March	Year ended 31 March	Year ended 31 March
	2006	2007	2008
	HK\$'000	HK\$'000	HK\$'000
Salaries, allowances and benefits in kind	1,505	1,142	1,628
Pension costs - defined contribution plan	31	27	26
-	1,536	1,169	1,654

The emoluments were below HK\$1,000,000.

8. FINANCE COSTS

	Year ended 31 March 2006 HK\$'000	Year ended 31 March 2007 HK\$'000	Year ended 31 March 2008 HK\$'000
Interest on bank loan wholly repayable within			
five years	_	95	111
Finance lease charges	3		
	3	95	111

9. INCOME TAX EXPENSE

Hong Kong profits tax has been provided at the rate of 17.5% on the estimated assessable profits arising in Hong Kong for the Relevant Periods.

	Year ended 31 March 2006	Year ended 31 March 2007	Year ended 31 March 2008
	HK\$'000	HK\$'000	HK\$'000
Current income tax			
— Provision for the year	279	168	2,018
 Over-provision in prior years 	_	_	(17)
Deferred income tax	(16)	(10)	
	263	158	2,001

The tax on the profit before income tax differs from the theoretical amount that would arise using the Hong Kong profits tax rate of 17.5% as follows:

	Year ended 31 March 2006 HK\$'000	Year ended 31 March 2007 HK\$'000	Year ended 31 March 2008 HK\$'000
Profit before income tax	1,508	964	11,642
Tax calculated at the Hong Kong profits tax rate Tax effect of:	264	169	2,037
— Income not subject to tax	(1)	(19)	(2)
— Unrecognized temporary differences	_	8	(17)
— Over-provision in prior years			(17)
Income tax expense	263	158	2,001

10. EARNINGS PER SHARE

Earnings per share has not been presented as such information is not considered meaningful for the purpose of this report.

11. PROPERTY, PLANT AND EQUIPMENT

	Furniture and fixtures HK\$'000	Office equipment HK\$'000	Motor vehicle HK\$'000	Total <i>HK</i> \$'000
At 1 April 2005				
Cost	662	120	278	1,060
Accumulated depreciation	(147)	(26)	(56)	(229)
Net book amount	515	94	222	831
Year ended 31 March 2006				
Opening net book amount	515	94	222	831
Additions	96	10	_	106
Written off	(75)	(16)		(91)
Impairment loss	(20)	(7)	(55)	(27)
Depreciation	(152)	(26)	(55)	(233)
Closing net book amount	364	55	167	586
At 31 March 2006				
Cost	633	102	278	1,013
Accumulated depreciation and	(2(0)	(47)	(111)	(427)
impairment losses	(269)	(47)	(111)	(427)
Net book amount	364	55	167	586
Year ended 31 March 2007				
Opening net book amount	364	55	167	586
Additions	_	23		23
Disposals	(248)	(33)	_	(281)
Reversal of impairment loss	20	7	_	27
Depreciation	(86)	(21)	(56)	(163)
Closing net book amount	50	31	111	192
At 31 March 2007				
Cost	160	59	278	497
Accumulated depreciation	(110)	(28)	(167)	(305)
Net book amount	50	31	111	192
Year ended 31 March 2008				
Opening net book amount	50	31	111	192
Additions	430	23	40	493
Disposals	(35)	(3)	_	(38)
Depreciation	(44)	(12)	(59)	(115)
Closing net book amount	401	39	92	532
At 31 March 2008				
Cost	493	72	318	883
Accumulated depreciation	(92)	(33)	(226)	(351)
Net book amount	401	39	92	532

13.

12. FINANCIAL INSTRUMENTS BY CATEGORY

The accounting policies for financial instruments have been applied to the line items below:

Assets per balance sheets		As at 31 March 2006	As at 31 March 2007	As at 31 March 2008
	Note	HK\$'000	HK\$'000	HK\$'000
Loans and receivables				
Trade and other receivables	13	5,759	4,404	7,605
Loan due from a related party	14	_	2,000	2,000
Amount due from a related party	14	_	_	3,970
Amounts due from related companies	14	_	2,246	3,020
Cash and cash equivalents	15	1,161	114	1,121
Total (maximum exposure to credit ris	k)	6,920	8,764	17,716
Liabilities per balance sheets	Note	As at 31 March 2006 HK\$'000	As at 31 March 2007 HK\$'000	As at 31 March 2008 <i>HK\$</i> '000
Financial liabilities at amortized co	nst			
Bank overdrafts	16	627	84	
Bank loan, secured	16	-	2,000	2,000
Trade and other payables	17	1,988	1,260	1,047
Amount due to a related party	18	2,278	2,098	<u> </u>
Amounts due to directors	19	122	324	325
Amounts due to related companies	20	881	615	672
Total	<u>.</u>	5,896	6,381	4,044
TRADE AND OTHER RECEIVA	BLES			
		As at	As at	As at
		31 March	31 March	31 March
		2006	2007	2008
		HK\$'000	HK\$'000	HK\$'000
Trade receivables		4,515	3,303	6,664
Less: provision for impairment of red	ceivables	(286)	(172)	(377)
Trade receivables - net		4,229	3,131	6,287
Other receivables, prepayments and	deposits	1,565	1,307	1,365
	-	5,794	4,438	7,652

13. TRADE AND OTHER RECEIVABLES (continued)

Services provided to customers are settled in cash or cheque payments. At the balance sheet dates, the ageing analysis of the trade receivables were as follows:

	As at	As at	As at
	31 March	31 March	31 March
	2006	2007	2008
	HK\$'000	HK\$'000	HK\$'000
0 - 30 days	1,855	1,462	638
31 - 60 days	911	698	498
61 - 90 days	566	613	244
Over 90 days	1,183	530	5,284
	4,515	3,303	6,664

The carrying amounts of the trade and other receivables are denominated in Hong Kong dollars.

Movements on the provision for impairment of trade receivables are as follows:

	As at As at 31 March 2006 2007	As at	As at As at	As at
		31 March	31 March	
		2007	2008	
	HK\$'000	HK\$'000	HK\$'000	
At beginning of the year	_	286	172	
Provision for receivable impairment	286	31	221	
Written off	_	(117)	_	
Unused amounts reversed		(28)	(16)	
At end of the year	286	172	377	

The individually impaired trade receivables relate to customers that were in financial difficulties, in default or invoices in dispute and only a portion of the receivables is expected to be recovered. Century 21 Property Agency Limited does not hold any collateral or other credit enhancements over these balances.

The maximum exposure to credit risk at the reporting date is the carrying value of the trade receivables mentioned above.

14. LOAN/AMOUNTS DUE FROM RELATED COMPANIES/A RELATED PARTY

Name of related company/party	As at 31 March 2006 HK\$'000	As at 31 March 2007 <i>HK</i> \$'000	As at 31 March 2008 <i>HK</i> \$'000
Mr. Ng Kai Man			
— Commercial loan	_	2,000	2,000
— Current account	_	_	3,970
Century 21 Surveyors Limited	_	2,066	2,940
Century 21 Best Mortgage Limited		180	80
		4,246	8,990
	Year ended	Year ended	Year ended
Maximum amount outstanding during	31 March	31 March	31 March
the year:	2006	2007	2008
	HK\$'000	HK\$'000	HK\$'000
Mr. Ng Kai Man			
— Commercial loan	_	2,000	2,000
— Current account		_	3,970
Century 21 Surveyors Limited	_	2,066	2,940
Century 21 Best Mortgage Limited	_	180	180

Except for the loan due from the related party, the amounts due are unsecured, interest-free and have no fixed terms of repayment. The loan due from the related party bear interest at prime rate minus 1% per annum.

Mr. Ng Kai Man is the common beneficial owner of Century 21 Property Agency Limited and these related companies.

15. CASH AND CASH EQUIVALENTS

	As at	As at As at 31 March	As at
	31 March		31 March 31 March 31 I
	2006	2007	2008
	HK\$'000	HK\$'000	HK\$'000
Cash at bank and in hand	1,161	114	1,121
Maximum exposure to credit risk	1,161	114	1,121

The carrying amounts of the cash and cash equivalents are denominated in Hong Kong dollars.

The bank balances are deposited with creditworthy banks with no recent history of default.

16. BANK BORROWINGS

	As at	As at	As at	As at			
	31 March	31 March 31 March	31 March				
	2006	2006 2007	2006 2007	2006 2007	2006 20	2006	2008
	HK\$'000	HK\$'000	HK\$'000				
Current							
Bank overdrafts	627	84	_				
Secured revolving term loan	<u></u>	2,000	2,000				
	627	2,084	2,000				

The bank overdrafts are denominated in Hong Kong dollars and bear interest at prevailing interest rate.

The revolving term loan was denominated in Hong Kong dollars and the effective interest rate was prime rate minus 1% per annum.

17. TRADE AND OTHER PAYABLES

	As at	As at	As at
	31 March	31 March	31 March
	2006	2007	2008
	HK\$'000	HK\$'000	HK\$'000
Trade payables	1,481	877	784
Other payables and accruals	507	383	263
	1,988	1,260	1,047

At the balance sheet dates, the ageing analysis of the trade payables were as follows:

	As at 31 March	As at 31 March	As at 31 March
	2006	2007	2008
	HK\$'000	HK\$'000	HK\$'000
0 - 30 days	499	357	153
31 - 60 days	351	183	170
61 - 90 days	160	151	60
Over 90 days	471	186	401
	1,481	877	784

The carrying amounts of the trade and other payables are denominated in Hong Kong dollars.

18. AMOUNT DUE TO A RELATED PARTY

The amount due is unsecured, interest-free and has no fixed terms of repayment.

19. AMOUNTS DUE TO DIRECTORS

The amounts due are unsecured, interest-free and have no fixed terms of repayment.

20. AMOUNTS DUE TO RELATED COMPANIES

The amounts due are unsecured, interest-free and have no fixed terms of repayment.

21. DEFERRED INCOME TAX

	Depreciation		
	allowances in		
	excess of		
	related		
	depreciation	Tax losses	Total
	HK\$'000	HK\$'000	HK\$'000
At 1 April 2005	28	(2)	26
(Credited)/Charged to the income statement	(18)		(16)
At 31 March 2006	10	_	10
Credited to the income statement	(10)	<u> </u>	(10)
At 31 March 2007 and 2008	_	_	_

APPENDIX VI

ACCOUNTANTS' REPORT ON CENTURY 21 PROPERTY AGENCY

22. SHARE CAPITAL

	As at 31 March	As at 31 March	As at 31 March							
	2006 2007 HK\$'000 HK\$'000									2008
			HK\$'000							
Authorized: 10,000 ordinary shares of HK\$1 each	10	10	10							
Issued and fully paid: 2 ordinary shares of HK\$1 each										

23. OPERATING LEASE COMMITMENTS

At the balance sheet dates, the future aggregate minimum lease payments under non-cancellable operating leases in respect of rented premises are as follows:

	As at	As at	As at
	31 March	31 March 2006 2007 HK\$'000 HK\$'000	31 March
			2008
			HK\$'000
No later than one year	4,192	3,431	1,598
Later than one year and no later than five years	1,741	6,398	1,283
	5,933	9,829	2,881

24. SIGNIFICANT RELATED PARTY TRANSACTIONS

In addition to the transactions and balances disclosed elsewhere in the Financial Information, Century 21 Property Agency Limited entered into the following significant related party transactions during the Relevant Periods:

	Year ended 31 March 2006 HK\$'000	Year ended 31 March 2007 HK\$'000	Year ended 31 March 2008 HK\$'000
Century 21 Hong Kong Limited (note (i))			
Advertising expenses	(50)	(39)	(38)
Sundry expenses	(12)	_	_
Service fees	(245)	(117)	(57)
Charge for Centurion Award	(11)	_	_
Referral fee income	136	32	65
Century 21 Best Mortgage Limited (note (i))			
Referral fee income	17	144	149
Service fee income	_	180	
Century 21 Surveyors Limited (note (ii))			
Referral fee income	22	_	_
Service fee income	_	450	_
Commission income		1,721	851
V.I.P. LTD (note (i))			
Administrative fee income	_	95	
Mr. Ng Kai Man (note (iv))			
Loan interest income	_	95	111
Handling fee income	_	90	
Pacific Pointer Limited (note (iii))			
Referral fee expenses	(50)	_	_
Commission expenses	(450)		
Empire Base Limited (note (i))			
Commission expenses	(117)	_	
Year-end balance with related parties			
Non-trade balance due to a related party	(2,278)	(2,098)	_
Non-trade balance due to related companies	(851)	(414)	(414)
Trade balance due to related companies	(30)	(201)	(258)
Trade balance due to directors	(122)	(324)	(325)
Non-trade balance due from related companies	<u> </u>	2,066	2,940
Non-trade balance due from a related party		2,000	5,970
Trade balance due from related companies		180	80
Compensation to key management personnel			
Short-term employee benefits	1,524	1,312	2,311
Post-employment benefits	24	24	24
	1,548	1,336	2,335
•			

APPENDIX VI

ACCOUNTANTS' REPORT ON CENTURY 21 PROPERTY AGENCY

24. SIGNIFICANT RELATED PARTY TRANSACTIONS (continued)

Notes:

- (i) Mr. Ng Kai Man is the common beneficial owner of Century 21 Property Agency Limited and these related companies.
- (ii) Real Clever Profits Limited is the common shareholder of Century 21 Property Agency and Century 21 Surveyors Limited. I Agent Limited is the common director of Century 21 Property Agency Limited and Century 21 Surveyors Limited.
- (iii) Pacific Pointer Limited is a shareholder of Century 21 Property Agency Limited.
- (iv) Mr. Ng Kai Man is the beneficial owner of Century 21 Property Agency Limited.

II. SUBSEQUENT EVENTS

Save as disclosed in the Financial Information, there were no significant events subsequent to 31 March 2008.

III. SUBSEQUENT FINANCIAL STATEMENTS

No audited financial statements of Century 21 Property Agency Limited have been prepared in respect of any period subsequent to 31 March 2008.

Yours faithfully, **HLB Hodgson Impey Cheng** *Chartered Accountants Certified Public Accountants* Hong Kong

APPENDIX VII

ACCOUNTANTS' REPORT ON CENTURY 21 SURVEYORS

The following is the text of a report, prepared for the sole purpose of inclusion in this circular, received from the independent reporting accountants, HLB Hodgson Impey Cheng, Chartered Accountants, Certified Public Accountants, Hong Kong.



Chartered Accountants Certified Public Accountants 31/F, Gloucester Tower The Landmark 11 Pedder Street Central Hong Kong

28 June 2008

The board of directors GFT Holdings Limited Unit 707, Tower II, Admiralty Centre 18 Harcourt Road Hong Kong

Dear Sirs,

We set out below our report on the financial information (the "Financial Information") regarding Century 21 Surveyors Limited for each of the three years ended 31 March 2006, 2007 and 2008 (the "Relevant Periods"), for inclusion in the circular dated 28 June 2008 (the "Circular") issued by GFT Holdings Limited (the "Company") in connection with, *inter alia*, the very substantial acquisition and connected transaction whereby Kingbox Investments Limited (a wholly-owned subsidiary of the Company) conditionally agreed to acquire the entire equity interests in Century 21 Surveyors Limited.

Century 21 Surveyors Limited was incorporated in Hong Kong with limited liability under the Hong Kong Companies Ordinance on 19 December 1995. The registered office and principal place of business of Century 21 Surveyors Limited is situated at 10/F., No. 88 Gloucester Road, Wanchai, Hong Kong. As at the date of this report, the issued share capital of Century 21 Surveyors Limited comprised 100 ordinary shares of HK\$1 each, and was held as to 20% by Pacific Pointer Limited and as to 80% by Real Clever Profits Limited. Century 21 Surveyors Limited is principally engaged in the provision of surveying and property agency services in Hong Kong.

APPENDIX VII

ACCOUNTANTS' REPORT ON CENTURY 21 SURVEYORS

The statutory financial statements of Century 21 Surveyors Limited for each of the three years ended 31 March 2006, 2007 and 2008 were prepared in accordance with accounting principles generally accepted in Hong Kong. The statutory financial statements of Century 21 Surveyors Limited for the year ended 31 March 2006 were audited by Lak & Associates C.P.A. Limited, certified public accountants, Hong Kong. We have acted as auditors to Century 21 Surveyors Limited in respect of the years ended 31 March 2007 and 2008.

The income statements, cash flow statements and statements of changes in equity of Century 21 Surveyors Limited for each of the Relevant Periods and the balance sheets of Century 21 Surveyors Limited as at 31 March 2006, 2007 and 2008 as set out in this report have been prepared based on the audited financial statements of Century 21 Surveyors Limited (the "Underlying Financial Statements") for the Relevant Periods for the purpose of preparing our report for inclusion in the Circular.

For the purpose of this report, we have examined and carried out independent audit procedures on the Financial Information for the Relevant Periods in accordance with Hong Kong Standards on Auditing issued by the Hong Kong Institute of Certified Public Accountants ("HKICPA"), and have carried out such additional procedures as we consider necessary in accordance with Auditing Guideline 3.340 "Prospectuses and the Reporting Accountant" issued by the HKICPA.

No adjustments to the Underlying Financial Statements have been considered necessary in preparing the Financial Information for the purpose of this report.

The Underlying Financial Statements are the responsibility of the directors of Century 21 Surveyors Limited who approved their issue. The directors of the Company are responsible for the contents of the Circular in which this report is included. It is our responsibility to compile the Financial Information from the Underlying Financial Statements, to form an independent opinion on the Financial Information and to report our opinion to you.

In our opinion, the Financial Information gives, for the purpose of this report, a true and fair view of the state of affairs of Century 21 Surveyors Limited as at 31 March 2006, 2007 and 2008 and of the results and cash flows of Century 21 Surveyors Limited for each of the three years ended 31 March 2006, 2007 and 2008.

I. FINANCIAL INFORMATION

Income statements

		Year ended 31 March 2006	Year ended 31 March 2007	Year ended 31 March 2008
	Note	HK\$'000	HK\$'000	HK\$'000
		(Audited)	(Audited)	(Audited)
Revenue	4	28,120	42,489	54,629
Other income	5	903	916	904
Commission expenses		(17,326)	(33,021)	(35,434)
Employee benefit expenses	7	(5,554)	(4,995)	(4,840)
Depreciation		(33)	(9)	(7)
Other operating expenses		(4,013)	(4,541)	(4,370)
Profit before income tax	6	2,097	839	10,882
Income tax expense	8	(124)	(648)	(1,904)
Profit for the year		1,973	191	8,978

Balance sheets

	Note	As at 31 March 2006 HK\$'000 (Audited)	As at 31 March 2007 HK\$'000 (Audited)	As at 31 March 2008 HK\$'000 (Audited)
Non-current assets				
Property, plant and equipment	10	12	3	53
Current assets				
Trade and other receivables	12	4,597	20,006	22,535
Amount due from a related party	13	1,993	2,814	3,477
Amounts due from related companie	s 13	446	172	72
Current income tax assets		215		
Cash and cash equivalents	14	55	256	8,366
		7,306	23,248	34,450
Total assets		7,318	23,251	34,503
Current liabilities				
Bank overdrafts	15	160		
Trade and other payables	16	5,349	18,642	20,097
Amounts due to directors	17	48	60	87
Amounts due to related companies	18	4,163	6,440	5,753
Current income tax liabilities			320	1,799
		9,720	25,462	27,736
Net current assets/(liabilities)		(2,414)	(2,214)	6,714
Net assets/(liabilities)		(2,402)	(2,211)	6,767
Capital and reserves attributable t the equity holders of Century 21 Surveyors Limited	0			
Share capital	19	_	_	_
Retained earnings/(Accumulated losses)		(2,402)	(2,211)	6,767
Total equity		(2,402)	(2,211)	6,767
			(2,211)	0,707

Statements of changes in equity

	(Accumulated		
		losses)/	
	Share capital HK\$'000	Retained earnings <i>HK</i> \$'000	Total equity HK\$'000
Balance at 1 April 2005	_	(4,375)	(4,375)
Profit for the year		1,973	1,973
Balance at 31 March 2006	_	(2,402)	(2,402)
Profit for the year		191	191
Balance at 31 March 2007	_	(2,211)	(2,211)
Profit for the year		8,978	8,978
Balance at 31 March 2008		6,767	6,767

Cash flow statements

	Year ended 31 March 2006	Year ended 31 March 2007	Year ended 31 March 2008
	HK\$'000	HK\$'000	HK\$'000
	(Audited)	(Audited)	(Audited)
Cash flows from operating activities			
Profit before income tax	2,097	839	10,882
Adjustments for:			
Depreciation	33	9	7
— Interest income	(1)	(9)	(6)
Changes in working capital:			
— Trade and other receivables	2,493	(15,409)	(2,529)
 Amounts due from related companies 		(172)	100
— Trade and other payables	(1,456)	13,293	1,455
— Amounts due to directors	(84)	12	27
— Amounts due to related companies	1,327	211	(1,561)
Cash generated from/(used in) operations	4,409	(1,226)	8,375
Hong Kong profits tax paid	(339)	(113)	(425)
Net cash generated from/(used in)			
operating activities	4,070	(1,339)	7,950
Cash flows from investing activities			
Interest received	1	9	6
Advances to related companies	(299)	(818)	_
Repayments to related companies	1,880	3,330	874
Purchase of property, plant and equipment			(57)
Net cash generated from investing activities	1,582	2,521	823

Cash flow statements (continued)

	Year ended 31 March 2006 HK\$'000 (Audited)	Year ended 31 March 2007 HK\$'000 (Audited)	Year ended 31 March 2008 HK\$'000 (Audited)
Cash flows from financing activities			
Advance from a related party	4,918	3,588	2,310
Repayment to loan from a related party	(10,900)	(4,409)	(2,973)
Net cash used in financing activities	(5,982)	(821)	(663)
Net (decrease)/increase in cash,			
cash equivalents and bank overdrafts	(330)	361	8,110
Cash, cash equivalents and			
bank overdrafts at beginning of the year	225	(105)	256
Cash, cash equivalents and			
bank overdrafts at end of the year	(105)	256	8,366
Analysis of balances of cash, cash equivalents and bank overdrafts			
Cash and cash equivalents	55	256	8,366
Bank overdrafts	(160)		
	(105)	256	8,366

NOTES TO THE FINANCIAL INFORMATION

1. SUMMARY OF SIGNIFICANT ACCOUNTING POLICIES

The principal accounting policies applied in the preparation of these financial statements are set out below. These policies have been consistently applied to all the years presented, unless otherwise stated.

Basis of preparation

The financial statements have been prepared in accordance with Hong Kong Financial Reporting Standards ("HKFRS") issued by the Hong Kong Institute of Certified Public Accountants and the disclosure requirements of the Hong Kong Companies Ordinance and the Rules Governing the Listing of Securities on The Stock Exchange of Hong Kong Limited. The financial statements have been prepared under the historical cost convention.

The preparation of financial statements in conformity with HKFRS requires the use of certain critical accounting estimates. It also requires management to exercise its judgment in the process of applying Century 21 Surveyors Limited's accounting policies. The areas involving a higher degree of judgment or complexity, or areas where assumptions and estimates are significant to the financial statements, are disclosed in note 3.

Foreign currency translation

(a) Functional and presentation currency

Items included in the financial statements of Century 21 Surveyors Limited are measured using the currency of the primary economic environment in which the entity operates (the "functional currency"). The financial statements are presented in Hong Kong dollars, which is Century 21 Surveyors Limited's functional and presentation currency.

(b) Transactions and balances

Foreign currency transactions are translated into the functional currency using the exchange rates prevailing at the dates of the transactions. Foreign exchange gains and losses resulting from the settlement of such transactions and from the translation at year-end exchange rates of monetary assets and liabilities denominated in foreign currencies are recognized in the income statement.

Property, plant and equipment

Property, plant and equipment is stated at historical cost less depreciation and impairment losses. Historical cost includes expenditure that is directly attributable to the acquisition of the items.

1. SUMMARY OF SIGNIFICANT ACCOUNTING POLICIES (continued)

Property, plant and equipment (continued)

Subsequent costs are included in the asset's carrying amount or recognized as a separate asset, as appropriate, only when it is probable that future economic benefits associated with the item will flow to Century 21 Surveyors Limited and the cost of the item can be measured reliably. The carrying amount of the replaced part is derecognized. All other repairs and maintenance are charged in the income statement during the financial period in which they are incurred.

Depreciation on property, plant and equipment is calculated using the straight-line method to allocate their costs to their residual values over their estimated useful lives at an annual rate of 20%.

The assets' residual values and useful lives are reviewed, and adjusted if appropriate, at each balance sheet date.

An asset's carrying amount is written down immediately to its recoverable amount if the asset's carrying amount is greater than its estimated recoverable amount.

Gains or losses on disposals are determined by comparing the proceeds with carrying amount and are recognized in the income statement.

Impairment of non-financial assets

Assets that have an indefinite useful life or are not yet available for use are not subject to amortization and are tested annually for impairment. Assets that are subject to amortization are reviewed for impairment whenever events or changes in circumstances indicate that the carrying amount may not be recoverable. An impairment loss is recognized for the amount by which the asset's carrying amount exceeds its recoverable amount. The recoverable amount is the higher of an asset's fair value less costs to sell and value in use. For the purposes of assessing impairment, assets are grouped at the lowest levels for which there are separately identifiable cash flows (cash-generating units). Assets other than goodwill that suffered an impairment are reviewed for possible reversal of the impairment at each reporting date.

Trade and other receivables

Trade and other receivables are recognized initially at fair value and subsequently measured at amortized cost using the effective interest method, less provision for impairment. A provision for impairment of trade and other receivables is established when there is objective evidence that Century 21 Surveyors Limited will not be able to collect all amounts due according to the original terms of receivables. The amount of the provision is the difference between the asset's carrying amount and the present value of estimated future cash flows, discounted at the effective interest rate. The carrying amount of the assets is reduced through the use of an allowance account, and the amount of the loss is recognized in the income statement. When a trade receivable is uncollectible, it is written off against the allowance account for trade receivables. Subsequent recoveries of amounts previously written off are credited to the income statement.

1. SUMMARY OF SIGNIFICANT ACCOUNTING POLICIES (continued)

Cash and cash equivalents

Cash and cash equivalents include cash in hand, deposits held at call with banks and other short-term highly liquid investments with original maturities of three months or less, and bank overdrafts. Bank overdrafts are shown within borrowings in current liabilities on the balance sheet.

Share capital

Ordinary shares are classified as equity.

Trade payables

Trade payables are recognized initially at fair value and subsequently measured at amortized cost using the effective interest method.

Deferred income tax

Deferred income tax is provided in full, using the liability method, on temporary differences arising between the tax bases of assets and liabilities and their carrying amounts in the financial statements. However, the deferred income tax is not accounted for if it arises from initial recognition of an asset or liability in a transaction other than a business combination that at the time of the transaction affects neither accounting nor taxable profit or loss. Deferred income tax is determined using tax rates (and laws) that have been enacted or substantively enacted by the balance sheet date and are expected to apply when the related deferred income tax asset is realized or the deferred income tax liability is settled.

Deferred income tax assets are recognized to the extent that it is probable that future taxable profit will be available against which the temporary differences can be utilized.

Employee benefits

Contributions to defined contribution retirement schemes which are available to all employees, calculated at rates specified in the rules of the schemes, are charged to the income statement when the contributions are payable to the fund.

1. SUMMARY OF SIGNIFICANT ACCOUNTING POLICIES (continued)

Provisions

Provisions are recognized when Century 21 Surveyors Limited has a present legal or constructive obligation as a result of past events; it is probable that an outflow of resources will be required to settle the obligation; and the amount has been reliably estimated.

Where there are a number of similar obligations, the likelihood that an outflow will be required in settlement is determined by considering the class of obligations as a whole. A provision is recognized even if the likelihood of an outflow with respect to any one item included in the same class of obligations may be small.

Provisions are measured at the present value of the expenditures expected to be required to settle the obligation using a pre-tax that reflects current market assessments of the time value of money and the risks specific to the obligation. The increase in the provision due to passage of time is recognized as interest expense.

Revenue recognition

Revenue comprises the fair value of services and sales of goods in the ordinary course of the activities of Century 21 Surveyors Limited. Revenue is shown net of sales tax, returns, rebates, and discounts and other revenue reducing factors.

Revenue is recognized when it is probable that the economic benefits will flow to Century 21 Surveyors Limited, the amount can be measured reliably and specific criteria for each of the activities have been met.

Commission income and other services income are recognized in the period in which the services are rendered.

Interest income is recognized on a time-apportioned basis using the effective interest method.

Operating leases (as the lessee)

Leases in which a significant portion of the risks and rewards of ownership are retained by the lessor are classified as operating leases. Payments made under operating leases (net of any incentives received from the lessor) are charged to the income statement on a straight-line basis over the period of the lease.

2. FINANCIAL RISK MANAGEMENT

2.1 Financial risk factors

Century 21 Surveyors Limited's activities expose it to a variety of financial risks: market risk (including currency risk, fair value interest-rate risk, cash flow interest-rate risk and price risk), credit risk and liquidity risk. Century 21 Surveyors Limited's overall risk management programme focuses on the unpredictability of financial markets and seeks to minimize potential adverse effects on Century 21 Surveyors Limited's financial performance.

(a) Market risk

(i) Foreign currency risk

Century 21 Surveyors Limited is not exposed to significant foreign currency risk.

(ii) Price risk

Century 21 Surveyors Limited is not exposed to significant price risk.

(iii) Cash flow and fair value interest-rate risk

As Century 21 Surveyors Limited has no significant interest-bearing assets, Century 21 Surveyors Limited's income and operating cash flows are substantially independent of changes in market interest rates.

(b) Credit risk

Credit risk arises from cash and cash equivalents and credit exposures to customers. Century 21 Surveyors Limited has no significant concentrations of credit risk as Century 21 Surveyors Limited has a large number of customers. Services provided to customers are settled in cash or cheque payments.

(c) Liquidity risk

Prudent liquidity risk management implies maintaining sufficient cash and the availability of funding through an adequate amount of committed credit facilities. Due to the dynamic nature of the underlying businesses, Century 21 Surveyors Limited employs a prudent liquidity policy. Century 21 Surveyors Limited regularly reviews its major funding positions to ensure that it has adequate financial resources in meeting its financial obligations.

Century 21 Surveyors Limited's financial liabilities principally comprise trade and other payables and amounts due to related parties, all of which are expected to be settled within 1 year and are included in current liabilities. As at 31 March 2008, Century 21 Surveyors Limited did not have any borrowings or derivative financial liabilities.

2. FINANCIAL RISK MANAGEMENT (continued)

2.2 Capital risk management

Century 21 Surveyors Limited's objectives when managing capital are to safeguard its ability to continue as a going concern in order to provide returns for shareholders and benefits for other stakeholders and to maintain an optimal capital structure to reduce the cost of capital.

In order to maintain or adjust the capital structure, Century 21 Surveyors Limited may adjust the amount of dividends paid to shareholders, return capital to shareholders, issue new shares or sell assets to reduce debt. Century 21 Surveyors Limited is not subject to any externally imposed capital requirements. No changes were made in the objectives, policies or processes during the Relevant Periods.

2.3 Fair value estimation

The carrying value less impairment provision of trade receivables and payables are a reasonable approximation of their fair values.

3. CRITICAL ACCOUNTING ESTIMATES AND JUDGMENTS

Estimates and judgments are continually evaluated and are based on historical experience and other factors, including expectations of future events that are believed to be reasonable under the circumstances.

Century 21 Surveyors Limited makes estimates and assumptions concerning the future. The resulting accounting estimates will, by definition, seldom equal the related actual results. The estimates and assumptions that have a significant risk of causing a material adjustment to the carrying amounts of assets and liabilities within the next financial year are discussed below.

Estimated recoverability of trade and other receivables

Century 21 Surveyors Limited's management determines the provision for impairment of trade and other receivables based on ongoing assessment of the recoverability of the receivables. This assessment is based on the credit history of its customers and other debtors and current market conditions, and requires the use of judgments and estimates. Management reassesses the provision for impairment of trade and other receivables at each balance sheet date.

4. REVENUE AND SEGMENT INFORMATION

Revenue recognized during the Relevant Periods is as follows:

	Year ended	Year ended	Year ended
	31 March	31 March	31 March
	2006	2007	2008
	HK\$'000	HK\$'000	HK\$'000
Rendering of services	28,120	42,489	54,629

No business segment and geographical segment information has been presented as Century 21 Surveyors Limited operates in a single business and geographical segment during the Relevant Periods which is the provision of surveying and property agency services in Hong Kong.

5. OTHER INCOME

	Year ended 31 March 2006 <i>HK</i> \$'000	Year ended 31 March 2007 <i>HK</i> \$'000	Year ended 31 March 2008 <i>HK\$</i> '000
Consultancy fee income	465	_	_
Referral fee income	295	136	224
Bank interest income	1	9	6
Administrative fee income	_	461	_
Sundry income	142	310	674
	903	916	904

6. PROFIT BEFORE INCOME TAX

Profit before income tax is stated after charging:

	Year ended	Year ended	Year ended
	31 March	31 March	31 March
	2006	2007	2008
	HK\$'000	HK\$'000	HK\$'000
	22	0	7
Depreciation of owned assets	33	9	/
Auditors' remuneration	50	50	50
Operating lease payments in respect of			
rented premises	1,034	1,317	1,680
Provision for impairment of trade receivables	203	21	94

7. EMPLOYEE BENEFIT EXPENSES

	Year ended	Year ended	Year ended
	31 March	31 March	31 March
	2006	2007	2008
	HK\$'000	HK\$'000	HK\$'000
Salaries and allowances	5,153	4,747	4,579
Pension costs - defined contribution plan	298	238	255
Staff welfare and messing	7	10	6
Provision for annual leave	96		
	5,554	4,995	4,840

(a) Directors' emoluments

The remuneration of every director for the Relevant Periods is set out below:

Year ended 31 March 2008

			Employer's contribution	
		Salaries and	to pension	
Name of director	Fees	other benefits	scheme	Total
	HK\$'000	HK\$'000	HK\$'000	HK\$'000
Mr. Cheung Man Wai		206	2	208
Ms. Chan Shui Sheung, Ivy		356	12	368
Mr. Choi Hon Sun, Henry	_	217	10	227
I Agent Limited	_	_	_	_
•				
		779	24	803
:				

7. EMPLOYEE BENEFIT EXPENSES (continued)

(a) Directors' emoluments (continued)

Year ended 31 March 2007

			Employer's contribution	
		Salaries and	to pension	
Name of director	Fees	other benefits	scheme	Total
	HK\$'000	HK\$'000	HK\$'000	HK\$'000
Mr. Cheung Man Wai	_	180	9	189
Ms. Chan Shui Sheung, Ivy	_	357	12	369
Mr. Choi Hon Sun, Henry	_	186	9	195
I Agent Limited				
		723	30	753

Year ended 31 March 2006

			Employer's contribution	
		Salaries and	to pension	
Name of director	Fees	other benefits	scheme	Total
	HK\$'000	HK\$'000	HK\$'000	HK\$'000
Mr. Cheung Man Wai	_	171	8	179
Ms. Chan Shui Sheung, Ivy	_	326	12	338
Mr. Choi Hon Sun, Henry	_	211	10	221
Mr. Tang Hing Nin (resigned on 3 January				
2006)	_	110	_	110
I Agent Limited				
<u>-</u>	_	818	30	848

7. EMPLOYEE BENEFIT EXPENSES (continued)

(b) Five highest paid individuals

The five individuals whose emoluments were the highest in Century 21 Surveyors Limited for the years ended 31 March 2006, 2007 and 2008 include nil, one and nil director whose emoluments are reflected in the analysis presented above. The emoluments payable to the remaining five, four and five individuals for the years ended 31 March 2006, 2007 and 2008 are as follows:

	Year ended 31 March	Year ended 31 March	Year ended 31 March
	2006	2007	2008
	HK\$'000	HK\$'000	HK\$'000
Salaries, allowances and benefits in kind	2,564	1,970	3,495
Pension costs-defined	2,304	1,570	3,473
contribution plan	5	34	17
	2,569	2,004	3,512

The emoluments were below HK\$1,000,000.

8. INCOME TAX EXPENSE

Hong Kong profits tax has been provided at the rate of 17.5% on the estimated assessable profits arising in Hong Kong for the Relevant Periods.

	Year ended 31 March 2006 <i>HK</i> \$'000	Year ended 31 March 2007 <i>HK</i> \$'000	Year ended 31 March 2008 <i>HK</i> \$'000
Current income tax — Hong Kong profits tax — Under-provision in prior years	124	106 542	1,904
	124	648	1,904

8. INCOME TAX EXPENSE (continued)

The tax on the profit before income tax differs from the theoretical amount that would arise using the Hong Kong profits tax rate of 17.5% as follows:

	Year ended 31 March 2006 HK\$'000	Year ended 31 March 2007 HK\$'000	Year ended 31 March 2008 <i>HK\$</i> '000
Profit before income tax	2,097	839	10,882
Tax calculated at the Hong Kong profits tax rate Tax effect of:	367	147	1,904
— Income not subject to tax	_	(1)	(1)
— Non-deductible expenses	11	_	_
— Under-provision in prior years	_	542	
— Utilization of tax loss not previously			
recognized	(257)	_	_
— Depreciation allowance in excess of			
related depreciation	_	(40)	1
— Others	3		
Income tax expense	124	648	1,904

Deferred income tax

No deferred income tax liabilities or assets are recognized in the financial statements as the Company did not have material temporary difference arising between the tax bases of liabilities or assets and their carrying amounts as at 31 March 2006, 2007 and 2008.

9. EARNINGS PER SHARE

Earnings per share has not been presented as such information is not considered meaningful for the purpose of this report.

10. PROPERTY, PLANT AND EQUIPMENT

	Furniture,		
	fixtures and	Motor	
	office equipments	vehicle	Total
	HK\$'000	HK\$'000	HK\$'000
At 1 April 2005			
Cost	397	27	424
Accumulated depreciation	(357)	(22)	(379)
Net carrying amount	40	5	45
Year ended 31 March 2006			
Opening net carrying amount	40	5	45
Depreciation	(28)	(5)	(33)
Closing net carrying amount	12	<u> </u>	12
At 31 March 2006			
Cost	397	_	397
Accumulated depreciation	(385)		(385)
Net carrying amount	12		12
Year ended 31 March 2007			
Opening net carrying amount	12	_	12
Depreciation	(9)		(9)
Closing net carrying amount	3	<u> </u>	3
At 31 March 2007			
Cost	46	_	46
Accumulated depreciation	(43)		(43)
Net carrying amount	3	<u> </u>	3
Year ended 31 March 2008			
Opening net carrying amount	3	_	3
Additions	57	_	57
Depreciation	(7)		(7)
Closing net carrying amount	53	<u> </u>	53
At 31 March 2008			
Cost	103	_	103
Accumulated depreciation	(50)	<u> </u>	(50)
Net carrying amount	53		53

12.

11. FINANCIAL INSTRUMENTS BY CATEGORY

The accounting policies for financial instruments have been applied to the line items below:

Assets per balance sheets		As at 31 March 2006	As at 31 March 2007	As at 31 March 2008
Assets per butuite siteets	Note	HK\$'000	HK\$'000	HK\$'000
Loans and receivables				
Trade and other receivables	12	4,573	19,974	22,499
Amount due from a related party	13	1,993	2,814	3,477
Amounts due from related companies	13	446	172	72
Cash and cash equivalents	14	55	256	8,366
Total (maximum exposure to				
credit risk)	<u>.</u>	7,067	23,216	34,414
		As at	As at	As at
		31 March	31 March	31 March
Liabilities per balance sheets		2006	2007	2008
	Note	HK\$'000	HK\$'000	HK\$'000
Financial liabilities at amortized co	ost			
Bank overdrafts	15	160	_	_
Trade and other payables	16	5,239	18,552	19,988
Amounts due to directors	17	48	60	87
Amounts due to related companies	18	4,163	6,440	5,753
Total	<u>:</u>	9,610	25,052	25,828
TRADE AND OTHER RECEIVAB	SLES			
		As at	As at	As at
		31 March	31 March	31 March
		2006	2007	2008
		HK\$'000	HK\$'000	HK\$'000
Trade receivables		3,774	19,035	22,043
Less: provision for impairment of rec	ceivables	(203)	(21)	(115)
Trade receivables - net		3,571	19,014	21,928
Other receivables, prepayments and o	leposits	1,026	992	607
		4,597	20,006	22,535

12. TRADE AND OTHER RECEIVABLES (continued)

Services provided to customers are settled in cash or cheque payments. At the balance sheet dates, the ageing analysis of the trade receivables were as follows:

	As at	As at	As at
	31 March	31 March	31 March
	2006	2007	2008
	HK\$'000	HK\$'000	HK\$'000
0 - 30 days	2,452	5,678	2,354
31 - 60 days	268	2,077	2,712
61 - 90 days	4	1,308	2,126
Over 90 days	1,050	9,972	14,851
	3,774	19,035	22,043

The carrying amounts of the trade and other receivables are denominated in Hong Kong dollars.

Movements on the provision for impairment of trade receivables are as follows:

	As at	As at	As at
	31 March	31 March	31 March
	2006	2007	2008
	HK\$'000	HK\$'000	HK\$'000
At beginning of the year	_	203	21
Provision for receivable impairment	203	21	94
Unused amounts reversed		(203)	
At end of the year	203	21	115

The individually impaired trade receivables relate to customers that were in financial difficulties, in default or invoices in dispute and only a portion of the receivables is expected to be recovered. Century 21 Surveyors Limited does not hold any collateral or other credit enhancements over these balances.

The maximum exposure to credit risk at the reporting date is the carrying value of the trade receivables mentioned above.

13. AMOUNTS DUE FROM RELATED COMPANIES/A RELATED PARTY

	As at	As at	As at
	31 March	31 March	31 March
Name of related company/party	2006	2007	2008
	HK\$'000	HK\$'000	HK\$'000
Mr. Ng Kai Man	1,993	2,814	3,477
Century 21 Property Agency Limited	446	_	_
Century 21 Best Mortgage Limited		172	72
	2,439	2,986	3,549
	Year ended	Year ended	Year ended
Maximum amount outstanding during	31 March	31 March	31 March
the year:	2006	2007	2008
	HK\$'000	HK\$'000	HK\$'000
Mr. Ng Kai Man	1,993	2,814	5,550
Century 21 Property Agency Limited	1,946	446	_
Century 21 Best Mortgage Limited		172	172

The amounts due are unsecured, interest-free and have no fixed terms of repayment.

Mr. Ng Kai Man is the common beneficial owner of Century 21 Surveyors Limited, Century 21 Property Agency Limited and Century 21 Best Mortgage Limited.

14. CASH AND CASH EQUIVALENTS

	As at	As at	As at
	31 March	31 March	31 March
	2006	2007	2008
	HK\$'000	HK\$'000	HK\$'000
Cash at bank and in hand	55	256	8,366
Maximum exposure to credit risk	55	256	8,366

The carrying amounts of the cash and cash equivalents are denominated in Hong Kong dollars.

The bank balances are deposited with creditworthy banks with no recent history of default.

ACCOUNTANTS' REPORT ON CENTURY 21 SURVEYORS

15. BANK BORROWINGS

	As at	As at	As at
	31 March	31 March	31 March
	2006	2007	2008
	HK\$'000	HK\$'000	HK\$'000
Current			
Bank overdrafts	160	<u> </u>	

The bank overdrafts are denominated in Hong Kong dollars and bear interest at prevailing interest rate.

16. TRADE AND OTHER PAYABLES

	As at 31 March	As at 31 March	As at	
		2006	2007	
	HK\$'000	HK\$'000	HK\$'000	
Trade payables	4,248	17,746	19,858	
Other payables and accruals	1,101	896	239	
	5,349	18,642	20,097	

At the balance sheet dates, the ageing analysis of the trade payables were as follows:

	As at	As at	As at
	31 March	31 March	31 March
	2006	2007	2008
	HK\$'000	HK\$'000	HK\$'000
0 - 30 days	2,485	4,371	1,450
31 - 60 days	148	1,342	2,053
61 - 90 days	48	869	1,463
Over 90 days	1,567	11,164	14,892
	4,248	17,746	19,858

The carrying amounts of the trade and other payables are denominated in Hong Kong dollars.

17. AMOUNTS DUE TO DIRECTORS

The amounts due are unsecured, interest-free and have no fixed terms of repayment.

ACCOUNTANTS' REPORT ON CENTURY 21 SURVEYORS

18. AMOUNTS DUE TO RELATED COMPANIES

The amounts due are unsecured, interest-free and have no fixed terms of repayment.

19. SHARE CAPITAL

	As at 31 March 2006 HK\$'000	As at 31 March 2007 HK\$'000	As at 31 March 2008 <i>HK\$</i> '000
Authorized: 10,000 ordinary shares of HK\$1 each	10	10	10
Issued and fully paid: 100 ordinary shares of HK\$1 each			

20. OPERATING LEASE COMMITMENTS

At the balance sheet dates, the future aggregate minimum lease payments under non-cancellable operating leases in respect of rented premises are as follows:

	As at 31 March			As at 31 March
	2006	2007	2008	
	HK\$'000	HK\$'000	HK\$'000	
No later than one year	903	1,605	1,469	
Later than one year and no later than five years		1,337		
	903	2,942	1,469	

21. SIGNIFICANT RELATED PARTY TRANSACTIONS

In addition to the transactions and balances disclosed elsewhere in the Financial Information, Century 21 Surveyors Limited entered into the following significant related party transactions during the Relevant Periods:

	Year ended 31 March 2006 HK\$'000	Year ended 31 March 2007 HK\$'000	Year ended 31 March 2008 HK\$'000
Century 21 Hong Kong Limited (note (i)) Consultancy fee expenses Advertising expenses Training fees Service fees Commission expenses Referral fee income Administration fee income	(280) (6) (200) (34) (955) 290	(240) (6) (180) (36) (134) 56 43	(240) (12) (180) (36) (4) 103
Richway Properties Group Limited (note (i)) Motor vehicles expenses Commission expenses	(40) (150)		
Century 21 Best Mortgage Limited (note (i)) Referral fee income Administration fee income	6	75 376	121
Century 21 Property Agency Limited (note (ii)) Referral expenses Commission expenses Service fees	(22)	(1,721) (450)	(851)
China Perfect Limited (note (i)) Commission expenses	(200)		
Empire Base Limited (note (i)) Commission expenses	(250)		
Precheer Limited (note (i)) Commission expenses	(250)		
Grand Rich Resources Limited (note (i)) Commission expenses	(3,300)		
Pacific Pointer Limited (note (iii)) Commission expenses	(300)		
Year-end balance with related parties Non-trade balance due from related companies Non-trade balance due to related companies Non-trade balance due from a related party Trade balance due from a related company Trade balance due to related companies Trade balance due to directors	446 1,993 — (4,163) (48)	(2,067) 2,814 172 (4,373) (60)	(2,941) 3,477 72 (2,812) (87)
Compensation to key management personnel Short-term employee benefits Post-employment benefits	818 30 848	723 30 753	779 24 803

APPENDIX VII

ACCOUNTANTS' REPORT ON CENTURY 21 SURVEYORS

21. SIGNIFICANT RELATED PARTY TRANSACTIONS (continued)

Notes:

- (i) Mr. Ng Kai Man is the common beneficial owner of Century 21 Surveyors Limited and these related companies.
- (ii) Real Clever Profits Limited is the common shareholder of Century 21 Surveyors Limited and Century 21 Property Agency Limited. I Agent Limited is the common director of Century 21 Surveyors Limited and Century 21 Property Agency Limited.
- (iii) Pacific Pointer Limited is a shareholder of Century 21 Surveyors Limited.

II. SUBSEQUENT EVENTS

Save as disclosed in the Financial Information, there were no significant events subsequent to 31 March 2008.

III. SUBSEQUENT FINANCIAL STATEMENTS

No audited financial statements of Century 21 Surveyors Limited have been prepared in respect of any period subsequent to 31 March 2008.

Yours faithfully, **HLB Hodgson Impey Cheng** *Chartered Accountants Certified Public Accountants* Hong Kong

APPENDIX VIII

ACCOUNTANTS' REPORT ON CENTURY 21 MACAU

The following is the text of a report, prepared for the sole purpose of inclusion in this circular, received from the independent reporting accountants, HLB Hodgson Impey Cheng, Chartered Accountants, Certified Public Accountants, Hong Kong.



Chartered Accountants
Certified Public Accountants

31/F, Gloucester Tower The Landmark 11 Pedder Street Central Hong Kong

28 June 2008

The board of directors GFT Holdings Limited Unit 707, Tower II, Admiralty Centre 18 Harcourt Road Hong Kong

Dear Sirs.

We set out below our report on the financial information (the "Financial Information") regarding Century 21 Limited for the period from 11 August 2005 (date of incorporation) to 31 March 2006 and the years ended 31 March 2007 and 2008 (the "Relevant Periods"), for inclusion in the circular dated 28 June 2008 (the "Circular") issued by GFT Holdings Limited (the "Company") in connection with, *inter alia*, the very substantial acquisition and connected transaction whereby Kingbox Investments Limited (a wholly-owned subsidiary of the Company) conditionally agreed to acquire the entire equity interests in Century 21 Limited.

Century 21 Limited is a limited liability company incorporated in Macau on 11 August 2005 with an authorized share capital of MOP 30,000 comprising 2 shares. The registered office of Century 21 Limited is situated at Avenida da Praia Grande, No. 815, Edificio Centro Comercial Talento, 4 Andar, Macau. As at the date of this report, the issued share capital of Century 21 Limited amounted to MOP 30,000 comprising 2 shares, which were held as to 1 share by Mr. Ng Kai Man amounted to MOP 10,000 and as to 1 share by Century 21 Hong Kong Limited amounted to MOP 20,000. Century 21 Limited has not commenced operations since its date of incorporation to 31 March 2008, and its sole asset at 31 March 2006, 2007 and 2008 represented cash balance of MOP 30,000.

No audited financial statements have been prepared for Century 21 Limited up to the date of this report as it was incorporated in a jurisdiction where there were no statutory audit requirements.

The income statements, cash flow statements and statements of changes in equity of Century 21 Limited for each of the Relevant Periods and the balance sheets of Century 21 Limited as at 31 March 2006, 2007 and 2008 as set out in this report have been prepared based on the management accounts of Century 21 Limited (the "Underlying Financial Statements") for the Relevant Periods for the purpose of preparing our report for inclusion in the Circular.

For the purpose of this report, we have examined and carried out independent audit procedures on the Financial Information for the Relevant Periods in accordance with Hong Kong Standards on Auditing issued by the Hong Kong Institute of Certified Public Accountants ("HKICPA"), and have carried out such additional procedures as we consider necessary in accordance with Auditing Guideline 3.340 "Prospectuses and the Reporting Accountant" issued by the HKICPA.

No adjustments to the Underlying Financial Statements have been considered necessary in preparing the Financial Information for the purpose of this report.

The Underlying Financial Statements are the responsibility of the directors of Century 21 Limited who approved their issue. The directors of the Company are responsible for the contents of the Circular in which this report is included. It is our responsibility to compile the Financial Information from the Underlying Financial Statements, to form an independent opinion on the Financial Information and to report our opinion to you.

In our opinion, the Financial Information gives, for the purpose of this report, a true and fair view of the balance sheets of Century 21 Limited as at 31 March 2006, 2007 and 2008 and of the results and cash flows of Century 21 Limited for each of the Relevant Periods.

I. FINANCIAL INFORMATION

Income statements

	Period from 11 August 2005 (date of incorporation) to 31 March 2006 HK\$'000 (Audited)	Year ended 31 March 2007 HK\$'000 (Audited)	Year ended 31 March 2008 HK\$'000 (Audited)
Revenue	_		_
Expenses			
Results for the financial year			

APPENDIX VIII

ACCOUNTANTS' REPORT ON CENTURY 21 MACAU

Balance sheets

	Note	As at 31 March 2006 HK\$'000 (Audited)	As at 31 March 2007 HK\$'000 (Audited)	As at 31 March 2008 HK\$'000 (Audited)
Current assets Cash on hand		30	30	30
Capital Share capital	7	30	30	30

Statements of changes in equity

	Share capital HK\$'000	Retained earnings HK\$'000	Total equity HK\$'000
Issue of shares	30		30
Balance at 31 March 2006, 2007 and 2008	30		30

ACCOUNTANTS' REPORT ON CENTURY 21 MACAU

Cash flow statements

	Period from 11 August 2005 (date of incorporation) to 31 March 2006 HK\$'000 (Audited)	Year ended 31 March 2007 HK\$'000 (Audited)	Year ended 31 March 2008 HK\$'000 (Audited)
Results for the financial year	_	_	_
Cash flows from financing activities Issue of shares	30		
Net movement of cash and cash equivalents Cash and cash equivalents at beginning of the financial year	30	30	30
Cash and cash equivalents at end of the financial year	30	30	30
Analysis of balances cash and cash equivalents Cash on hand	30	30	30

NOTES TO THE FINANCIAL INFORMATION

1. SUMMARY OF SIGNIFICANT ACCOUNTING POLICIES

The principal accounting policies applied in the preparation of these financial statements are set out below. These policies have been consistently applied to all the financial years presented, unless otherwise stated.

Basis of preparation

The financial statements have been prepared in accordance with Hong Kong Financial Reporting Standards ("HKFRS") issued by the Hong Kong Institute of Certified Public Accountants and the disclosure requirements of the Hong Kong Companies Ordinance and the Rules Governing the Listing of Securities on The Stock Exchange of Hong Kong Limited. The financial statements have been prepared under the historical cost convention.

The preparation of financial statements in conformity with HKFRS requires the use of certain critical accounting estimates. It also requires management to exercise its judgment in the process of applying Century 21 Limited's accounting policies. The areas involving a higher degree of judgment or complexity, or areas where assumptions and estimates are significant to the financial statements, are disclosed in note 3.

Cash and cash equivalents

Cash and cash equivalents include cash in hand, deposits held at call with banks and other short-term highly liquid investments with original maturities of three months or less, and bank overdrafts. Bank overdrafts are shown within borrowings in current liabilities on the balance sheet.

Share capital

Ordinary shares are classified as equity.

2. FINANCIAL RISK MANAGEMENT

2.1 Financial risk factors

Century 21 Limited's activities expose it to a variety of financial risks: market risk (including currency risk, fair value interest-rate risk, cash flow interest-rate risk and price risk), credit risk and liquidity risk. Century 21 Limited's overall risk management programme focuses on the unpredictability of financial markets and seeks to minimize potential adverse effects on Century 21 Limited's financial performance.

(a) Market risk

(i) Foreign currency risk

Century 21 Limited is not exposed to significant foreign currency risk.

(ii) Price risk

Century 21 Limited is not exposed to significant price risk.

(iii) Cash flow and fair value interest-rate risk

Century 21 Limited is not exposed to significant cash flow and fair value interestrate risk

2. FINANCIAL RISK MANAGEMENT (continued)

2.1 Financial risk factors (continued)

(b) Credit risk

Century 21 Limited is not exposed to significant credit risk.

(c) Liquidity risk

Prudent liquidity risk management implies maintaining sufficient cash and the availability of funding through an adequate amount of committed credit facilities. Due to the dynamic nature of the underlying businesses, Century 21 Limited employs a prudent liquidity policy. Century 21 Limited regularly reviews its major funding positions to ensure that it has adequate financial resources in meeting its financial obligations.

As at 31 March 2008, Century 21 Limited did not have any liabilities.

2.2 Capital risk management

Century 21 Limited's objectives when managing capital are to safeguard its ability to continue as a going concern in order to provide returns for shareholders and benefits for other stakeholders and to maintain an optimal capital structure to reduce the cost of capital.

In order to maintain or adjust the capital structure, Century 21 Limited may adjust the amount of dividends paid to shareholders, return capital to shareholders, issue new shares or sell assets to reduce debt. Century 21 Limited is not subject to any externally imposed capital requirements. No changes were made in the objectives, policies or processes during the Relevant Periods.

3. CRITICAL ACCOUNTING ESTIMATES AND JUDGMENTS

Estimates and judgments are continually evaluated and are based on historical experience and other factors, including expectations of future events that are believed to be reasonable under the circumstances.

Century 21 Limited makes estimates and assumptions concerning the future. The resulting accounting estimates will, by definition, seldom equal the related actual results. There are no estimates and assumptions that have a significant risk of causing a material adjustment to the carrying amounts of assets and liabilities within the next financial year.

4. REVENUE AND SEGMENT INFORMATION

Century 21 Limited has not commenced operations since its date of incorporation to 31 March 2008.

5. RESULTS FOR THE FINANCIAL YEAR

Results for the financial year are stated after charging:

		Period from
		11 August
		2005
		(date of
Year ended	Year ended	incorporation)
31 March	31 March	to 31 March
2008	2007	2006
HK\$'000	HK\$'000	HK\$'000
_	_	
_	_	

6. EARNINGS PER SHARE

Auditors' remuneration Directors' remuneration

Earnings per share has not been presented as such information is not considered meaningful for the purpose of this report.

7. SHARE CAPITAL

	As at	As at	As at
	31 March	31 March	31 March
	2006	2007	2008
	HK\$'000	HK\$'000	HK\$'000
Authorized, issued and fully paid:			
MOP 30,000 comprising 2 shares	30	30	30

II. SUBSEQUENT EVENTS

Save as disclosed in the Financial Information, there were no significant events subsequent to 31 March 2008.

III. SUBSEQUENT FINANCIAL STATEMENTS

No audited financial statements of Century 21 Limited have been prepared in respect of any period subsequent to 31 March 2008.

Yours faithfully, **HLB Hodgson Impey Cheng** *Chartered Accountants Certified Public Accountants* Hong Kong

A. UNAUDITED PRO FORMA CONSOLIDATED FINANCIAL INFORMATION

Introduction to the unaudited Pro Forma Financial Information of the Enlarged Group

On 30 April 2008, Kingbox and the Company entered into the Agreement with the Vendor, pursuant to which Kingbox conditionally agreed to acquire and the Vendor conditionally agreed to sell the equity interests in the Targets for a total consideration of HK\$430,000,000 satisfied by cash of HK\$200,000,000, by the issue of the Promissory Note of HK\$100,000,000, and by the issue of the Vendor CN of HK\$130,000,000 (the "Acquisition").

The unaudited pro forma consolidated income statement and cash flow statement of the Enlarged Group are prepared based on (i) the audited consolidated income statement and cash flow statement of the Group for the year ended 31 December 2007 extracted from published annual report of the Group as of 31 December 2007 as set out in the Appendix I to this Circular; (ii) the audited income statement of Consecutive Profits for the year ended 31 March 2008 as set out in Appendix II to this Circular; (iii) the audited income statement of Century Profit for the year ended 31 March 2008 as set out in Appendix II to this circular; (iv) the audited income statement and cash flow statement of Century 21 HK for the year ended 31 March 2008 as set out in Appendix V to this Circular; (v) the audited income statement and cash flow statement of Century 21 Macau for the year ended 31 March 2008 as set out in Appendix VIII to this Circular; (vi) the audited income statement of Real Clever for the year ended 31 March 2008 as set out in Appendix III to this Circular; (vii) the audited income statement of Pacific Pointer for the year ended 31 March 2008 as set out in Appendix IV to this Circular; (viii) the audited income statement and cash flow statement of Century 21 Property Agency for the year ended 31 March 2008 as set out in Appendix VI to this Circular; (ix) the audited income statement and cash flow statement of Century 21 Surveyors for the year ended 31 March 2008 as set out in Appendix VII to this Circular, assuming that the Acquisition had been completed on 1 January 2007.

The unaudited pro forma consolidated balance sheet of the Enlarged Group is prepared based on (i) the audited consolidated balance sheet of the Group as at 31 December 2007 extracted from published annual report of the Group as of 31 December 2007 as set out in the Appendix I to this Circular; (ii) the audited balance sheet of Consecutive Profits as at 31 March 2008 as set out in Appendix II to this Circular; (iii) the audited balance sheet of Century Profit as at 31 March 2008 as set out in Appendix II to this Circular; (iv) the audited balance sheet of Century 21 HK as at 31 March 2008 as set out in Appendix V to this Circular; (v) the audited balance sheet of Century 21 Macau as at 31 March 2008 as set out in Appendix VIII to this Circular; (vi) the audited balance sheet of Real Clever as at 31 March 2008 as set out in Appendix III to this Circular; (vii) the audited balance sheet of Pacific Pointer as at 31 March 2008 as set out in Appendix IV to this Circular; (viii) the audited balance sheet of Century 21 Property Agency as at 31 March 2008 as set out in Appendix VII to this Circular; (ix) the audited balance sheet of Century 21 Surveyors as at 31 March 2008 as set out in Appendix VII to this Circular, assuming that the Acquisition had been completed on 31 December 2007.

The unaudited pro forma financial information is prepared to provide information on the Enlarged Group as a result of completion of the Acquisition. As it is prepared for illustrative purposes only, it does not purport to represent what the results or financial position of the Enlarged Group will be on the completion of Acquisition.

1. Unaudited Pro Forma Income Statement of the Enlarged Group

	The Group for the year ended December 2007 HK\$'000	Consecutive Profits for the year ended 31 March 2008 HK\$^000	Century Profit for the year ended 31 March 2008 HK\$'000	Century 21 HK for the year ended 31 March 2008 HK\$'000	•	Real Clever for the year ended 31 March 2008 HK\$'000	Pacific Pointer for the year ended 31 March 2008 HK\$'000	Century 21 Property Agency for the year ended 31 March 2008 HK\$'000	Century 21 Surveyors for the year ended 31 March 2008 HK\$'000	Interest expenses HK\$'000 (Note 1)	Elimination of inter- companies transaction HK\$'000 (Note 2)	Total HK\$'000
Revenue	132,987	-	-	5,856	-	-	-	28,435	54,629		(1,188)	220,719
Cost of sales	(129,977)											(129,977)
Gross profit	3,010	_	_	5,856	_	_	_	28,435	54,629			90,742
Other income	2,061	_	_	3,522	_	_	_	492	904		(398)	6,581
Distribution cost	(3,379)	_	_	_	_	_	_	_	_			(3,379)
Administrative expenses	(21,985)	_	_	_	_	_	_	_	_			(21,985)
Operating expenses Loss on assignment of an amount due from	-	-	-	(6,921)	-	-	-	(17,174)	(44,651)		1,586	(67,160)
a subsidiary upon disposal	(68,559)	_	_	_	_	_	_	_	_			(68,559)
Other expenses Gain on disposal of	(5,420)	-	-	-	-	-	-	-	-			(5,420)
subsidiaries	20,413											20,413
(Loss)/Profit from operations	(73,859)	_	_	2,457	_	_	_	11,753	10,882			(48,767)
Finance costs	(940)							(111)		(11,575)		(12,626)
(Loss)/Profit before												
income tax	(74,799)	_	_	2,457	_	_	-	11,642	10,882			(61,393)
Income tax expenses	(171)			(433)				(2,001)	(1,904)			(4,509)
(Loss)/Profit for the year	(74,970)			2,024				9,641	8,978			(65,902)
Attributable to:												
Equity holders of the Company Minority interests	(73,579)			2,024				9,641	8,978 			(64,511) (1,391)
	(74,970)	_	_	2,024	_	_	_	9,641	8,978			(65,902)

Notes:

- (1) This represents pro forma adjustment for interest expenses payable for the Promissory Note at 3% per annum and the Vendor CN at effective interest rate at 7.75% per annum.
- (2) This represents pro forma adjustment for elimination of inter-companies transactions of the Target Group.

2. Unaudited Pro Forma Balance Sheet of the Enlarged Group

		The Group as at 1 December 2007 HK\$'000	Consecutive Profits as at 31 March 2008 HK\$'000	Century Profit as at 31 March 2008 HK\$'000	Century 21 HK as at 31 March 2008 HK\$'000	Century 21 Macau as at 31 March 2008 HK\$'000	Real Clever as at 31 March 2008 HK\$'000	Pacific Pointer as at 31 March 2008 HK\$'000	Property Agency as at 31 March 2008 HK\$'000	as at 31 March	Consideration payable for the Acquisition HK\$'000 (Note 1)	Goodwill arising from the Acquisition HK\$'000 (Note 2)	Interest expenses HK\$'000 (Note 3)	Elimination of inter- company balances HK\$'000 (Note 4)	Total HK\$'000
Prop Goo Inter	-current assets erty, plant and equipment dwill rest in subsidiaries erred tax assets	155	3,201	- - 485	17 — 20 147	- - -	- - -	- - -	532	53	430,000	408,466 (433,706)			757 408,466 — 147
Dele	niou da disolis	155	3,201	485	184				532	53					409,370
Fina th Trad Amo Amo	rent assets ncial assets at fair value rough profit or loss e and other receivables ount due from a director, the Ven ount due from related companies recoverable k balances and cash	11,339 15,546 dor — 231 235,437 262,553	(3,686) 485 — — — — —(3,201)	- - - - - -	938 1,142 3,191 — 3,377 8,648			800	7,652 5,970 3,020 — 1,121 —	22,535 3,477 72 — 8,366 34,450	(200,000)		(5,600)	(6,496)	11,339 46,671 7,703 272 231 42,731
Trad Amo Amo Bank Pron Obli Inco	rent liabilities le and other payables bunt due to related companies bunt due to related parties k borrowing nissory notes payable gation under finance lease me tax payables current assets/(liabilities)	15,074 		485 	2,599 5 388 2,992 5,656		- - - - - - - - -		1,047 672 325 2,000 - 2,448 6,492 11,271	20,097 5,753 87 — 1,799 27,736 6,714	100,000			(6,496)	38,817 414 412 2,000 100,000 5 4,635 146,283 (37,336)
Non- Con-	assets less current liabilities -current liability vertible notes assets	247,634	 		5,840			800	11,803	6,767	110,649		5,975		372,034 116,624 255,410
Shar	ital and reserves re capital erves	156,456 91,178			3,880 1,960	30		800	11,803	6,767	19,351	(3,910) (21,330)	(11,575)		156,456 98,954
	ity attributable to uity holders of the parent	247,634	_		5,840	30		800	11,803	6,767					255,410

UNAUDITED PRO FORMA FINANCIAL INFORMATION OF THE ENLARGED GROUP

2. Unaudited Pro Forma Balance Sheet of the Enlarged Group (continued)

Notes:

- (1) This pro forma adjustment represents the Consideration of HK\$430,000,000 payable by the Group for acquiring the equity interests in the Targets. The Consideration is satisfied by cash of HK\$200,000,000, by the issue of Promissory Note of HK\$100,000,000, and by the issue of Vendor CN of HK\$130,000,000. The pro forma adjustment for Vendor CN represented the liability and equity components of the Vendor CN as if it was issued on 1 January 2007. The estimated fair value of the liability component of Vendor CN is approximately HK\$110,649,000 determined using the effective interest method. The estimated fair value of the equity component is approximately HK\$19,351,000. Since this pro forma financial information is prepared solely for illustrative purpose of the effect of the aggregated financial position and the results and cash flows of the Enlarged Group on the Acquisition as if the Acquisition was completed on 1 January 2007, the proposed adjustment to the consideration, details as set out in page 15 to this circular, was not reflected in the unaudited pro forma balance sheet of the Enlarged Group in this respect.
- (2) For the Acquisition of the equity interests in the Targets satisfied by the Consideration of HK\$430,000,000, this pro forma adjustment represents the goodwill arose thereof. On Completion, the Consideration is subject to adjustment and the fiar values of the Consideration and the net identifiable assets and liabilities of the Targets will have to be reassessed. As a result of the reassessment, the amount of goodwill may be different from that presented in the unaudited pro forma balance sheet of the Enlarged Group.
- (3) This represents pro forma adjustment for interest expenses payable for the Promissory Note at 3% per annum and the Vendor CN at effective interest rate at 7.75% per annum.
- (4) This represents pro forma adjustment for elimination of inter-companies balances of the Target Group.

3. Unaudited Pro Forma Cash Flow Statement of the Enlarged Group

Control Cont		The Group for the year ended 31 December 2007 HK\$'000	Consecutive Profits for the year ended 31 March 2008 HK\$'000	Century Profit for the year ended 31 March 2008 HK\$'000	Century 21 HK for the year ended 31 March 2008 HK\$'000	Century 21 Macau for the year ended 31 March 2008 HK\$'000	Real Clever for the year ended 31 March 2008 HK\$'000	Pacific Pointer for the year ended 31 March 2008 HK\$'000	Century 21 Property Agency for the year ended 31 March 2008 HK\$'000	Century 21 Surveyors for the year ended 31 March 2008 HK\$'000	Consideration payable for the Acquisition HK\$'000 (Note 1)	Interest expenses HK\$'000 (Note 2)	Elimination of inter- companies balances HK\$'000 (Note 3)	Total HK\$'000
Department 1901 334 155 2 3 4 3 1 1 1 1 1 1 1 1 1		(74.700)			2.457				11.742	10.002		(11 575)		((1.202)
Impliance has popular 4,00 4,00 5 5 5 5 5 5 5 5 5		(14,199)	_	_	2,437	_	_	_	11,042	10,882		(11,373)		(01,393)
Lises a superment of a mountable from a subdisting workpool of people, when the part of			_	_	354	-	_	-	115	7				
Equity settle datase based transcrients 2,282		4,201	_	_	_	_		_	_	_				7,201
Loss of disposal of reports, plant and upstrant			_	_	_	=	-	=	-	-				
Gain on dispositantes (2014) (2014) Sentitivation of perputal taxes promests 65		2,202	_	_	_	_	_	_	_	_				2,202
Americanical of propulal lease popurests 63			_	_	_	-	-	-	13	-				
Finance on			_	_	_	_	_	_	_	_				
Operating loss)sprolit before working copial charges (18,614)	Finance cost	940	-	-	-	-	-	-				11,575		12,626
capital changes (0.85.74) — 2.811 — — 1.18.71 (0.883 6.89) 10.700	Interest income	(1,470)							(10)	(6)				(1,486)
Increase in intrectories (2,289) (2,289)	1 0 1 1													
Increase in financial assets at fair value	1		_	_	2,811	_	_	_	11,871	10,883				
(Increase) (Decrease) in trade and other receivables 3,285														(2,207)
other receivables 3,285		(11,339)	_	_	-	_	-	_	-	_				(11,339)
the Vendor	'	3,285	_	_	692	_	_	_	(3,214)	(2,529)				(1,766)
Case Decrease in amount due from related companies					(1.149)									(1.149)
from related companies		_	_	_	(1,142)	_	_	_	_	_				(1,142)
other payables 1,082 — 124 — — (213) 1,455 2,448 (Decrease) [Increase in amount due to related companies — — — 99 — — 57 (1,561) 1,485 (28) Decrease in amount due to a director, the Vendor — — — — — — — — — — — — — — — — — — — — — — — — — — — — — — — — — — — — — — — — — — — — — — — — — — — — — — — — — — — — — — — — — — — — — — — — — — — —	from related companies	_	_	_	1,365	_	-	_	-	100			(1,485)	(20)
Contract of the companies		1.082	_	_	124	_	_	_	(213)	1.455				2.448
Decrease in amount due to a director, the Vendor	(Decrease)/Increase in amount due to	-,												
a director, the Vendor		-	_	-	(9)	_	-	-	57	(1,561)			1,485	(28)
related parties		_	_	_	(625)	_	_	_	_	_				(625)
Cash (used in)/generated from operations (27,935) -									1	27				20
Net cash from/(used in) operating activities (27,821) - - 3,216 - - - 8,502 8,375 (7,842) Net cash from/(used in) operating activities (27,821) - - 3,077 - - - 8,502 7,950 (8,292) Cash flows from investing activities (27,821) - - 3,077 - - - 8,502 7,950 (8,292) Cash flows from investing activities (27,821) - - - 3,077 - - - 8,502 7,950 (8,292) Cash flows from investing activities (4,279) - - - - - - 10 6 1,486 Purchase of property, plant and equipment (44) - - (3) - - - (493) (57) (57) Peposit paid for acquisition of property, plant and equipment (2,657) - - - - - - (2,657) Proceed from disposal of property, plant and equipment - - - - - - 25 - 25 Net cash outflow from disposal of subsidiaries (4,279) - - - - - - - (199,369) Repayment to related companies - - - - - - - - -	related parties													28
Net cash from/(used in) operating activities (27,821)	, , ,	(27.025)			2.01/				0.500	0.275				(7.040)
Net cash from/(used in) operating activities (27,821)			_	_		_	_	_	8,302					
activities (27,821) - 3,077 - - 8,502 7,950 (8,292) Cash flows from investing activities Interest received 1,470 - - - 10 6 1,486 Purchase of property, plant and equipment equipment (44) - - (3) - - (493) (57) (597) Deposit paid for acquisition of property, plant and equipment (2,657) - - - - (2,657) Proceed from disposal of property, plant and equipment - - - - - - - - 2,57 Proceed from disposal of property, plant and equipment - - - - - - - 2,5 - 2,5 Net cash outflow from disposal of property, plant and equipment or disposal of property, plant and equipment	•													
Cash flows from investing activities Interest received 1,470 0 10 6 1,486 Purchase of property, plant and equipment (44) (3) (493) (57) (597) Deposit paid for acquisition of property, plant and equipment (2,657) (2,657) Proceed from disposal of property, plant and equipment 25 - 25 Net cash outflow from disposal of subsidiaries (4,279) 25 - (4,279) Net cash outflow from acquisition of subsidiaries (4,279) (199,369) (199,369) Repayment to related companies 874 (874) -		(27,821)	_	_	3,077	_	_	_	8,502	7,950				(8,292)
Interest received 1,470														
Purchase of property, plant and equipment (44)		1.470	_	_	_	_	_	_	10	6				1,486
Deposit paid for acquisition of property, plant and equipment (2,657) - - - - - - - - -	Purchase of property, plant and													
property, plant and equipment (2,657)		(44)	_	_	(3)	-	-	-	(493)	(57)				(597)
plant and equipment	property, plant and equipment	(2,657)	_	_	_	_	_	-	_	_				(2,657)
Net cash outflow from disposal of subsidiaries (4,279)									ne ne					ne ne
subsidiaries (4,279) - - - - - (4,279) Net cash outflow from acquisition of subsidiaries - - - - - - - 1(199,369) (199,369) Repayment to related companies - - - - 874 - - Net cash generated from/(used in)		_	_	_	_	_	_	_	23	_				23
subsidiaries — — — — — — (199,369) (199,369) Repayment to related companies — — — — — 874 (874) — Net cash generated from/(used in) — — — — — — — — — — — — — — — — — — —	subsidiaries	(4,279)	_	_	_	-	-	-	-	-				(4,279)
Repayment to related companies — 874 (874) — Net cash generated from/(used in) — — 874 — —		_	_	_	_	_	_	_	_	_	(199.369)			(199,369)
											(/,00/)		(874)	
	Net cash generated from/(used in)													
		(5,510)			(3)				(458)	823				(205,391)

3. Unaudited Pro Forma Cash Flow Statement of the Enlarged Group (continued)

3	The Group for the year ended 11 December 2007 HK\$'000	Consecutive Profits for the year ended 31 March 2008 HK\$'000	Century Profit for the year ended 31 March 2008 HK\$'000	Century 21 HK for the year ended 31 March 2008 HK\$'000	Century 21 Macau for the year ended 31 March 2008 HK\$'000	Real Clever for the year ended 31 March 2008 HK\$'000	Pacific Pointer for the year ended 31 March 2008 HK\$'000	Century 21 Property Agency for the year ended 31 March 2008 HK\$'000	Century 21 Surveyors for the year ended 31 March 2008 HK\$'000	Consideration payable for the Acquisition HK\$'000 (Note 1)	Interest expenses HK\$'000 (Note 2)	Elimination of inter- companies balances HK\$'000 (Note 3)	Total HK\$'000
Cash flows from financing activities													
Net proceeds from Issue of new shares Issue of shares on exercise of	221,319	=	=	=	=	=	=	=	-				221,319
share options	4,632	-	_	-	-	_	_	_	_				4,632
Proceeds from issue of convertible notes	34,000	_	_	-	-	-	_	-	_				34,000
Shares issue expenses	(6,595)	-	-	-	-	-	-	-	-				(6,595)
Interest paid	(314)	-	-	-	-	-	-	(111)	-		(5,600)		(6,025)
Proceeds from new interest-bearing													
borrowings	9,200	-	-	-	_	_	-	2,000	_				11,200
Repayment of borrowings	-	-	-	-	-	-	-	(2,000)	-				(2,000)
Interest element paid on													
obligations under finance leases	(94)	-	_	-	_	-	_	-	-				(94)
Repayment of obligation under													
finance lease	(587)	-	_	(12)	_	-	_	-	_				(599)
Advance from a director, the Vendor	_	-	_	-	_	-	_	1,928	2,310				4,238
Repayment to a director, the Vendor	_	-	_	-	_	-	_	(7,996)	(2,973)				(10,969)
Advances from related companies	_	_	_	-	_	_	_	727	_			(627)	100
Repayment to related companies	_	_	_	-	_	_	_	(1,501)	_			1,501	-
Net cash generated from/(used in) financing activities	261,561			(12)				(6,953)	(663)				249,207
Net increase in cash and cash equivalents	228,230	-	-	3,062	-	-	-	1,091	8,110				35,524
Cash and cash equivalents at beginning of year	7,207			315	30			30	256	(631)			7,207
Cash and cash equivalents at end of year	235,437			3,377	30			1,121	8,366				42,731

Notes:

- (1) This pro forma adjustment represents the Consideration of HK\$430,000,000 payable by the Group for acquiring the equity interests in the Targets in which HK\$200,000,000 satisfied by cash. The net cash outflow for acquisition of the Targets of approximately HK\$199,369,000 was netted off the cash retained in the Targets as at 1 January 2007 as if the Acquisition had been completed on 1 January 2007.
- (2) This represents pro forma adjustment for interest expenses payable for the Promissory Note at 3% per annum and the Vendor CN at effective interest rate at 7.75% per annum.
- (3) This represents pro forma adjustment for elimination of inter-companies balances of the Target Group.

B. LETTER ON UNAUDITED PRO FORMA FINANCIAL INFORMATION OF THE ENLARGED GROUP

The following is the text of the report, prepared for the purpose of incorporation in this circular, from Grant Thornton in respect of the pro forma financial information of the Enlarged Group as set out in this appendix:



Member of Grant Thornton International Ltd

The Board of Directors GFT Holdings Limited Unit 707, Tower II, Admiralty Centre 18 Harcourt Road Hong Kong

Dear Sirs,

We report on the unaudited pro forma financial information of GFT Holdings Limited (the "Company") and its subsidiaries (hereinafter collectively referred to as the "Group") ("the Unaudited Pro Forma Financial Information") to the circular dated 28 June 2008 (the "Circular") in connection with the very substantial acquisitions and connected transactions relating to the proposed acquisition of equity interests in (i) Consecutive Profits Limited, (ii) Pacific Pointer Limited, (iii) Real Clever Profits Limited, (iv) Century 21 Hong Kong Limited, and (v) Century 21 Limited (the "Acquisition"), which has been prepared by the directors of the Company, for illustrative purposes solely to provide information about the Acquisition might have affected the financial information presented, for inclusion as Appendix IX to the Circular.

The basis of preparation of the Unaudited Pro Forma Financial Information is set out on pages 301 to 306 to the Circular.

Responsibilities

It is the responsibility solely of the directors to prepare the Unaudited Pro Forma Financial Information in accordance with Paragraph 29 of Chapter 4 of the Rules Governing the Listing of Securities on The Stock Exchange of Hong Kong Limited (the "Listing Rules") and with reference to Accounting Guideline 7 "Preparation of Pro Forma Financial Information for inclusion in Investment Circulars" issued by the Hong Kong Institute of Certified Public Accountants ("HKICPA").

UNAUDITED PRO FORMA FINANCIAL INFORMATION OF THE ENLARGED GROUP

It is our responsibility to form an opinion, as required by paragraph 29 (7) of Chapter 4 of the Listing Rules, on the Unaudited Pro Forma Financial Information and to report our opinion to you. We do not accept any responsibility for any reports previously given by us on any financial information used in the compilation of the Unaudited Pro Forma Financial Information beyond that owed to those to whom those reports were addressed by us at the dates of their issue.

Basis of opinion

We conducted our work in accordance with Hong Kong Standard on Investment Circular Reporting Engagements ("HKSIR") 300 "Accountants' Reports on Pro Forma Financial Information in Investment Circulars" issued by the HKICPA. Our work consisted primarily of comparing the unadjusted financial information with the source documents, considering the evidence supporting the adjustments and discussing the unaudited pro forma financial information with the directors of the Company. The engagement did not involve independent examination of any of the underlying financial information.

Our work does not constitute an audit or review made in accordance with Hong Kong Standards on Auditing or Hong Kong Standards on Review Engagements or Hong Kong Standards on Assurance Engagements issued by the HKICPA and accordingly, we do not express any such assurance on the Unaudited Pro Forma Financial Information.

We planned and performed our work so as to obtain the information and explanations we considered necessary in order to provide us with sufficient evidence to give reasonable assurance that the Unaudited Pro Forma Financial Information has been properly compiled by the directors of the Company on the basis stated, that such basis is consistent with the accounting policies of the Group and that the adjustments are appropriate for the purposes of the Unaudited Pro Forma Financial Information as disclosed pursuant to paragraph 29(1) of Chapter 4 of the Listing Rules.

The Unaudited Pro Forma Financial Information is for illustrative purposes only, based on the judgements and assumptions of the directors of the Company, and because of its hypothetical nature, it does not provide any assurance or indication that any event will take place in the future and may not be indicative of:

- the financial position of the Enlarged Group as at date covered by the Unaudited Pro Forma Financial Information or any future date; or
- the results of the Enlarged Group for periods covered by the Unaudited Pro Forma Financial Information or for any future periods.

UNAUDITED PRO FORMA FINANCIAL INFORMATION OF THE ENLARGED GROUP

Opinion

In our opinion:

- a) the Unaudited Pro Forma Financial Information has been properly compiled by the directors of the Company on the basis stated;
- b) such basis is consistent with the accounting policies of the Group, and
- c) the adjustments are appropriate for the purposes of the Unaudited Pro Forma Financial Information as disclosed pursuant to paragraph 29(1) of Chapter 4 of the Listing Rules.

Yours faithfully,

Grant Thornton

Certified Public Accountants
Hong Kong

28 June 2008

VALUATION REPORT ON CENTURY 21 HK, CENTURY 21 PROPERTY AGENCY AND CENTURY 21 SURVEYORS

The following is the text of a letter prepared for the purpose of incorporation in this circular received from BMI Appraisals Limited, an independent valuer, in connection with its valuation of the market value of a 100% equity interest in Century 21 Hong Kong Limited, Century 21 Property Agency Limited and Century 21 Surveyors Limited as at 30 April 2008.

BMI APPRAISALS

BMI Appraisals Limited 邦盟滙駿評估有限公司

Suite 05-07, 15/F., Shui On Centre, 6-8 Harbour Road, Wanchai, Hong Kong 香港灣仔港灣道6-8號瑞安中心1505-07室 Tel電話:(852) 2802 2191 Fax傳真:(852) 2802 0863 Email電郵:info@bmintelligence.com Website網址:www.bmintelligence.com

28 June 2008

The Directors **GFT Holdings Limited**Room 707, Tower II

Admiralty Centre

No. 18 Harcourt Road

Hong Kong

Dear Sirs.

INSTRUCTIONS

We refer to the instructions from GFT Holdings Limited (referred to as the "Company") for us to provide our opinion on the market value of a 100% equity interest in Century 21 Hong Kong Limited, Century 21 Property Agency Limited and Century 21 Surveyors Limited (jointly referred to as the "Appraised Companies") to be acquired by the Company. The date of valuation is 30 April 2008.

This report describes the background of the Appraised Companies, a brief industry overview and the basis of valuation & assumptions. It also explains the valuation methodologies utilized and presents our conclusion of value.

PURPOSE OF VALUATION

We understand that the purpose of our valuation is to express an independent opinion of the market value on a 100% equity interest in the Appraised Companies as at 30 April 2008 in connection with the acquisition of the Appraised Companies by the Company.

VALUATION REPORT ON CENTURY 21 HK, CENTURY 21 PROPERTY AGENCY AND CENTURY 21 SURVEYORS

BASIS OF VALUATION

Our valuation has been carried out on the basis of market value. Market value is defined as "the estimated amount for which an asset should exchange on the date of valuation between a willing buyer and a willing seller in an arm's length transaction after proper marketing wherein the parties had each acted knowledgeably, prudently and without compulsion".

BACKGROUND OF THE APPRAISED COMPANIES

Century 21 Hong Kong Limited was incorporated in Hong Kong with limited liability under the Hong Kong Companies Ordinance on 18 May 1993. Its registered office and principal place of business is situated at 10/F., No. 88 Gloucester Road, Wanchai, Hong Kong. Century 21 Hong Kong Limited is principally engaged in the provision of franchise, consultancy and property agency services in Hong Kong.

Century 21 Property Agency Limited was incorporated in Hong Kong with limited liability under the Hong Kong Companies Ordinance on 8 September 1999. Its registered office is situated at G/F., No. 5A MacDonnell Road, and the principal place of business of Century 21 Property Agency Limited is situated at 10/F., No. 88 Gloucester Road, Wanchai, Hong Kong. Century 21 Property Agency Limited is principally engaged in the provision of property agency services in Hong Kong.

Century 21 Surveyors Limited was incorporated in Hong Kong with limited liability under the Hong Kong Companies Ordinance on 19 December 1995. Its registered office and principal place of business is situated at 10/F., No. 88 Gloucester Road, Wanchai, Hong Kong. Century 21 Surveyors Limited is principally engaged in the provision of surveying and property agency services in Hong Kong.

INDUSTRY OVERVIEW

Hong Kong property market soared and became more attractive to foreigners and mainland Chinese, in spite of the housing downturn and mortgage crisis that threatens the U.S. economy, according to a report by Reuters. As Hong Kong's currency is pegged with the U.S. dollars, the U.S. interest rate cut has made the Hong Kong mortgage rates become negative in real terms, below the expected inflation rate of 4.5%. In the last three months of 2007, monthly transactions for mass market housing were on average 63% higher than in the rest of the year, the highest for a decade.

VALUATION REPORT ON CENTURY 21 HK, CENTURY 21 PROPERTY AGENCY AND CENTURY 21 SURVEYORS

Economic indicators & forecasts:

Economic indicator	Period	Figure	2006	2007	2008F
GDP	Q4 2007	6.7%#	7.0%#	6.3%#	5.0%#
Inflation	Jan 2008	3.2%	2.0%	2.0%	4.5%
Unemployment	3 months to Feb 2008	3.3%#	4.8%	4.0%	3.2%
Prime lending rate	Current	5.25-5.50%	7.9%*	7.6%*	5.3%*

Source: EIU CountryData/Census & Statistics Department/Knight Frank

Furthermore, the anticipated future annual supply of 11,000-12,000 units in the next few years can hardly fully match the demand for 17,000 new units every year. The perceived shortage has been attracting speculators to the market. Speculative activities, as measured by confirmor transactions, are on an uptrend. Nevertheless, confirmor transactions as a percentage of all secondary transactions were mild at 4.3% in February 2008, well below the 9.7% at the peak of 1997. Investors are also shifting their money to residential properties to get better returns. Low borrowing cost relative to higher property yield makes property investment more attractive. Other than that, the government's upward-biased land policy plays a role. Recently, lands were sold at sky-rocketing prices, which is an important indicator of future property prices. More land sites would be put onto market this year as announced in this year's Budget. But, it often takes more than three years from a land sale to the completion of a project.

Looking forward, the residential market is expected to post positive growth and some analysts have predicted an increase in property value by 50% in the next two years. The prevailing solid demand fundamentals, negative real interest rates and the limited supply of quality stock is expected to remain the key market drivers pushing property prices further upward.

[#] provisional * HSBC prime lending rate

VALUATION REPORT ON CENTURY 21 HK, CENTURY 21 PROPERTY AGENCY AND CENTURY 21 SURVEYORS

SOURCE OF INFORMATION

For the purpose of our valuation, we were furnished with financial and operational data related to the Appraised Companies, which was provided by the senior management of the Company.

The business valuation of the Appraised Companies required consideration of all pertinent factors affecting the economic benefits of the Appraised Companies and their abilities to generate future investment returns. The factors considered in the valuation included, but were not limited to, the following:

- The business nature of the Appraised Companies;
- The financial and operating information of the Appraised Companies;
- The specific economic environment and competition for the market in which the Appraised Companies operate or will operate;
- Market-derived investment returns of entities engaged in similar lines of business; and
- The financial and business risks of the Appraised Companies, including the continuity of income and the projected future results.

SCOPE OF WORKS

In the course of our valuation work for the Appraised Companies, we have conducted the following steps to evaluate the reasonableness of the adopted bases and assumptions provided by the senior management of the Company:

- Interviewed with the senior management of the Company;
- Obtained financial and operational information of the Appraised Companies;
- Performed market research and obtained statistical figures from public sources;
- Examined all relevant bases and assumptions of both the financial and operational information of the Appraised Companies, which were provided by the senior management of the Company;
- Prepared a business valuation model to derive the indicated value of the Appraised Companies; and
- Presented all relevant information on the background of the Appraised Companies, valuation methodology, source of information, scope of works, major assumptions, comments and our conclusion of value in this report.

VALUATION REPORT ON CENTURY 21 HK, CENTURY 21 PROPERTY AGENCY AND CENTURY 21 SURVEYORS

VALUATION ASSUMPTIONS

Given the changing environment in which the Appraised Companies operate or will operate, a number of assumptions have to be established in order to sufficiently support our concluded opinion of value of the Appraised Companies. The major assumptions adopted in our valuation were:

- There will be no major changes in the existing political, legal, and economic conditions in the jurisdiction where the Appraised Companies operate or will operate, which will materially affect the revenues generated by the Appraised Companies;
- There will be no major changes in the current taxation law in the jurisdiction where the Appraised Companies operate or will operate, that the rates of tax payable remain unchanged and that all applicable laws and regulations will be complied with;
- The financial information in respect of the Appraised Companies has been prepared on a reasonable basis, reflecting estimates by the senior management of the Appraised Companies.
 The information has also been examined under due and careful considerations by the senior management of the Company;
- Exchange rates and interest rates will not differ materially from those presently prevailing; and
- Economic conditions will not deviate significantly from economic forecasts.

VALUATION METHODOLOGY

Three generally accepted valuation methodologies have been considered in valuing the Appraised Companies. They are the *market approach*, the *cost approach* and the *income approach*.

The market approach provides indications of value by comparing the subject to similar businesses, business ownership interests, and securities that have been sold in the market.

The cost approach provides indications of value by studying the amounts required to recreate the business for which a value conclusion is desired. This approach seeks to measure the economic benefits of ownership by quantifying the amount of fund that would be required to replace the future service capability of the business.

The income approach is the conversion of expected periodic benefits of ownership into an indication of value. It is based on the principle that an informed buyer would pay no more for the project than an amount equal to the present worth of anticipated future benefits from the same or a substantially similar business with a similar risk profile.

VALUATION REPORT ON CENTURY 21 HK, CENTURY 21 PROPERTY AGENCY AND CENTURY 21 SURVEYORS

Among the three approaches, the income approach was considered inadequate in the valuation, as it involves much more assumptions compared to the other two approaches. The cost approach is also regarded inadequate in this valuation, as this approach does not take future growth potential of the Appraised Companies into consideration. Thus, we have determined that the market approach is the most appropriate valuation approach for this valuation.

During the valuation, we have selected three recent acquisitions that are related to companies which had similar business operation with the Appraised Companies and determined their "price to sales" multiples. Then we have applied these price multiples to the related financial data of the Appraised Companies and determined the indicated value of the Appraised Companies. The value based on "price to sales" multiple was then discounted back to the date of valuation with a calculated discount rate. The present value of the expected capital expenditure based on the expansion plans provided by the senior management of the Company was finally deducted to come up with the final concluded market value of the Appraised Companies.

The details of the three acquisitions selected are as follows:

Purchasor	Target	Target Description	Price to Sales Ratio
BC Partners	Foxtons Limited	London's leading estate agency and independent mortgage broker group	3.90
Apollo Management LLP	Countrywide plc	UK's largest estate agency group	1.61
Technology Venture Holdings Limited	Grand Panorama Limited	Engaged in real estate broking of properties and provision of property-related services in China	2.22
		Medi	ian: 2.22

The "price to sales" multiple was considered the most appropriate price multiple to estimate our concluded value. First of all, the volatile and transitory nature of earnings makes the "price to earnings" multiple rather difficult to interpret. Also, the "price to book value" multiple was considered an inappropriate measure as the business of real estate agency is highly related to human capital, which is not reflected in the book value. On the other hand, the "price to sales" multiple is not as volatile as the "price to earnings" multiple because the volatility of earnings is magnified by the effect of fixed costs. By definition, change in earnings is equals to change in sales multiplied by the operating leverage, which is greater than 1 if there is any fixed cost involved. Furthermore, the "price to sales" multiple is particularly appropriate for valuing companies in the early expansion stage.

VALUATION REPORT ON CENTURY 21 HK, CENTURY 21 PROPERTY AGENCY AND CENTURY 21 SURVEYORS

The future growth of the Appraised Companies can be incorporated by estimating our concluded value based on the projected sales three years from now, which was based on the expansion plans provided by the senior management of the Company. The third years projected sales were adopted as the growth of the Appraised Companies was expected to become relatively stable by that time. The calculated value based on the projected sales is then discounted back to the date of valuation with a calculated discount rate.

The discount rate is the sum of the risk-free rate, a related beta times the market risk premium and an early stage risk premium. We have adopted the yield rate of the 10-year Hong Kong Exchange Fund Notes as at the date of valuation as the risk-free rate, which was 2.584%. The beta has been determined as the median of betas of four public listed companies which had similar business operation with the Appraised Companies. The estimated beta for the Appraised Companies was 0.713. Besides, the market risk premium adopted was 11.846%. Also, since the Appraised Companies is still at an early stage of its operation, an early stage risk premium of 3% is added. As a result, the discount rate is calculated as 14.03%.

In respect of non-systematic risks, we have considered the size difference (a company-specific risk) between the Appraised Companies and the selected comparable companies. In the valuation, a discount have been used to account for the effect of the size difference.

VALUATION COMMENTS

For the purpose of this valuation and in arriving at our opinion of value, we have referred to the information provided by the senior management of the Company to estimate the value of the Appraised Companies. We have also sought and received confirmation from the Company that no material facts have been omitted from the information supplied.

To the best of our knowledge, all data set forth in this report are true and accurate. Although gathered from reliable sources, no guarantee is made nor liability assumed for the accuracy of any data, opinions, or estimates identified as being furnished by others, which have been used in formulating this analysis.

REMARKS

Unless otherwise stated, all money amounts stated herein are in Hong Kong Dollars (HK\$).

CONCLUSION OF VALUE

Our conclusion of value is based on accepted valuation procedures and practices that rely substantially on the use of numerous assumptions and the consideration of a lot of uncertainties, not all of which can be easily ascertained or quantified.

VALUATION REPORT ON CENTURY 21 HK, CENTURY 21 PROPERTY AGENCY AND CENTURY 21 SURVEYORS

Further, whilst the assumptions and consideration of such matters are considered by us to be reasonable, they are inherently subject to significant business, economic and competitive uncertainties and contingencies, many of which are beyond the control of the Company, the Appraised Companies or us.

Based on our investigation and analysis outlined in this report, it is our opinion that the market value of a 100% equity interest in the Appraised Companies as at 30 April 2008 was **HK\$465,000,000** (HONG KONG DOLLARS FOUR HUNDRED AND SIXTY FIVE MILLION ONLY).

We hereby certify that we have neither present nor prospective interest in the Company, the Appraised Companies or the value reported.

Yours faithfully, For and on behalf of BMI APPRAISALS LIMITED

Marco T.C. Sze
B.Eng(Hon), MBA(Acct), CFA
Director

Dr. Tony Cheng
BSc, MUD, MBA(Finance), MSc(Eng),
PhD(Econ), MHKIS, MCIArb,
AFA, SCIFM, FCIM, MASCE,
MIET, MIEEE, MASME, MIIE
Director

Notes:

- 1. Mr. Marco Sze holds a Master's Degree of Business Administration in Accountancy from the City University of New York Baruch College and is a holder of Chartered Financial Analyst. He has about 3 years' experience in valuing similar assets or companies engaged in similar business activities as that of the Appraised Companies in Hong Kong, China and the Asia-Pacific Region.
- 2. Dr. Tony Cheng is a member of the Hong Kong Institute of Surveyors (General Practice), a member of the American Society of Civil Engineers, a member of the American Society of Mechanical Engineers and a member of Institute of Industrial Engineers (U.K.). He has about 10 years' experience in valuing similar assets or companies engaged in similar business activities as that of the Appraised Companies worldwide.

RESPONSIBILITY STATEMENT

This circular includes particulars given in compliance with the Listing Rules for the purpose of giving information with regard to the Company. The Directors collectively and individually accept full responsibility for the accuracy of the information contained in this circular and confirm, having made all reasonable enquiries, that to the best of their knowledge and belief there are no other facts the omission of which would make any statement herein misleading.

SHARE CAPITAL

The authorised and issued and fully paid up share capital of the Company as at the Latest Practicable Date was as follows:

Authorised: HK\$

20,000,000,000	Existing Shares	500,000,000
----------------	------------------------	-------------

Issued and fully paid:

6,258,230,400	Existing Shares	156,455,760

The authorised and issued and fully paid up share capital of the Company upon the Share Consolidation becoming effective, and the issue of the Placing Shares, the Placing CN Conversion Shares and the Vendor CN Conversion Shares will be as follows:

Authorised: HK\$

4,000,000,000	New Shares	500,000,000
Issued and fully paid:		
1,251,646,080	New Shares to be in issue immediately upon the Share Consolidation taking effect	156,455,760
400,000,000	Placing Shares	50,000,000
727,272,727	Placing CN Conversion Shares to be allotted and issued upon exercise in full of the conversion rights attaching to the Placing CN	90,909,091
945,454,545	Vendor CN Conversion Shares to be allotted & issued upon exercise in full of the conversion rights attaching to the Vendor CN	118,181,818
3,324,373,352	New Shares	415,546,669

DISCLOSURE OF INTERESTS

(a) Interests of Directors and chief executives

As at the Latest Practicable Date, none of the Directors or the chief executives of the Company and their associates had any interests or short positions in any Shares, underlying shares and debentures of the Company or any associated corporation (within the meaning of Part XV of the SFO) which were required to be notified to the Company and the Stock Exchange pursuant to Divisions 7 and 8 of Part XV of the SFO (including interests and short positions which they were taken or deemed to have under such provisions of the SFO), the Model Code for Securities Transactions by Directors of Listed Issuers and which were required to be entered in the register maintained by the Company pursuant to section 352 of the SFO.

(b) Interests of substantial Shareholders

As at the Latest Practicable Date, so far as is known to the Directors, the following persons (other than a director or chief executive of the Company) had an interest or short position in the Shares and underlying Shares which fall to be disclosed to the Company under the provisions of Divisions 2 and 3 of Part XV of the SFO, or recorded in the register kept by the Company pursuant to Section 336 of the SFO, or who were, directly or indirectly interested in 10% or more of the nominal value of any class of share capital carrying rights to vote in all circumstances at general meetings of the Company or any other members of the Group:

(i) long position in Existing Shares

Name	Capacity and nature of interest	Number of Existing Shares held	Approximate percentage of shareholding (Note 1)
Tse Cho Tseung ("Mr. Tse")	Through controlled corporation	564,896,000 (Note 2)	9.03%
Tellus Investments Limited	Through controlled corporation	564,896,000 (Note 2)	9.03%
Glory Winning Investment Limited	Directly beneficially owned	564,896,000 (Note 2)	9.03%
Vendor	Directly benefically owned (Note 3)	945,454,545 (Note 3)	15.11%

Notes:

- 1. The percentage shareholding is calculated on the basis of 6,258,230,400 Existing Shares in issue as at the Latest Practicable Date.
- Glory Winning Investment Limited is a company held by Mr. Tse and Tellus Investments Limited, the entire issued share capital of which is held by Mr. Tse, in equal shares. Therefore, both Tellus Investments Limited and Mr. Tse are deemed to be interested in 564,896,000 Existing Shares held by Glory Winning Investments Limited.
- 3. These are the Vendor CN Conversion Shares issuable to the Vendor.

(ii) interest in other members of the Enlarged Group

Name of non-wholly owned subsidiary of the Company	Name of registered substantial shareholders (other than members of the Group)	Number of shares held	Approximate percentage of shareholding
Yanyan Force Limited	Ng Kai Lok, Paul	40 ordinary shares of HK\$1 each	40%

Save as disclosed above, the Directors were not aware that there was any person (other than a director or chief executive of the Company) who, as at the Latest Practicable Date, had an interest or short position in the Existing Shares and underlying Existing Shares of the Company which would fall to be disclosed to the Company under the provisions of Divisions 2 and 3 of Part XV of the SFO, or who was, directly or indirectly, interested in 10% or more of the nominal value of any class of share capital carrying rights to vote in all circumstances at general meeting of any other member of the Enlarged Group.

(c) Directors' interests in assets/contracts and other interests

None of the Directors was materially interested in any contract or arrangement entered into by any member of the Enlarged Group subsisting at the Latest Practicable Date which was significant in relation to the business of the Enlarged Group.

None of the Directors has any direct or indirect interests in any assets which have been acquired or disposed of by or leased to any member of the Enlarged Group or are proposed to be acquired or disposed of by or leased to any member of the Enlarged Group since 31 December 2007, being the date to which the latest published audited consolidated financial statements of the Group were made up.

EXPERTS AND CONSENTS

The following are the experts who have given opinion contained in this circular and their qualifications:

Name	Qualification	
Veda Capital	a licensed corporation to carry on type 6 regulated activity (advising on corporate finance) under the SFO	
HLB Hodgson Impey Cheng ("HLB")	Chartered Accountants, Certified Public Accountants	
Grant Thornton	Certified Public Accountants	
BMI Appraisals Limited ("BMI")	valuer	

Each of Veda Capital, HLB, Grant Thornton and BMI has given and has not withdrawn its written consent to the issue of this circular with the inclusion of its report or opinion as set out in this circular and references to its name in the form and context in which they respectively appear.

As at the Latest Practicable Date, none of Veda Capital, HLB, Grant Thornton and BMI was beneficially interested in the share capital of any member of the Enlarged Group, nor did it have any right (whether legally enforceable or not) to subscribe for or to nominate persons to subscribe for securities in any member of the Enlarged Group, nor did it have any direct or indirect interest in any assets which were, since 31 December 2007 (being the date to which the latest published audited consolidated financial statements of the Group were made up), acquired or disposed of by or leased to, or proposed to be acquired or disposed of by or leased to, any member of the Enlarged Group.

MATERIAL CONTRACTS

The following contracts (not being contracts in the ordinary course of business) were entered into by members of the Enlarged Group within two years preceding the Latest Practicable Date and are or may be material:

- the placing agreement dated 11 October 2006 entered into between the Company and Charm Management Limited ("Charm"), a former substantial shareholder of the Company, and Hani Securities (H.K.) Limited ("Hani"), pursuant to which Hani agreed to place, on a best effort basis, up to 300,000,000 shares of the Company of HK\$0.01 each (equivalent to 120,000,000 Existing Shares) at a price of HK\$0.04 per share to not less than six placees and Charm agreed to subscribe for such number of new shares equivalent to the number of shares placed by Hani at the same price of HK\$0.04 per share;
- (ii) the sale and purchase agreement dated 23 November 2006 entered into between the Company and Sky Hawk International Limited, a third party independent of the Company and its connected persons, whereby the Company agreed to dispose of the entire equity interest in Good Prosper Trading Limited and assign the rights and benefits of the outstanding amounts owed by Good Prosper Trading Limited to the Group to Sky Hawk International Limited at a total consideration of HK\$20 million;
- (iii) the non-legally binding letter of intent dated 3 January 2007 entered into between the Company and Talus Holdings Limited in relation to a possible investment by the Company of not less than 50% equity interest in a company to be incorporated by Talus Holdings Limited, which will be principally engaged in coal mining, coal chemical processing, magnetic-levitated wind power generation and related business in 內蒙古巴彥淖爾市烏拉特中旗 (Urad Middle Banner, Baynnur, Inner Mongolia*);
- (iv) the placing agreement dated 24 January 2007 (as amended by the supplemental agreement dated 9 February 2007) entered into between the Company and Hani pursuant to which Hani agreed to place up to 340,000,000 Existing Shares (of which 150,000,000 Existing Shares on a fully underwritten basis and up to 190,000,000 Existing Shares on a best effort basis) at a price of HK\$0.10 per Existing Share;
- (v) the placing agreement dated 24 January 2007 (as amended by the supplemental agreement dated 9 February 2007 and the second supplemental agreement dated 28 May 2007) entered into between the Company and Hani pursuant to which Hani agreed to procure subscribers to subscribe for the convertible notes to be issued by the Company with an aggregate principal amount of up to HK\$34,000,000, which carrying right to convert the outstanding principal amount into Existing Shares at an initial conversion price of HK\$0.10 per Existing Share (subject to adjustment);

^{*} for identification purpose only

- (vi) the sale and purchase agreement dated 16 April 2007 entered into between Prosper Overseas Limited ("POL") and Innovative Sonic International Limited whereby POL agreed to dispose of the entire equity interest in GFT Holding Limited and assign the rights and benefits of the outstanding amounts owing from Great Force Technology Limited, one of the subsidiary of GFT Holding Limited, to POL to Innovative Sonic International Limited at a total consideration of HK\$2;
- (vii) the placing and subscription agreement dated 14 August 2007 entered into between the Company, Charm and Kingston Securities Limited ("Kingston"), pursuant to which Kingston agreed to place, on a fully underwritten basis, 70,000,000 Existing Shares held by Charm at a price of HK\$0.128 per Existing Share to not less than six placees and Charm agreed to subscribe for 70,000,000 new Existing Shares at the same price of HK\$0.128 per Existing Share;
- (viii) the placing agreement dated 14 August 2007 entered into between the Company and Kingston, whereby Kingston agreed to place, on a best effort basis, a maximum of 150,000,000 new Existing Shares at a price of HK\$0.128 per Existing Share to not less than six places;
- (ix) the termination agreement dated 14 September 2007 entered into between the Company and Kingston to terminate the placing agreement dated 14 August 2007 as disclosed in (viii) above;
- (x) the underwriting agreement dated 3 October 2007 (as amended by a supplemental agreement dated 9 October 2007) entered into between the Company and the Get Nice Investment Limited ("Get Nice") in relation to the issue of 4,693,672,800 Existing Shares at a price of HK\$0.038 per Existing Share;
- (xi) the conditional convertible bonds placing agreement dated 3 October 2007 (as amended by a supplemental agreement dated 9 October 2007) entered into between the Company and Get Nice in relation to the placing of convertible bonds in the principal amount of HK\$300 million;
- (xii) the sale and purchase agreement dated 29 November 2007 entered into between Kennex Investments Limited ("Kennex"), a wholly-owned subsidiary of the Company, and Bao Chang Investment Holding Limited ("Bao Chang") whereby Kennex agreed to purchase a property from Bao Chang for a cash consideration of HK\$17,712,600;
- (xiii) the Agreement; and
- (xiv) the Placing Agreement.

SERVICES CONTRACTS

As at the Latest Practicable Date, none of the Directors had entered into any service contracts with the Company or any other member of the Group (excluding contracts expiring or which may be terminated by the Company within a year without payment of any compensation (other than statutory compensation)).

COMPETING INTERESTS

As at the Latest Practicable Date, so far as the Directors are aware, none of the Directors or their respective associates had any interest in a business which competes or may compete with the business of the Group, or have or may have any other conflicts of interest with the Group pursuant to Rule 8.10 of the Listing Rules.

LITIGATION

On 8 October 2004, a writ of summons was filed by Mr. Kwok Chin Wing ("Mr. Kwok"), a former director of the Company, against the Company in respect of the loans due from two former subsidiaries of the Company for a sum of approximately HK\$44.5 million together with accrued interests thereof (the "Action").

The Company had already completed discovery of all documentary evidence and exchange of witness statements and was ready to proceed with the trial since early 2006. However, Mr. Kwok took out applications in July 2006 for substantial amendments to his Re-Re-Amended Statement of Claim (the "Amendment Application") and joinder of party to the Action (the "Joinder Application"). The Amendment Application and the Joinder Application had substantially delayed the setting down of the Action for trial.

The Amendment Application and the Joinder Application were granted by the Court on 19 April 2007. The newly joined defendant had filed his defence and the Company had also properly dealt with all consequential amendments to the pleadings. Discovery and inspection of documentary evidence between Mr. Kwok and the newly joined defendant were completed and the Action is now pending the exchange of witness statements as to facts between Mr. Kwok and the newly joined defendant. It is foreseeable that the Action will set down for trial after the completion of exchange of witness statements as to facts between Mr. Kwok and the newly joined defendant.

Notwithstanding the substantial amendments made to the Re-Re-Amended Statement of Claim and the joining of a new party to the Action, the solicitors and counsel acting for the Company still hold good of their advice previously delivered to the Company. With the benefit of the advice of solicitors and counsel acting for the Company, the directors of the Company formed the opinion that Mr. Kwok does not have a valid claim against the Company and therefore it is unlikely to have any material adverse financial impact on the Enlarged Group.

Save as disclosed above, as at the Latest Practicable Date, to the best knowledge of the Directors, neither the Company nor other member of the Enlarged Group was engaged in any litigation or arbitration of material importance and no litigation or claim of material importance was known to the Directors to be pending or threatened against any member of the Enlarged Group.

GENERAL

- (i) The secretary and qualified accountant of the Company is Ms. Lau Siu Mui, who is a member of the Hong Kong Institute of Certified Public Accountants.
- (ii) The Hong Kong branch share registrar and transfer office of the Company is Computershare Hong Kong Investor Services Limited situated at Shops 1712-1716, 17/F., Hopewell Centre, 183 Queen's Road East, Wanchai, Hong Kong.
- (iii) The head office and principal place of business of the Company in Hong Kong is located at Unit 707, Tower II, Admiralty Centre, 18 Harcourt Road, Hong Kong.
- (iv) The registered office of the Company is located at Canon's Court, 22 Victoria Street, Hamilton HM 12, Bermuda.
- (v) The English texts of this circular and the accompanying proxy form shall prevail over the Chinese texts.

DOCUMENTS AVAILABLE FOR INSPECTION

Copies of the following documents are available for inspection at the principal place of business of the Company in Hong Kong during normal business hours on any weekdays other than public holidays up to and including 14 July 2008:

- (i) the memorandum of association and bye-laws of the Company;
- (ii) the annual reports of the Company for the two years ended 31 December 2006 and 2007;
- (iii) the accountants' reports on:
 - (a) Consecutive Profits (as set out in Appendix II to this circular);
 - (b) Real Clever (as set out in Appendix III to this circular);
 - (c) Pacific Pointer (as set out Appendix IV to this circular);
 - (d) Century 21 HK (as set out in Appendix V to this circular);
 - (e) Century 21 Property Agency (as set out in Appendix VI to this circular);
 - (f) Century 21 Surveyors (as set out in Appendix VII to this circular); and
 - (g) Century 21 Macau (as set out in Appendix VIII to this circular).

- (iv) the comfort letter from Grant Thornton on the unaudited pro forma financial information on the Enlarged Group, the text of each of which is set out in Appendix IX to this circular;
- (v) the valuation report on Century 21 HK, Century 21 Property Agency and Century 21 Surveyors (as set out in Appendix X to this circular);
- (vi) the letter from Veda Capital, the text of which is set out on pages 42 to 66 of this circular;
- (vii) the written consents as referred to in the paragraphs headed "Experts and consents" in this appendix;
- (viii) the material contracts as referred to in the paragraphs headed "Material contracts" in this appendix; and
- (ix) a copy of each circular of the Company issued pursuant to the requirements set out in Chapters 14 and/or 14A of the Listing Rules since 31 December 2007 (being the date to which the latest published audited consolidated financial statements of the Group were made up).

NOTICE OF SPECIAL GENERAL MEETING



GFT HOLDINGS LIMITED

真樂發控股有限公司*

(incorporated in Bermuda with limited liability)
(stock code: 1003)

NOTICE IS HEREBY GIVEN that the special general meeting of GFT Holdings Limited (the "Company") will be held at Tang Room II, 3/F., Sheraton Hong Kong Hotel & Towers, 20 Nathan Road, Kowloon, Hong Kong on Monday, 14 July 2008 at 10:00 a.m. for the purpose of considering and, if thought fit, passing the following resolutions:

ORDINARY RESOLUTIONS

- (1) "THAT, subject to and conditional upon the Listing Committee of The Stock Exchange of Hong Kong Limited (the "Stock Exchange") granting its approval to the listing of, and permission to deal in, the New Shares (as defined below), every five (5) shares of HK\$0.025 each in the issued and unissued share capital of the Company be consolidated into one new share of par value of HK\$0.125 each ("New Share(s)") and that the directors of the Company (the "Directors") be and are generally and unconditionally authorised to execute all documents and to do all such things as they consider necessary, expedient and appropriate to implement the same."
- (2) "THAT, subject to and conditional upon passing of the resolution numbered 1 above and the Listing Committee of the Stock Exchange granting its approval to the listing of, and permission to deal in, the Vendor CN Conversion Shares (as defined below), the sale and purchase agreement dated 30 April 2008 (as supplemented on 6 May 2008) (the "Agreement") (a copy of which, signed by the Chairman of the meeting for the purposes of identification, has been produced to the meeting marked "A") entered into between the Company, Kingbox Investments Limited ("Kingbox") and Mr. Ng Kai Man (the "Vendor"), the terms and conditions thereof and the transactions contemplated thereunder, including (i) the issue of the convertible notes with aggregate principal value of HK\$130,000,000 (the "Vendor CN(s)") by the Company to the Vendor; (ii) the allotment and issue of New Shares upon the exercise of the conversion rights attaching to the Vendor CN(s) at the initial conversion price of HK\$0.1375 per New Share (subject to adjustment) (the "Vendor CN Conversion Shares"); (iii) the issue of promissory note in the principal amount of HK\$100,000,000 by Kingbox (and the Company as guarantor) to the Vendor; and (iv) all other transactions contemplated under the Agreement and the execution of the Agreement be and is hereby approved, confirmed and ratified and the Directors be and are generally and unconditionally authorised to execute all documents and to do all things as they consider necessary, expedient and appropriate to effect and implement the transactions contemplated under the Agreement or incidental thereto."

^{*} for identification purpose only

NOTICE OF SPECIAL GENERAL MEETING

(3) "THAT, subject to and conditional upon passing of the resolution numbered 1 above and the Listing Committee of the Stock Exchange granting its approval to the listing of, and permission to deal in, the Placing Shares (as defined below) and the Placing CN Conversion Shares (as defined below), the placing agreement dated 30 April 2008 (as supplemented on 6 May 2008) (the "Placing Agreement") (a copy of which, signed by the Chairman of the meeting for the purposes of identification, has been produced to the meeting marked "B") with Get Nice Securities Limited (the "Placing Agent"), the terms and conditions thereof and the transactions contemplated thereunder, including (i) the allotment and issue of up to 400,000,000 New Shares (the "Placing Shares") to the Placing Agent or placees procured by it; (ii) the issue of the convertible notes with aggregate principal amount of up to HK\$100,000,000 (the "Placing CN(s)"); and (iii) the allotment and issue of New Shares upon the exercise of the conversion rights attaching to the Placing CN(s) at the initial conversion price of HK\$0.1375 per New Share (subject to adjustment) (the "Placing CN Conversion Shares") and the execution of the Placing Agreement be and is hereby approved, ratified and confirmed and that the Directors be and are generally and unconditionally authorised to execute all documents and to do all things as they consider necessary, expedient and appropriate to effect and implement the transactions contemplated under the Placing Agreement or incidental thereto."

By order of the Board
GFT Holdings Limited
Lau Siu Mui
Company Secretary

Hong Kong, 28 June 2008

Notes:

- 1. A member entitled to attend and vote at the special general meeting is entitled to appoint one or more proxies to attend and vote on his/her behalf. The proxy need not be a member of the Company. If more than one proxy is appointed, the appointment shall specify the number of shares in respect of which each such proxy is appointed.
- 2. In order to be valid, a proxy form, together with any power of attorney or other authority (if any) under which it is signed, or a certified copy of such power of authority, must be deposited to Computershare Hong Kong Investor Services Limited, the branch share registrar of the Company in Hong Kong, at Rooms 1806-1807, 18/F., Hopewell Centre, 183 Queen's Road East, Wanchai, Hong Kong not later than forty-eight (48) hours before the time appointed for holding the meeting or any adjournment thereof.