

Disclaimer



- The information contained in this presentation is intended solely for your personal reference. Such information is subject to change without notice, its accuracy is not guaranteed and it may not contain all material information concerning Sunny Optical Technology (Group) Company Limited (the "Company"). The Company makes no representation regarding, and assumes no responsibility or liability for, the accuracy or completeness of, or any errors or omissions in, any information contained herein.
- In addition, the information contains projections and forward-looking statements that may reflect the Company's current views with respect to future events and financial performance. These views are based on current assumptions which are subject to various risks and which may change over time. No assurance can be given that future events will occur, that projections will be achieved, or that the Company's assumptions are correct. It is not the intention to provide, and you may not rely on this presentation as providing, a complete or comprehensive analysis of the Company's financial or trading position or prospects.
- This presentation does not constitute an offer or invitation to purchase or subscribe for any securities or financial instruments or to provide any investment service or investment advice, and no part of it shall form the basis of or be relied upon in connection with any contract, commitment or investment decision in relation thereto.

Table of Content



- Investment Highlights P. 3-9
- **2** Company Overview P. 11-12
- **3** Financial Highlights P. 14-15
- 4 Outlook and Strategies P. 17-19

Investment Highlights



- Strong recovery in all the three business divisions, margin troughed in 2009:
 - beneficiary of rising smartphone and 3G handsets
 - greater market share in digital camera divisions
 - rising demand growth in high-end optical instrument segments
- Improving product mix and client base amid greater operating efficiency and wider application will continue to drive above-industry-average growth
- Solid financial position with a net cash of RMB670mn as at the end of June 2010

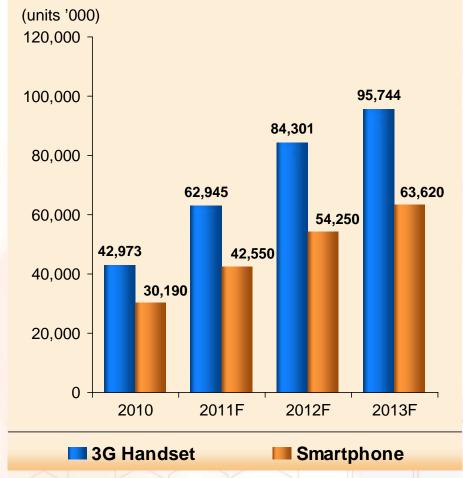
Strong Demand Growth for smartphone and 3G Handsets





- Surging shipment of handset lens for 3G handsets thanks to our ability to produce 2m, 3m, 5m and 8m pixels AF handset lens set and module
- Rising popularity of smartphones, 95% increased YoY in Q3 to 81Mpcs (Canalys), also boost our handset lens sales

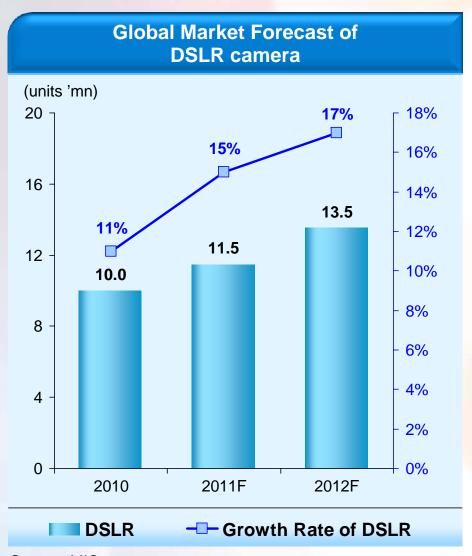
Domestic Shipment of 3G Handsets and Smartphones (2010 – 2013F)



Source: iSuppli

Double-digit Growth in Digital Camera Market







- Strong growth of DSLR (Digital singlelens reflex) camera
- Annual shipment volume of DSLR camera expected to increase continually

Source: MIC

Continuing Growth in High-end Optical Instrument Market

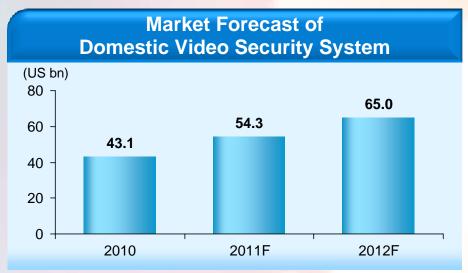




- Market of high-end optical instrument continues to expand
- Application to education, medical and environmental protection, etc, drives the demand of optical instruments

Wider Application Presents Further Growth Opportunities



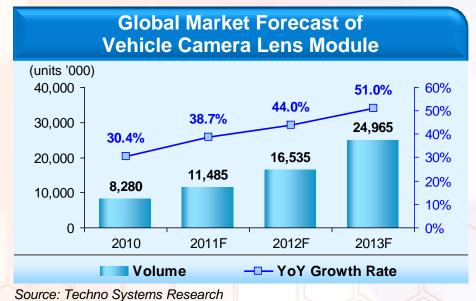


Source: IDC



Source: Maxtech International Inc.





Well-positioned for Future Growth



- Rising shipment of 3M, 5M and 8M pixels AF handset lens set and handset camera modules to top domestic and international brands
- ✓ Successful development of 3M and 5M pixels 3X Zoom handset lens sets used in highend smartphone and 3G handsets, an indication of our competitiveness
- ✓ Commencement of production of glass aspherical lenses enhances core competences
- ✓ Strong precision molding ability for plastic aspherical lenses will maintain margin expansion
- Technology breakthroughs in optical instruments are used in environment protection, biopharmaceuticals, petrochemical and precision measurement fields

Possessing 78 Patents with 55 Patents Pending for Approval

Strong Client Base



Renowned Customers

DSC Lenses Business	Handset Lens Sets Business	Handset Camera Modules Business	Optical Instruments Business	Other Bu	sinesses
Samsung	Sharp (Nokia)	Sharp	Keyence	Panasonic	Magna
Panasonic	Samsung	Huawei	Carl Zeiss	Sanyo	Continental
Nikon	Global Optics	ZTE	Optika	Liteon	Delphi
Sony	Foxconn	Lenovo	Amscope	Primax	Autoliv
Konica-Minolta	Truly	Haier			Steel-mate
Pentax		Coolpad			TTE
Topcon		Tianyu			Ricoh
Fujinon		Sangfei			Sindoh
Olympus		Foxconn			Silitech
NEC		Gionee			Microtek
LG			7 1 1 1	VVV	



Leading Integrated Optical and Optoelectronic Component Producer in China





- 26 years of track record
- Fully committed management to drive further growth



Zhejiang Headquarters

→ Employees: about 4,471



Production facility in Zhongshan

→ Employees: about 2,082



Production facility in Shanghai

→ Employees: about 158



Production facility in Tianjin

→ Employees: about 220

Business Segments

Optical Components

(Glass spherical / aspherical Lenses, handset lens set, vehicle lens set, other lens set)



Optoelectronic Products

(Handset / Notebook camera modules, Security Surveillance cameras, and other related products)



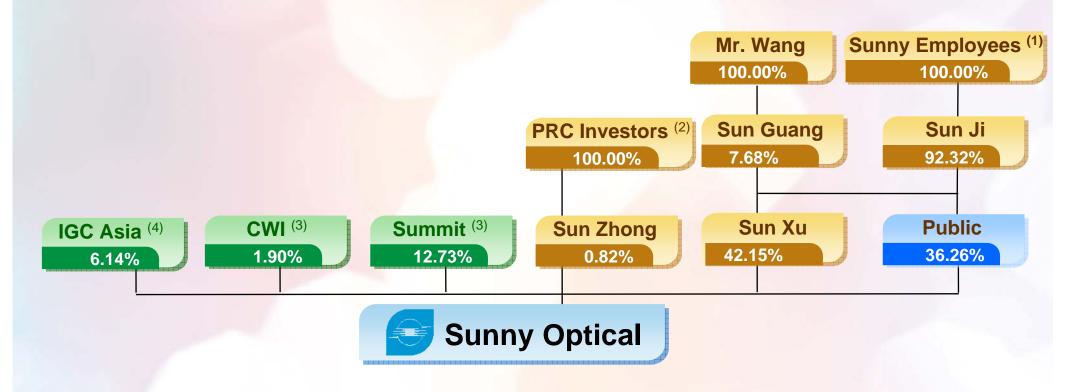
Optical Instruments

(Microscopic, measuring and analytical instruments)



Shareholding Structure





- 1) Mr. Wang, the Chairman and an executive Director, holds the entire issued share capital of Sun Ji in favor of all the then Sunny Employees under the Sunny Employee Trust
- 2) Mr. Wang, the Chairman and an executive Director, holds the entire issued share capital of Sun Zhong in favor of the PRC Investors under the PRC Investor Trust
- 3) Ultimate beneficially owned by Chengwei Ventures Evergreen Mgt. LLC
- 4) Ultimate beneficially owned by Investor AB

^{*} As at 30 Sept 2010



Financial Overview in 1H 2010



For the 6	months	andad	30 lun
rui lile o	monus	enueu	30 Juli

	1H 2009	1H 2010	Change		
(RMB mn)					
Revenue	547.3	833.9	+ 52.4%		
Gross profit	108.1	177.7	+ 64.4%		
Profit before tax	29.4	66.0	+ 124.9%		
Profit attributable to owners	23.4	54.8	+ 134.2%		
Basic earnings per share (RMB cents)	2.34	5.54	+136.8%		
Gross margin (%)	19.7	21.3	+1.6% pts		
Net margin (%)	4.3	6.8	+2.5% pts		
Bank balances and cash (RMB mn)	387.5	666.0			

Revenue Breakdown



	For the 6 months ended 30 Jun				
	1H 2008	1H 2009	1H 2010	Change from 1H 2009 to 1H 2010	
(RMB mn)				,	
Optical Components	268.0	249.5	407.3	+63.3%	
Optoelectronic Products	254.8	250.2	333.8	+33.4%	
Optical Instruments	67.5	47.6	92.8	+94.9%	
Total Revenue	590.3	547.3	833.9	+52.4%	



Our Strategies



Maximizing our exposure to rising demand for high-resolution handset lens sets and camera modules (Both – Global Top 5 in 3 years)



Application of our technology and know-how into higher-value-added products, rising production of high-precision lenses of DSLR

Continue to implement "Lean Production", aiming to be the most efficiency lens maker

Aiming to increase our market share in security surveillance cameras, vehicle lens sets, infrared lenses and lens sets as well as mid- to high-end optical instruments

Peer Comparison



		Key Technologies or Products					
Companies	Location	Glass lenses	Glass Aspherical lenses	AF handset lens sets	Zoom Handset Iens sets	AF Handset Camera modules	Zoom Handset Camera modules
Sunny Optical	PRC	✓	✓	✓	✓	✓	✓
Phenix Optics	PRC	✓					
Largan Precision	Taiwan			✓			
Kinko	Taiwan	✓	✓				
Altus	Taiwan					✓	
Liteon	Taiwan					✓	



We are committed to maintaining efficient communication with our investors

IR Contact:

Sunny Optical Technology (Group) Company Limited

Email: idahu@sunnyoptical.com/

jasmine@sunnyoptical.com /

ir@sunnyoptical.com

Tel: +86 574 6253 0875 / +852 3568 7038

Media Relations Contact:

Porda International (Finance) PR Group

Email: sunnyoptical@pordafinance.com.hk

Tel: +852 3150 6788