

## 2022 ANNUAL RESULTS

ANALYST BRIEFING

張園

ZHAN

9TH MARCH 2023 | HONG KONG

### DISCLAIMER

This document has been prepared by Swire Pacific Limited (the "Company", and together with its subsidiaries, the "Group") solely for information purposes and information in it has not been independently verified. No representation or warranty, express or implied, is made as to, and no reliance should be placed on, the accuracy, fairness, completeness, reasonableness or correctness of the information or opinions presented herein or any verbal or written communication in connection with the contents contained herein. Neither the Company nor any of its directors, officers, employees, agents, affiliates, advisers or representatives shall have any responsibility or liability whatsoever, as a result of negligence, omission, error or otherwise, for any loss howsoever arising in relation to any information presented or contained in this document or otherwise arising in connection with this presentation. The information presented or contained in this document is subject to change without notice and shall only be considered current at the date of this presentation.

This document may contain forward-looking statements that reflect the Company's beliefs, plans or expectations about the future or future events. These forward-looking statements are based on a number of assumptions, estimates and projections, and are therefore subject to inherent risks, uncertainties and other factors beyond the Company's control. The actual results or outcomes of events may differ materially and/or adversely due to a number of factors, including the effects of COVID-19, changes in the economies and industries in which the Group operates (in particular in Hong Kong and the Chinese Mainland), macro-economic and geopolitical uncertainties, changes in the competitive environment, foreign exchange rates, interest rates and commodity prices, and the Group's ability to identify and manage risks to which it is subject. Nothing contained in these forward-looking statements is, or shall be, relied upon as any assurance or representation as to the future or as a representation or warranty otherwise. Neither the Company nor its directors, officers, employees, agents, affiliates, advisers or representatives assume any responsibility to update these forward-looking statements or to adapt them to future events or developments or to provide supplemental information in relation thereto or to correct any inaccuracies.

This document is for information purposes only and does not constitute or form any part of, and should not be construed as, an invitation or offer to acquire, purchase or subscribe for securities nor is it calculated to invite any such offer or invitation, whether in Hong Kong, the United States or elsewhere.

This document does not constitute, and should not be construed as, any recommendation or form the basis for any investment decisions regarding any securities of the Company. Potential investors and shareholders of the Company should exercise caution when investing in or dealing in the securities of the Company.

References in this document to Hong Kong are to Hong Kong SAR, to Macau are to Macao SAR and to Taiwan are to the Taiwan region.

#### Swire pacific





### FINANCIAL HIGHLIGHTS AND GROUP CORPORATE STRATEGY

- ► 2022 FINANCIAL PERFORMANCE
- ► BUSINESS REVIEW
- SUSTAINABILITY AND ESG UPDATE
- ▶ OUTLOOK
- ▶ Q & A



### FINANCIAL HIGHLIGHTS AND GROUP CORPORATE STRATEGY

GUY BRADLEY, CHAIRMAN



### SWIRE PACIFIC 2022 PERFORMANCE

- Exciting expansion for Swire Properties and Swire Coca-Cola.
- Recovery of Aviation with the cessation of COVID-19 related measures.
- Commenced share buy-back programme and 15% dividend growth.

PROPERTY

Swire Pacific

- Implementing the HK\$100Bn investment plan.
- Taikoo Place strengthening its position as a alobal business district.
- Chinese Mainland investments continue to add scale with Taikoo Li Xi'an, a retail-led project in Sanya and acquisition of the remaining 50% interest in Sino-Ocean Taikoo Li Chengdu.

BEVERAGES



- Acquisition of franchise territories in Vietnam and Cambodia.
- Restructuring of the Coca-Cola nonsparkling beverage manufacturing operations in the Chinese Mainland.

### AVIATION



- Difficult 1st quarter with COVID-19 related measures.
- Cash positive and profitable at the airline level in the 2nd half.
- Increase in profit from HAECO disregarding the government assistance in 2021.

### **2022 HIGHLIGHTS** Recurring underlying profit (excluding CX) Dividend per 'A' Share HK\$7.0Bn 2021: HK\$7.1Bn HK\$3.00 2021: HK\$2.60 Recurring underlying profit (excluding CX) per 'A' share 15% HK\$4.70 2021: HK\$4.75 Share Buy-back **39,383,000** 'A' shares Total consideration Up to HK\$**4.0**Bn HK\$**2.6**Bn 44,425,000 'B' shares programme


announced in 2022

repurchased in 2022

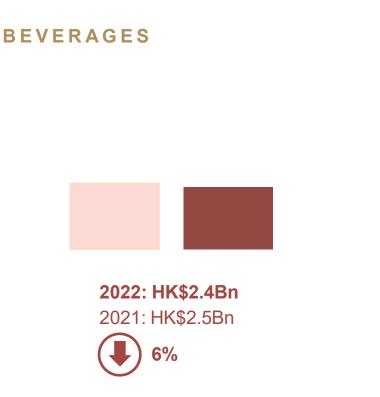
### BUSINESS PERFORMANCE RESILIENT DESPITE THE CHALLENGES OF COVID-19, INFLATION AND ECONOMIC UNCERTAINTY

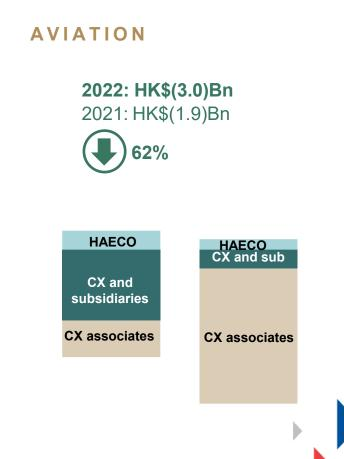
#### **Recurring Underlying Profit**

#### PROPERTY



**2022: HK\$5.8Bn** 2021: HK\$5.8Bn





**SWIRE PACIFIC** 

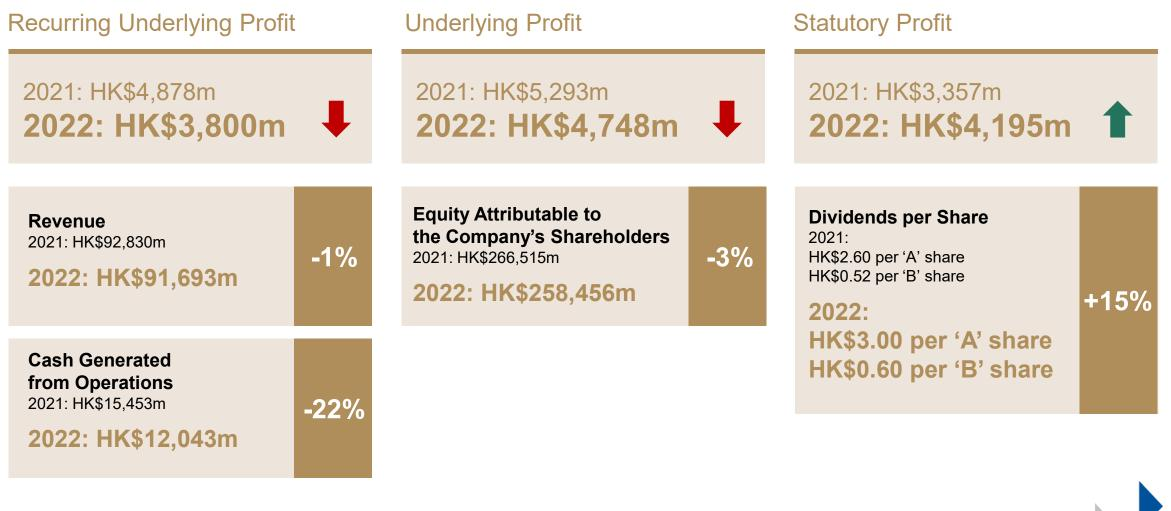


### **2022 FINANCIAL PERFORMANCE**

MARTIN MURRAY, FINANCE DIRECTOR



### **2022 FINANCIAL SUMMARY**



Note: All figures include continuing and discontinued operations.

Swire Pacific

### 2022 FINANCIAL SUMMARY – PROFIT/(LOSS) BY DIVISION

	UNDERLYING PROFIT/(LOSS)		RECURRING UNDERLYING PROFIT/(LOSS)	
	<b>2022</b> HK\$M	<b>2021</b> HK\$M	<b>2022</b> HK\$M	<b>2021</b> HK\$M
PROPERTY	7,099	7,776	5,844	5,817
BEVERAGES	2,392	2,549	2,392	2,549
AVIATION				
- CATHAY PACIFIC GROUP (1)	(3,228)	(2,757)	(3,228)	(2,250)
- HAECO GROUP AND OTHERS (1)	156	377	221	398
TRADING & INDUSTRIAL	(307)	94	160	88
MARINE SERVICES <sup>(2)</sup>	359	(1,118)	17	(176)
HEAD OFFICE, HEALTHCARE AND OTHERS	(1,723)	(1,628)	(1,606)	(1,548)
TOTAL (INCLUDING DISCONTINUED OPERATIONS)	4,748	5,293	3,800	4,878

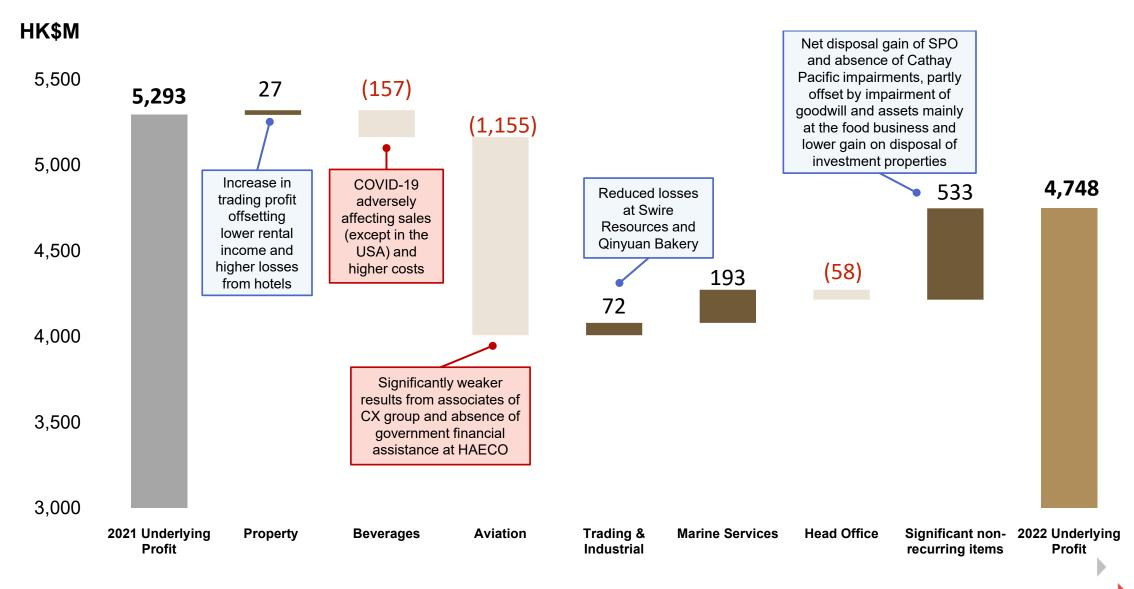
Notes: (1) Including consolidation adjustments.

(2) Including the net profit/loss on the disposal of SPO.

### 2022 FINANCIAL SUMMARY – RECONCILIATION OF PROFITS

	<b>2022</b> HK\$M	<b>2021</b> HK\$M
STATUTORY PROFIT	4,195	3,357
Adjustments in respect of investment properties	553	1,936
UNDERLYING PROFIT ATTRIBUTABLE TO THE COMPANY'S SHAREHOLDERS	4,748	5,293
Significant non-recurring items:		
Gain on disposals of interests in investment properties	(1,255)	(1,959)
mpairment of property, plant and equipment, right-of-use assets, intangible assets and investments	706	522
Restructuring costs	-	151
Remeasurement and disposal (gain)/loss in respect of SPO	(335)	1,611
Gain on disposals of property, plant and equipment and other assets and investments	(64)	(740)
RECURRING UNDERLYING PROFIT	3,800	4,878

### **2022 DECREASE IN UNDERLYING PROFIT**



Swire Pacific

### 2022 FINANCIAL SUMMARY – STRONG FINANCIAL POSITION

#### Net Debt Movements (HK\$Bn)

Net debt at 1st January	2022		38.7	
Cash from operations			(12.0)	
Disposal proceeds			(4.2)	
Capex and investments	21.4			
Net dividends paid				
Net interest paid	1.9			
Tax paid	2.6			
Share buy-back				
Others	0.7			
Net debt at 31st December 202256.8				
HK\$Bn	2022	2021	Change %	
Net debt	56.8	38.7	+47%	
Net debt (including lease liabilities)	61.7	44.0	+40%	

#### **Gearing Ratio**



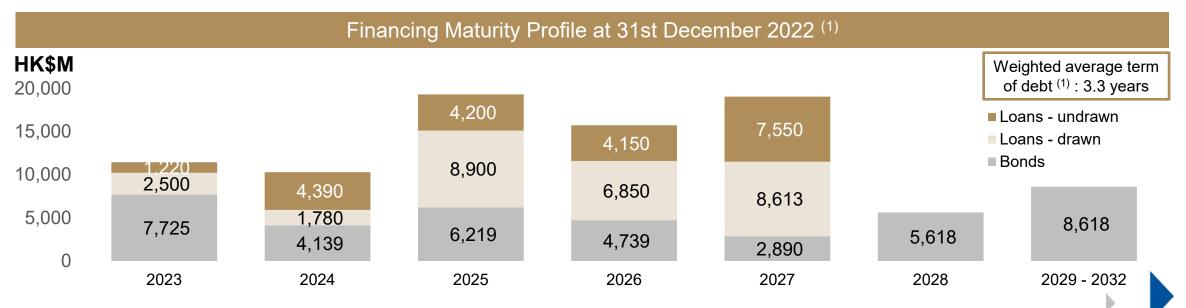
	2022	2021
Underlying cash interest cover – times	6.1	6.2
Weighted average cost of debt (%) <sup>(1)</sup>	3.2%	3.2%
Gross borrowings on fixed rate basis (%) $^{(1)}$	59%	84%

Note: (1) Excluding lease liabilities.

#### **SWIRE PACIFIC**

### 2022 FINANCIAL SUMMARY – HEALTHY LIQUIDITY

	DEC 2019 HK\$M	DEC 2020 HK\$M	DEC 2021 HK\$M	DEC 2022 HK\$M	CHANGE % (DEC 22 VS DEC 21)
Bank balances and short-term deposits	21,345	29,264	22,894	11,614	-49%
Total undrawn facilities					
- Committed	18,686	32,971	24,219	21,510	-11%
Group committed liquidity	40,031	62,235	47,113	33,124	-30%
- Uncommitted	7,829	7,743	8,296	7,659	-8%
Group total liquidity	47,860	69,978	55,409	40,783	-26%



Note: (1) Excluding lease liabilities.



### **BUSINESS REVIEW**

GUY BRADLEY, CHAIRMAN





### **2022 OVERVIEW**

Robust performance amid challenging market

- Recurring underlying profit of HK\$7,127m, compared with HK\$7,094m in 2021
- Significant progress in all strategic areas

Mar 2022	Taikoo Li Xi'an (70% owned) acquired a site in Small Wild Goose Pagoda historical and cultural zone         Zung Fu Industrial Building obtained 100% ownership for potential office redevelopment         Citygate increased interest to 26.67%
Jun	269 Queen's Road East acquired the site in Wan Chai for residential use
Sep	<b>Two Taikoo Place</b> obtained occupation permit in September with 56% occupancy rate as at 7 Mar 2023
Oct	Sanya Retail Project 50% interest, acquired land use rights via a government land tender
Nov	ZHANGYUAN first phase officially opened in Shanghai
Feb 2023	<ul> <li>Bangkok acquired 40% interest in a residential site</li> <li>Sino-Ocean Taikoo Li Chengdu completed acquisition of remaining 50% interest</li> </ul>









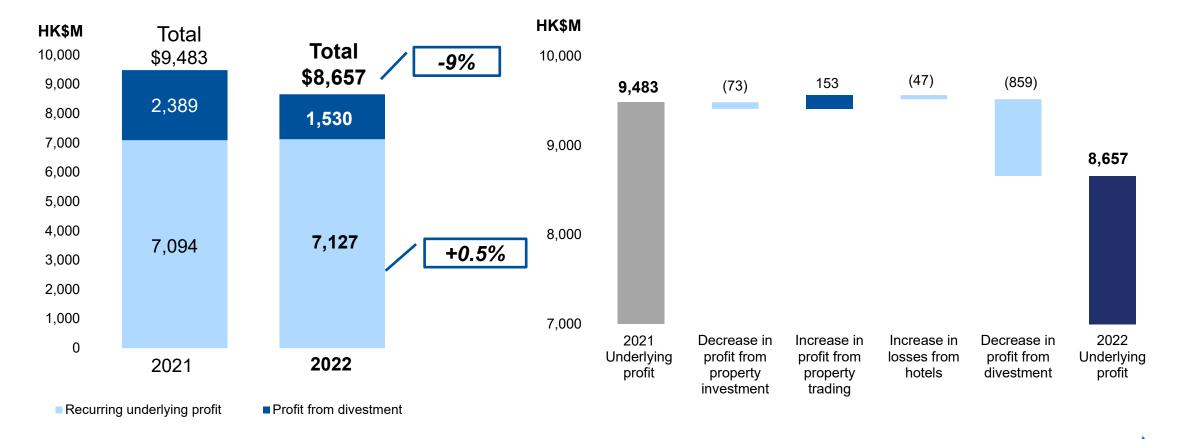
**Divestments** 

- Land parcel at Fort Lauderdale, Florida Taikoo Shing
- carparks, HK
- 8-12 Tsing Tim Street, Tsing Yi

#### Swire Pacific

### **2022 OVERVIEW**

#### **UNDERLYING PROFIT (100% BASIS)**



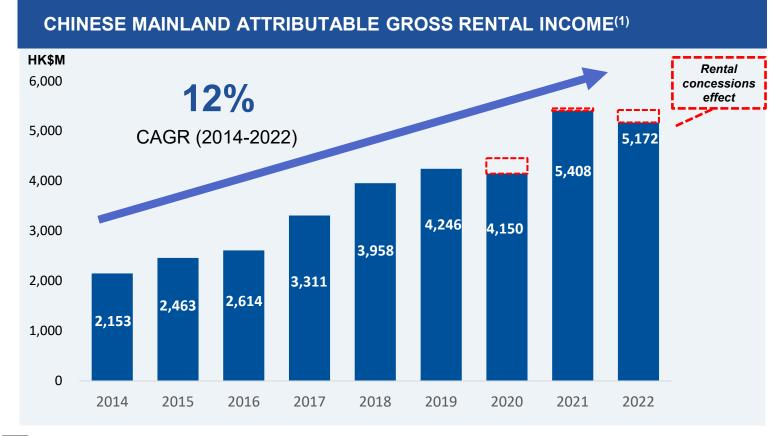
Note: Property valuation gain (including the Group's share of net valuation changes of joint venture companies and before deferred tax) was HK\$1.7Bn in 2022 (loss of HK\$0.7Bn in 2021).

#### Swire Pacific

#### **MOVEMENT IN UNDERLYING PROFIT (100% BASIS)**

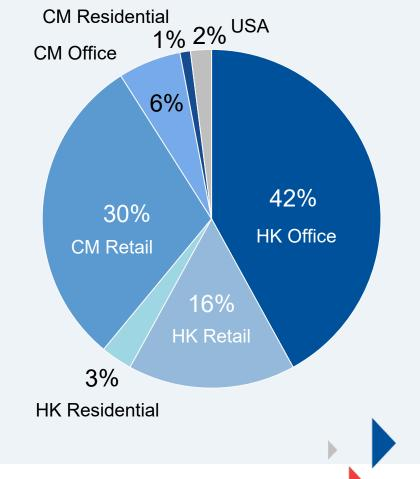
### CHINESE MAINLAND PORTFOLIO

- A major contributor to revenue growth.
- Chinese Mainland overall portfolio contributed 37% of attributable gross rental income in 2022.<sup>(1)</sup>
- Chinese Mainland retail is the second largest rental contributor.



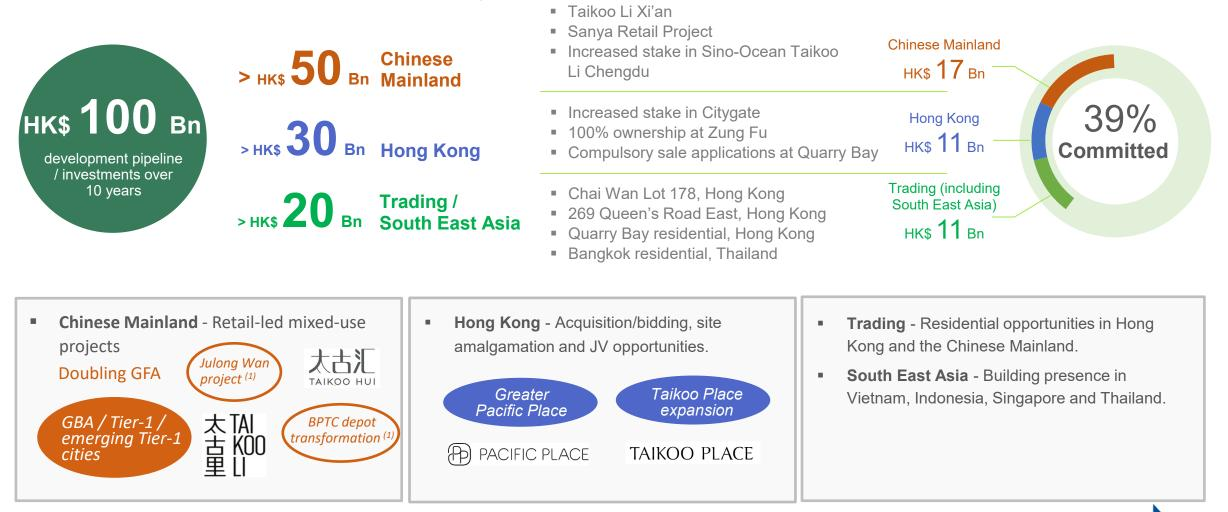
#### ATTRIBUTABLE GROSS RENTAL INCOME BY REGION<sup>(1)</sup>

Contribution from the Chinese Mainland 37%



### **INVESTING IN LONG-TERM GROWTH**

Close to 40% of HK\$100Bn investment plan committed



Note: (1) Under letter of intent or framework agreement.

#### SWIRE PACIFIC

### **UPCOMING PROJECTS**

Strong pipelines driving sustainable growth



	<b>9</b>	•	•	$\mathbf{\Theta}$	
	2023	2024	2025	2026 onwards	Attri. GFA sq ft <sup>(6)</sup>
нк	<ul> <li>Six Pacific Place</li> </ul>	<ul> <li>Residential project in Wong Chuk Hang <sup>(1)</sup></li> </ul>	<ul> <li>Residential projects in Chai Wan and Wan Chai <sup>(2)</sup></li> </ul>	<ul> <li>Residential and office development in Quarry Bay <sup>(3)</sup></li> </ul>	+ <b>1.8</b> м Hong Kong
СМ	<ul> <li>Sino-Ocean Taikoo Li Chengdu</li> </ul>	<ul> <li>Sanya Retail Project <sup>(4)</sup></li> </ul>	<ul> <li>INDIGO Phase Two <sup>(4)</sup></li> <li>Taikoo Li Xi'an</li> </ul>		+ <b>4.7</b> M Chinese Mainland
SEA		<ul> <li>Savyavasa</li> </ul>		<ul> <li>Empire City, Ho Chi Minh City <sup>(5)</sup></li> </ul>	+ <b>1.7</b> м South East Asia
Six Pa	cific Place, Hong Kong	INDIGO Phase Two, Beijing	Taikoo Li Xi'an	Savyavasa, Jakarta	Empire City, Ho Chi Minh City

#### Notes:

- (1) Representing Wong Chuk Hang Station Package Four Property Development.
- (2) Representing Chai Wan Inland Lot No. 178 and 269 Queen's Road East.
- (3) Representing 983-987A King's Road and 16-94 Pan Hoi Street, 9-39 Hoi Wan Street and 33-41 Tong Chong Street, and Wah Ha Factory Building and Zung Fu Industrial Building.
- (4) Opening in phases.

- (5) To be completed in phases up to 2028.
- (6) Excluding 9-39 Hoi Wan Street and 33-41 Tong Chong Street in Quarry Bay, and the residential development in Bangkok.
- (7) Expected years of completion are shown above.

# BEVERAGES

### **INVESTING FOR GROWTH**



### CHINESE MAINLAND

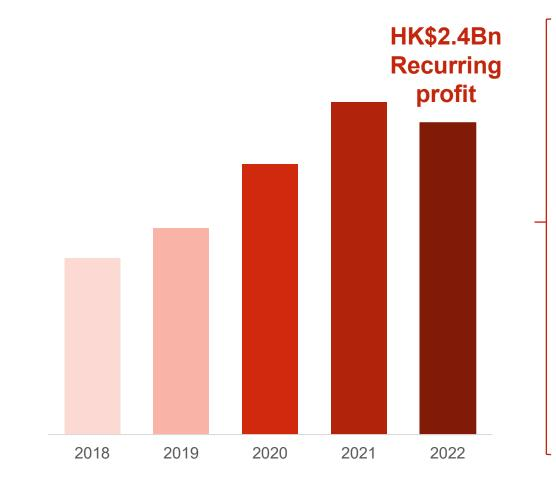
- Restructuring of non-sparkling beverage production facilities.
- Synergies and ability to innovate.
- Improve cost and distribution efficiencies.



- 16% increase in franchise population to 882 million in Swire franchise territories (including Vietnam).
- Leverage on proven strengths in commercial capabilities, marketing, supply chain and digitalisation.
- Fast-growing and developing markets.
- Low per capita consumption, dominated by sparkling.

### **2022 OVERVIEW**

Second highest profits despite cost pressure and COVID-19 lockdowns in the Chinese Mainland



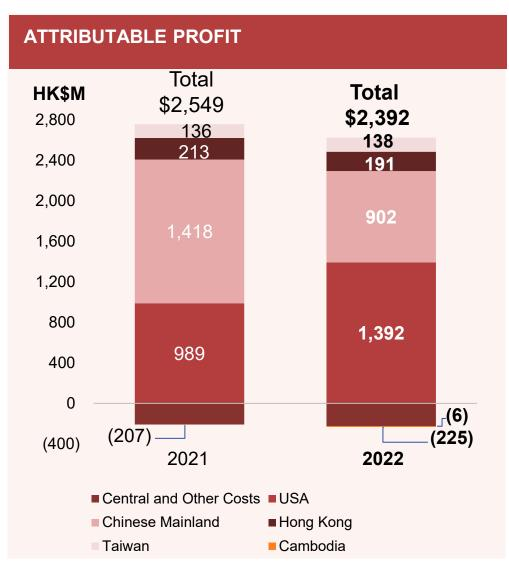
**USA profit increased by 41%.** Revenue increased reflecting price increases and an improved product mix.

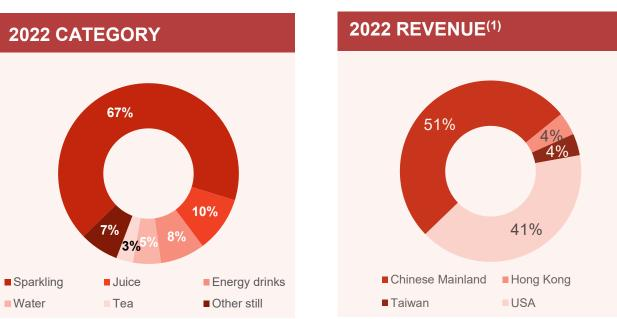
Chinese Mainland profit decreased by 36%. Sales and operations were adversely affected by COVID-19 related measures.

Taiwan profit increased by 1%, and Hong Kong profit decreased by 11% as a result of COVID-19.

Revenue per case growth driven by price management.

### **GEOGRAPHIC DIVERSITY**





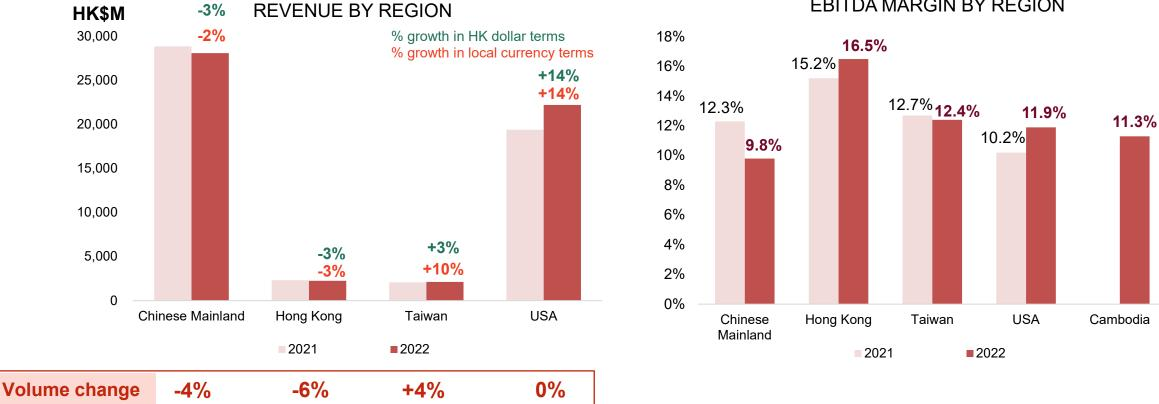
KEY FINANCIAL DATA				
HK\$M	2022	Change %		
Revenue <sup>(1)</sup>	54,727	+4%		
Attributable/Recurring profit	2,392	-6%		
EBITDA <sup>(2)</sup>	6,041	-1%		
EBITDA margin <sup>(2)</sup>	11.0%	-0.6%pt		

Notes: (1) Revenue includes that of Shanghai Shen-Mei and excludes sales to other bottlers. (2) Including that of Shanghai Shen-Mei and excluding central and other costs.

Swire Pacific

### **ADVERSE EFFECT OF COVID-19**

Revenue increased by 4% and volume decreased by 3%. EBITDA margin decreased to 11.0% from 11.6% in 2021.



#### EBITDA MARGIN BY REGION

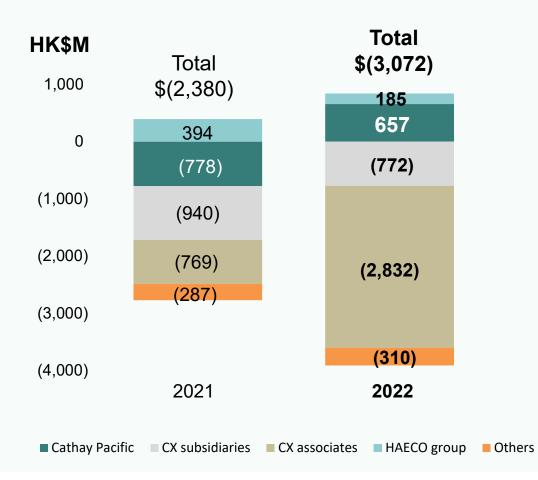
Note: Revenues and volumes include those of Shanghai Shen-Mei and exclude sales to other bottlers and central adjustments. EBITDA margin includes that of Shanghai Shen-Mei and excludes central and other costs.

#### **SWIRE PACIFIC**



### **2022 OVERVIEW**

### ATTRIBUTABLE PROFIT/(LOSS)



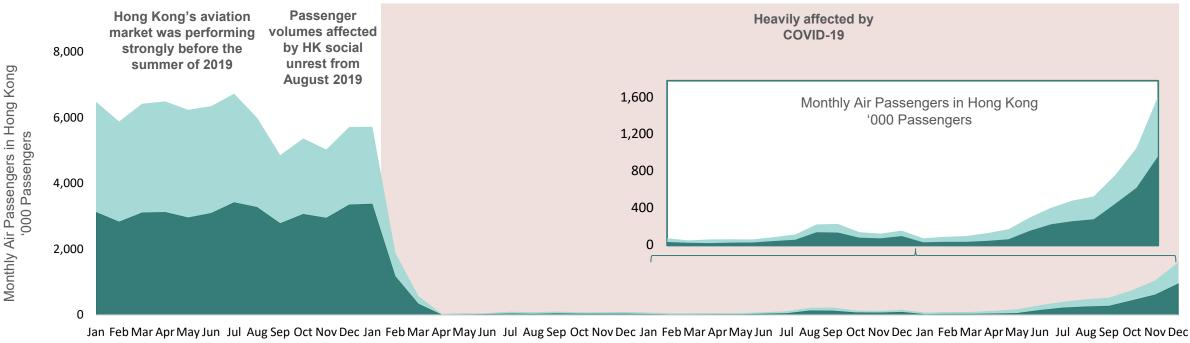
#### **KEY FINANCIAL DATA**

HK\$M	2022	2021	Change %		
HAECO group					
Revenue	13,828	11,464	+21%		
Attributable profit	185	394	-53%		
Recurring profit	250	416	-40%		
Share of post-tax profit/(loss) from an associated company					
Cathay Pacific group	(2,947)	(2,487)	-18%		
- Cathay Pacific	657	(778)	+184%		
- CX subsidiaries	(772)	(940)	+18%		
- CX associates	(2,832)	(769)	-268%		

### HONG KONG'S AVIATION ENVIRONMENT

Cathay Pacific Group

Hong Kong international aviation hub at a turning point



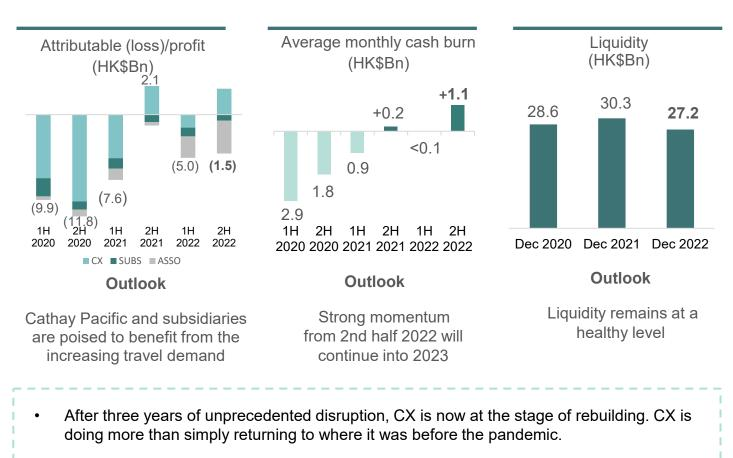
2019 2020 2021 2022

Others airlines Hong Kong Passengers

Sources: Hong Kong International Airport, Cathay Investor Relations

**SWIRE PACIFIC** 

### **2022 OVERVIEW - CATHAY PACIFIC**



• CX is focused on reconnecting with Hong Kong, the Greater Bay Area and the Chinese Mainland, as well as reconnecting Hong Kong with the world.



Note: Cathay Pacific figures on 100% basis.

#### Mainte Pacific

### **2022 OVERVIEW - CATHAY PACIFIC**

Continuous effort to meet the capacity rebuild target







#### T r a v e l

- CX has sufficient pilots and cabin crew to support its current schedule. There are ongoing recruitment plans to ensure this remains the case throughout the rebuild of CX.
- Passenger flight capacity will be restored in a measured and responsible way, and CX group anticipates to operate:

Target	% of pre-pandemic capacity
End of March 2023	50%
End of 2023	70%
End of 2024	100%

### Cargo

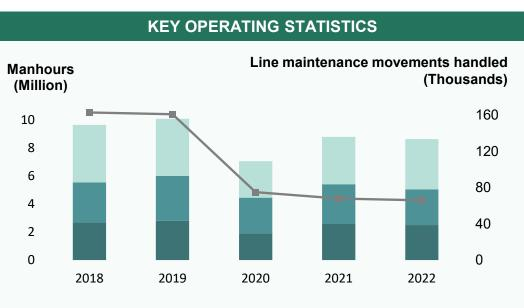
- Capacity will be further supplemented by increased passenger flight frequencies and destinations.
- ► Targeting 85% of pre-pandemic cargo capacity by the end of the year 2023.



### **2022 OVERVIEW – HAECO**

- ▶ HAECO profit decreased due to the absence of financial assistance provided by the US government.
- Profit increased disregarding the non-recurring government subsidy, reflecting principally a recovery in demand for engine overhaul.
- Line maintenance in Hong Kong remained weak.

KEY FINANCIAL DATA					
Recurring Profit/(Loss)					
НК\$М	2022	2021	Change %		
Airframe	(109)	206	-153%		
Cabin	(145)	(124)	n.a.		
Components	139	44	+216%		
Engine	469	352	+33%		
Others	(104)	(62)	n.a.		
Total	250	416	-40%		



Base maintenance manhours sold - HAECO Xiamen Base maintenance manhours sold - HAECO Americas Base maintenance manhours sold - HAECO Hong Kong Line maintenance movements handled - HAECO group

# HEALTHCARE

Hill-Rom

(

### HEALTHCARE

Adversely affected by COVID-19 restrictions in the Chinese Mainland



#### Columbia China Healthcare

- Opening of Suzhou and Shanghai Baoshan senior living facilities in January and December 2022, respectively.
- Increased operations and clinical partnerships at Wuxi Kaiyi Hospital.
- Jiaxing Kaiyi Hospital celebrated its first anniversary in May 2022.

#### DeltaHealth

- Increased patient volumes following the lifting of COVID-19 restrictions.
- Opened its oncology centre in the 1st quarter of 2022.
- Preparing to open a chest pain centre.

Shenzhen New Frontier United Family Hospital and HEAL Medical Group

- Shenzhen New Frontier United Family Hospital opened in May 2022 with strong growth since opening.
- HEAL Medical and HEAL Aesthetic opened in the 1st half of 2022. HEAL Medical Group currently operates three clinics in Hong Kong, including HEAL Oncology.



### SUSTAINABILITY AND ESG UPDATE

GUY BRADLEY, CHAIRMAN



### SUSTAINABILITY AND ESG UPDATE

#### 2022 HIGHLIGHTS

- **Sustainable finance** represented more than **35%** of total Group financing
- **SD Fund** allocated **HK\$21 million** to environmental projects at three operating companies
- Improvements in CDP Climate Change and DJSI ratings
- Completed Scope 3 GHG emissions inventory
- Developed an Internal Carbon Pricing mechanism to be trialed at three operating companies

#### TARGETS

- **50%** reduction in GHG emissions <sup>(1)</sup> by 2030, and **Net-Zero by 2050**
- 65% waste diversion from landfill <sup>(2)</sup> by 2030, and Zero Waste to landfill by 2050

**30%** reduction in water withdrawal <sup>(3)</sup> by 2030, and **Water Neutrality by 2050** 

30% women on Board by 2024



#### **PROGRESS** in 2022

**19% reduction in GHG emissions** compared with 2018 baseline

59% waste diversion

**11%** reduction in water withdrawal compared to a 2018 frozen efficiency baseline

Women represent 28.6% of our Board

HK\$55 million distributed by the Swire Group Charitable Trust HK\$76 million cash and in-kind donations by the Group





Hang Seng Corporate Sustainability Index Series Member 2022-2023 Sustainability Yearbook Member 2023 S&P Global ESG Score



Bloomberg Gender-Equality Index 2023 Member

Member of Dow Jones Sustainability Indices Powered by the S&P Global CSA





Notes: (1) Scope 1 + Scope 2 emissions only, against 2018 base year.

(2) Includes non-hazardous waste (where we exercise operational control). 2018 base year.

(3) Compared to a 2018 frozen efficiency baseline. Excluding bottling volume from Swire Coca-Cola.

#### **M** Swire pacific



### OUTLOOK

GUY BRADLEY, CHAIRMAN



### OUTLOOK

- Achieving strategic objectives of growing our core businesses and improving returns to shareholders remains our prime focus.
- The opening of the border between Hong Kong and the Chinese Mainland should have a significant positive impact to our businesses, particularly on our aviation businesses.
- Optimistic about the prospects for our businesses in 2023.

#### PROPERTY



Expect a strong recovery in retail property investment income in the Chinese Mainland and in the hotel business. The office market in Hong Kong is expected to remain weak in the near term.

#### BEVERAGES



Expect increase in volumes in the Chinese Mainland, while commodity prices are expected to be lower than the peak in 2022. The newly acquired bottling operations in South East Asia will contribute to profits.

#### AVIATION - Cathay Pacific



Expect passenger flight capacity will reach 70% of pre-COVID-19 levels by the end of 2023. Performance from associates will improve with the lifting of COVID-19 related measures.

#### AVIATION - HAECO



Expect improvement in results during the year with the recovery of international air traffic, despite a slower recovery from the COVID-19 impact.

#### Swire pacific







9TH MARCH 2023 | HONG KONG



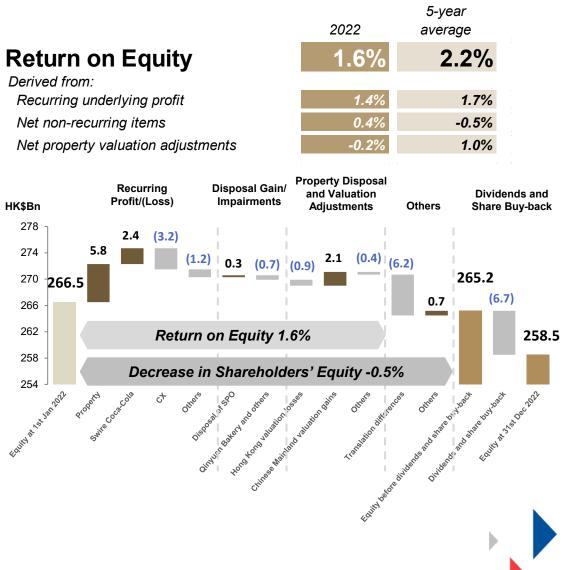
# APPENDIX



9TH MARCH 2023 | HONG KONG

### **2022 FINANCIAL SUMMARY – RETURN ON EQUITY**





#### **SWIRE PACIFIC**



## 2022 ANNUAL RESULTS

ANALYST BRIEFING

張園

ZHAN

9TH MARCH 2023 | HONG KONG