

Powerful Brands
Innovative Products
Exceptional People
Operational Excellence



2017 1H Interim Results Presentation

August 17th, 2017

Frank Chan

1H 2017 Results

1st Half Results

(US\$ m)	<u>1H 2016</u>	<u>1H 2017</u>	Change L	ocal Curr
Sales	\$2,686	\$2,882	+7.3%	+8.1%
Gross Profit	\$969	\$1,056	+9.0%	
Gross Margin %	36.1%	36.6%	+50 bps	
EBIT % of sales	\$201 7.5%	\$233 8.1%	+15.4%	
Net Profit % of sales	\$177 6.6%	\$204 7.1%	+15.5%	
EPS (cents)	9.69¢	11.17¢	+15.3%	
Interim Dividend (HK cents	s) 20.00¢	27.75¢	+38.8%	

1st Half Segment Results

(US\$ m)		<u>1H 2016</u>	<u>1H 2017</u>	Change L	ocal Curr
<u>Segment</u>					
Power	Sales Segment %	\$2,204 82.1%	\$2,467 85.6%	+11.9%	+12.5%
Equip.	Op Profit % of sales	\$185 8.4%	\$232 9.4%	+25.6%	
Floorcare & Appliance	Sales Segment %	\$481 17.9%	\$415 14.4%	-13.8%	-12.1%
7.pp.:	Op Profit % of sales	\$16 3.4%	\$1 0.1%	-97.8%	

1st Half Region Sales

(US\$ m)	<u>1H 2016</u>	<u>1H 2017</u>	Change L	ocal Curr
<u>Region</u>				
North America	\$2,023	\$2,201	+8.8%	+9.0%
Region %	75.3%	76.4%		
EMEA Region %	\$465 17.3%	\$446 15.5%	-4.1%	+0.8%
ROW (Rest of World)	\$197	\$235	+19.0%	+16.5%
Region %	7.4%	8.1%		

1st Half Income Statement

(US\$ m)	1H 2016	<u>1H 2017</u>	<u>Change</u>
Sales	\$2,686	\$2,882	+7.3%
Gross Profit % of sales	\$969 36.1%	\$1,056 36.6%	+9.0%
Selling, Distribution, & Advertising	\$400	\$431	+7.7%
Administrative Expenses	\$299	\$318	+6.4%
Research & Development	\$71	\$77	+8.6%
Total SG&A Expenses % of sales	\$770 28.7%	\$826 28.7%	+7.3%
Net Finance Cost	\$8	\$9	+13.7%
Profit before Income Tax	\$193	\$223	+15.5%
Income Tax Expenses	\$16	\$19	+15.6%
Net Profit % of sales	\$177 6.6%	\$204 7.1%	+15.5%

1st Half Financial Position

(US\$ m)	<u>1H 2016</u>	<u>1H 2017</u>	<u>Change</u>
Non-current Assets	\$1,864	\$1,943	+4.2%
Current Assets	\$3,214	\$3,481	+8.3%
Current Liabilities	\$2,236	\$2,187	-2.2%
Net Current Assets	\$978	\$1,294	+32.3%
Long-term Liabilities	\$610	\$705	+15.6%
Equity	\$2,233	\$2,532	+13.4%

2017 1st Half Gearing Trend

1H 2013 1H 2014 1H 2015 1H 2016 1H 2017

Gearing 26.2% 22.8% 17.7% 16.0%

1st Half Key Financial Figures

(US\$ m)	<u>1H 2016</u>	<u>1H 2017</u>	<u>Change</u>
Inventory	\$1,341	\$1,415	
Days	91	88	-3 days
Receivables	\$948	\$1,108	
Days	64	69	+5 days
Payables	\$1,274	\$1,403	
Days	86	87	+1 days
Net Working Capital	\$1,015	\$1,119	
% of Sales	18.8%	19.1%	
Cash Balance	\$744	\$818	+10.0%
CAPEX	\$81	\$72	-11.3%

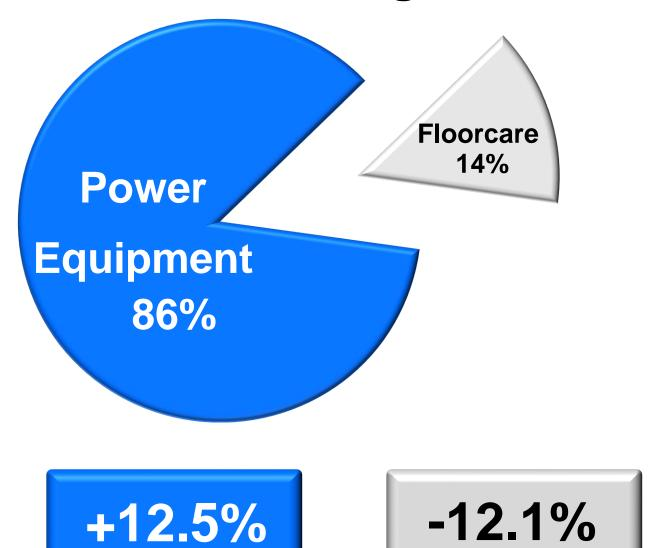
1st Half Debt Profile

(US\$ m)	<u>1H 2016</u>	<u>1H 2017</u>	<u>Change</u>
Cash Balance	\$744	\$818	+10%
Debt with Fixed Maturities	\$553	\$558	+1%
Working Capital Financing	\$547	\$484	-12%
Total Debt	\$1,100	\$1,042	-5%
Total Net Debt	\$357	\$224	-37%
Total Net Debt Floating Rate 100	• • • • • •	\$224 90% \$937	-37% -15%

Joe Galli

2017 1st Half Sales Growth

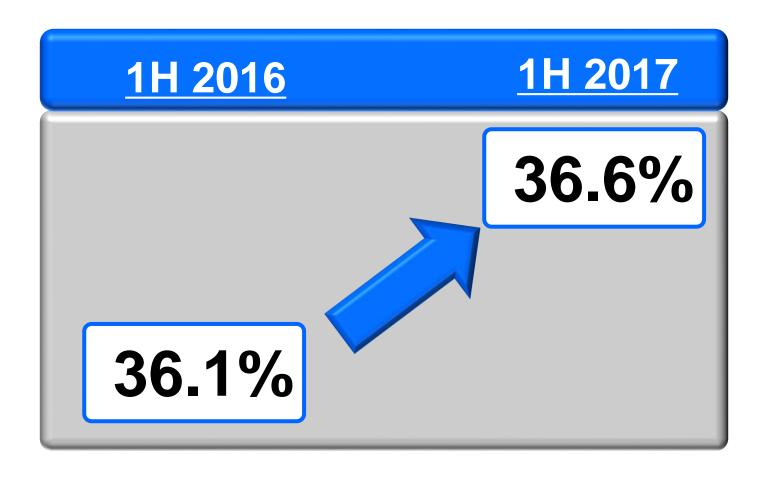
1st Half Segment Sales



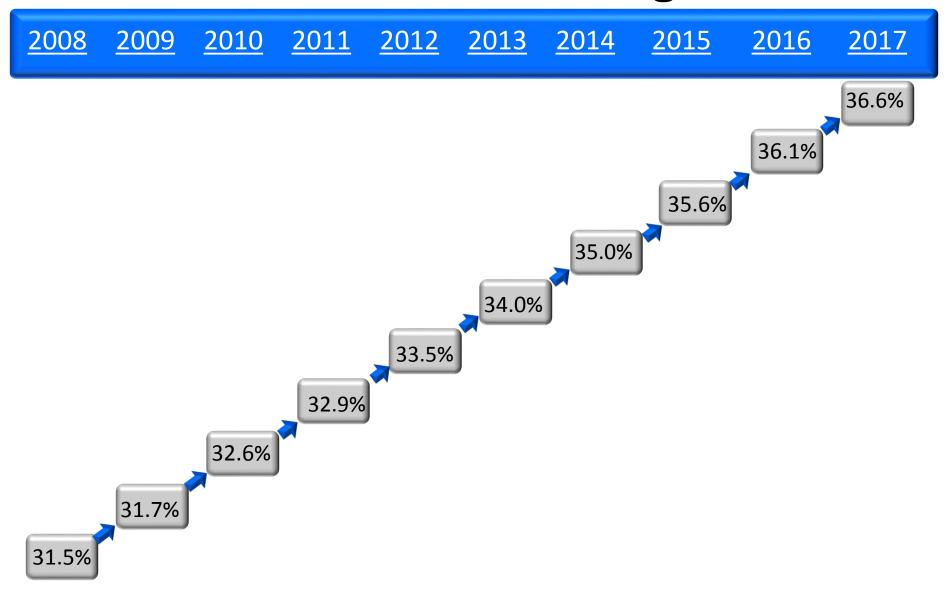
1st Half Results

(US \$m)	<u>1H 2016</u>	<u>1H 2017</u>	Change Local Curr
Sales	\$2,686	\$2,882	+7.3% +8.1%
Gross Margin %	36.1%	36.6%	+50bps
EBIT % of sales	\$201 7.5%	\$233 8.1%	+15.4%
Net Profit % of sales	\$177 6.6%	\$204 7.1%	+15.5%

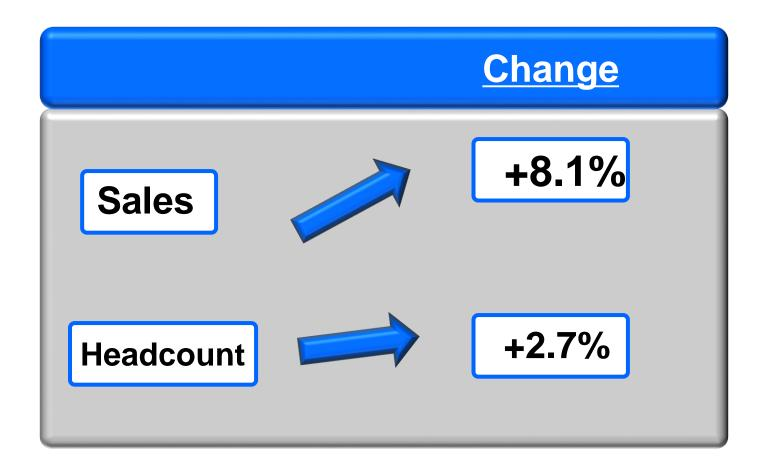
1st Half Gross Margin



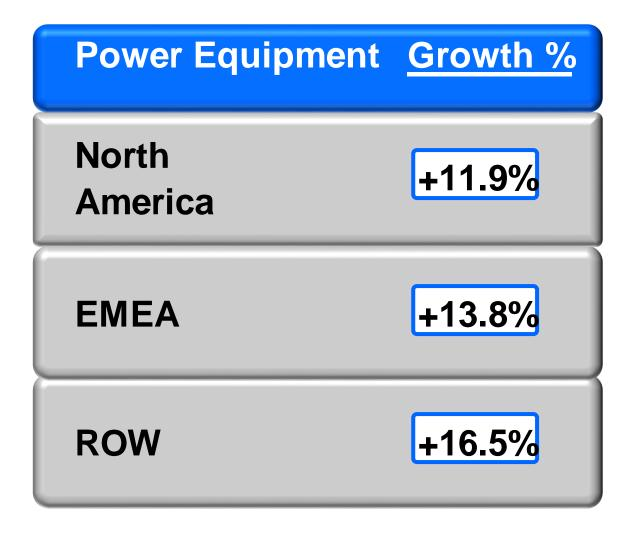
1st Half Gross Margin



1st Half Productivity Progress



2017 1st Half Sales




1st Half Sales



+20.1%



Milwaukee 2017 1st Half Sales



2017 1st Half Sales Growth

Power Equipment	Growth %
RYOBI®	10.4%
AEG	9.8%
Milwaukee	20.1%
Total:	12.5%





DUAL BATTERY MITER SAW



4-1/2" ANGLE GRINDER



CIRCULAR SAW



18-GAUGE OFFSET SHEAR



23 - GAUGE PIN NAILER



25FT DRAIN AUGUR



BOLT CUTTER



50 QT COOLING COOLER



NEW PRODUCTS



18V OUTDOOR





40V NEW PRODUCTS



40V OUTDOOR



CORDLESS RIDING MOWER



CORDLESS MOWER RANGE



18V ONE+ Stick Vac



18V ONE+ Wet/Dry Vac





HIGH TORQUE IMPACT WRENCHES



HIGH TORQUE IMPACT WRENCHES



M12 M18 FLIEL

IMPACT WRENCHES



7-1/4" DUAL BEVEL SLIDING MITER SAW





HACKZALL RECIP SAW





MUD MIXER





COMPACT HEAT GUN









RATCHETS





STAPLER





SOLDERING IRON









AIRSNAKE DRAIN CLEANING AIR GUN



DRAIN SNAKE w/ CABLE DRIVE



SWITCHPACK SECTIONAL DRUM SYSTEM





DRAIN CLEANING





RADIUS SITE LIGHT CHARGER





UNDERHOOD LIGHT



M12 M18 HIGH OUTPUT LIGHTING



PERSONAL LIGHTING



CARBIDE AX & TORCH BLADES



PACKOUT STORAGE



Screwdriver Range



Tape Measures



Hand Tools



REACT

