

Powerful Brands
Innovative Products
Exceptional People
Operational Excellence



2017 Annual Results Presentation

March 14, 2018

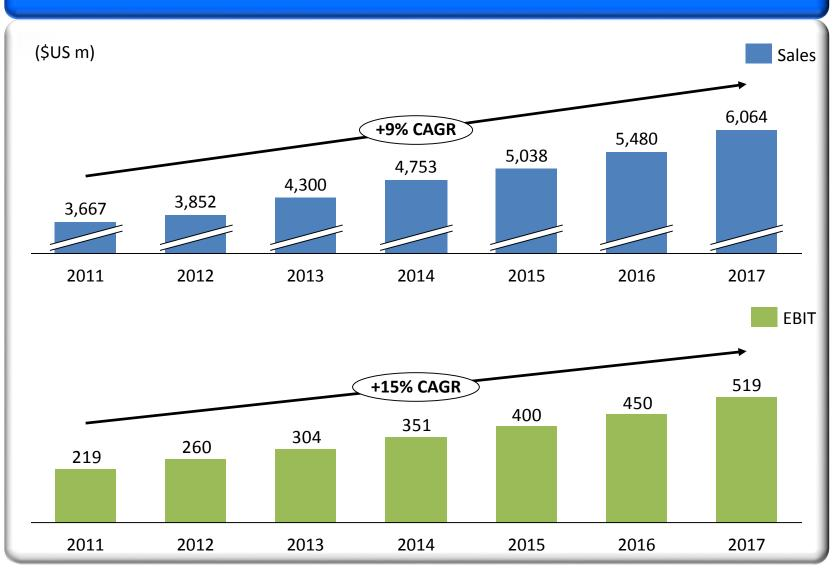
Frank Chan

Full Year Results

(US\$ m)	<u>2016</u>	<u>2017</u>	<u>Change</u>	
Sales	\$5,480	\$6,064	+10.6%	
Gross Profit	\$1,985	\$2,226	+12.1%	
Gross Margin %	36.2%	36.7%	+50 bps	
EBIT	\$450 8.2%	\$519 8.6%	+15.3%	
% of sales	8.2%			
Net Profit % of sales	\$409 7.5%	\$470 7.8%	+15.0%	
EPS (cents)	22.32¢	25.66¢	+15.0%	
Final Dividend (HK cents)	30.00¢	39.75¢	+32.5%	

Sales and EBIT





Segment Results

(US\$ m)		<u>2016</u>	<u>2017</u>	<u>Change</u>	
<u>Segment</u>					
Power	Sales Segment %	\$4,470 81.6%	\$5,138 84.7%	+14.9%	
Equip.	Op Profit % of sales	\$430 9.6%	\$512 10.0%	+18.9%	
	Sales	\$1,010	\$926	-8.3%	
Floorcare & Appliance	Segment %	18.4%	15.3%		
	Op Profit % of sales	\$20 2.0%	\$7	-62.4%	

Region Sales

(US\$ m)	<u>2016</u>	<u>2017</u>	<u>Change</u>
<u>Region</u> North America	\$4,161	\$4,626	+11.2%
Region %	75.9%	76.3%	
Europe	\$889	\$919	+3.3%
Region %	16.2%	15.1%	
ROW (Rest of World)	\$430	\$519	+20.8%
Region %	7.9%	8.6%	

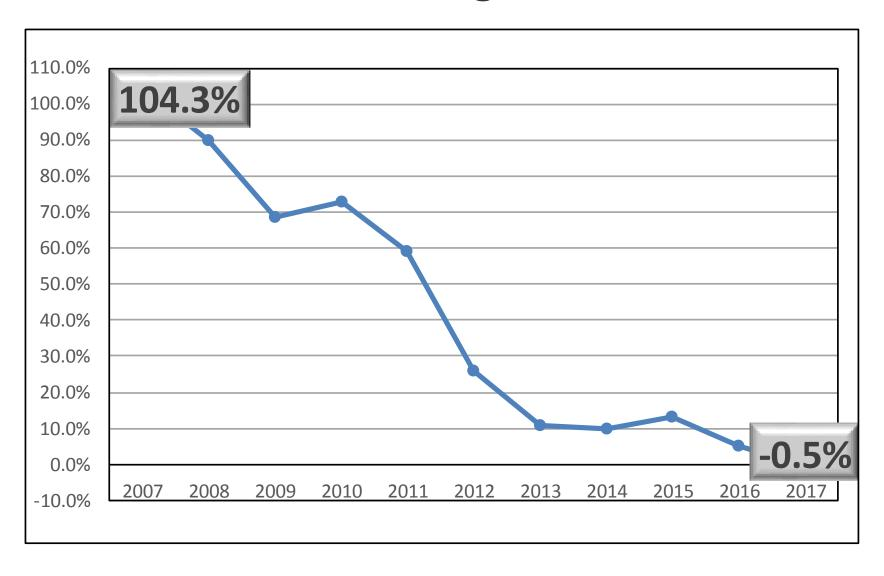
Income Statement

(US\$ m)	<u>2016</u>	2017	<u>Change</u>
Sales	\$5,480	\$6,064	+10.6%
Gross Profit % of sales	\$1,985 36.2%	\$2,226 36.7%	+12.1%
Selling, Distribution, & Advertising	\$794	\$925	+16.5%
Administrative Expenses	\$598	\$624	+4.2%
Research & Development	\$147	\$163	+11.1%
Total SG&A Expenses	\$1,540	\$1,712	+11.2%
% of sales	28.1%	28.2%	
Net Finance Cost	\$10	\$14	+35.0%
Profit before Income Tax	\$440	\$505	+14.9%
Income Tax Expenses	\$31	\$35	+11.9%
Net Profit % of sales	\$409 7.5%	\$470	+15.0%

Financial Position

(US\$ m)	<u>2016</u>	<u>2017</u>	<u>Change</u>
Non-current Assets	\$1,923	\$1,964	+2.2%
Current Assets	\$3,197	\$3,634	+13.7%
Current Liabilities	\$2,070	\$2,145	+3.7%
Net Current Assets	\$1,128	\$1,489	+32.0%
Long-term Liabilities	\$652	\$712	+9.3%
Equity	\$2,400	\$2,741	+14.2%

Gearing Trend



Key Financial Figures

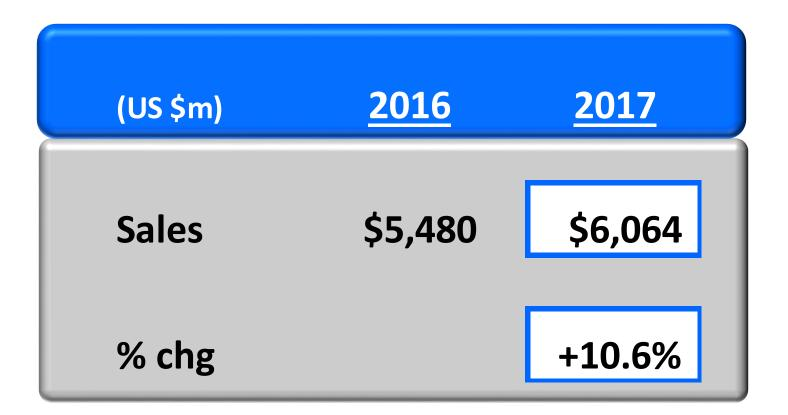
(US\$ m)	<u>2016</u>	<u>2017</u>	<u>Change</u>
Inventory	\$1,296	\$1,467	
Days	86	88	+2 days
Receivables	\$935	\$1,106	
Days	62	67	+5 days
Payables	\$1,331	\$1,574	
Days	89	95	+6 days
Net Working Capital	\$900	\$999	
% of Sales	16.4%	16.5%	
Cash Balance	\$805	\$864	+7.3%
САРЕХ	\$190	\$205	+7.8%

Debt Profile

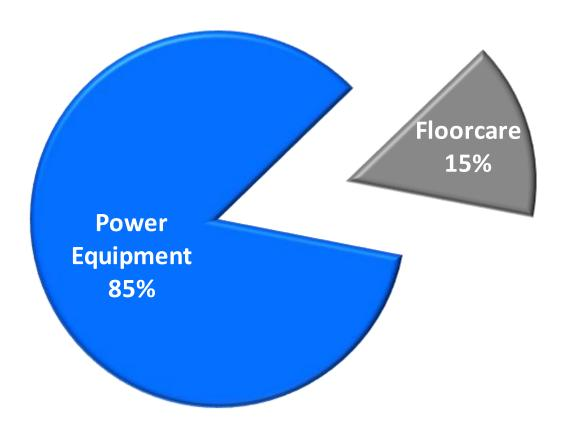
(US\$ m)		<u>2016</u>	<u>2017</u>	<u>Change</u>
Cash Balance		\$805	\$864	+7.3%
Debt with Fixed Maturities		\$554	\$564	+1.8%
Working Capital Financing		\$375	\$285	-24.0%
Total Debt		\$929	849	-8.6%
Total Net Debt		\$124	-\$15	-111.8%
Floating Rate	100%	\$929	88 % \$744	-19.9%
Fixed Rate	0%	\$0	12 % \$105	N/A
LT Debts - due after 1 year	53%	491	66% \$564	+14.9%
ST Debts - due within 1 year	47%	438	34 % \$285	-35.0%

Joe Galli

Full Year Sales



2017 Sales



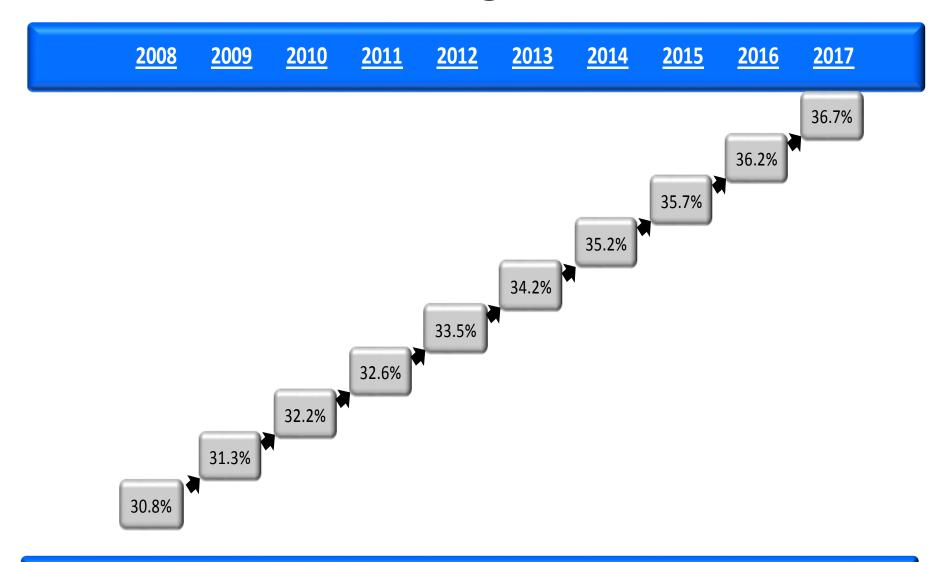
+14.9%
% Reported Growth

-8.3%
% Reported Growth

Full Year Results

(US \$m)	<u>2016</u>	<u>2017</u>	<u>Change</u>
Sales	\$5,480	\$6,064	+10.6%
Gross Margin %	36.2%	36.7%	+50 bps
EBIT	\$450	\$519	+15.3%
% of sales	8.2%	8.6%	
Net Profit	\$409	\$470	+15.0%
% of sales	7.5%	7.8%	

Gross Margin Trend

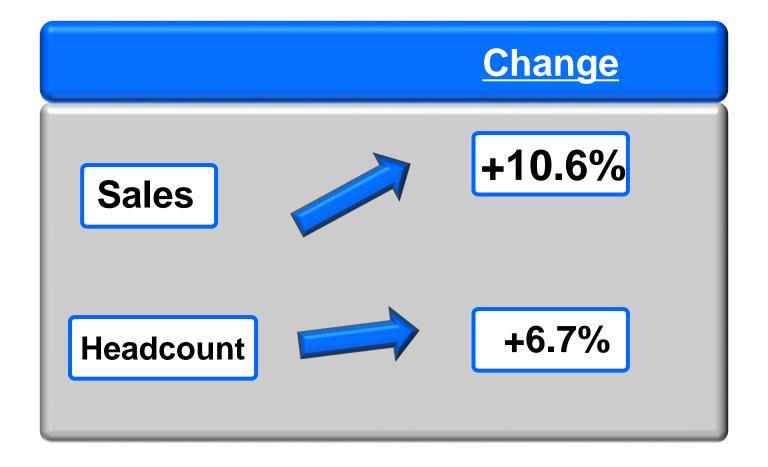


9 years of Gross Margin improvement

Working Capital

(US\$ m)	<u>2016</u>	<u>2017</u>	<u>Change</u>
Inventory	\$1,296	\$1,467	
Days	86	88	+2 days
Receivables	\$935	\$1,106	
Days	62	67	+5 days
Payables	\$1,331	\$1,574	
Days	89	95	+6 days
WC % of Sales	+16.4%	+16.5%	
2017 Free Cash Fl	ow	\$334M	

Productivity Progress



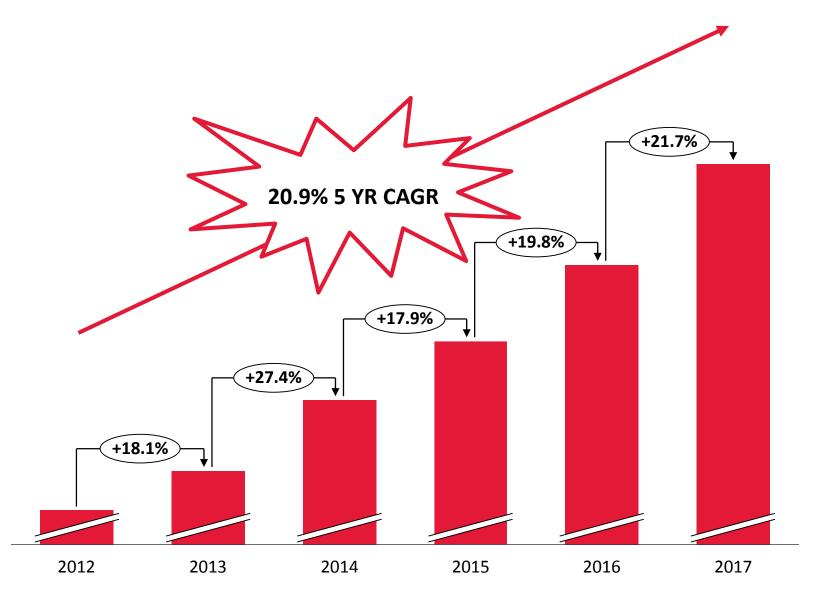
2017 Sales



+21.7%

% Reported Growth

Global Milwaukee Sales Growth %



Note: Results based on actual rate



REGION	% Growth
NA	+20.5%
Europe	+23.7%
ANZ	+33.6%
ROW	+24.0%

Global Served Market – 2022



Served Market - 2022







NEXT GENERATION FUEL DRILLS & IMPACT DRIVER





COMPACT INFLATOR





RIVET TOOL





OUTDOOR POWER EQUIPMENT





DRAINCLEANING EQUIPMENT





SITE LIGHT WITH FLOOD MODE



RADIUS ROVER ROCKET

HIGH OUTPUT LIGHTING

Milwet



Milwakee





HOLE DOZER.

CARBIDE TEETH



DUST TRAP



STORAGE



PACKOUT[™] MODULAR STORAGE SYSTEM



DATA COMM TOOLS



MECHANICS TOOLS



REDSTICK* CONCRETE LEVELS



HAND TOOLS





EVERCHARGE STICK VACUUM



PROJECT VACUUM



DEVOUR DEBRIS SWEEPER



POOL VACUUM



CORDLESS CLEANING



LIGHTING



15VLITHIUM 40VLITHIUM

CORDLESS MOWER RANGE



18VLITHIUM 40VLITHIUM



CORDLESS STICK VACS



SmartWash CARPET CLEANER



Vax BLADE CORDLESS

