

Powerful Brands
Innovative Products
Exceptional People
Operational Excellence



2020 Interim Results Presentation

August 13th, 2020

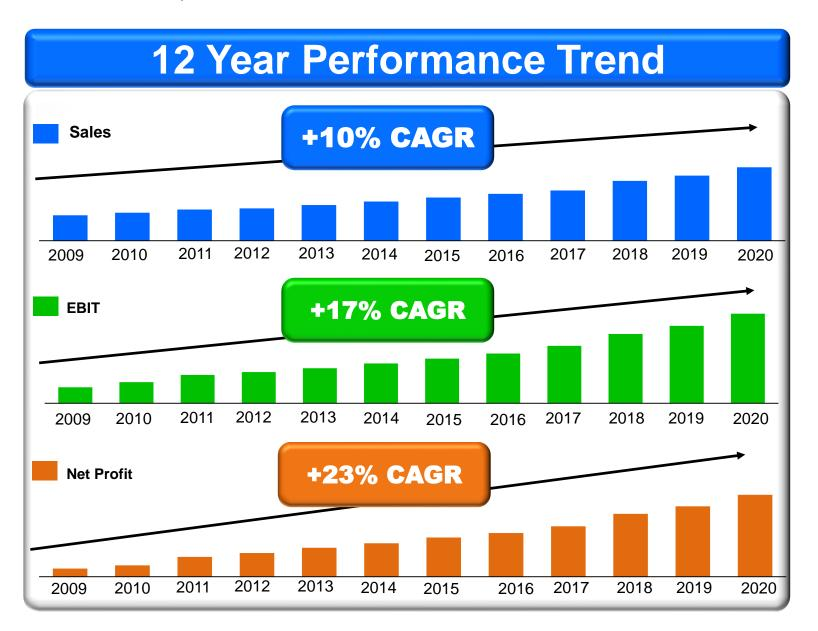
Frank Chan

1H 2020 Results

1st Half Results

	<u>1H 2019</u>	1H 2020	<u>Change</u>
Sales	\$3,728	\$4,206	+12.8%
Gross Profit	\$1,403	\$1,597	+13.9%
Gross Margin %	37.6%	38.0%	+40 bps
EBIT	\$314	\$363	+15.6%
% of sales	8.4%	8.6%	
Net Profit	\$285	\$332	+16.3%
% of sales	7.6%	7.9%	
EPS (cents)	15.61¢	18.14¢	+16.2%
Interim Dividend (HK cents)	45.00¢	53.00¢	+17.8%

Sales, EBIT & Net Profit 1st Half



1st Half Segment Results

<u>Segment</u>		<u>1H 2019</u>	<u>1H 2020</u>	<u>Change</u>	<u>LC</u>
	Sales	\$3,322	\$3,748	+12.8%	+14.0%
Power	Segment %	89.1%	89.1%		
Equipment					
	Op Profit	\$314	\$359	+14.5%	
	% of sales	9.5%	9.6%		
	Sales	\$406	\$458	+12.7%	+13.6%
Floorcare &	Segment %	10.9%	10.9%		
Appliance					
	Op Profit	\$0.1	\$3.6	+\$3.5m	
	% of sales	0.0%	0.8%		

1st Half Region Sales

Region	<u>1H 2019</u>	<u>1H 2020</u>	<u>Change</u>	<u>LC</u>
North America	\$2,845	\$3,252	+14.3%	+14.5%
Region %	76.3%	77.3%		
Europe	\$595	\$628	+5.4%	+8.2%
Region %	16.0%	14.9%		
Rest of World	\$288	\$326	+13.3%	+21.0%
Region %	7.7%	7.8%		

1st Half Income Statement

	<u>1H 2019</u>	<u>1H 2020</u>	<u>Change</u>
Sales	\$3,728	\$4,206	+12.8%
Gross Profit % of sales	\$1,403 37.6%	\$1,597 38.0%	+13.9%
Selling, Distribution, & Advertising	\$582	\$671	+15.3%
Administrative Expenses	\$403	\$448	+11.3%
Research & Development	\$108	\$121	+11.3%
Total SG&A Expenses % of sales	\$1,093 29.3%	\$1,240 29.5%	+13.4%
Net Finance Cost	\$7	\$7	-5.1%
Profit before Income Tax	\$307	\$356	+16.1%
Income Tax Expense	(\$22)	(\$24)	+13.4%
Net Profit % of sales	\$285 7.6%	\$332 7.9%	+16.3%

1st Half Financial Position

	<u>1H 2019</u>	1H 2020	<u>Change</u>
Non-current Assets	\$2,529	\$2,769	+9.5%
Current Assets	\$4,767	\$5,927	+24.3%
Current Liabilities	\$3,145	\$3,807	+21.0%
Net Current Assets	\$1,622	\$2,120	+30.7%
Long-term Liabilities	\$971	\$1,302	+34.1%
Equity	\$3,181	\$3,587	+12.8%

1st Half Gearing Trend

	<u>1H 2014</u>	<u>1H 2015</u>	<u>1H 2016</u>	<u>1H 2017</u>	<u>1H 2018</u>	<u>1H 2019</u>	1H 2020
Gearing	22.8%	17.7%	16.0%	8.8%	1.8%	13.1%	4.0%

1H Financial Figures

	<u>1H 2019</u>	<u>1H 2020</u>	<u>Change</u>
Inventory	\$1,961	\$2,327	
Days	94	102	+8 days
Receivables	\$1,319	\$1,500	
Days	63	65	+2 days
Payables	\$1,885	\$2,501	
Days	91	109	+18 days
Net Working Capital	\$1,395	\$1,326	
% of Sales	18.4%	15.8%	
Cash Balance	\$1,206	\$1,715	+42.2%
CAPEX	\$211	\$117	(44.4%)

1st Half Debt Profile

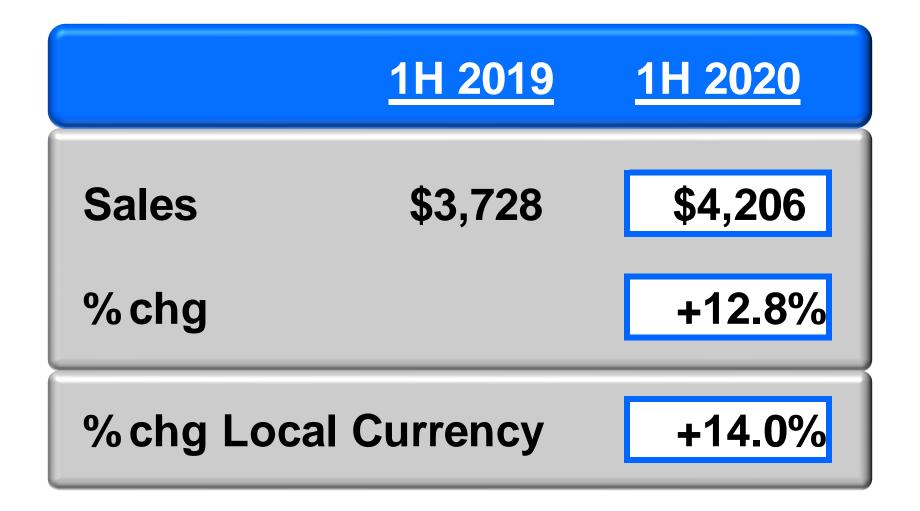
	2	2H 2019	<u>1H 2020</u>	<u>Change</u>
Cash Balance	,	\$1,412	\$1,715	+21.5%
Debt with Fixed Maturities		\$863	\$1,063	+23.1%
Working Capital Financing		\$564	\$796	+41.0%
Total Debt	,	\$1,427	\$1,859	+30.2%
Total Net Debt		\$16	\$144	+822.7%
Floating Rate	76%	\$1,082	69% \$1,283	+18.5%
Fixed Rate	24%	\$345	31% \$576	+66.9%
LT Debts - due after 1 year	53%	\$755	50% \$931	+23.4%
ST Debts - due within 1 year	47%	\$672	50% \$928	+38.0%

Joe Galli

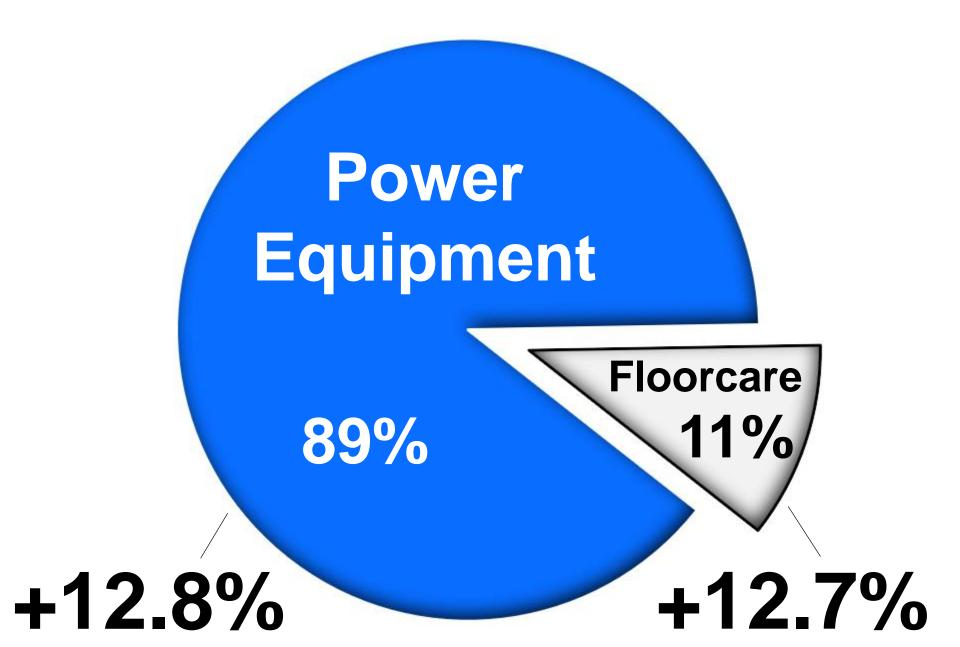
"A crisis does not build character.

A crisis reveals it."

2020 1st Half Sales Growth



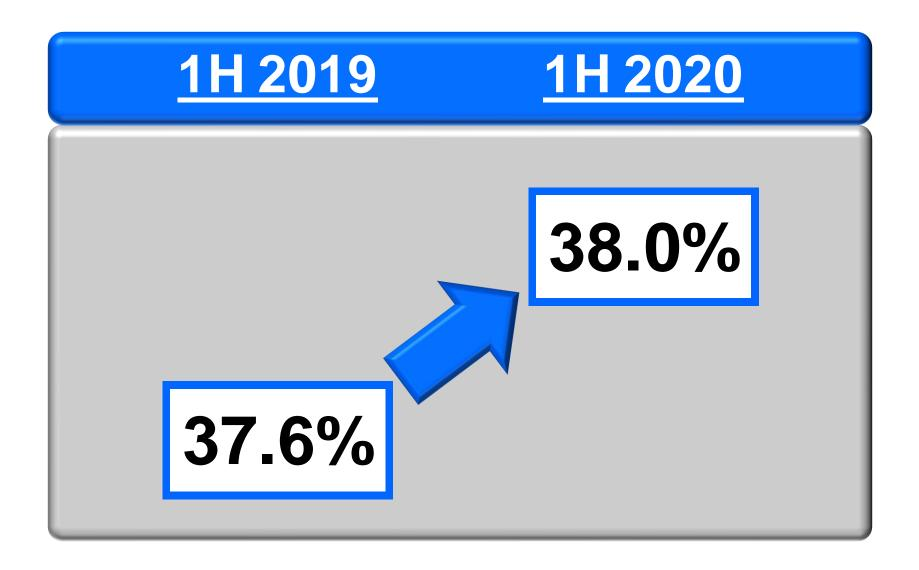
2020 1st Half Sales



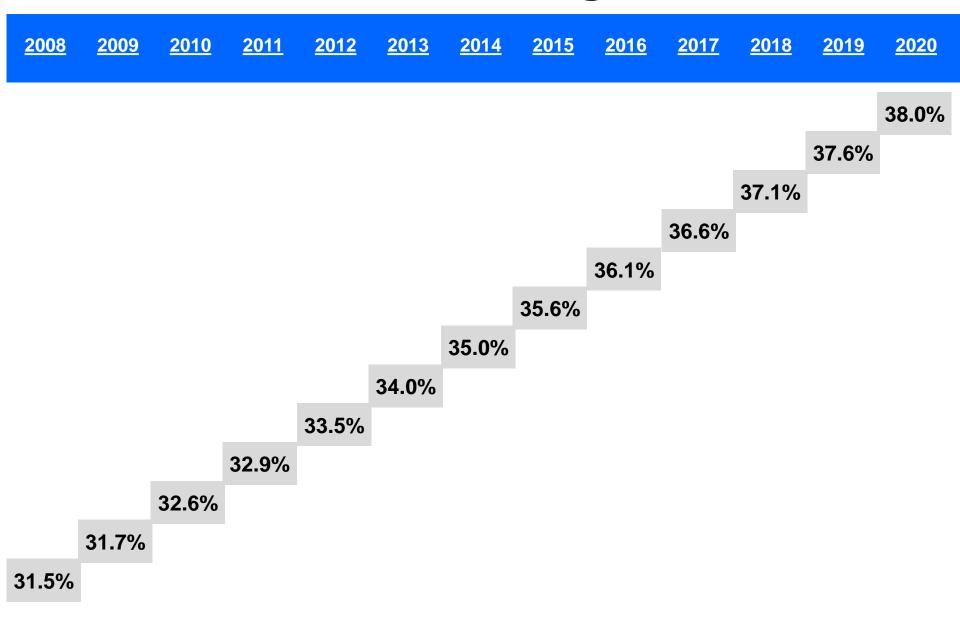
1st Half Results

	<u>2019</u>	<u>2020</u>	<u>Change</u>
Sales	\$3,728	\$4,206	+12.8%
Gross Margin %	37.6%	38.0%	+40 bps
SGA %	29.3%	29.5%	+20 bps
EBIT	\$314	\$363	+15.6%
% of sales	8.4%	8.6%	
Net Profit	\$285	\$332	+16.3%
% of sales	7.6%	7.9%	

1st Half Gross Margin



1st Half Gross Margin Trend



2020 1H Working Capital

	<u>1H 2019</u>	<u>1H 2020</u>	<u>Change</u>
Inventory	\$1,961	\$2,327	0.4
<i>Days</i> Receivables	94 \$1,319	\$1,500	+8 days
Days	63	65	+2 days
Payables Days	\$1,885 91	\$2,501 109	+18 days
WC % of Sale		+15.8%	

Leadership Development Program



Sales • Marketing • Engineering • Ops

2020 Sales



+13.3%

Milwaukee 2020 Sales +12.8% +8.5% Europe **North America** +27.6% **ROW**





















OSCILLATING TOOL BLADES



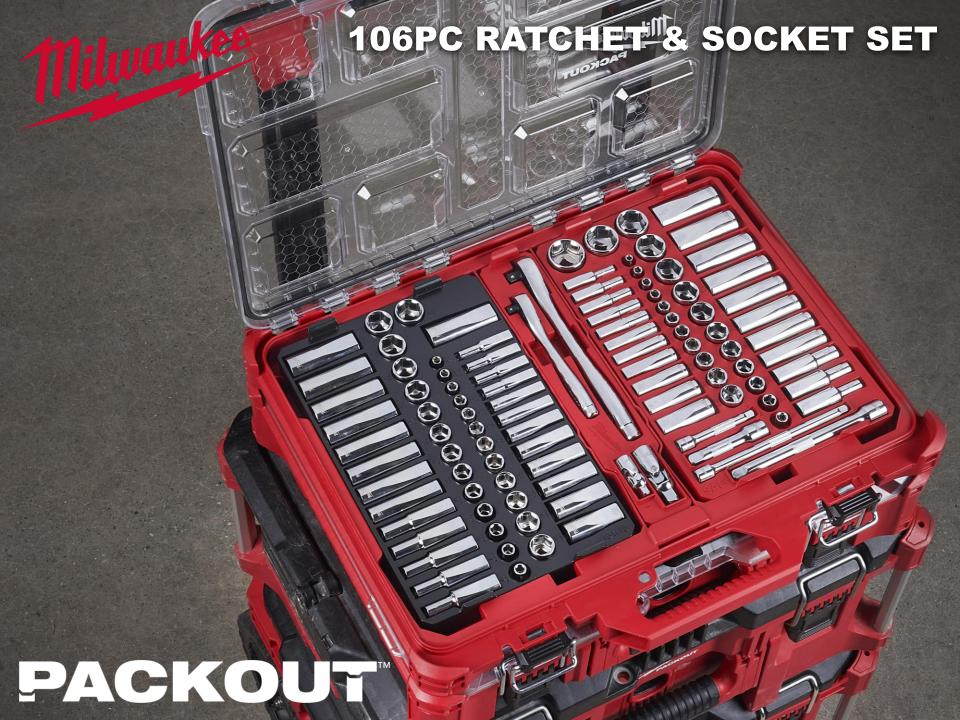






























+25.0%



RYOBI CORDLESS MOWERS

RYOBI CORDLESS

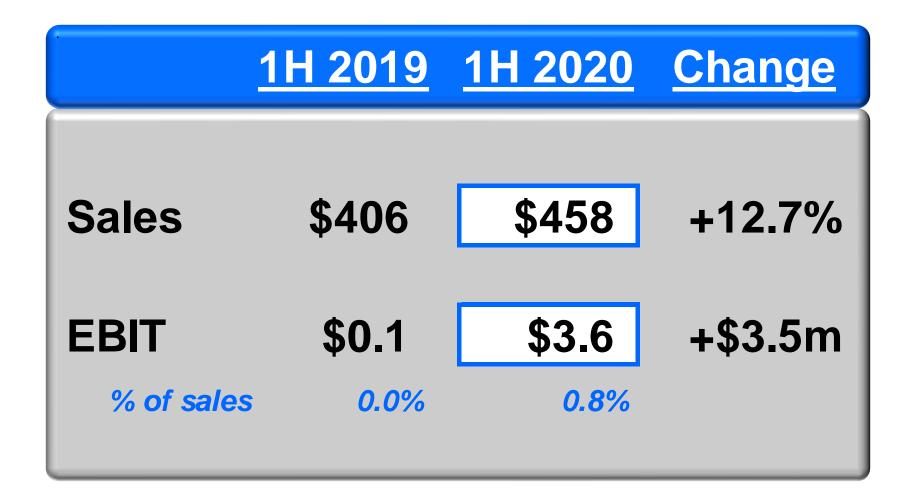








2020 1st Half Floorcare Results







SMARTWASH





Just the Beginning