

天安中國投資有限公司

TIAN AN CHINA INVESTMENTS COMPANY LIMITED

(Stock Code 股份代號: 28)



ANNUAL REPORT 2010 年報

目錄 Contents

| 公司資料 | Corporate Information | |
|-----------|--|-----|
| 董事總經理報告 | Managing Director's Statement | 4 |
| 管理層討論及分析 | Management Discussion and Analysis | 10 |
| 經營回顧 | Operational Review | 10 |
| 財務回顧 | Financial Review | 14 |
| 項目回顧 | Project Review | 10 |
| • 主要物業發展 | Major Property Development | 10 |
| • 主要物業投資 | Major Property Investments | 24 |
| • 其他投資 | Other Investments | 26 |
| 物業發展資料 | Particulars of Property Development | 27 |
| 發展中物業資料 | Particulars of Properties under Construction | 3. |
| 物業及酒店投資資料 | Particulars of Property and Hotel Investments | 32 |
| 企業管治報告 | Corporate Governance Report | 3! |
| 董事會報告 | Directors' Report | 53 |
| 獨立核數師報告 | Independent Auditor's Report | 76 |
| 綜合收益賬 | Consolidated Income Statement | 78 |
| 綜合全面收益表 | Consolidated Statement of Comprehensive Income | 80 |
| 綜合財務狀況表 | Consolidated Statement of Financial Position | 8 |
| 公司財務狀況表 | Company Statement of Financial Position | 83 |
| 綜合權益變動表 | Consolidated Statement of Changes in Equity | 84 |
| 綜合現金流動表 | Consolidated Statement of Cash Flows | 86 |
| 綜合財務報表附註 | Notes to the Consolidated Financial Statements | 89 |
| 財務概要 | Financial Summary | 204 |

公司資料

Corporate Information

董事會

執行董事

胡愛民,*副主席* 宋增彬,*副主席* 李成偉,董事總經理 黃清海,副董事總經理

馬申,*副總裁* 勞景祐

为京伯 杜燦生

非執行董事

李成輝,主席

鄭慕智 李樹賢

獨立非執行董事

鄭鑄輝

金惠志

魏華牛

楊麗琛

執行委員會

李成偉,主席

黃清海

馬申

勞景祐

杜燦生

薪酬委員會

鄭鑄輝,主席

金惠志

魏華生 楊麗琛

審核委員會

魏華生,主席

鄭鑄輝

鄭慕智

金惠志

楊麗琛

BOARD OF DIRECTORS

Executive Directors

Hu Aimin, *Deputy Chairman*Song Zengbin, *Deputy Chairman*Patrick Lee Seng Wei, *Managing Director*Ng Qing Hai, *Deputy Managing Director*Ma Sun, *Deputy Managing Director*Edwin Lo King Yau

Non-Executive Directors

Lee Seng Hui, *Chairman* Moses Cheng Mo Chi Lee Shu Yin

Tao Tsan Sang

Independent Non-Executive Directors

Francis J. Chang Chu Fai Jin Hui Zhi Ngai Wah Sang Lisa Yang Lai Sum

EXECUTIVE COMMITTEE

Patrick Lee Seng Wei, *Chairman*Ng Qing Hai
Ma Sun
Edwin Lo King Yau
Tao Tsan Sang

REMUNERATION COMMITTEE

Francis J. Chang Chu Fai, *Chairman* Jin Hui Zhi Ngai Wah Sang Lisa Yang Lai Sum

AUDIT COMMITTEE

Ngai Wah Sang, *Chairman* Francis J. Chang Chu Fai Moses Cheng Mo Chi Jin Hui Zhi Lisa Yang Lai Sum

公司資料

Corporate Information

往來銀行

香港

中國銀行(香港)有限公司東亞銀行有限公司中信銀行國際有限公司香港上海滙豐銀行有限公司渣打銀行(香港)有限公司永亨銀行有限公司

中國內地

註冊辦事處

香港灣仔告士打道138號聯合鹿島大廈22樓 電話: 2533 3233 傳真: 2845 3034

電郵:info@tiananchina.com

股份過戶登記處

卓佳秘書商務有限公司 香港 皇后大道東28號 金鐘匯中心26樓

公司秘書

容綺媚

核數師

德勤 • 關黃陳方會計師行

律師

萬盛國際律師事務所 胡百全律師事務所

股份代號

28

網站

http://www.tiananchina.com http://www.irasia.com/listco/hk/tiananchina/ index.htm

BANKERS

Hong Kong

Bank of China (Hong Kong) Limited
The Bank of East Asia, Limited
CITIC Bank International Limited
The Hongkong and Shanghai Banking Corporation Limited
Standard Chartered Bank (Hong Kong) Limited
Wing Hang Bank, Limited

Mainland China

Bank of China
Bank of Communications
China Construction Bank Corporation
China Merchants Bank
Industrial and Commercial Bank of China
Shenzhen Development Bank Co., Ltd.

REGISTERED OFFICE

22nd Floor, Allied Kajima Building 138 Gloucester Road, Wanchai, Hong Kong

Tel. : 2533 3233 Fax : 2845 3034

E-mail: info@tiananchina.com

SHARE REGISTRAR

Tricor Secretaries Limited 26th Floor, Tesbury Centre 28 Queen's Road East Hong Kong

COMPANY SECRETARY

Cindy Yung Yee Mei

AUDITOR

Deloitte Touche Tohmatsu

SOLICITORS

Mallesons Stephen Jaques P. C. Woo & Co.

STOCK CODE

28

WEBSITES

http://www.tiananchina.com http://www.irasia.com/listco/hk/tiananchina/ index.htm

Managing Director's Statement

本人欣然宣佈二零一零年之全年業績。

I am pleased to present to you the annual results for 2010.

財務業績

本集團截至二零一零年十二月三十一日止年度之收入為1,412.0百萬港元(二零零九年:1,083.5百萬港元),較去年收入增加30%。本公司股東應佔溢利為1,432.5百萬港元(二零零九年:1,067.4百萬港元),較二零零九年增加34%。

溢利增加之理由是:

- (1) 租金收入增加60%;
- (2) 出售附屬公司之收益613.7百萬港元;及
- (3) 上海聯合水泥廠場地動拆遷補償扣除所得 税及非控股權益應佔溢利後之本公司股東 應佔溢利192.6百萬港元。

每股盈利為95.07港仙(二零零九年:70.84港仙),而於二零一零年年底,本公司股東應佔每股賬面資產淨值為8.36港元(二零零九年:7.22港元)。

股息

本公司之董事會已建議派發截至二零一零年十二月三十一日止年度之末期股息每股10港仙(二零零九年:每股7港仙)予於二零一一年五月二十日(星期五)名列本公司股東名冊內之本公司股東(「股東」)。

FINANCIAL RESULTS

The revenue of the Group for the year ended 31st December, 2010 was HK\$1,412.0 million (2009: HK\$1,083.5 million), an increase of 30% compared to the year before. The profit attributable to owners of the Company was HK\$1,432.5 million (2009: HK\$1,067.4 million), representing a 34% increase over 2009.

The increase in profit was the result of:

- (1) an increase in rental income of 60%;
- (2) gain on disposal of subsidiaries of HK\$613.7 million; and
- (3) profit attributable to the owners of the Company of HK\$192.6 million for Shanghai Allied Cement factory site relocation compensation, after deducting the income taxation and income attributable to the non-controlling interests.

Earnings per share amounted to HK95.07 cents (2009: HK70.84 cents), while net asset value per share attributable to owners of the Company was HK\$8.36 at the end of 2010 (2009: HK\$7.22).

DIVIDEND

The board of directors of the Company has recommended a final dividend of HK10 cents per share for the year ended 31st December, 2010 (2009: HK7 cents per share) payable to the shareholders of the Company ("Shareholders") whose names appear on the register of members of the Company on Friday, 20th May, 2011.

Managing Director's Statement

暫停辦理股份過戶登記

本公司將於二零一一年五月十七日(星期二)至二零一一年五月二十日(星期五)(包括首尾兩天)暫停辦理本公司股份過戶登記,在此期間本公司股份之轉讓手續將不予辦理。為為了。 高獲享末期股息資格,須於二零一一年五月十六日(星期一)下午四時三十分前將所過戶至十分前將份過戶至記處卓佳秘書商務有限公司之股份過戶至記處卓佳秘書商務有限公司(地址為香份過戶至記手續。待股東於本公司即將舉行之股東週年大會上批准後,預期股息單將於二字式寄發予股東。

業務回顧

本集團主要經營範圍包括:在中國開發高檔住宅、別墅、辦公樓及商用物業,物業投資及物業管理,以及生產、銷售及買賣水泥和熟料。

以下為本集團於二零一零年之成績概述:

(1) 本集團繼續出售非核心資產。於本年度, 本集團完成出售天津國際大厦、深圳天安 國際大廈之權益及重組上海明苑別墅之權 益。本集團預期出售江門天安花園將於二 零一一年上半年完成。本集團亦正與肇慶 項目之買家進行積極協商從而最佳地完成 銷售,討論進展良好及本集團相信以天安 滿意的條款完成出售肇慶項目權益的可能 性很高。

CLOSURE OF REGISTER OF MEMBERS

The register of members of the Company will be closed from Tuesday, 17th May, 2011 to Friday, 20th May, 2011 (both days inclusive), during which period no transfer of shares of the Company will be registered. In order to qualify for the final dividend, all transfer forms accompanied by the relevant share certificates must be lodged with the Company's share registrar, Tricor Secretaries Limited of 26th Floor, Tesbury Centre, 28 Queen's Road East, Hong Kong for registration not later than 4:30 p.m. on Monday, 16th May, 2011. Subject to approval by the Shareholders at the forthcoming annual general meeting of the Company, dividend warrants are expected to be despatched to the Shareholders by post on or around Friday, 10th June, 2011.

BUSINESS REVIEW

The Group is engaged principally in the development of high-end apartments, villas, office buildings and commercial properties, property investment and property management, as well as the manufacture, sale and trading of cement and clinker in China.

An outline of our achievements in 2010 is described below:

(1) We have continued to dispose of non-core assets. During the year, we have completed the disposal of our interest in Tianjin International Building, Shenzhen Tian An International Building and restructured our interest in Shanghai Elegant Garden. We expect the disposal of Jiangmen Tian An Garden to be completed in the first half of 2011. We are also in active negotiations with the buyer of the Zhaoqing project as to how best to complete the sale. Discussions are progressing well and we believe that there is a strong likelihood of completion of the disposal of our interest in Zhaoqing project on terms satisfactory to Tian An.

Managing Director's Statement

- (2) 本集團二零一零年之應佔總銷售為 126,600平方米(二零零九年:91,700平 方米),增加38%。於回顧年度內,已完 成住宅/商業物業之應佔總樓面面積約 為77.500平方米(二零零九年:34.700平 方米),增加123%。截至二零一零年年 底,應佔在建總樓面面積約為470,600平 方米(二零零九年:550,400平方米),較 二零零九年減少14%,包括上海天安別 墅(二期一批)、上海天安豪園(一期一批 及二批)、無錫曼哈頓(一期)、南通天安 花園(四期及五期)、常州天安別墅(二期 一批)、江門天安花園、南京天安數碼城 (一期)、常州天安數碼城(一期二批)、深 圳天安龍崗數碼新城(二期)、佛山天安南 海數碼新城(三期)及廣州天安番禺節能科 技園(五期)。
- (2) Total attributable sales of the Group amounted to 126,600 m² in 2010 (2009: 91,700 m²), representing an increase of 38%. A total attributable GFA of approximately 77,500 m² (2009: 34,700 m²) of residential/commercial properties was completed during the year under review, representing an increase of 123%. By the end of 2010, a total attributable GFA of approximately 470,600 m² (2009: 550,400 m²) was under construction, representing a 14% decrease over 2009, including Shanghai Tian An Villa (Phase 2 Part 1), Shanghai Tian An Place (Phase 1 Parts 1 and 2), Wuxi The Manhattan (Phase 1), Nantong Tian An Garden (Phases 4 and 5), Changzhou Tian An Villas (Phase 2 Part 1), Jiangmen Tian An Garden, Nanjing Tian An Cyber Park (Phase 1), Changzhou Tian An Cyber Park (Phase 1), Foshan Tian An Nanhai Cyber Park (Phase 3) and Guangzhou Tian An Panyu Hi-Tech Ecological Park (Phase 5).
- (3) 租金收入較二零零九年增加60%。於二 零零九年年底對上海西庭網球俱樂部和公 寓之收購改善本集團之租金收入。
- (3) Rental income increased by 60% as compared with 2009. The acquisition of Shanghai Racquet Club & Apartments at the end of 2009 has improved the rental income of the Group.
- (4) 本集團與相關之地區政府持續協商更有效 地遷移上海天安豪園地塊上餘下之居民, 並欣然匯報在這方面取得重大的進展。上 海天安陽光半島項目(或稱作「麵粉廠」發 展項目)亦於遷移最後幾戶居民之後期階 段。
- (4) We have been in ongoing negotiation with the relevant district government as to how best to relocate the remaining squatters from Shanghai Tian An Place, and are pleased to report significant progress in this regard. We are also in an advanced stage of relocating the last few families from the Shanghai Sunshine Peninsula project also known as the "Flour Mill" development.
- (5) 本集團將繼續大力投資於數碼城項目。本集團於華南之數碼城進展良好。位於深圳、番禺、龍崗及佛山之項目表現均符合預期。就華東之數碼城而言,常州數碼城(一期)的建造已於二零一零年完成,而南京數碼城(一期)建造工程預計於二零一年內完成。於二零一零年內及二零一一年內完成。於二零一零年內及二零一一年內完成。於二零一零年內及二零一一年內完成。於二零一零年內及二零一一年初,本集團已購入之額外土地儲備為西灣(240畝)、無錫(160畝)、五陰(240畝)、五陰(260畝)及重慶(380畝),以擬興建綜合商務園。本集團亦繼續與當地機關商討,以增加位於天津(於東麗區)(870畝)、無錫(215畝)及南通(80畝)之土地儲備。
- (5) We will continue to devote significant efforts to our cyberpark investments. Our southern cyberparks have been progressing well. The projects in Shenzhen, Panyu, Longgang and Foshan all performed in line with our expectations. As far as our eastern cyberparks are concerned, construction of Changzhou Cyberpark (Phase 1) has been completed in 2010 and we expect completion of construction works for our Nanjing Cyberpark (Phase 1) in 2011. During 2010 and the early part of 2011, we have acquired additional landbank in Dongguan (240 mu), Wuxi (160 mu), Tianjin (in Xiqing District) (880 mu), Nantong (240 mu), Jiangyin (260 mu) and Chongqing (380 mu), where we intend to build integrated business parks. We are also in continuing discussions with local authorities to increase our landbank in Tianjin (in Dongli District) (870 mu), Wuxi (215 mu) and Nantong (80 mu).

Managing Director's Statement

- (6) 目前,本集團擁有約8,820,200平方米總樓面面積之土地儲備(本集團應佔總樓面面積約為6,597,200平方米,包括已竣工投資物業333,900平方米,在建及待發展物業6,263,300平方米)。
- (7) 與當地政府同意廠房動拆遷後,上海聯合水泥廠將在政府確認場地面積後,於上海 浦東地區重建。

二零一一年之計劃

二零一一年目標如下:

- (1) 本集團將繼續透過收購及出售以調整本集 團之土地儲備質素及出售本集團的產品以 平衡短期回報的需求及長期資本增值。
- (2) 本集團將加快所有發展項目之建造工程。
- (3) 本集團將集中力量發展數碼城項目,在現時的環境,本集團相信這產品具有競爭力並富有靈活性。本集團只會在初期資本投放被認為低之情況下,才增加數碼城之土地儲備。
- (4) 本集團將與有興趣加大如本集團的客戶信 貸之當地國內銀行密切合作,希望增加項 目的貸款而不是過度利用股本,從而提升 股本回報。
- (5) 本集團將審視現行管理及成本結構,從而 改善效益及盡可能降低費用。

- (6) The Group currently has a landbank of total GFA of approximately 8,820,200 m² (total GFA attributable to the Group is approximately 6,597,200 m², consisting of 333,900 m² of completed investment properties and 6,263,300 m² of properties under construction and for development).
- (7) After reaching agreement with the local government regarding the factory relocation, the Shanghai Allied Cement factory will be rebuilt in the Pudong District of Shanghai subsequent to the confirmation of site area with the government.

PLANS FOR 2011

Objectives for 2011 are as follows:

- (1) We will continue to adjust through acquisitions and disposals the quality of our landbank and sale of our end products to balance the demands of short term returns and long term capital appreciation.
- (2) We will accelerate construction works for all our development projects.
- (3) We will concentrate our efforts on developing our cyberpark projects where we believe our products are competitive and resilient in the present environment. We will only increase our cyberpark landbank where the initial capital outlay is considered to be low.
- (4) We will work closely with onshore mainland banks which are interested in extending credit to customers such as ourselves. We hope to gear up our projects rather than over-utilising equity in order to increase our return on equity.
- (5) We will review our management and cost structure so as to improve efficiency and lower expenses where possible.

Managing Director's Statement

業務展望

於二零一零年後期,中央政府決定控制房地產價格的上升,包括收緊貨幣政策、限制購買房產的數量及增加廉價房,外來投資房地產亦受到限制。這些措施於短期內影響情緒,但本集團對中國房地產市場之長遠前景仍具信心。本集團將繼續處於有利之位置從而抓緊中國房地產市場出現之商機。

致謝

本人謹此衷心感謝各董事及員工於過去一年 值得表揚之努力及對本集團之貢獻,並感謝 各股東的諒解及支持,以及客戶之信任。

董事總經理 李成偉

香港,二零一一年三月十八日

BUSINESS OUTLOOK

During the later part of 2010, the central government has been determined to control the increase in property prices. It has tightened its monetary policy, restricted the number of homes that can be purchased and increased its low cost housing programme. Foreign investment in properties has also been restricted. These measures have dampened sentiment in the short term but we remain confident of the longer term prospects of the property market in China. We will continue to position our Group to take advantage of any opportunities as they arise.

APPRECIATION

I would like to take this opportunity to thank my fellow Directors and the staff for their diligence and contributions to the Group in the past year, to the Shareholders for their understanding and support, and to the customers for their trust.

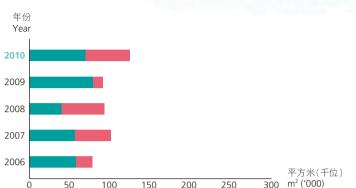
<u>ئ</u>اكىيىلىيا

Patrick Lee Seng Wei Managing Director

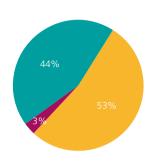
Hong Kong, 18th March, 2011

Managing Director's Statement

銷售樓面面積 Gross Floor Area ("GFA") Sold

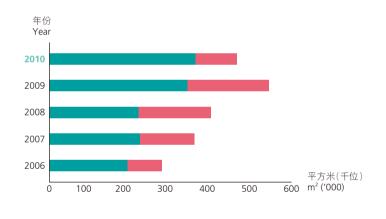


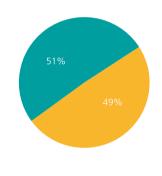
2010年銷售樓面面積之地區分佈 GFA Sold by Region in 2010



在建物業樓面面積 Properties Under Construction in terms of GFA

2010年在建物業樓面面積之地區分佈 Properties Under Construction by Region in 2010



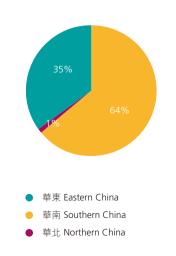


建成樓面面積 Properties Completed in terms of GFA

■ 商業 Commercial

年份 Year 2010 2009 2008 2007 2006 0 50 100 150 200 250 300 350 m² ('000) 単住宅 Residential

2010年建成樓面面積之地區分佈 Properties Completed by Region in 2010



Management Discussion and Analysis

經營回顧

1. 收益來源

在中國的物業發展、物業投資及合營企業投資之營運收益為本集團收入之主要來源。其明細如下:

(1) 物業發展

本集團物業發展收入(包括附屬公司,但不包括聯營公司及共同控制公司)由二零零九年627.6百萬港元下降至518.4百萬港元。年內銷售的項目主要有上海森林溪谷別墅、南通天安花園(三期及四期)及長春天安第一城(三期)。

(2) 物業投資

年內,上海天安中心、上海西庭網球俱樂部和公寓、南京天安國際大廈、大連天安國際大廈及北京天安豪園出租理想,令集團租金收入由216.8百萬港元增至346.7百萬港元,升幅約60%。

(3) 合營企業投資

溢利貢獻: 應佔聯營公司溢利(虧損) 應佔共同控制公司 溢利

OPERATIONAL REVIEW

1. INCOME SOURCES

Income derived from operations in property development, property investment and joint venture investments in the PRC constituted the most significant source of revenue to the Group. An analysis is as follows:

(1) Property development

Revenue derived from property development of the Group (including subsidiaries but excluding associates and jointly controlled entities) decreased from HK\$627.6 million to HK\$518.4 million compared with 2009. Projects offered for sale during the year mainly consisted of Shanghai Forest Villa, Nantong Tian An Garden (Phases 3 and 4) and Changchun Tian An City One (Phase 3).

(2) Property investments

During the year, Shanghai Tian An Centre, Shanghai Racquet Club & Apartments, Nanjing Tian An International Building, Dalian Tian An International Tower and Beijing Park Apartments had satisfactory leasing result and led to rental income increase from HK\$216.8 million to HK\$346.7 million, soaring by approximately 60%.

(3) Joint venture investments

| | 2010 千港元 HK\$′000 | 2009 千港元 HK\$'000 |
|--|-------------------------|-------------------------|
| Contribution to profit: Share of profit (loss) of associates Share of profit of jointly controlled | 1,728 | (8,025) |
| entities | 264,537 | 298,885 |
| | 266,265 | 290,860 |

Management Discussion and Analysis

2. 主要銷售

截至二零一零年十二月三十一日止年度,本 集團的銷售活動主要集中在以下項目:

2. MAJOR SALES

For the year ended 31st December, 2010, the Group's sales activities were concentrated principally on the following projects:

| | | | | 朝旨侯闽闽慎 Attributable GFA sold |
|---------------|--|-----|-------------|------------------------------------|
| 項目 | Project | 用途 | Use | 平方米 m ² |
| 深圳天安高爾夫花園(三期) | Shenzhen Tian An Golf Garden (Phase 3) | 住宅 | Residential | 6,750 |
| 深圳天安龍崗數碼新城 | Shenzhen Tian An Longgang Cyber Park | 商業 | Commercial | |
| (二期及三期) | (Phases 2 and 3) | | | 11,270 |
| 廣州天安番禺節能科技園 | Guangzhou Tian An Panyu Hi-Tech | 商業/ | Commercial/ | |
| (二期及四期) | Ecological Park (Phases 2 and 4) | 住宅 | Residential | 9,920 |
| 佛山天安南海數碼新城 | Foshan Tian An Nanhai Cyber Park | 商業 | Commercial | |
| (二期及三期) | (Phases 2 and 3) | | | 39,490 |
| 上海森林溪谷別墅 | Shanghai Forest Villa | 住宅 | Residential | 9,300 |
| 無錫曼哈頓(一期) | Wuxi The Manhattan (Phase 1) | 住宅 | Residential | 3,100 |
| 常州天安數碼城(一期) | Changzhou Tian An Cyber Park (Phase 1) | 商業 | Commercial | 7,690 |
| 常州天安別墅 | Changzhou Tian An Villa | 住宅 | Residential | |
| (一期及二期一批) | (Phase 1 and Phase 2 Part 1) | | | 21,000 |
| 南通天安花園 | Nantong Tian An Garden | 住宅 | Residential | 10,690 |
| 長春天安第一城 | Changchun Tian An City One | 住宅 | Residential | 2,140 |
| 其他項目 | Other projects | 商業/ | Commercial/ | |
| | | 住宅 | Residential | 5,250 |
| 總計 | Total | | | 126,600 |

3. 土地組合

本集團擁有約8,820,200平方米總樓面面積的土地儲備(本集團應佔總樓面面積約為6,597,200平方米,包括已竣工投資物業約333,900平方米及待發展物業約6,263,300平方米),主要位於上海、深圳、廣州、惠州、東莞、佛山、南通、無錫、常州、江陰、南京、福州、長春、大連、天津、肇慶及江門。

3. LAND PORTFOLIO

The Group currently has a landbank of total GFA of approximately 8,820,200 m² (total GFA attributable to the Group is approximately 6,597,200 m², consisting of 333,900 m² of completed investment properties and 6,263,300 m² of properties for development), located mainly in Shanghai, Shenzhen, Guangzhou, Huizhou, Dongguan, Foshan, Nantong, Wuxi, Changzhou, Jiangyin, Nanjing, Fuzhou, Changchun, Dalian, Tianjin, Zhaoqing and Jiangmen.

應佔

銷售樓面面積

Management Discussion and Analysis

於二零一零年十二月三十一日,本集團主要 土地組合如下:

As at 31st December, 2010, the Group's land portfolio principally consisted of the following:

(1) 發展中及待發展物業

(1) Properties under development and for development

| 本集團應佔 |
|-------|
| 樓面面積 |
| GFΔ |

| | | | | GFA |
|----|----------------|----------------|----------------|--------------|
| | | 商業 | 住宅 | attributable |
| | | Commercial | Residential | to the Group |
| 地區 | Region | 平方米 m ² | 平方米 m ² | 平方米 m² |
| | | | | |
| 華北 | Northern China | 460,800 | 520,000 | 980,800 |
| 華東 | Eastern China | 1,544,700 | 1,280,400 | 2,825,100 |
| 華南 | Southern China | 625,100 | 1,832,300 | 2,457,400 |
| | | | | |
| 總計 | Total | 2,630,600 | 3,632,700 | 6,263,300 |
| | | | • | |

(2) 已竣工投資物業

(2) Completed investment properties

| 本集團應佔 |
|-------|
|-------|

樓面面積 GEA

| | | | | GFA |
|----|----------------|------------|----------------|--------------|
| | | 商業 | 住宅 | attributable |
| | | Commercial | Residential | to the Group |
| 地區 | Region | 平方米 m² | 平方米 m ² | 平方米 m² |
| | | | | |
| 華北 | Northern China | 60,000 | 23,800 | 83,800 |
| 華東 | Eastern China | 140,900 | 68,400 | 209,300 |
| 華南 | Southern China | 40,800 | _ | 40,800 |
| | | | | |
| 總計 | Total | 241,700 | 92,200 | 333,900 |

管理層討論及分析 Management Discussion and Analysis

4. 僱員及培訓

於二零一零年十二月三十一日,本集團(包括 其附屬公司,但不包括聯營公司及共同控制 公司)聘用2,239(二零零九年:2,476)名員 工。本集團確保薪酬制度與市場相若,並按 僱員表現發放薪金及花紅獎勵。

於二零一零年十二月三十一日,本集團管理 層之組織如下:

4. EMPLOYEE AND TRAINING

As at 31st December, 2010, the Group, including its subsidiaries but excluding associates and jointly controlled entities, employed 2,239 (2009: 2,476) persons. The Group maintains a policy of paying competitive remuneration packages and employees are also rewarded on performance related basis including salary and bonus.

The profile of the Group's management staff as at 31st December, 2010 is listed below:

| | 認可專業人士 | 大學畢業生 | | |
|----------------|---------------|------------|-----------------|-------------|
| 地區 | Qualified | University | 50歲或以下 | 50歲以上 |
| Region | Professionals | Graduates | Age 50 or Below | Age Over 50 |
| | | | | |
| 香港 | 16 (62%) | 18 (69%) | 16 (62%) | 10 (38%) |
| Hong Kong | | | | |
| 華北 | 31 (66%) | 32 (68%) | 38 (81%) | 9 (19%) |
| Northern China | | | | |
| 華東 | 80 (73%) | 89 (82%) | 88 (81%) | 21 (19%) |
| Eastern China | | | | |
| 華南 | 16 (52%) | 25 (81%) | 26 (84%) | 5 (16%) |
| Southern China | | | | |

鑑於優質員工乃本集團不可或缺之無形資產,於年內透過組織培訓課程,致力維持前線員工的市場觸覺及後勤員工的成本意識。主要管理人員的酬金詳見綜合財務報表附註15、16和50。本公司購股權計劃之詳情載於第174頁。

Quality staff has always been the Group's indispensable intangible asset. Training programmes were organised during the year to ensure that both the market sensitivity of the front line people and the cost consciousness of the back office staff were well maintained. The emoluments of key management personnel can be seen by reference to notes 15, 16 and 50 to the consolidated financial statements. Details of the share option scheme of the Company are set out in page 174.

Management Discussion and Analysis

財務回顧

1. 資金流動狀況及融資

於二零一零年十二月三十一日,本集團致力維持一貫穩健且財政資源平衡分配之流動資金。本集團之銀行結餘及現金儲備約3,211.7百萬港元,為本集團之日常運作提供足夠營運資金。

於二零一零年十二月三十一日,本集團之總借款約2,927.6百萬港元(二零零九年:3,354.8百萬港元),包括分別為1,166.5百萬港元(二零零九年:1,205.8百萬港元)及1,761.1百萬港元(二零零九年:2,149.0百萬港元)之流動負債及非流動負債。本集團之資產負債率(負債淨額除以權益總額)為負值2%(二零零九年:3%)。借款乃主要用於待發展物業及發展中物業融資。融資成本增加主要乃因市場利率增加及發展中物業資本化金額減少。

本集團之未償還借款約70%將於兩年內到期。由於本集團之投資及營運皆在中國進行,故大部份銀行借款以人民幣計算及歸還。本集團借款中約76%為定息借款,餘下則為浮息借款。

2. 外滙波動風險

本集團為應付日常營運活動,以及目前及潛在的投資活動所需而持有外匯結餘,即本集團須面對合理的匯兑風險,惟本集團將會對有關之風險不時密切監察。

FINANCIAL REVIEW

1. LIQUIDITY AND FINANCING

As at 31st December, 2010, the Group maintained its liquidity at a healthy level with a balanced portfolio of financial resources. The total bank balances and cash reserves of the Group were approximately HK\$3,211.7 million, providing sufficient working capital for the daily operations of the Group.

As at 31st December, 2010, the total borrowings of the Group amounted to approximately HK\$2,927.6 million (2009: HK\$3,354.8 million), including current liabilities of HK\$1,166.5 million (2009: HK\$1,205.8 million) and non-current liabilities of HK\$1,761.1 million (2009: HK\$2,149.0 million). The gearing ratio (net debt over total equity) of the Group was negative of 2% (2009: 3%). The borrowings were mainly used to finance the properties for development and properties under development. Increase in finance costs is mainly due to the increase in market interest rates and the decrease in amount capitalised on property under development.

Approximately 70% of the Group's outstanding borrowings will mature within 2 years. Since the investments and operation of the Group are carried out in the PRC, most of the bank borrowings are denominated in Renminbi which will be repaid in the same currency. Around 76% of the Group's borrowings bear interest at fixed rates while the remainder is at floating rates.

2. RISK OF FOREIGN EXCHANGE FLUCTUATION

The Group is required to maintain foreign currency exposure to cater for its recurring operating activities and present and potential investment activities, meaning it will be subject to reasonable exchange rate exposure. However, the Group will closely monitor this risk exposure as required.

Management Discussion and Analysis

3. 資產抵押

於二零一零年十二月三十一日,288.2百萬港元之銀行存款、5.0百萬港元之持作買賣投資、賬面總值分別約370.6百萬港元、2,211.0百萬港元及5,268.2百萬港元之物業、廠房及設備、發展物業及投資物業已作抵押,以便本集團取得銀行信貸和其他貸款、物業買家取得按揭貸款及貿易應付賬款。

4. 或有負債

由一間共同控制公司持有而賬面值為7.0百萬 港元的部份待發展物業正被當地機關進行閑 置土地調查。該塊由共同控制公司持有之土 地擁有若干張土地使用證,除了兩張土地使 用證之土地部份作為整個項目餘下發展外, 約佔一半的土地發展已完成或正在開發。另 外,賬面值為204.7百萬港元(包括於分類為 待售資產)之待發展物業的再開發時限已經屆 滿。為符合當地機關的要求,本集團已作出 重組該待發展物業的擁有權的申請及新的附 屬公司將會成立以持有及發展該物業。本集 團一塊賬面值為679.0百萬港元的投資物業土 地正被當地機關進行閑置土地調查。第一期 發展的基礎工程已於本年度展開。本集團現 正與當地機關緊密洽商防止被分類為閒置土 地,包括商討發展方案之可行性。根據法律 意見,本集團已對有關問題作出評估,並認 為有關土地被沒收之情況可能不會發生。

於二零一零年十二月三十一日,本集團授予就物業買家獲授之按揭貸款向銀行提供約209.9百萬港元之擔保。本集團提供之所有擔保乃應銀行要求,並根據一般商業條款而作出。本集團被採取法律行動所引致之可能或有負債金額約為195.7百萬港元。本集團對此等索償進行評估並在徵求法律意見後,認為現時乃太早作評估可能產生之責任,或無需要作出額外撥備。

3. PLEDGE ON ASSETS

As at 31st December, 2010, bank deposits of HK\$288.2 million, held-for-trading investments of HK\$5.0 million, aggregate carrying values of property, plant and equipment, development properties and investment properties of approximately HK\$370.6 million, HK\$2,211.0 million and HK\$5,268.2 million respectively, were pledged for banking facilities and other loans granted to the Group, mortgage loans granted to property purchasers and trade payables.

4. CONTINGENT LIABILITIES

A portion of a property for development that is held by a jointly controlled entity with carrying value of HK\$7.0 million is under idle land investigation by the local authority. The piece of land owned by the jointly controlled entity was entitled for several land use right certificates. The development of approximately half of the piece of land was either completed or under development, except for a portion of the land with 2 land use right certificates for the remaining development of the whole project. Further development of another property for development of the Group with carrying value of HK\$204.7 million (included in assets classified as held for sale) has been overdue. In order to comply with the requirements of local authorities, the Group has made application to restructure the ownership of that property for development and new subsidiaries will be established to hold and develop that property. A land site included in investment property of the Group with carrying value of HK\$679.0 million is under idle land investigation by the local authority. Foundation works for the first phase of development was commenced during the year. The Group is currently working diligently to prevent the possible classification as idle land, including negotiating the feasibility of development plans with local authorities. Based on legal advices, the Group has assessed the issue and considers that the idle land confiscation may not materialise.

As at 31st December, 2010, guarantees given to banks in respect of mortgage loans granted to property purchasers amounted to approximately HK\$209.9 million. All the guarantees provided by the Group were requested by banks and under normal commercial terms. Legal actions were taken against the Group resulting in possible contingent liabilities of approximately HK\$195.7 million. The Group has assessed the claims and obtained legal advice, and considers that either it is too early to assess the range of possible liability at this stage or no additional provision is required to be made.

Management Discussion and Analysis

項目回顧

1. 主要物業發展

華南區

深圳天安數碼城(50%)

數碼城位於深圳市中心區,毗鄰深圳高爾夫 俱樂部,此大型項目佔地約273,500平方米, 總樓面面積約787,700平方米。是一個集工 業/辦公大樓、科技大廈、高級住宅及多功 能會所於一體的科技園。

可供出租的商業樓面面積為54,490平方米,包括深圳數碼時代大廈、深圳天安創新科技廣場(一期及二期)及深圳福田天安科技創業園大廈等部份樓面。

深圳天安數碼城已將其成功模式拓展至其他城市,包括廣州番禺、佛山南海、東莞、深圳龍崗、常州、江陰、天津及重慶,並藉此發展為集團公司。重慶天安數碼城地塊(380畝)已於二零一一年第一季購入。

深圳天安龍崗數碼新城(50%)

位於深圳市龍崗區的核心區域,該項目佔地約118,850平方米,樓面面積約356,500平方米,計劃按照深圳天安數碼城模式開發。第二期工程已動工,樓面面積約49,600平方米,並預計於二零一一年內竣工。

東莞天安數碼城(39%)

新項目位於東莞新城市中心區一 南城區,第一期佔地約159,931平方米,樓面面積約463,500平方米,該項目擬建綜合商務園,內有科技產業大廈、商務及生活配套。現正與當地政府磋商第二塊土地之收購。

PROJECT REVIEW

1. MAJOR PROPERTY DEVELOPMENT

Southern China

Shenzhen Tian An Cyber Park (50%)

Located at the heart of Shenzhen and adjacent to Shenzhen Golf Club, this large-scale project occupies a site area of approximately 273,500 m² with a total GFA of approximately 787,700 m². The Cyber Park consists of industrial/office buildings, cyber technology buildings, deluxe residential apartments and multi-function clubhouse.

The lettable commercial GFA is 54,490 m², including remaining areas of Shenzhen Cyber Times Building, Shenzhen Tian An Innovation Science and Technology Plaza (Phases 1 and 2) and Shenzhen Futian Tian An Hi-Tech Venture Park.

Shenzhen Tian An Cyber Park has expanded its successful pattern to other cities, including Guangzhou Panyu, Foshan Nanhai, Dongguan, Shenzhen Longgang, Changzhou, Jiangyin, Tianjin and Chongqing, so as to develop into a group company. The land of Chongqing Cyber Park (380 mu) has been acquired in first quarter of 2011.

Shenzhen Tian An Longgang Cyber Park (50%)

Located in the core area of Longgang in Shenzhen, this project has a site area of approximately 118,850 m² and GFA of approximately 356,500 m². The model of Shenzhen Tian An Cyber Park is used to develop this project. Phase 2 has been commenced with GFA of approximately 49,600 m² and expected to be completed in 2011.

Dongguan Tian An Cyber Park (39%)

Situated right at the new city central area – Nancheng District of Dongguan, Phase 1 covers land area of approximately 159,931 m² with GFA of approximately 463,500 m². The project is planned to be developed into an integrated business park with comprehensive science and technology buildings, commercial and residential composite. Acquisition of second piece of land is under negotiation with the local government.

華南區 SOUTHERN CHINA



Management Discussion and Analysis

廣州天安番禺節能科技園(50%)

位於廣州市番禺中心城區,整個大型項目佔地513,088平方米,總樓面面積約712,500平方米。第五期在建樓面面積約91,800平方米,預計於二零一一年完工。節能科技園發展包括工業/辦公大樓、科技大廈、高級住宅及多功能會所。

佛山天安南海數碼新城(45%)

位於南海桂城區,佔地約103,100平方米,樓 面面積約257,800平方米,項目以深圳天安數 碼城相同模式開發,第三期在建樓面面積約 47,900平方米,預計於二零一一年竣工。

惠州淡水地塊(100%)

位於惠州淡水之淡水河兩岸,該項目佔地約392,000平方米,樓面面積約783,000平方米,項目擬建設商住綜合物業。由於當地政府已為地塊周邊作規劃調整,致令項目開發總規劃亦需作相應調整,第一期建築工程已於二零一一年第一季動工。

江門天安花園(100%)

該項目包括住宅、商場、會所及地下車庫, 位於江門市中心地段,佔地42,388平方米, 總樓面面積137,200平方米,建築工程預計於 二零一二年竣工。

Guangzhou Tian An Panyu Hi-Tech Ecological Park (50%)

Located in the central district of Panyu in Guangzhou, this large scale project has a site area of 513,088 m² and a total GFA of approximately 712,500 m². Phase 5 with GFA of approximately 91,800 m² is under construction and expected to be completed in 2011. The park development consists of industrial/office buildings, science and technology buildings, high-class residential buildings and multi-function clubhouse.

Foshan Tian An Nanhai Cyber Park (45%)

Located in Guicheng of Nanhai with site area of approximately 103,100 m² and GFA of approximately 257,800 m². This project is developing with the similar pattern as Shenzhen Tian An Cyber Park. Phase 3 with GFA of approximately 47,900 m² is under construction and expected to be completed in 2011.

Huizhou Danshui Site (100%)

Located in Danshui of Huizhou and lying by both sides of Danshui River, this project has a site area of approximately 392,000 m² and GFA of approximately 783,000 m². The project is planned to be developed into a comprehensive commercial/residential composite. Since the local government had modified the surrounding planning of the land, the master planning for property development had been modified accordingly. Construction work for Phase 1 has been commenced in first quarter of 2011.

Jiangmen Tian An Garden (100%)

The project comprising residential buildings, shopping mall, clubhouse and underground car parking space is located at the centre of Jiangmen city. Having a site area of 42,388 m² and total GFA is 137,200 m², construction is expected to be completed in 2012.

Management Discussion and Analysis

華東區

上海天安豪園(99.99%)

該項目位於東方及國際人士喜好聚居的金虹橋板塊,鄰近地鐵九號線出入口。項目將發展為高尚住宅社區,佔地約362,320平方米,總樓面面積約470,000平方米,項目首期樓面面積約63,400平方米。由於當地政府正為地塊周邊作規劃調整,致令項目開發總規劃亦需作相應調整。

上海天安別墅(100%)

該項目毗鄰上海佘山國家旅遊渡假區,將西方建築美學揉合東方建築風格,集島居、臨水、園林綠化於一體。首期樓面面積約32,200平方米之低密度高檔別墅已完工,第二期首批之別墅在建樓面面積約16,300平方米。由於當地政府正為地塊周邊作規劃調整,致令項目開發總規劃亦需作相應調整。

上海天安陽光半島(100%)

該項目位於上海普陀區,沿蘇州河邊長達 1,100米,佔地約82,752平方米。項目已重新 規劃為綜合性的商業和娛樂中心,拆遷工作 已到餘下數戶居民之最後階段。第一期在建 工程預計於二零一一年動工。

上海森林溪谷別墅(100%)

該項目位於上海閔行區低密度高端別墅聚集 地的馬橋地區,與旗忠網球中心隔路相望。 餘下的23幢別墅待售面積為7,941平方米,全 為擁有獨特南加州風格的超低密度獨幢別墅。

Eastern China

Shanghai Tian An Place (99.99%)

This project is situated at the Golden Hongqiao District where the oriental and international residents like to reside and adjacent to the entrance of the transit station of Subway No. 9. The project will be developed to a deluxe residential district with a site area of approximately 362,320 m² and a total GFA of approximately 470,000 m². Phase 1 of the project has a GFA of approximately 63,400 m². Since the local government is modifying the surrounding planning of the land, the master planning for property development is being modified accordingly.

Shanghai Tian An Villa (100%)

This project, located near the Shanghai Sheshan National Travel and Resort Area, combines the art of western architecture and eastern architectural style, integrating island living, water facing, garden and greenery. Construction work for the Phase 1 low density high-class villas with GFA of approximately 32,200 m² was completed. Phase 2 Part 1 villas with GFA of approximately 16,300 m² are under construction. Since the local government is modifying the surrounding planning of the land, the master planning for property development is being modified accordingly.

Shanghai Tian An Sunshine Peninsula (100%)

Located in the Putuo District of Shanghai, this project is to be built along the 1,100 m bank of Suzhou River with a site area of approximately 82,752 m². This project has been re-planned as a commercial and entertainment complex. The relocation of the last few families is in final stage. Construction work of Phase 1 is expected to commence in 2011.

Shanghai Forest Villa (100%)

The project is located at the Maqiao Area, a low-density and highend villa area, of Minhang District, Shanghai, and across the street is Qizhong Tennis Center. The remaining 23 villas with 7,941 m² are held for sale. All of them are low-density southern California styled villas.

Management Discussion and Analysis

無錫曼哈頓(100%)

該項目位於無錫市中心西南部,佔地59,480 平方米,工程總建築面積約146,200平方米, 首期在建樓面面積約70,100平方米,預計在 二零一一年竣工。

無錫天安智慧城(100%)

該項目位於無錫市新區,佔地約106,960平方 米,總樓面面積約213,900平方米,項目擬 建綜合商務園,內有科技產業大廈,商務及 生活配套。首期工程樓面面積約131,000平方 米,預計在二零——年動工。

常州天安數碼城(50%)

該項目位於常州武進高新技術產業開發區,佔 地約289,496平方米,總樓面面積約830,100 平方米,項目擬建科技產業大廈,商務及生 活配套。第二期產業大廈樓面面積約87,500 平方米計劃動工,預計在二零一二年竣工。 而第一期住宅在建樓面面積約39,300平方 米,預計於二零一一年內竣工。

常州天安別墅(100%)

該項目位於常州政府重點規劃發展的武進區, 是常州最大的純獨幢別墅小區之一,地域優越,佔地473,335平方米。發展第二期一批樓 面面積約26,500平方米,預計在二零一一年 竣工。

南京天安數碼城(100%)

該項目位於南京白下高新技術產業園內,佔地約214,304平方米,總樓面面積約392,500平方米,項目擬建科技產業大廈、商務及生活配套等綜合性物業。首期在建工程約7,200平方米,預計在二零一一年竣工。

Wuxi The Manhattan (100%)

This project is situated to the southwest of Wuxi city centre on a site of 59,480 m² to be developed into a total construction area of approximately 146,200 m². Phase 1 with a GFA of approximately 70,100 m² is under construction and expected to be completed in 2011.

Wuxi Tian An Intelligent Park (100%)

This project is located in Wuxi New District, with a site area of approximately 106,960 m² and a total GFA of approximately 213,900 m². The project is planned to be developed into integrated business park with comprehensive science and technology buildings, commercial and residential composite. The construction of Phase 1 with a GFA of approximately 131,000 m² is expected to be commenced in 2011.

Changzhou Tian An Cyber Park (50%)

This project is located in Changzhou Wujin Hi-Tech Industrial Zone, with a site area of approximately 289,496 m² and a total GFA of approximately 830,100 m². The project is planned to be developed into comprehensive science and technology buildings, commercial and residential composite. Phase 2 of complex building with a GFA of approximately 87,500 m² is under construction planning and expected to be completed in 2012. Phase 1 of residential with a GFA of approximately 39,300 m² is under construction and expected to be completed in 2011.

Changzhou Tian An Villa (100%)

This project is located in the Wu Jin District, the planning and development focus of the Changzhou government. With a favourable location, it is one of the largest deluxe villa district in Changzhou. The project occupies a site of 473,335 m². Development of Phase 2 Part 1 with a GFA of approximately 26,500 m² is planned to be completed in 2011.

Nanjing Tian An Cyber Park (100%)

This project is located in Nanjing Baixia Hi-Technology Industrial Development Area with a site area of approximately 214,304 m² and a total GFA of approximately 392,500 m². The project is planned to be developed into comprehensive science and technology buildings, commercial and residential composite. Construction work for Phase 1 of approximately 7,200 m² is expected to be completed in 2011.

華東區 EASTERN CHINA



Management Discussion and Analysis

南通天安花園(100%)

該項目位於南通新城區核心地帶,佔地 203,800平方米,總樓面面積238,100平方 米,是南通第一個大型生態住宅小區。第四 期及第五期在建工程樓面面積約38,000平方 米,預計於二零一一年竣工。

南通天安數碼城(100%)

該項目位於南通港閘經濟開發區,佔地約 160,367平方米,總樓面面積約380,000平方 米,項目擬建綜合商務園,內有科技產業大 廈及商務配套。首期工程預計在二零一一年 動工。

江陰天安數碼城(50%)

該項目位於江蘇江陰市經濟開發區內,佔地約173,200平方米,總樓面面積約363,700平方米,項目擬建綜合商務園,內有科技產業大廈,商務及生活配套。首期樓面面積約100,800平方米計劃動工,預計在二零一二年竣工。

華北區

大連天安海景花園(60%)

該高尚住宅發展項目位於大連經濟及技術開發區內。第一期及第二期已開發總樓面面積約84,100平方米,第三期總規劃仍待審批。

大連天安金馬中心(100%)

該項目位於大連經濟及技術開發區內主要道路金馬路上,將開發為總樓面面積134,400平方米的商住物業。整體規劃仍待審批。

Nantong Tian An Garden (100%)

Situated on a site of 203,800 m^2 with a total GFA of 238,100 m^2 at the heart of the New City Zone of Nantong, this is the first massive ecological residential project in Nantong. Construction work for Phases 4 and 5 with GFA of approximately 38,000 m^2 is expected to be completed in 2011.

Nantong Tian An Cyber Park (100%)

This project is located in Nantong Gangzha Economic Development Zone, with a site area of approximately 160,367 m² and a total GFA of approximately 380,000 m². The project is planned to be developed into integrated business park with comprehensive science and technology buildings and commercial composite. Phase 1 construction is expected to be commenced in 2011.

Jiangyin Tian An Cyber Park (50%)

This project is located in Jiangyin Economic Development Zone, Jiangsu, with a site area of approximately 173,200 m² and a total GFA of approximately 363,700 m². The project is planned to be developed into integrated business park with comprehensive science and technology buildings, commercial and residential composite. Phase 1 with a GFA of approximately 100,800 m² is under construction planning and expected to be completed in 2012.

Northern China

Dalian Tian An Seaview Garden (60%)

This project for high-class residential development is located in the Dalian Economic & Technology Development Zone. Phases 1 and 2 with a total GFA of approximately 84,100 m² have been completed. Master plan for Phase 3 is waiting for approval.

Dalian Tian An Jinma Centre (100%)

This project is located at the main road, Jin Ma Road, of the Dalian Economic & Technology Development Zone and will be developed into commercial/residential buildings with a total GFA of 134,400 m². Master plan is waiting for approval.

華北區 NORTHERN CHINA



Management Discussion and Analysis

長春天安第一城(100%)

該高級住宅項目位於長春市高新技術產業開發區內,佔地約414,954平方米,項目工程總建築面積約403,600平方米,將分期開發。第四期在建工程總樓面面積112,000平方米,預計於二零一一年第二季動工。

天津天安數碼城(於西青區)(50%)

該項目位於天津市西青區張家窩工業區內,佔地約588,075平方米,總樓面面積約1,155,000平方米,項目擬建綜合商務園,內有科技產業大廈,商務及生活配套。首期樓面面積約119,600平方米計劃動工,預計在二零一二年竣工。

2. 主要物業投資

上海天安中心(98%)

該大廈坐落於上海市南京西路人民廣場中心商務區,鄰近地鐵一、二號線中轉入口,為一座三十層高的甲級商業大樓,總樓面面積48,910平方米,已售出24,940平方米,自用樓面1,620平方米,餘下的22,350平方米已轉為投資物業,租戶多為跨國大企業。

上海西庭網球俱樂部和公寓 (100%)

該項目位於上海閔行區,毗鄰虹橋國際機場、虹橋交通樞紐和六所國際學校。物業包括(1)68,380平方米之261個住宅單位:(2)10,600平方米之會所及附屬設施:(3)2,510平方米之116個停車位:及(4)979平方米之218個貯物室。項目以租賃為主,主要居住群體為跨國公司高級外籍管理人員,出租率達85%。

Changchun Tian An City One (100%)

This high class residential project is situated within the Changchun High-Tech Industrial Development Zone. Erected on a site of approximately 414,954 m², the project with a total construction area of approximately 403,600 m² is being developed by stages. Construction work for Phase 4 with a total GFA of 112,000 m² will be commenced in the second guarter of 2011.

Tianjin Tian An Cyber Park (in Xiqing District) (50%)

This project is located in Zhangjiawo Industrial Zone, Xiqing District, Tianjin, with a site area of approximately 588,075 m² and a total GFA of approximately 1,155,000 m². The project is planned to be developed into integrated business park with comprehensive science and technology buildings, commercial and residential composite. Phase 1 with a GFA of approximately 119,600 m² is under construction planning and expected to be completed in 2012.

2. MAJOR PROPERTY INVESTMENTS

Shanghai Tian An Centre (98%)

The office building is situated at the hub of Shanghai central business district of Nanjing Road West and People's Square, adjacent to the entrances to the transit platforms of Subway Nos. 1 and 2. It is a 30-storey Grade A commercial building with a GFA of 48,910 m². 24,940 m² were sold, 1,620 m² were self occupied and the remaining GFA of 22,350 m² have been transferred to property investment. Most of the tenants are multinational companies.

Shanghai Racquet Club & Apartments (100%)

This project is located in the Minhang District, Shanghai, and adjacent to the Hongqiao International Airport, Hongqiao Transport Hub and 6 International Schools. The properties include (1) 261 apartments with 68,380 m²; (2) a club house with 10,600 m² and ancillary facilities; (3) 116 car parking spaces with 2,510 m²; and (4) 218 storage rooms with 979 m². This project is leased property. Most of the tenants are overseas top management from multinational companies. The occupancy rate is approximately 85%.

Management Discussion and Analysis

南京天安國際大廈(100%)

該項目位於南京市中心新街口,是南京市最繁華的購物區,與地鐵站相連,商場樓面面積65,840平方米已全部出租予一家百貨公司。寫字樓樓面面積約11,500平方米,已售出235平方米,餘下為11,265平方米,其中10,510平方米已轉為投資物業。

常州天安城市廣場(100%)

該十四層大樓是集大型購物商場、高級寫字樓和酒店於一體的綜合性大樓,總樓面面積48,400平方米,作出租用途的總樓面面積24,400平方米,其中商場部份樓面面積24,080平方米已租出。

大連天安國際大廈(100%)

該甲級辦公樓位於大連市中山路中心商務區,面對勝利廣場,總樓面面積67,200平方米,樓高52層,為大連最高的標誌性建築物。已售出14,550平方米,自用樓面1,320平方米,餘下的51,330平方米已轉為投資物業。

北京天安大廈(40%)

毗鄰北京飯店及天安門廣場,總樓面面積 9,910平方米。該大廈已整體出租。承租方已 改造大廈為商務酒店。

北京天安豪園(100%)

該高尚住宅項目位於北京朝陽區朝陽公園西側,鄰近使館區,項目總樓面面積約42,100平方米,約一半總單位已出售,餘下單元作出租用途。

Nanjing Tian An International Building (100%)

The project is located at Xinjiekou, the most flourishing shopping district in Nanjing City. The building links up to the subway station. The shopping arcades with a GFA of 65,840 m² have been leased to a department store. The office building with a GFA of approximately 11,500 m², 235 m² were sold, and the remaining GFA were 11,265 m² of which the GFA of 10,510 m² have been transferred to property investment.

Changzhou Tian An City Plaza (100%)

This 14-storey building with a total GFA of 48,400 m² comprises a large shopping arcade, first-class offices and a hotel. The total GFA of the properties for rent is 24,400 m² of which 24,080 m² of shopping arcade has been leased.

Dalian Tian An International Tower (100%)

This Grade A office building is situated in the Zhongshan Road central business district and faces the Victory Square in Dalian City. The total GFA is 67,200 m². This 52-storey building is the tallest landmark building of Dalian. 14,550 m² were sold, 1,320 m² were self occupied and the remaining GFA of 51,330 m² have been transferred to property investment.

Beijing Tian An Building (40%)

With a total GFA of 9,910 m², this office building is located at a prime site near the Beijing Hotel and Tian'anmen Square. The whole building has been rented out to a lessee. The lessee had renovated the building as a business hotel.

Beijing Park Apartments (100%)

This premium residential project is located at the Beijing Chaoyang District to the west of Chaoyang Park and adjacent to the Embassy area. The project has a total GFA of approximately 42,100 m². Approximately half of the total number of units have been sold and the remaining units kept for leasing purpose.

Management Discussion and Analysis

3. 其他投資

福州登雲高爾夫球場及登雲山莊(68.40%)

該項目佔地約2,500,000平方米,已發展成為一個佔地約1,718,400平方米的18洞高爾夫球場、練習場和會所,餘下佔地約781,600平方米將發展為花園別墅及其他豪華住所設施的高級居住社區。高爾夫球場改建工程已於二零一零年動工。登雲山莊總體規劃的修訂已提交報批,新的總體規劃將更合理地利用土地資源,計劃於二零一一年開發新一期別墅。

肇慶高爾夫渡假村(87.97%)

該項目已於二零零七年十二月三日簽訂協議 以分期出售整個項目,預計將於二零一二年 完成交易。

上聯水泥集團有限公司(100%)

本集團擁有上海和山東之三個水泥廠項目, 其主要業務為生產和分銷高級水泥和熟料。 上海聯合水泥廠將在政府確認場地面積後, 在上海浦東區重建。於二零一零年,水泥及 熟料之總銷售達165萬噸。

3. OTHER INVESTMENTS

Fuzhou Summit Golf Country Club & Dengyun Resort (68.40%)

Built on a site of approximately 2,500,000 m², of which site area of approximately 1,718,400 m² was developed into an 18-hole golf course, driving range and clubhouse, and the remaining site area of approximately 781,600 m² will be developed into villas and other deluxe living amenities. Rebuilding of golf course was commenced in 2010. The revision of master planning of the Resort, which would optimise the application of land resources, was submitted for approval. Development of a new phase of villas is expected to commence in 2011.

Zhaoqing Resort & Golf Club (87.97%)

An agreement was entered on 3rd December, 2007 to dispose in stages of this project, of which the transaction is estimated to be completed before the end of 2012.

Shanghai Allied Cement Holdings Limited (100%)

The Group has 3 cement factories in Shanghai and Shandong. Its principal activities are the manufacture and sales of high-grade cement and clinker. The Shanghai Allied Cement factory will be rebuilt in Pudong District of Shanghai subsequent to the confirmation of site area with the government. The total sales volume of the cement and clinker amounted to 1.65 million tonnes in 2010.

物業發展資料 Particulars of Property Development

| 項目名稱 Project Name | 地盤面積 Site Area 平方米m² | 用途 Use | 可建樓面面積 Buildable Gross Floor Area 平方米m² | 項目進度 Project Progress | 已完成 樓面面積 Completed Gross Floor Area 平方米m² | 在建工程 樓面面積 Gross Floor Area under Construction 平方米m² | 集團 所佔權益 Interest Held by the Group |
|---|----------------------------|---|---|---|--|--|--|
| 深圳天安龍崗數碼新城 深圳市龍崗區黃閣北路 Shenzhen Tian An Longgang Cyber Park Huangge Road North, Longgang District, Shenzhen | 118,850 | 商業 Commercial | 356,500 | 分期施工階段 Phased Construction Stage | 99,400 | 49,600 | 50% |
| 東莞天安數碼城 東莞市南城區 Dongguan Tian An Cyber Park Nancheng District, Dongguan | 159,931 | 商業 Commercial 住宅 Residential | 381,900 81,600 463,500 | 規劃及 設計階段 Planning & Design stage | - | - | 39% 39% |
| 廣州天安番禺節能科技園 廣州市,番禺區,市橋鎮, 迎賓路 Guangzhou Tian An Panyu Hi-Tech Ecological Park Ying Bin Road, Shi Qiao Town, Panyu District, Guangzhou | 513,088 | 商業 Commercial 住宅 Residential | 568,300 144,200 712,500 | 分期施工階段 Phased Construction Stage | 204,200 46,300 250,500 | 91,800 | 50% 50% |
| 佛山天安南海數碼新城 佛山市、南海區、桂城路 A2 地段 Foshan Tian An Nanhai Cyber Park Lot A2, Guicheng Road, Nanhai District, Foshan | 103,100 | 商業 Commercial | 257,800 | 分期施工階段 Phased Construction Stage | 118,500 | 47,900 | 45% |
| 惠州淡水地塊 惠州市、惠陽區、淡水鎮 Huizhou Danshui Site Danshui Town, Huiyang District, Huizhou | 392,000 | 商業及住宅 Commercial & Residential | 783,000 | 規劃及 設計階段 Planning & Design Stage | - | - | 100% |
| 江門天安花園 ⁽¹⁾ 江門市・蓬江區 Jiangmen Tian An Garden ⁽¹⁾ Peng Jiang District, Jiangmen | 42,388 | 住宅 Residential 附屬及商業 Ancillary & Commercial | 109,700 27,500 | 施工階段 Construction Stage | - | 109,700 27,500 | 100% 100% |
| - | | | 137,200 | | | 137,200 | |

物業發展資料 Particulars of Property Development

| 項目名稱 Project Name | 地盤面積 Site Area 平方米m² | 用途 Use | 可建樓面面積 Buildable Gross Floor Area 平方米㎡² | 項目進度 Project Progress | 已完成 樓面面積 Completed Gross Floor Area 平方米m² | 在建工程 樓面面積 Gross Floor Area under Construction 平方米m² | 集團 所佔權益 Interest Held by the Group |
|--|-----------------------------------|---|---|---|--|--|--|
| 肇慶高爾夫渡假村 ⁽¹⁾ 肇慶,高要市,迴龍鎮 Zhaoqing Resort & Golf Club ⁽¹⁾ Huilong Town, Gaoyao City, Zhaoqing | 1,128,500 | 住宅 Residential | 500,000 | 分期施工階段 Phased Construction Stage | 11,700 | - | 87.97% |
| 福州登雲山莊 福州市·登雲路388 號 Fuzhou Dengyun Resort No.388, Dengyun Road, Fuzhou | 781,600 | 住宅 Residential 附屬及商業 Ancillary & Commercial | 604,500 | 分期施工階段 Phased Construction Stage | 10,200 | - | 68.40% 68.40% |
| | | | 748,100 | | 10,200 | | |
| 上海天安豪園 上海市,閔行區,漕寶路, 七寶鎮52號地塊 Shanghai Tian An Place | 362,320 | 住宅 Residential 附屬及商業 Ancillary & | 405,800 | 分期施工階段 Phased Construction Stage | - | 61,200 | 99.99% |
| Lot No. 52, Qibao Town, Cao Bao Road, | | Commercial | 64,200 | Staye | - | 2,200 | 99.99% |
| Minhang District, Shanghai | | | 470,000 | | | 63,400 | |
| 上海天安別墅(二期及三期) 上海市·松江654號地塊 Shanghai Tian An Villa (Phases 2 & 3) Lot No. 654, Song Jiang, Shanghai | 363,200 | 住宅 Residential | 308,700 | 分期施工階段 Phased Construction Stage | - | 16,300 | 100% |
| 上海天安陽光半島 上海市,普陀區,昌化路 Shanghai Tian An Sunshine Peninsula Chang Hua Road, Putuo District, Shanghai | 82,752 | 商業及住宅 Commercial & Residential | 178,000 | 規劃及 設計階段 Planning & Design Stage | - | - | 100% |
| 上海天安花園(三期GS) 上海市・錦綉路1028號 Shanghai Central Garden (Phase 3 GS) No. 1028, Jin Xiu Road, Shanghai | 3,600 | 住宅 Residential | 3,600 | 規劃及 設計階段 Planning & Design Stage | - Marian | - | 80% |

物業發展資料 Particulars of Property Development

| 項目名稱 Project Name | 地盤面積 Site Area 平方米m² | 用途 Use | 可建樓面面積 Buildable Gross Floor Area 平方米m² | 項目進度 Project Progress | 已完成 樓面面積 Completed Gross Floor Area 平方米m² | 在建工程 樓面面積 Gross Floor Area under Construction 平方米m² | 集團 所佔權益 Interest Held by the Group |
|--|-----------------------------------|--------------------------------------|---|---|--|--|--|
| 無錫曼哈頓 無錫市,太湖大道與湖濱路 Wuxi The Manhattan Taihu Main Road and Hubin Road, Wuxi | 59,480 | 住宅 Residential | 146,200 | 分期施工階段 Phased Construction Stage | - | 70,100 | 100% |
| 無錫天安智慧城 無錫市·科浪路以南 觀山路以北 Wuxi Tian An Intelligent Park South of Kelang Road and North of Guanshan Road, Wuxi | 106,960 | 商業 Commercial | 213,900 | 規劃及 設計階段 Planning & Design Stage | - | - | 100% |
| 常州天安數碼城 常州市,武進高新區 | 289,496 | 商業 Commercial | 458,400 | 分期施工階段 Phased | 54,800 | - | 50% |
| 武南路南 Changzhou Tian An Cyber Park | | 住宅 Residential | 371,700 | Construction Stage | | 39,300 | 50% |
| South Wunan Road, Wujin Hi-Tech Industrial Zone, Changzhou | | | 830,100 | | 54,800 | 39,300 | |
| 常州天安別墅 常州市,武進區,滆湖 Changzhou Tian An Villa Ge Lake, Wu Jin District, Changzhou | 473,335 | 住宅 Residential | 137,900 | 分期施工階段 Phased Construction Stage | 39,400 | 26,500 | 100% |
| 南京天安數碼城 南京市・白下高新技術 產業園,光華路 Nanjing Tian An Cyber Park Guanghua Road, Baixia Hi-Technology, Industrial Development Area, Nanjing | 214,304 | 商業及住宅 Commercial & Residential | 392,500 | 規劃及 設計階段 Planning & Design Stage | - | 7,200 | 100% |
| 南通天安花園 南通市・工農路 Nantong Tian An Garden Gongnong Road, Nantong | 203,800 | 住宅 Residential | 238,100 | 分期施工階段 Phased Construction Stage | 173,100 | 38,000 | 100% |
| 南通天安數碼城 南通市,長平路南側 永通路東側 Nantong Tian An Cyber Park South of Changping Road and East of Yongtong Road, Nantong | 160,367 | 商業 Commercial | 380,000 | 規劃及 設計階段 Planning & Design Stage | - | - | 100% |

物業發展資料

Particulars of Property Development

| 項目名稱 Project Name | 地盤面積 Site Area 平方米m² | 用途 Use | 可建樓面面積 Buildable Gross Floor Area 平方米m² | 項目進度 Project Progress | 已完成 樓面面積 Completed Gross Floor Area 平方米m² | 在建工程 樓面面積 Gross Floor Area under Construction 平方米m² | 集團 所佔權益 Interest Held by the Group |
|--|-----------------------------------|---------------------------------------|---|---|--|--|--|
| 江陰天安數碼城 江陰市,長山路東 東盛路北側 Jiangyin Tian An Cyber Park East of Changshan Road and North of Dongsheng Road, Jiangyin | 173,200 | 商業 Commercial 住宅 Residential | 228,700 135,000 363,700 | 規劃及 設計階段 Planning & Design Stage | - | - | 50% 50% |
| 大連天安海景花園 大連市・經濟及技術開發區 遼河西路 Dalian Tian An Seaview Garden Liaohe Road West, Economic & Technical Development Zone, Dalian | 58,650 | 住宅 Residential | 122,100 | 分期施工階段 Phased Construction Stage | 84,100 | - | 60% |
| 大連天安金馬中心 大連市・經濟及技術開發區 金馬路 Dalian Tian An Jinma Centre Jin Ma Road, Economic & Technical Development Zone, Dalian | 19,421 | 商業 Commercial 住宅 Residential | 32,300 102,100 134,400 | 規劃及 設計階段 Planning & Design Stage | - | - | 100% 100% |
| 長春天安第一城 長春高新技術產業開發區 科技新城區 Changchun Tian An City One High-Tech Industrial Development Zone, Changchun | 414,954 | 商業 Commercial 住宅 Residential | 6,100 397,500 403,600 | 分期施工階段 Phased Construction Stage | 6,100 151,500 157,600 | - - - | 100% 100% |
| 天津天安數碼城 天津市,西青區 Tianjin Tian An Cyber Park Xiqing District, Tianjin | 588,075 | 商業 Commercial 住宅 Residential | 857,000 298,000 1,155,000 | 規劃及 設計階段 Planning & Design Stage | - | - | 50% 50% |

附註:

Notes:

- (1) Disposal agreement was signed.
- (2) 上表根據二零一零年十二月三十一日之資料編製。
- (2) The above table is based on information as of 31st December, 2010.

⁽¹⁾ 已簽訂出售協議。

發展中物業資料 Particulars of Properties under Construction

| | | 樓面面積 | 集團所佔權益 | 集團所佔 樓面面積 Gross Floor Area | 預計完工年份 Estimated |
|----------|--|------------------------------|-------------------------------|---------------------------------------|---------------------|
| | 目名稱 pject Name | Gross Floor Area 平方米m² | Interest Held by the Group | Attributable to the Group 平方米m² | Completion Year |
| 1. | 深圳天安龍崗數碼新城(二期) Shenzhen Tian An Longgang Cyber Park (Phase 2) | 49,600 | 50% | 24,800 | 2011 |
| 2. | 廣州天安番禺節能科技園(五期) Guangzhou Tian An Panyu Hi-Tech Ecological Park (Phase 5) | 91,800 | 50% | 45,900 | 2011 |
| 3. | 佛山天安南海數碼新城(三期) Foshan Tian An Nanhai Cyber Park (Phase 3) | 47,900 | 45% | 21,500 | 2011 |
| 4. | 江門天安花園 Jiangmen Tian An Garden | 137,200 | 100% | 137,200 | 2012(2) |
| 5. | 上海天安豪園(一期一批及二批) Shanghai Tian An Place (Phase 1 Parts 1 & 2) | 63,400 | 99.99% | 63,400 | 2011(1) |
| 6. | 上海天安別墅(二期一批) Shanghai Tian An Villa (Phase 2 Part 1) | 16,300 | 100% | 16,300 | 2011(1) |
| 7. | 無錫曼哈頓(一期) Wuxi The Manhattan (Phase 1) | 70,100 | 100% | 70,100 | 2011 |
| 8. | 常州天安數碼城(一期二批) Changzhou Tian An Cyber Park (Phase 1 Part 2) | 39,300 | 50% | 19,700 | 2011(1) |
| 9. | 常州天安別墅(二期一批) Changzhou Tian An Villa (Phase 2 Part 1) | 26,500 | 100% | 26,500 | 2011 |
| 10. | 南京天安數碼城(一期E1) Nanjing Tian An Cyber Park (Phase 1 E1) | 7,200 | 100% | 7,200 | 2011(1) |
| 11. | 南通天安花園(四期二批・五期一批) Nantong Tian An Garden (Phase 4 Part 2, Phase 5 Part 1) | 38,000 | 100% | 38,000 | 2011 |
| 總 Tot | | 587,300 | <u> </u> | 470,600 | |

附註:

(1) 未推出發售。

(2) 已簽訂出售協議。

(3) 上表根據二零一零年十二月三十一日之資料 編製。

Notes:

- (1) Not yet offered for sale.
- (2) Disposal agreement was signed.
- (3) The above table is based on information as of 31st December, 2010.

物業及酒店投資資料 Particulars of Property and Hotel Investments

1. 物業 PROPERTY

| 物業名稱 Property Name | 物業 樓面面積 Property GFA 平方米m² | | 集團 所佔權益 Interest Held by the Group | 集團應佔 樓面面積 GFA Attributable to the Group 平方米m² | 用途 Use |
|---|--|---|---|--|---------------------------------|
| 深圳天安數碼城 Shenzhen Tian An Cyber Park -深圳天安創新科技廣場一期 Shenzhen Tian An Innovation Science and Technology Plaza, Phase 1 | 10,540 | - | 50% | 5,270 | 商業及辦公樓 Commercial and office |
| -深圳天安創新科技廣場二期 Shenzhen Tian An Innovation Science and Technology Plaza, Phase 2 | 4,400 | - | 50% | 2,200 | 商業及辦公樓 Commercial and office |
| ー深圳數碼時代 Shenzhen Cyber Times Building | 20,530 | - | 50% | 10,260 | 商業及辦公樓 Commercial and office |
| -深圳福田天安科技創業園大廈 Shenzhen Futian Tian An Hi-Tech Venture Park | 13,760 | - | 50% | 6,880 | 商業及辦公樓 Commercial and office |
| 深圳數碼時代26樓 26/F, Shenzhen Cyber Times Building | 900 | - | 100% | 900 | 辦公樓 Office |
| 深圳天安國際大廈20樓 20/F, Shenzhen Tian An International Building | 850 | - | 100% | 850 | 辦公樓 Office |
| 深圳田貝一路商鋪 Shenzhen Tian Bei Yi Road, shops | 1,460 | - | 100% | 1,460 | 商業 Commercial |
| 深圳天安龍崗數碼新城一期 Shenzhen Tian An Longgang Cyber Park, Phase 1 | 8,240 | - | 50% | 4,120 | 商業及辦公樓 Commercial and office |
| 廣州天安番禺節能科技園 Guangzhou Tian An Panyu Hi-Tech Ecological Park | 13,410 | - | 50% | 6,710 | 商業 Commercial |
| 佛山天安南海數碼新城 Foshan Tian An Nanhai Cyber Park | 4,710 | - | 45% | 2,120 | 商業 Commercial |
| 上海天安中心 Shanghai Tian An Centre | 22,350 | - | 98% | 21,900 | 商業及辦公樓 Commercial and office |
| 上海天安中心5樓、8樓和16樓 5/F, 8/F & 16/F, Shanghai Tian An Centre | 4,740 | _ | 100% | 4,740 | 辦公樓 Office |
| 上海西庭網球俱樂部和公寓 Shanghai Racquet Club & Apartments | 68,380 | - | 100% | 68,380 | 住宅 Residential |
| 上海河濱豪園 Shanghai The Riverside | 1,510 | - | 99% | 1,500 | 商業 Commercial |

物業及酒店投資資料 Particulars of Property and Hotel Investments

| 物業名稱 Property Name | 物業 樓面面積 Property GFA 平方米m² | | 集團 所佔權益 Interest Held by the Group | 集團應佔 樓面面積 GFA Attributable to the Group 平方米m² | 用途 Use |
|--|--|---|---|--|---------------------------------|
| 無錫天安大廈 Wuxi Tian An Building | 1,420 | - | 95% | 1,350 | 辦公樓 Office |
| 無錫紅山半島 Wuxi Redhill Peninsula | 1,550 | - | 95% | 1,480 | 商業 Commercial |
| 南京天安國際大廈 Nanjing Tian An International Building | 76,350 | - | 100% | 76,350 | 商業及辦公樓 Commercial and office |
| 常州天安城市廣場 Changzhou Tian An City Plaza | 24,400 | - | 100% | 24,400 | 商業及辦公樓 Commercial and office |
| 常州新城市花園 Changzhou New City Garden | 7,140 | - | 100% | 7,140 | 商業 Commercial |
| 南通新海通大廈4樓 4/F, Nantong Sun Hai Tung Building | 710 | - | 100% | 710 | 辦公樓 Office |
| 南通錦綉苑17座2樓 2/F, Block 17, Nantong Jin Xiu Court | 1,300 | - | 100% | 1,300 | 商業 Commercial |
| 北京天安大廈 Beijing Tian An Building | 9,910 | - | 40% | 3,960 | 辦公樓 Office |
| 北京清境明湖 Beijing Lakeside Garden | 1,030 | - | 100% | 1,030 | 住宅 Residential |
| 北京天安豪園 Beijing Park Apartments | 21,410 | - | 100% | 21,410 | 住宅 Residential |
| 大連天安海景花園 Dalian Tian An Seaview Garden | 2,320 | - | 60% | 1,390 | 住宅 Residential |
| 大連天安國際大廈 Dalian Tian An International Tower | 51,330 | - | 100% | 51,330 | 辦公樓 Office |
| 長春天安第一城 Changchun Tian An City One | 4,740 | - | 100% | 4,740 | 商業 Commercial |
| | 379,390 | | | 333,880 | |

物業及酒店投資資料 Particulars of Property and Hotel Investments

| 物業名稱 Property Name | 物業 樓面面積 Property GFA 平方米m² | 車庫 樓面面積 Car Parking Space GFA 平方米㎡ | 集團 所佔權益 Interest Held by the Group | 集團應佔 樓面面積 GFA Attributable to the Group 平方米m² | 用途 Use |
|---|--|--|---|--|-------------------------|
| 上海天安中心-車庫 Shanghai Tian An Centre, Car Parking Space | - | 7,770 | 98% | 7,610 | 車庫 Car Parking Space |
| 上海天安花園-車庫 Shanghai Central Garden, Car Parking Space | - | 5,180 | 80% | 4,140 | 車庫 Car Parking Space |
| 上海西庭網球俱樂部和公寓-車庫 Shanghai Racquet Club & Apartments, Car Parking Space | - | 2,510 | 100% | 2,510 | 車庫 Car Parking Space |
| 上海西庭網球俱樂部和公寓-會所 Shanghai Racquet Club & Apartments, Club House | 10,600 | | 100% | 10,600 | 會所 Club |
| | 10,600 | 15,460 | | 24,860 | |

2. 酒店 HOTEL

| 項目名稱 Project Name | 約滿年期 Expiry Date 年Year | 集團所佔權益 Interest Held by the Group | 酒店面積 Hotel Gross Area 平方米m² | 房間數目 No. of Rooms |
|--|---------------------------------|---|--------------------------------------|-------------------------|
| 常州天安城市酒店9-12樓 9/F to 12/F, Changzhou Tian An City Hotel | 2043 | 100% | 1,190 | 23 |

附註: 上表根據二零一零年十二月三十一日之資 Note: The above table is based on information as of 31st December, 2010. 料編製。

企業管治報告

Corporate Governance Report

本公司致力於切合實際之範圍內維持高水平之企業管治,以強調高透明度、問責性及獨立性為原則。本公司董事會(「董事會」)相信優良之企業管治對本公司之成功及提升股東價值至為重要。

企業管治常規守則

根據香港聯合交易所有限公司證券上市規則 (「上市規則」) 附錄十四所載之企業管治常 規守則(「企業管治守則」),董事會已審閱 本公司之企業管治常規,並已採納多項經經 進之程序,詳情載於本報告內。除下文解釋 之若干已闡明原因之偏離行為外,於截至二 零一零年十二月三十一日止年度,本公司已 應用企業管治守則之原則及遵守適用之守則 條文。董事會將至少每年檢討現行之常規一 次,並在其認為需要時作出適當更改。 The Company is committed to maintaining a high standard of corporate governance within a sensible framework with an emphasis on the principles of transparency, accountability and independence. The board of directors of the Company ("Board") believes that good corporate governance is essential to the success of the Company and the enhancement of shareholders' value.

CODE ON CORPORATE GOVERNANCE PRACTICES

In the light of the Code on Corporate Governance Practices ("CG Code") contained in Appendix 14 of the Rules Governing the Listing of Securities on The Stock Exchange of Hong Kong Limited ("Listing Rules"), the Board has reviewed the corporate governance practices of the Company with the adoption of the various enhanced procedures which are detailed in this report. The Company has applied the principles of, and complied with, the applicable code provisions of the CG Code during the year ended 31st December, 2010, except for certain deviations as specified with considered reasons for such deviations as explained below. The Board will review the current practices at least annually, and make appropriate changes if considered necessary.

Corporate Governance Report

董事會

董事會目前共由十四名董事(「董事」)組成, 其中七名為執行董事、三名為非執行董事 及四名為獨立非執行董事(「獨立非執行董 事」)。於年內及截至本報告日期止,董事會 成員載列如下:

執行董事:

胡愛民(副主席)

(於二零一零年四月十六日委任)

宋增彬(副主席)

(於二零一零年四月十六日改任為

執行董事)

李成偉(董事總經理)

黃清海(副董事總經理)

馬申(副總裁)

勞景祐

杜燦生

非執行董事:

李成輝(主席)

鄭慕智

李樹腎

(於二零一一年三月十八日委任)

獨立非執行董事:

鄭鑄輝

金惠志

(於二零一零年四月十六日委任)

魏華生

楊麗琛

徐溯經

(於二零一零年四月十六日辭任)

董事之履歷詳情載於董事會報告第56頁至第61頁之「董事及高級管理人員之個人資料」一節內。除本公司主席李成輝先生為本公司董事總經理李成偉先生之堂弟外,董事會成員之間並無存有家屬或其他重大關係。

於年內,非執行董事(大部份為獨立非執行董事)為本公司及其附屬公司(統稱「本集團」)提供廣泛之專業知識及經驗。彼等積極參與董事會及委員會會議,對本集團之策略、表現及管理程序之事宜提供獨立判斷,並顧及本公司全體股東(「股東」)之利益。

THE BOARD

The Board currently comprises fourteen directors ("Directors") in total, with seven Executive Directors, three Non-Executive Directors and four Independent Non-Executive Directors ("INEDs"). The composition of the Board during the year and up to the date of this report is set out as follows:

Executive Directors:

Hu Aimin (Deputy Chairman)
(appointed on 16th April, 2010)
Song Zengbin (Deputy Chairman)
(re-designated as Executive Director
on 16th April, 2010)
Patrick Lee Seng Wei (Managing Director)
Ng Qing Hai (Deputy Managing Director)
Ma Sun (Deputy Managing Director)
Edwin Lo King Yau
Tao Tsan Sang

Non-Executive Directors:

Lee Seng Hui (Chairman)
Moses Cheng Mo Chi
Lee Shu Yin
(appointed on 18th March, 2011)

INEDs:

Francis J. Chang Chu Fai Jin Hui Zhi (appointed on 16th April, 2010) Ngai Wah Sang Lisa Yang Lai Sum Xu Su Jing (resigned on 16th April, 2010)

The brief biographical details of the Directors are set out in the "Biographical Details of Directors and Senior Management" section in the Directors' Report on pages 56 to 61. Other than that Mr. Lee Seng Hui, the Chairman of the Company, is a cousin of Mr. Patrick Lee Seng Wei, the Managing Director of the Company, there are no family or other material relationships among members of the Board.

During the year, the Non-Executive Directors (a majority of whom are independent) provided the Company and its subsidiaries (collectively "Group") with a wide range of expertise and experience. Their active participation in the Board and committee meetings brought independent judgment on issues relating to the Group's strategy, performance and management process, taking into account the interests of all shareholders of the Company ("Shareholders").

Corporate Governance Report

董事會(續)

於整年內及截至本報告日期止,本公司之四名獨立非執行董事佔董事會人數約三分之一。根據上市規則第3.10條之規定,至少一名獨立非執行董事必須具備適當之專業資格或會計或相關財務管理專業知識。董事會已接獲每名獨立非執行董事有關其獨立性之年度確認書,並認為所有獨立非執行董事均具備上市規則第3.13條所載之指引下之獨立性。

董事會定期召開會議,討論本集團之整體策略以及營運及財政表現,並審閱及批准本集團之全年及中期業績。於年內,已舉行四次董事會會議,各董事於董事會之出席情況載於本報告「董事委員會」一節內。

經董事會決定或考慮之事宜包括本集團整體策略、全年營運預算、全年及中期業績、及事委任或重新委任之建議、重大合約及財務等事宜。 易,以及其他重大政策及財務等事宜。 會已將日常職責委派予行政管理人員, 會已將日常職責委派予行政管理人員, 執行委員會(其具有特定書面職權範圍)指 示/監督。董事會及本公司管理層之職能 分別確立並以書面列載,並不時由董事會作 出檢討,以確保其職能與現行規則及規例一 致。

THE BOARD (CONTINUED)

Throughout the year and up to the date of this report, the Company has four INEDs representing about one-third of the Board. At least one of the INEDs has the appropriate professional qualifications or accounting or related financial management expertise under Rule 3.10 of the Listing Rules. The Board has received from each INED an annual confirmation of his/her independence and considers that all the INEDs are independent under the guidelines set out in Rule 3.13 of the Listing Rules.

The Board meets regularly to discuss the overall strategy as well as the operation and financial performance of the Group, and to review and approve the Group's annual and interim results. During the year, four Board meetings were held and attendance of each Director at the Board meetings is set out in the section headed "Board Committees" of this report.

The Board has reserved for its decision or consideration matters covering mainly the Group's overall strategy, annual operating budget, annual and interim results, recommendations on Directors' appointment or re-appointment, material contracts and transactions as well as other significant policy and financial matters. The Board has delegated the day-to-day responsibility to the executive management under the instruction/supervision of the Executive Committee which has its specific written terms of reference. The respective functions of the Board and management of the Company have been formalised and set out in writing and will be reviewed by the Board from time to time to ensure that they are consistent with the existing rules and regulations.

Regular Board meetings each year are scheduled in advance to facilitate maximum attendance of Directors. At least 14 days' notice of a Board meeting is normally given to all Directors who are given an opportunity to include matters for discussion in the agenda. The Company Secretary assists the Chairman in preparing the agenda for meetings and ensures that all applicable rules and regulations are complied with. The agenda and the accompanying Board papers are normally sent to all Directors at least 3 days before the intended date of a regular Board meeting (and so far as practicable for such other Board meetings). Draft minutes of each Board meeting are circulated to all Directors for their comment before being tabled at the following Board meeting for approval. All minutes are kept by the Company Secretary and are open for inspection at any reasonable time on reasonable notice by any Director.

Corporate Governance Report

董事會(續)

根據董事會現行慣例,倘主要股東或董事在 董事會將予考慮之事項中存有董事會認為召 重大之利益衝突,則有關事項會於正式召開 之董事會會議上處理。本公司之組織章程細 則(「章程細則」)亦規定,除當中所述之例外 情況外,董事須就批准該名董事或其任何 繫人士擁有重大利益之任何合約或安排之會 議上放棄投票,彼亦不會被計算於該等會議 之法定人數內。

每位董事有權查閱董事會文件及相關資料, 及可向公司秘書尋求意見及服務。董事會內 各董事亦可個別及獨立地接觸本公司之高級 管理人員。董事將獲持續提供上市規則及確 他適用監管規定之最新發展之資料,以確保 彼等遵守及秉持優秀企業管治常規。此外各 書面程序已於二零零五年六月制定,讓 事在履行其職務時,可在適當之情況下 獨立專業意見,有關合理費用由本公司承擔。

主席及行政總裁之角色

企業管治守則之守則條文A.2.1訂明,主席及 行政總裁(「行政總裁」)之角色應有所區分, 並不應由一人同時兼任。本公司主席李成輝 先生負責領導董事會,確保(i)所有重大政策 宜乃經董事會以即時及建設性方式討論;(ii)所有董事能妥善地獲得董事會會議上討論論問題 之通報;及(iii)所有董事能收到準確、適時 之通報;及(iii)所有董事能收到準確、適時 之通報;及(iii)所有董事能收到準確、 適時 之通報;及(iii)所有董事能收到準確、 意時 之通報;及問題及 總裁一職由本公司董事 經理李成偉先生擔任,彼負責本集團 之財 業務管理。此等職位之職責已清晰區分且以 事 會批准。

THE BOARD (CONTINUED)

According to the current Board practice, if a substantial shareholder or a Director has a conflict of interest in a matter to be considered by the Board which the Board has determined to be material, the matter will be dealt with by the Board at a duly convened Board meeting. The articles of association of the Company ("Articles of Association") also stipulate that save for the exceptions as provided therein, a Director shall abstain from voting and not be counted in the quorum at meetings for approving any contract or arrangement in which such Director or any of his/her associates have a material interest.

Every Director is entitled to have access to Board papers and related materials and has access to the advice and services of the Company Secretary. The Board and each Director also have separate and independent access to the Company's senior management. Directors will be continuously updated on the major development of the Listing Rules and other applicable regulatory requirements to ensure compliance and upkeep of good corporate governance practices. In addition, a written procedure was established in June 2005 to enable the Directors, in discharge of their duties, to seek independent professional advice in appropriate circumstances at a reasonable cost to be borne by the Company.

ROLES OF CHAIRMAN AND CHIEF EXECUTIVE OFFICER

Code provision A.2.1 of the CG Code stipulates that the roles of the chairman and chief executive officer ("CEO") shall be separate and shall not be performed by the same individual. Mr. Lee Seng Hui, being the Chairman of the Company, is primarily responsible for the leadership of the Board, ensuring that (i) all significant policy issues are discussed by the Board in a timely and constructive manner; (ii) all Directors are properly briefed on issues arising at Board meetings; and (iii) the Directors receive accurate, timely and clear information. The functions of the CEO are performed by Mr. Patrick Lee Seng Wei, the Managing Director of the Company, who is responsible for the day-to-day management of the Group's business. Their responsibilities are clearly segregated and have been set out in writing and approved by the Board in June 2005.

Corporate Governance Report

董事之委任及重選

於二零零五年六月,董事會設立並採納一套 以書面列載之提名程序(「提名程序」),具體 列明本公司董事候選人之挑選及推薦程序及 準則。執行委員會應以提名程序所載之該等 準則(如恰當資歷、個人專長及投放時間等) 作為基礎以物色及向董事會推薦建議人選以 予批准委任。

每名新獲委任之董事將於首次委任時獲公司 秘書發給一套入職資料。該套入職資料乃根 據公司條例、上市規則以及證券及期貨 董事須遵守之職責及持續責任之全面。此 及按每名董事情況專門編製之指引。此及業 致在 資料亦包括簡述本公司運作及 支資料,本公司最新公佈之財務報告及 資料,本公司最新公佈之財務報告及 會採納之企業管治常規文件。董事將 更新上市規則及其他適用之規管規定之 要 要 發展,以確保彼等遵守及維持良好之企業管 治常規。

所有本公司之非執行董事(包括獨立非執行董事)之委任已設特定任期,惟董事之離任或退任但可膺選連任須受章程細則之有關條文或任何其他適用法例所規限。非執行董事(包括獨立非執行董事)之任期從二零一一年一月一日起再續兩年。

根據章程細則,於本公司每屆股東週年大會 (「股東週年大會」)上,三分之一當時在任之 董事(或倘人數並非三之倍數,則最接近但, 少於三分之一之數目)須輪值退任。此外, 何填補臨時空缺而獲委任之董事僅可任職 本公司下屆股東大會為止,而獲委任為董事 會新增之成員可任職至下屆股東週年大會 上,在該兩種情況下,該等董事應可於相關 會議上膺選連任。每名董事須至少每三年輪 值退任一次。

APPOINTMENT AND RE-ELECTION OF DIRECTORS

In June 2005, the Board established and adopted a written nomination procedure ("Nomination Procedure") specifying the process and criteria for the selection and recommendation of candidates for directorship of the Company. The Executive Committee shall, based on those criteria as set out in the Nomination Procedure (such as appropriate experience, personal skills and time commitment, etc.), identify and recommend the proposed candidate to the Board for approval of an appointment.

Every newly appointed Director will receive an induction package from the Company Secretary on the first occasion of his appointment. This induction package is a comprehensive, formal and tailored induction on the responsibilities and on-going obligations to be observed by a director pursuant to the Companies Ordinance, Listing Rules and Securities and Futures Ordinance. In addition, this induction package includes materials briefly describing the operations and business of the Company, the latest published financial reports of the Company and the documentation for the corporate governance practices adopted by the Board. Directors will be continuously updated on any major developments of the Listing Rules and other applicable regulatory requirements to ensure compliance and upkeep of good corporate governance practices.

All Non-Executive Directors (including INEDs) of the Company were appointed for a specific term, but subject to the relevant provisions of the Articles of Association or any other applicable laws whereby the Directors shall vacate or retire from their office but eligible for re-election. The term of appointment of the Non-Executive Directors (including INEDs) has been renewed for further two years commencing from 1st January, 2011.

According to the Articles of Association, at each annual general meeting of the Company ("AGM"), one-third of the Directors for the time being (or, if their number is not a multiple of three, the number nearest to but not less than one-third) shall retire from office by rotation. Further, any Director appointed to fill a casual vacancy shall hold office only until the next following general meeting of the Company whilst for those appointed as an addition to the Board shall hold office until the next following AGM and in both cases, those Directors shall then be eligible for re-election at the relevant meeting. Every Director shall be subject to retirement by rotation at least once every three years.

Corporate Governance Report

董事委員會

董事會已成立多個委員會,包括薪酬委員會、審核委員會及執行委員會,各委員會內各委員會內各委員會內方委員會,各委員會內方委員會議記錄及決議案均由公司秘書保存,並員會議記錄及決議案均由立,而各委員會閱,而各委員會會議之程序及安排(於本報告「董事會」所分提述)按可行情況下亦已獲委員會會議所採納。

截至二零一零年十二月三十一日止年度,各 董事於董事會、薪酬委員會及審核委員會會 議之個別出席記錄載列如下:

BOARD COMMITTEES

The Board has established various committees, including a Remuneration Committee, an Audit Committee and an Executive Committee, each of which has its specific written terms of reference. Copies of minutes of all meetings and resolutions of the committees, which are kept by the Company Secretary, are circulated to all Board members and the committees are required to report back to the Board on their decision and recommendations where appropriate. The procedures and arrangements for a Board meeting, as mentioned in the section headed "The Board" of this report, have been adopted for the committee meetings so far as practicable.

The individual attendance records of each Director at the meetings of the Board, Remuneration Committee and Audit Committee during the year ended 31st December, 2010 are set out below:

出席/舉行會議之次數 Number of meetings attended/held 薪酬委員會 審核委員會 董事會 Remuneration Audit Name of Directors Committee Committee 董事姓名 **Board Executive Directors:** 執行董事: 胡愛民(副主席) Hu Aimin (Deputy Chairman) 2/2 (於二零一零年四月十六日委任) (appointed on 16th April, 2010) Song Zengbin (Deputy Chairman) 宋增彬(副主席) 2/4 (於二零一零年四月十六日改任為 (re-designated as Executive Director 執行董事) on 16th April, 2010) 李成偉(董事總經理) Patrick Lee Seng Wei (Managing Director) 4/4 黃清海(副董事總經理) 2/4 Ng Qing Hai (Deputy Managing Director) 馬申(副總裁) Ma Sun (Deputy Managing Director) 2/4 勞景祐 Edwin Lo King Yau 4/4 朴燦牛 Tao Tsan Sang 4/4 非執行董事: **Non-Executive Directors:** 李成輝(主席) Lee Seng Hui (Chairman) 4/4 Moses Cheng Mo Chi 鄭慕智 4/4 3/3 李樹賢 Lee Shu Yin 0/0 (於二零一一年三月十八日委任) (appointed on 18th March, 2011) 獨立非執行董事: **INEDs:** 鄭鑄輝 Francis J. Chang Chu Fai 4/4 1/1 3/3 金惠志 Jin Hui Zhi 2/2 1/1 1/1 (於二零一零年四月十六日委任) (appointed on 16th April, 2010) 魏華牛 Ngai Wah Sang 4/4 1/1 3/3 楊麗琛 Lisa Yang Lai Sum 4/4 1/1 3/3 徐溯經 Xu Su Jing 2/2 0/0 2/2 (於二零一零年四月十六日辭任) (resigned on 16th April, 2010)

企業管治報告 Corporate Governance Report

董事委員會(續)

薪酬委員會

薪酬委員會已於二零零五年六月成立及目前 由四名成員組成,包括鄭鑄輝先生(委員會 主席)、金惠志先生、魏華生先生及楊麗琛女 士,彼等均為獨立非執行董事。薪酬委員會 獲提供充裕資源以履行其職務,並可按本公 司政策在有需要時尋求獨立專業意見。

薪酬委員會之主要角色及職能為:

- (i) 檢討董事之薪酬政策及待遇並向董事會提 出建議,及(倘適合)就有關其他執行董事 薪酬之委員會提案諮詢主席及/或董事總 經理;
- (ii) 透過參照董事會不時批准之公司宗旨及目標,以檢討並建議按表現釐定之薪酬;
- (iii) 檢討並建議向執行董事支付與任何喪失或 終止其職務或委任有關之賠償;
- (iv) 檢討並建議因董事行為失當而解僱或罷免 有關董事所涉及之賠償安排;及
- (v) 確保概無董事參與釐定其本身之薪酬。

BOARD COMMITTEES (CONTINUED)

Remuneration Committee

The Remuneration Committee has been established since June 2005 and currently consists of four members, including Mr. Francis J. Chang Chu Fai (Chairman of the Committee), Mr. Jin Hui Zhi, Mr. Ngai Wah Sang, and Ms. Lisa Yang Lai Sum, all of whom are INEDs. The Remuneration Committee is provided with sufficient resources to discharge its duties and has access to independent professional advice according to the Company's policy if considered necessary.

The major roles and functions of the Remuneration Committee are:

- (i) to review and recommend to the Board the remuneration policy and packages of the Directors and, where appropriate, to consult the Chairman and/or the Managing Director about the Committee's proposals relating to the remuneration of other Executive Directors;
- (ii) to review and recommend performance-based remuneration by reference to corporate goals and objectives approved by the Board from time to time;
- (iii) to review and recommend the compensation payable to Executive Directors relating to any loss or termination of their office or appointment;
- (iv) to review and recommend compensation arrangements relating to dismissal or removal of Directors for misconduct; and
- (v) to ensure that no Director is involved in deciding his/her own remuneration.

Corporate Governance Report

董事委員會(續)

薪酬委員會(續)

本公司薪酬委員會之職權範圍與企業管治守則之守則條文B.1.3一致,惟就該守則條文在薪酬委員會須釐定上市公司所有執行董事及高級管理人員之特定薪酬待遇之職責方面有所偏離。董事會認為,本公司薪酬委員會僅會就執行董事(不包括高級管理人員)之薪酬待遇作出檢討(而非釐定),並僅向董事會作出建議,理由如下:

- (i) 董事會認為薪酬委員會並不適宜評估高級 管理人員之表現,而有關評估程序由執行 董事執行將更為有效;
- (ii) 薪酬委員會成員僅由獨立非執行董事組成,彼等來自不同行業、具有不同背景,或會對本公司經營之行業並不完全熟悉,且並無參與本公司之日常運作。彼等對業界慣例及薪酬待遇之標準亦可能無直接認識。故此,薪酬委員會並不適宜釐定執行董事之薪酬;
- (iii) 執行董事必須負責監管高級管理人員,因 而須有權力操控彼等之薪酬;及
- (iv) 執行董事並無理由向高級管理人員支付高 於業界標準之薪酬,而按此方法釐定薪酬 待遇可減省支出,將有利於股東。

薪酬委員會之職權範圍已於本公司網站內登 載。

根據其職權範圍,薪酬委員會每年須至少召開一次會議。於二零一零年已舉行一次委員會會議,而各成員之出席情況載於本報告「董事委員會」一節內。

BOARD COMMITTEES (CONTINUED)

Remuneration Committee (continued)

The terms of reference of the Remuneration Committee of the Company are in line with the code provision B.1.3 of the CG Code, but with a deviation from the code provision of the remuneration committee's responsibilities to determine the specific remuneration packages of all executive directors and senior management of a listed company. The Board considers that the Remuneration Committee of the Company shall review (as opposed to determine) and make recommendations to the Board on the remuneration packages of Executive Directors only and not senior management for the following reasons:

- (i) the Board believes that the Remuneration Committee is not properly in a position to evaluate the performance of senior management and that this evaluation process is more effectively carried out by the Executive Directors;
- (ii) the Remuneration Committee members only consist of INEDs who may not be industry skilled and come from differing professions and backgrounds and they are not involved in the daily operation of the Company. They may have little direct knowledge of industry practice and standard compensation packages. The Remuneration Committee is thus not in a position to properly determine the remuneration of the Executive Directors;
- (iii) the Executive Directors must be in a position to supervise and control senior management and thus must be able to control their compensation; and
- (iv) there is no reason for Executive Directors to pay senior management more than industry standards and thus Shareholders will benefit by reducing costs in the fixing of such compensation packages.

The terms of reference of the Remuneration Committee are available on the website of the Company.

The Remuneration Committee shall meet at least once a year in accordance with its terms of reference. One Committee meeting was held in 2010 and the attendance of each member is set out in the section headed "Board Committees" of this report.

Corporate Governance Report

董事委員會(續)

薪酬委員會(續)

除舉行委員會會議外,薪酬委員會亦於二零 一零年內透過傳閱文件方式處理事宜。於二 零一零年內及截至本報告日期止,薪酬委員 會已履行之工作概述如下:

- (i) 檢討董事薪酬之現時政策及架構;
- (ii) 檢討截至二零零九年十二月三十一日止年 度全體執行董事及非執行董事(包括獨立 非執行董事)之薪酬待遇;
- (iii) 檢討及建議董事會批准有關一名副董事總 經理之二零零九年表現花紅;
- (iv) 檢討及建議董事會批准一名副主席及一名 執行董事截至二零零九年十二月三十一日 止年度之花紅:及增加董事總經理及一名 執行董事二零一零年之薪酬:
- (v) 檢討及建議董事會批准有關新任副主席之 僱傭合約;
- (vi) 檢討及建議董事會批准有關董事總經理之 僱傭合約:及
- (vii) 檢討及建議董事會批准增加獨立非執行董事之服務費及非執行董事(包括獨立非執行董事)之任期自二零一一年一月一日起再續兩年。

BOARD COMMITTEES (CONTINUED)

Remuneration Committee (continued)

In addition to the Committee meeting, the Remuneration Committee also dealt with matters by way of circulation during 2010. In 2010 and up to the date of this report, the Remuneration Committee performed the works as summarised below:

- (i) reviewed the existing policy and structure for the remuneration of Directors;
- (ii) reviewed the remuneration packages of all the Executive and Non-Executive Directors (including the INEDs) for the year ended 31st December, 2009;
- (iii) reviewed and recommended the 2009 performance bonus to a Deputy Managing Director for the Board's approval;
- (iv) reviewed and recommended the bonus for the year ended 31st December, 2009 of a Deputy Chairman and an Executive Director, and the increment in salary for the year 2010 of the Managing Director and an Executive Director for the Board's approval;
- (v) reviewed and recommended the employment contract of the newly appointed Deputy Chairman for the Board's approval;
- (vi) reviewed and recommended the employment contract of the Managing Director for the Board's approval; and
- (vii) reviewed and recommended the increase in service fees of those INEDs and the renewal of the term of appointment of the Non-Executive Directors (including the INEDs) for two years commencing from 1st January, 2011 for the Board's approval.

Each Director will be entitled to a Director's fee which is to be proposed for the Shareholders' approval at the AGM each year. Further remuneration payable to Directors (including any service fees of the INEDs) for their additional responsibilities and services will depend on their respective contractual terms under their employment contracts or service contracts as approved by the Board on the recommendation of the Remuneration Committee. Details of the Directors' remuneration are set out in note 15 to the consolidated financial statements whereas detailed changes in the emoluments of certain directors of the Company during the interim period and up to the date of the Interim Report were also disclosed in the Interim Report of the Company dated 19th August, 2010. Details of the remuneration policy of the Group are also set out in the "Employee and Training" section contained in the Management Discussion and Analysis on page 13.

Corporate Governance Report

董事委員會(續)

審核委員會

審核委員會自一九九九年十一月成立,目前由五名非執行董事組成,其中四名為獨立非執行董事。為保持獨立性及客觀性,審核委員會由一名具備合適專業資格或會計或相關財務管理專業知識之獨立非執行董事擔任主席。審核委員會之現任成員為魏華生先生(委員會主席)、鄭鑄輝先生、鄭慕智博士、金惠志先生及楊麗琛女士。審核委員會獲提供充裕資源以履行其職務,並可按本公司之政策在有需要時尋求獨立專業意見。

審核委員會之主要角色及職能為:

- (i) 考慮並向董事會提出建議外聘核數師之委 任、重新委任及罷免,以及批准外聘核數 師之薪酬及聘用條款,並處理任何有關外 聘核數師辭任或辭退外聘核數師之問題;
- (ii) 考慮及與外聘核數師討論每年核數之性質 及範疇;
- (iii) 檢討及監察外聘核數師之獨立性及客觀 性;
- (iv) 於中期及全年綜合財務報表提交董事會前 先行審閱:
- (v) 商議就中期審閱及年終審核而產生之任何 問題及保留事項,及外聘核數師擬商討之 任何事宜:
- (vi) 審閱外聘核數師致管理層之函件及管理層 之回應;
- (vii) 檢討本集團之財務監控、內部監控及風險 管理系統;

BOARD COMMITTEES (CONTINUED)

Audit Committee

The Audit Committee has been established since November 1999 and currently consists of five Non-Executive Directors, four of whom are INEDs. To retain independence and objectivity, the Audit Committee is chaired by an INED with appropriate professional qualifications or accounting or related financial management expertise. The current members of the Audit Committee are Mr. Ngai Wah Sang (Chairman of the Committee), Mr. Francis J. Chang Chu Fai, Dr. Moses Cheng Mo Chi, Mr. Jin Hui Zhi and Ms. Lisa Yang Lai Sum. The Audit Committee is provided with sufficient resources to discharge its duties and has access to independent professional advice according to the Company's policy if considered necessary.

The major roles and functions of the Audit Committee are:

- to consider and recommend to the Board on the appointment, reappointment and removal of the external auditor, and to approve the remuneration and terms of engagement of the external auditor, and any questions of resignation or dismissal of the external auditor;
- (ii) to consider and discuss with the external auditor the nature and scope of each year's audit;
- (iii) to review and monitor the external auditor's independence and objectivity;
- (iv) to review the interim and annual consolidated financial statements before submission to the Board;
- (v) to discuss any problems and reservation arising from the interim review and final audit, and any matters the external auditor may wish to discuss;
- (vi) to review the external auditor's management letters and management's response;
- (vii) to review the Group's financial controls, internal control and risk management systems;

Corporate Governance Report

董事委員會(續)

審核委員會(續)

- (viii) 審閱內部審計計劃,推動內部與外聘核數師之工作協調;及檢視內部審計功能是否 獲得足夠資源運作,且在本集團具有適當 地位;及
- (ix) 考慮就有關內部監控事宜作出之主要調查 之任何發現及管理層之回應。

本公司審核委員會之職權範圍不時作出修訂,以遵守企業管治守則之守則條文C.3.3,惟就該守則條文在審核委員會之職責方面有所偏離:

- (i) 執行委聘外聘核數師提供非核數服務之政 策;
- (ii) 確保管理層已履行其職責建立有效之內部 監控系統;及
- (iii)確保內部與外聘核數師之工作得到協調, 也須確保內部審計功能獲得足夠資源運 作,並且在上市公司中具有適當之地位。

董事會認為本公司審核委員會應就委聘外聘 核數師提供非核數服務之政策作出建議(而非 執行),理由如下:

- (i) 由董事會及其下設置之委員會制定政策及 作出合適之建議乃屬恰當及合適;
- (ii) 由執行董事及管理層執行該政策及建議乃 屬恰當及合適之機制;及
- (iii) 獨立非執行董事並不適宜執行日常之政策 及跟進工作。

BOARD COMMITTEES (CONTINUED)

Audit Committee (continued)

- (viii) to review the internal audit plan, promote co-ordination between the internal and external auditors, and check whether the internal audit function is adequately resourced and has appropriate standing within the Group; and
- (ix) to consider any findings of the major investigations of internal control matters and management's response.

The terms of reference of the Audit Committee of the Company are revised from time to time to comply with the code provision C.3.3 of the CG Code, but with deviations from the code provision of the audit committee's responsibility to:

- (i) implement policy on the engagement of the external auditors to supply non-audit services;
- (ii) ensure the management has discharged its duty to have an effective internal control system; and
- (iii) ensure co-ordination between the internal and external auditors, and ensure that the internal audit function is adequately resourced and has appropriate standing within the listed company.

The Board considers that the Audit Committee of the Company shall recommend (as opposed to implement) the policy on the engagement of the external auditors to supply non-audit services for the following reasons:

- (i) it is proper and appropriate for the Board and its committees to develop policy and make appropriate recommendations;
- (ii) the proper and appropriate mechanism for implementation of such policy and recommendations is through the Executive Directors and management; and
- (iii) INEDs are not in an effective position to implement policy and follow up the same on a day-to-day basis.

Corporate Governance Report

董事委員會(續)

審核委員會(續)

此外,董事會認為本公司之審核委員會僅具 備監察(而非確保)管理層已履行建立有效內 部監控系統職責之能力。由於上述事宜涉及 日常監控及僱用全職之事業人員,因此審核 委員會並無確保上述事宜得以執行之能力。 審核委員會雖不能確保,但可推動內部和 聘核數師之間的協調。同樣,審核委員會不 能確保,但可檢查內部審計功能是否獲得足 夠資源運作。

審核委員會之職權範圍已於本公司網站內登載。

根據其職權範圍,審核委員會每年須至少召開兩次會議。於二零一零年已舉行三次委員會會議,而各成員之出席情況載於本報告「董事委員會」一節內。

除舉行委員會會議外,審核委員會亦於二零 一零年內透過傳閱文件方式處理事宜。於二 零一零年內及截至本報告日期止,審核委員 會已履行之工作概述如下:

- (i) 審閱及建議董事會/執行委員會批准外聘 核數師建議之本集團截至二零零九年十二 月三十一日止年度之年終審核(「二零零九 年年終審核」)、截至二零一零年六月三十 日止六個月之中期業績審閱(「二零一零 年中期審閱」)及截至二零一零年十二月 三十一日止年度之年終審核(「二零一零年 年終審核」)之核數範圍及費用;
- (ii) 審閱外聘核數師就有關二零零九年年終審核、二零一零年中期審閱及二零一零年年 終審核結果之報告/獨立審閱報告/審核 完成報告及管理層之回應;

BOARD COMMITTEES (CONTINUED)

Audit Committee (continued)

Further, the Board considers that the Audit Committee of the Company only possesses the effective ability to scrutinise (as opposed to ensure) whether management has discharged its duty to have an effective internal control system. The Audit Committee is not equipped to ensure that the same is in place as this would involve day-to-day supervision and the employment of permanent experts. The Audit Committee is not in a position either to ensure co-ordination between the internal and external auditors but it can promote the same. Similarly, the Audit Committee is not in a position to ensure that the internal audit function is adequately resourced but it can check whether it is adequately resourced.

The terms of reference of the Audit Committee are available on the website of the Company.

The Audit Committee shall meet at least twice a year in accordance with its terms of reference. Three Committee meetings were held in 2010 and the attendance of each member is set out in the section headed "Board Committees" of this report.

In addition to the Committee meetings, the Audit Committee also dealt with matters by way of circulation during 2010. In 2010 and up to the date of this report, the Audit Committee performed the works as summarised below:

- (i) reviewed and recommended the audit scope and fees proposed by the external auditor in respect of the final audit for the year ended 31st December, 2009 ("2009 Final Audit"), the interim results review for the six months ended 30th June, 2010 ("2010 Interim Review") and the final audit for the year ended 31st December, 2010 ("2010 Final Audit") of the Group for the Board/Executive Committee's approval;
- (ii) reviewed the reports of findings/independent review report/audit completion report from the external auditor and the management's response in relation to the 2009 Final Audit, 2010 Interim Review and 2010 Final Audit;

企業管治報告 Corporate Governance Report

董事委員會(續)

審核委員會(續)

- (iii) 審閱及建議董事會批准截至二零零九年 十二月三十一日止年度、截至二零一零年 六月三十日止六個月及截至二零一零年 十二月三十一日止年度之財務報告及相關 之管理層聲明函件及公佈;
- (iv) 審閱集團內部審計部(「內部審計部」)編製 之內部審計報告/摘要報告(「內部審計報 告」),並跟進了管理層需儘快處理報告所 提出之事項;
- (v) 審閱及建議董事會年度檢討/批准舉報者 政策及其更新之政策:
- (vi) 審閱股價敏感資料指引供董事會作年度檢 討;
- (vii) 審閱及建議董事會批准經修訂關連交易政策,以與相關上市規則之修訂一致;
- (viii)審閱有關連人士交易政策及程序供董事會 作年度檢討;及
- (ix) 審閱及建議董事會批准就本集團會計及財務匯報職能方面的資源、員工資歷及經驗以及有關員工所接受的培訓課程及預算之更新報告。

BOARD COMMITTEES (CONTINUED)

Audit Committee (continued)

- (iii) reviewed and recommended the financial reports for the year ended 31st December, 2009, for the six months ended 30th June, 2010 and for the year ended 31st December, 2010 together with the relevant management representation letters and announcements for the Board's approval;
- (iv) reviewed the internal audit review reports/summaries ("IA Reports") prepared by the Group Internal Audit Department ("IAD"), and monitored that the issues raised would be addressed and managed promptly by the management;
- (v) reviewed and recommended the Whistle Blower Policy/updated Whistle Blower Policy for the Board's annual review/approval;
- (vi) reviewed the Price-Sensitive Information Guideline for the Board's annual review:
- (vii) reviewed and recommended the modified Connected Transaction Policies to align with the amendments of the relevant Listing Rules for the Board's approval;
- (viii) reviewed the Related Party Transaction Policies and Procedures for the Board's annual review; and
- (ix) reviewed and recommended the updated reports on substantiation of the resources, qualifications and experience of staff of the Group's accounting and financial reporting function, and their training programmes and budget for the Board's approval.

Corporate Governance Report

董事委員會(續)

執行委員會

執行委員會於二零零四年二月成立,目前由五名執行董事組成,包括李成偉先生(委員會主席)、黃清海先生、馬申先生、勞景祐先生及杜燦生先生。執行委員會獲授予董事會所獲授予之關於本集團業務之所有一般管理和控制權,惟根據執行委員會之書面職權範圍領領待董事會決定及批准之事宜除外。繼本公司採納舉報者政策後,執行委員會之職權範圍已於二零零八年三月作出修訂。

執行委員會於有需要時舉行會議,以討論本 集團之營運事宜,亦可透過傳閱文件方式處 理事宜。執行委員會主要負責處理及監察日 常管理事宜,並獲授權:

- (i) 制定及執行有關本集團商業活動、內部監 控及行政之政策;及
- (ii) 在董事會確定之本集團整體策略範圍內, 規劃及決定就本集團商業活動將予採納之 策略。

董事及相關僱員進行證券交易之 守則

本公司已採納上市規則附錄十所載之《上市發行人董事進行證券交易的標準守則》(「標準守則」),作為董事進行證券交易之行為守則。 經本公司作出特定查詢後,全體董事已確認 彼等一直遵守標準守則所載之規定標準。

本公司亦已採納標準守則作為相關僱員進行 證券交易之守則,藉此對本公司或其附屬公 司之若干僱員(彼等被視為可能知悉有關本公 司或其證券之未刊發及價格敏感資料)就本公 司之證券買賣作出規管。

BOARD COMMITTEES (CONTINUED)

Executive Committee

The Executive Committee has been established since February 2004 and currently consists of five Executive Directors, being Messrs. Patrick Lee Seng Wei (Chairman of the Committee), Ng Qing Hai, Ma Sun, Edwin Lo King Yau and Tao Tsan Sang. The Executive Committee is vested with all the general powers of management and control of the activities of the Group as are vested in the Board, save for those matters which are reserved for the Board's decision and approval pursuant to the written terms of reference of the Executive Committee. The terms of reference of the Executive Committee were revised in March 2008 following the adoption of the Whistle Blower Policy by the Company.

The Executive Committee will meet as and when necessary to discuss the operating affairs of the Group and may also deal with matters by way of circulation. The Executive Committee is mainly responsible for undertaking and supervising the day-to-day management and is empowered:

- (i) to formulate and implement policies for the business activities, internal control and administration of the Group; and
- (ii) to plan and decide on strategies to be adopted for the business activities of the Group within the overall strategy of the Group as determined by the Board.

CODES FOR SECURITIES TRANSACTIONS BY DIRECTORS AND RELEVANT EMPLOYEES

The Company has adopted the Model Code for Securities Transactions by Directors of Listed Issuers ("Model Code") as set out in Appendix 10 of the Listing Rules as its code of conduct regarding securities transactions by the Directors. All Directors have confirmed, following a specific enquiry by the Company, that they have complied with the required standard as set out in the Model Code.

The Company has also adopted the Model Code as the Code for Securities Transactions by Relevant Employees to regulate dealings in the securities of the Company by certain employees of the Company or any of its subsidiaries who are considered to be likely in possession of unpublished price sensitive information in relation to the Company or its securities.

Corporate Governance Report

問責及核數

財務報告

於財務部之協助下,董事確認彼等編製本集團綜合財務報表之責任。於編製截至二零一零年十二月三十一日止年度之綜合財務報時,本公司已採納香港公認會計原則,並第一等香港會計師公會頒佈之香港財務報告準則及香港公司條例之披露規定。董事認為所進之會計政策適當並且貫徹應用,而所作判斷及估計審慎合理,亦確保按持續經營基準編製綜合財務報表。

本公司外聘核數師德勤 • 關黃陳方會計師行之匯報責任載於第76頁及第77頁之獨立核數師報告。

內部監控

董事會負責每年檢討本集團內部監控系統之效能,並確保有效之監控措施,藉以保障股東投資及本集團之資產。於二零一零年,董事會已透過審核委員會及內部審計部就本公司在會計及財務匯報職能方面的資源、員工資歷及經驗,以及有關員工所接受的培訓課程及預算是否足夠作出檢討。

內部監控系統旨在合理地(而非絕對地)保證 無重大失實陳述或損失,同時管理(但並非完 全消除)系統失誤之風險,並協助本集團達致 議定宗旨及目標。其對達致業務目標至為重 要之風險管理擔任重要角色。除了保障本集 團之資產外,內部監控亦為備存妥善之會計 記錄提供準則,有助遵守有關法律及規例。

ACCOUNTABILITY AND AUDIT

Financial Reporting

The Directors acknowledge their responsibility for preparing, with the support from the Finance Department, the consolidated financial statements of the Group. In preparing the consolidated financial statements for the year ended 31st December, 2010, the accounting principles generally accepted in Hong Kong have been adopted and the requirements of the Hong Kong Financial Reporting Standards (which also include Hong Kong Accounting Standards and Interpretations) issued by the Hong Kong Institute of Certified Public Accountants and the disclosure requirements of the Hong Kong Companies Ordinance were complied with. The Directors believe that they have selected suitable accounting policies and applied them consistently, and made judgements and estimates that are prudent and reasonable and ensure the consolidated financial statements are prepared on the going concern basis.

The reporting responsibilities of the Company's external auditor, Deloitte Touche Tohmatsu, are set out in the Independent Auditor's Report on pages 76 and 77.

Internal Control

The Board has the responsibility to review annually the effectiveness of the Group's internal control systems and ensure that the controls are sound and effective to safeguard the Shareholders' investments and the Group's assets at all times. In 2010, the Board, through the Audit Committee and IAD, had reviewed the adequacy of resources, qualifications and experience of staff of the Company's accounting and financial reporting function, and their training programmes and budget.

The internal control system is designed to provide reasonable, but not absolute, assurance against material misstatement or loss; to manage rather than completely eliminate the risk of system failure; and to assist in the achievement of the Group's agreed objectives and goals. It has a key role in the management of risks that are significant to the fulfilment of business objectives. In addition to safeguarding the Group's assets, it should provide a basis for the maintenance of proper accounting records and assist in the compliance with relevant laws and regulations.

Corporate Governance Report

問責及核數(續)

內部監控(續)

董事會透過審核委員會並在內部審計部之協助下,已對本集團截至二零一零年十二月三十一日止年度之地產發展及管理組之內部 監控作出評估。

內部審計

內部審計經理向主席及審核委員會作報告。 內部審計部將在向董事會保證管理層維持及 營運良好之內部監控系統方面擔任重要角 色。此乃董事會提高本集團整體企業管治水 平並遵守企業管治守則之守則條文C.2的部分 計劃。

審核委員會及董事會已審閱由內部審計部編製之集團整體風險分析報告,及集團內部審計計劃與策略報告。有關本集團面對各主要類別風險之管理政策及程序之論述,收錄於綜合財務報表附許5b。

內部審計部對截至二零一零年十二月三十一日止年度之物業發展及管理組進行內部監控評估。該等內部審計報告已提交審核委員會及董事會審閱。內部審計部跟進了管理層需儘快處理內部審計報告提出之事項。

ACCOUNTABILITY AND AUDIT (CONTINUED)

Internal Control (continued)

The Board, through the Audit Committee and with the assistance of the IAD, conducted internal control reviews of the property development and management group for the year ended 31st December, 2010.

Internal Audit

The Internal Audit Manager reports to the Chairman and the Audit Committee. The IAD plays an important role in providing assurance to the Board that a sound internal control system is maintained and operated by the management. This is part of the Board's plan to enhance the standards of the Group's overall corporate governance and comply with the code provision C.2 of the CG Code.

The Group Overall Risk Profile Analysis Report, and the Group Internal Audit Plan and Strategy Report were prepared by the IAD and issued to the Audit Committee and the Board for review. A discussion of the policies and procedures on the management of each of the major types of risk which the Group is facing is included in note 5b to the consolidated financial statements.

The IAD performed internal control assessments of the property development and management group for the year ended 31st December, 2010. The IA Reports were distributed to the Audit Committee and the Board for their review. The IAD monitored that the issues raised in the IA Reports would be addressed and managed promptly by the management.

企業管治報告 **Corporate Governance Report**

問責及核數(續)

外聘核數師之酬金

於年內,已支付予本集團外聘核數師之酬金 載列如下:

向本集團提供之服務

Services rendered for the Group

is set out as follows:

Total

HK\$'000

千港元

757

非核數服務(包括審閱遵守職業退休計劃條例 及審閱中期業績、持續關連交易及

税務顧問服務)

總計

核數服務

3,300 Audit services

During the year, the remuneration paid to the Group's external auditor

Non-audit services (including review of compliance of Occupational Retirement Scheme Ordinance and review of interim results, continuing connected transactions and tax consultancy service)

ACCOUNTABILITY AND AUDIT (CONTINUED)

External Auditor's Remuneration

4.057

與股東之溝涌

董事會深明與股東保持良好聯繫之重要性。 有關本集團之資料乃按時透過多種正式途徑 向股東傳達,包括中期報告及年報、公佈及 通函。該等刊發文件連同最近期之公司資料 及消息亦已於本公司網站內登載。

本公司股東週年大會乃董事會直接與股東聯 繫之寶貴機會。董事會主席李成輝先生由於 另有公務,因此未能出席本公司於二零一零 年五月二十日舉行的股東週年大會。惟當天 本公司董事總經理李成偉先生擔任該大會之 主席,而兩名執行董事及一名審核委員會成 員皆有出席該大會就任何提問作出回應,以 確保與股東保持有效的溝通。

任何須予成立或根據上市規則成立之獨立董 事委員會之主席(或倘並無委任該主席,則至 少一名獨立董事委員會成員)亦會出席任何就 批准關連交易或須獲獨立股東批准之任何其 他交易而召開之股東大會,以回答提問。

COMMUNICATION WITH SHAREHOLDERS

The Board recognises the importance of good communication with Shareholders. Information in relation to the Group is disseminated to Shareholders in a timely manner through a number of formal channels, which include interim and annual reports, announcements and circulars. Such published documents together with the latest corporate information and news are also made available on the website of the Company.

The Company's AGM is a valuable forum for the Board to communicate directly with the Shareholders. Due to another business engagement, Mr. Lee Seng Hui, the Chairman of the Board, was unable to attend the annual general meeting of the Company held on 20th May, 2010. However, Mr. Patrick Lee Seng Wei, the Managing Director of the Company, took the chair of that meeting and two Executive Directors and a member of the Audit Committee were present thereat to be available to answer any question to ensure effective communication with the Shareholders.

The chairman of any independent board committee formed as necessary or pursuant to the Listing Rules (or if no such chairman is appointed, at least a member of the independent board committee) will also be available to answer questions at any general meeting of the Shareholders to approve a connected transaction or any other transaction that is subject to independent Shareholders' approval.

Corporate Governance Report

與股東之溝通(續)

每項重大事項(包括重撰退任董事)均於股東 大會提呈獨立決議案。

就股東週年大會而言,股東通告將於大會舉 行前至少足二十個營業日發送,而就所有其 他股東大會而言,股東通告將於大會舉行前 至少足十個營業日發送。以股數投票方式進 行表決之詳細程序乃於大會開始時向股東解 釋。主席會解答股東有關以股數投票方式表 決之任何問題。股數投票結果將根據上市規 則規定之方式刊發。

提升企業管治水平

提升企業管治水平並非只為應用及遵守聯交所之企業管治守則,乃為推動及建立道德與健全之企業文化為依歸。吾等將持續檢討並按經驗、監管變動及發展,於適當時候改善現行常規。本公司亦歡迎股東提供任何意見及建議以提高及改善本公司之透明度。

承董事會命

主席 李成輝

香港,二零一一年三月十八日

COMMUNICATION WITH SHAREHOLDERS

(CONTINUED)

Separate resolutions are proposed at the general meetings for each substantial issue, including the re-election of retiring Directors.

The notice to Shareholders is to be sent in the case of AGM at least 20 clear business days before the meeting and to be sent at least 10 clear business days in case of all other general meetings. An explanation of the detailed procedures of conducting a poll is provided to the Shareholders at the commencement of the meeting. The Chairman answers questions from Shareholders regarding voting by way of a poll. The poll results are published in the manner prescribed under the requirements of the Listing Rules.

CORPORATE GOVERNANCE ENHANCEMENT

Enhancing corporate governance is not simply a matter of applying and complying with the CG Code of the Stock Exchange but also about promoting and developing an ethical and healthy corporate culture. We will continue to review and, where appropriate, improve our current practices on the basis of our experience, regulatory changes and developments. Any views and suggestions from our Shareholders to promote and improve our transparency are also welcome.

On behalf of the Board

Lee Seng Hui

Chairman

Hong Kong, 18th March, 2011

本公司之董事會(「董事會」)同寅謹將本公司 及其附屬公司(統稱「本集團」)截至二零一零 年十二月三十一日止年度之年報及經審核綜 合財務報表呈覽。

主要業務

本公司乃一間投資控股公司,其主要附屬公司、聯營公司及共同控制公司於二零一零年十二月三十一日之主要業務分別列於綜合財務報表附許53、54及55。

本集團於年內之收入主要來自中華人民共和國(「中國」)之業務。本集團截至二零一零年十二月三十一日止年度之營業額及除稅前之溢利貢獻按主要業務列於綜合財務報表附註6。

有關本公司於二零一零年十二月三十一日之主要附屬公司、聯營公司及共同控制公司之詳情分別列於綜合財務報表附註53、54及55。

業績及溢利分配

本集團之業績及本公司之溢利分配列於第78 頁及第79頁之綜合收益賬及隨附之綜合財務 報表附註內。

董事會建議就截至二零一零年十二月三十一日止年度派發末期股息每股10港仙予於二零一一年五月二十日(星期五)名列本公司股東名冊內之本公司股東(「股東」)。有關詳情列於綜合財務報表附註17。

The board of directors of the Company ("Board") presents their annual report and the audited consolidated financial statements of the Company and its subsidiaries (collectively "Group") for the year ended 31st December, 2010.

PRINCIPAL ACTIVITIES

The Company acts as an investment holding company. The principal activities of its principal subsidiaries, associates and jointly controlled entities as at 31st December, 2010 are set out in notes 53, 54 and 55 to the consolidated financial statements respectively.

The Group's revenue for the year was derived mainly from activities carried out in the People's Republic of China ("PRC"). The breakdown by principal activities of the Group's turnover and the contribution to profit before taxation for the year ended 31st December, 2010 is set out in note 6 to the consolidated financial statements.

Details of the Company's principal subsidiaries, associates and jointly controlled entities as at 31st December, 2010 are set out in notes 53, 54 and 55 to the consolidated financial statements respectively.

RESULTS AND APPROPRIATIONS

The results of the Group and appropriations of the Company are set out in the consolidated income statement on pages 78 and 79 and in the accompanying notes to the consolidated financial statements.

The Board has recommended a final dividend of HK10 cents per share for the year ended 31st December, 2010 payable to the shareholders of the Company ("Shareholders") whose names appear on the register of members of the Company on Friday, 20th May, 2011. Details are set out in note 17 to the consolidated financial statements.

投資物業

於 年 內 , 本 集 團 收 購 投 資 物 業 總 值 約 62,714,000港元,而若干已竣工物業存貨價 值為19,242,000港元轉為投資物業。本集團 重估其所有投資物業截至年底之價值,因重新估價而引致之盈餘為394,035,000港元,並已於綜合收益賬內確認。

上述事項及本集團投資物業於年內其他變動 之詳情列於綜合財務報表附註20。

物業、廠房及設備

於年內,本集團購入之物業、廠房及設備總值約153,382,000港元。

上述事項及本集團物業、廠房及設備於年內 其他變動之詳情列於綜合財務報表附註19。

物業

本集團於二零一零年十二月三十一日之主要物業資料列於第27頁至第34頁。

股本

本公司之股本於年內之變動詳情列於綜合財 務報表附註39。

借款及資本化之利息

須於一年內償還或應要求下償還之銀行貸款 及其他借款歸納於流動負債內。有關附息及 免息借款之還款詳情分別列於綜合財務報表 附註41及42。本集團於年內就發展中物業而 轉作資本化之利息為25,534,000港元,詳情 列於綜合財務報表附註12。

INVESTMENT PROPERTIES

During the year, the Group acquired investment properties totalling approximately HK\$62,714,000 in value and certain inventories of completed properties to a value of HK\$19,242,000 were transferred to investment properties. The Group revalued all of its investment properties as at the year end date. The surplus arising on the revaluation amounted to HK\$394,035,000 and has been recognised in the consolidated income statement.

Details of these and other movements in the investment properties of the Group during the year are set out in note 20 to the consolidated financial statements

PROPERTY, PLANT AND EQUIPMENT

During the year, the Group acquired property, plant and equipment totalling approximately HK\$153,382,000.

Details of these and other movements in property, plant and equipment of the Group during the year are set out in note 19 to the consolidated financial statements.

PROPERTIES

Particulars of major properties of the Group as at 31st December, 2010 are set out on pages 27 to 34.

SHARE CAPITAL

Details of movement in the share capital of the Company during the year are set out in note 39 to the consolidated financial statements.

BORROWINGS AND INTEREST CAPITALISED

Bank loans and other borrowings which are repayable within one year or on demand are classified as current liabilities. Repayment analysis of interest-bearing and interest-free borrowings are set out in notes 41 and 42 to the consolidated financial statements respectively. Interest capitalised by the Group during the year in respect of properties under development amounted to HK\$25,534,000, details of which are set out in note 12 to the consolidated financial statements.

董事

於年內及截至本報告日期止之本公司之董事(「董事」)如下:

執行董事:

胡愛民

(於二零一零年四月十六日委任)

宋增彬

(於二零一零年四月十六日改任為

執行董事)

李成偉

黃清海

馬申

勞景祐

杜燦生

非執行董事:

李成輝

鄭慕智

李樹賢

(於二零一一年三月十八日委任)

獨立非執行董事:

鄭鑄輝

金惠志

(於二零一零年四月十六日委任)

魏華生 楊麗琛 徐溯經

(於二零一零年四月十六日辭任)

根據本公司組織章程細則(「章程細則」)第 105(A)條,李成偉先生、馬申先生、勞景祐 先生、鄭慕智博士及魏華生先生將輪值退 任,惟有資格並願膺撰連任。

根據章程細則第96條,自上屆股東週年大會後及於本報告日期獲委任之李樹賢先生之任期於將召開之股東週年大會(「股東週年大會」)屆滿,惟有資格並願膺選連任。

DIRECTORS

The directors of the Company ("Directors") during the year and up to the date of this report were:

Executive Directors:

Hu Aimin

(appointed on 16th April, 2010)

Song Zengbin

(re-designated as Executive Director

on 16th April, 2010)

Patrick Lee Seng Wei

Ng Qing Hai

Ma Sun

Edwin Lo King Yau

Tao Tsan Sang

Non-Executive Directors:

Lee Seng Hui

Moses Cheng Mo Chi

Lee Shu Yin

(appointed on 18th March, 2011)

Independent Non-Executive Directors:

Francis J. Chang Chu Fai

Jin Hui Zhi

(appointed on 16th April, 2010)

Ngai Wah Sang

Lisa Yang Lai Sum

Xu Su Jing

(resigned on 16th April, 2010)

In accordance with Article 105(A) of the articles of association of the Company ("Articles of Association"), Mr. Patrick Lee Seng Wei, Mr. Ma Sun, Mr. Edwin Lo King Yau, Dr. Moses Cheng Mo Chi and Mr. Ngai Wah Sang shall retire from office by rotation and, being eligible, offer themselves for re-election.

In accordance with Article 96 of the Articles of Association, Mr. Lee Shu Yin, who has been appointed after the last annual general meeting and on the date of this report, shall hold office until the forthcoming annual general meeting ("AGM") and, being eligible, offer himself for re-election.

董事及高級管理人員之個人資料

執行董事

胡愛民,現年六十二歲,於二零一零年四月獲委任為本公司之新增副主席(除宋增彬先生為本公司之現任副主席外)及執行董事。彼畢業於中國湖南大學,持有工商管理碩士學位。彼於行政管理、企業管理及人力資源方面擁有超過三十年經驗。彼曾任深圳市人民政府秘書長兼辦公廳主任。胡先生曾為深則控股有限公司之董事局主席及沿海綠色家限有限公司、中國平安保險(集團)股份有限公司及路勁基建有限公司之非執行董事。

宋增彬,現年五十六歲,於二零零八年六月 獲委任為本公司之副主席及非執行董事,並 於二零一零年四月改任為本公司之執行董 事。彼畢業於大連理工大學土木工程系,持 有工程學碩士學位,並為一名國家註冊建造 師。彼具有超過三十年工程及管理經驗,門 證 於設計院、多間大型國營公司及政府部門擔 任高級職位,宋先生並由二零零三年起獲大 連理工大學激請為兼職教授。

BIOGRAPHICAL DETAILS OF DIRECTORS AND SENIOR MANAGEMENT

Executive Directors

Hu Aimin, aged 62, was appointed an additional Deputy Chairman (other than Mr. Song Zengbin as the existing Deputy Chairman of the Company) and an Executive Director of the Company in April 2010. He graduated from the Hunan University of China with a Master's Degree in Business Administration. He has over thirty years of experience in administrative management, corporate governance and human resources management. He was the secretary-general and the chief of administration office of Shenzhen Municipal People's Government. Mr. Hu was previously the chairman of Shenzhen Investment Limited, and a non-executive director of each of Coastal Greenland Limited, Ping An Insurance (Group) Company of China, Ltd. and Road King Infrastructure Limited.

Song Zengbin, aged 56, was appointed the Deputy Chairman and a Non-Executive Director of the Company in June 2008 and was redesignated as an Executive Director of the Company in April 2010. He graduated from the Civil Engineering Department of Dalian University of Technology with a Master's Degree in Engineering and is a state registered construction engineer. He has more than thirty years of experience in the fields of engineering and management by serving in various senior roles in a design institute, several large state companies and municipal government. Mr. Song has also been invited as a guest professor for Dalian University of Technology since 2003.

Patrick Lee Seng Wei, aged 59, was appointed an Executive Director of the Company in June 1996 and became the Chairman and the Acting Managing Director of the Company in February 2004 and December 2005 respectively. He relinquished his role as the Chairman and was re-designated from the Acting Managing Director to the Managing Director of the Company in April 2007. An architect, he worked for IBM Australia before becoming involved in property development in Malaysia and Hong Kong more than twenty-five years ago. He has extensive experience in the property field. Mr. Lee is also a non-executive director of Sun Hung Kai & Co. Limited ("SHK"). He was previously the chief executive and an executive director of Allied Properties (H.K.) Limited ("APL"), a substantial shareholder of the Company. He is a cousin of Mr. Lee Seng Hui (the Chairman of the Company).

董事及高級管理人員之個人資料

執行董事(續)

黃清海,現年五十四歲,於二零零三年四月 獲委任為本公司之執行董事,並於二零零三 年十月出任本公司之董事總經理。彼於二 零零五年十二月改任為本公司之副董事總經 理。黃先生於一九八三年畢業於上海建材學 院會計系,於一九九四年為中國註冊會計師 協會會員,亦於一九八八年獲法國高等商學 院集團(GROUPE ESSEC)授予管理諮詢顧問資 格。黃先生於二零零四年成為中國建材企業 管理協會副會長,並分別於二零零六年及二 零零八年成為亞洲知識管理協會院士及上海 水泥行業協會副會長。彼在管理企業方面擁 有豐富經驗。黃先生亦為本公司前非全資附 屬公司文化中國傳播集團有限公司(「文化中 國傳播 | , 前稱 | 海聯合水泥股份有限公司) 之總裁兼執行董事。

馬申,現年七十歲,於二零零三年四月獲委 任為本公司之執行董事,並於二零零九年四 月獲委任為本公司新增之副總裁,負責統 籌本公司之數碼城項目之投資及開發。馬先 生於一九八四年加入新鴻基證券有限公司, 一九八五年轉調本集團。除持有機電工程學 士學位外,彼擁有豐富機電工程經驗及超過 二十五年的中國商貿、金融投資及物業發展 經驗。

勞景祐,現年五十歲,於一九九九年八月 獲委任為本公司之執行董事。彼持有澳洲 Macquarie University之應用財務碩士學位, 亦為特許公司秘書。彼曾於香港多間公司履 任多項行政職位,包括於上市公司出任公司 秘書。勞先生亦為本公司之主要股東聯合集 團有限公司(「聯合集團」)之執行董事。彼 曾為聯合集團之附屬公司新工投資有限公司 (「新工投資」)之執行董事。

BIOGRAPHICAL DETAILS OF DIRECTORS AND SENIOR MANAGEMENT (CONTINUED)

Executive Directors (continued)

Ng Qing Hai, aged 54, was appointed an Executive Director of the Company in April 2003 and became the Managing Director of the Company in October 2003. He was re-designated as the Deputy Managing Director of the Company in December 2005. Mr. Ng graduated from the Accounting Department of Shanghai Institute of Building Materials in 1983 and became a member of the Association of Registered Accountants of the PRC in 1994. He was admitted as Management Consultant by GROUPE ESSEC of France in 1988. Mr. Ng became the vice chairman of China Building Materials Enterprises Management Association in 2004, and a fellow of Asian Knowledge Management Association and the vice chairman of Shanghai Cement Industrial Association in 2006 and 2008 respectively. He has extensive experience in managing enterprises. Mr. Ng is also the president and an executive director of ChinaVision Media Group Limited ("ChinaVision Media", formerly known as Shanghai Allied Cement Limited), a former non wholly-owned subsidiary of the Company.

Ma Sun, aged 70, was appointed an Executive Director of the Company in April 2003 and became an additional Deputy Managing Director of the Company responsible for organising the investment and development of the cyberpark projects of the Company in April 2009. Mr. Ma joined Sun Hung Kai Securities Limited in 1984 and was then transferred to the Group in 1985. Besides holding a Bachelor's Degree in Electrical Engineering, he has extensive experience in electrical engineering and over twenty-five years of experience in China commercial business, financial investment and property development.

Edwin Lo King Yau, aged 50, was appointed an Executive Director of the Company in August 1999. He holds a Master's Degree in Applied Finance from Macquarie University, Australia and is a chartered company secretary. He had served various executive roles in several companies in Hong Kong including as company secretary for public listed companies. Mr. Lo is also an executive director of Allied Group Limited ("AGL"), a substantial shareholder of the Company. He was previously an executive director of SHK Hong Kong Industries Limited ("SHK Hong Kong"), a subsidiary of AGL.

董事及高級管理人員之個人資料

執行董事(續)

杜燦生,現年四十六歲,於二零零九年十月 獲委任為本公司之執行董事。彼亦為本公司 之財務總監。彼於一九九四年五月加入本公 司。杜先生持有香港理工大學之工商管理碩 士學位,亦為香港會計師公會會員及英國特 許管理會計師公會會員。彼具有豐富之會 計、財務管理及中國商業經驗。

非執行董事

李成輝,現年四十一歲,於二零零七年四月獲委任為本公司之主席及非執行董事。彼畢業於澳洲雪梨大學法律系,並取得榮學位。彼之前曾於麥堅時律師行及羅富齊父子(香港)有限公司工作。李先生亦為本公司之主要股東聯合集團及聯合地產之行政總裁及額」)、Mount Gibson」)及Tanami Gold NL(「Tanami Gold」)之非執行董事,而Mount Gibson及Tanami Gold之股份均於澳洲證券交易所上市。李先生曾為聯合集團之附屬公司禹銘投資有限公司(現稱新工投資)之主席及執行董事。彼為本公司董事總經理李成偉先生之堂弟。

BIOGRAPHICAL DETAILS OF DIRECTORS AND SENIOR MANAGEMENT (CONTINUED)

Executive Directors (continued)

Tao Tsan Sang, aged 46, was appointed an Executive Director of the Company in October 2009. He is also the Financial Controller of the Company. He joined the Company in May 1994. Mr. Tao holds a Master's Degree in Business Administration from The Hong Kong Polytechnic University and is an associate of the Hong Kong Institute of Certified Public Accountants and The Chartered Institute of Management Accountants. He has extensive experience in accounting, financial management and China business field.

Non-Executive Directors

Lee Seng Hui, aged 41, was appointed the Chairman and a Non-Executive Director of the Company in April 2007. He graduated from the Law School of the University of Sydney with Honours. Previously, he worked with Baker & McKenzie and N M Rothschild & Sons (Hong Kong) Limited. Mr. Lee is also the chief executive and an executive director of each of AGL and APL, both are substantial shareholders of the Company. He is a non-executive director of each of APAC Resources Limited ("APAC Resources"), Mount Gibson Iron Limited ("Mount Gibson") and Tanami Gold NL ("Tanami Gold"), the shares of Mount Gibson and Tanami Gold are listed on the Australian Securities Exchange. Mr. Lee was previously the chairman and an executive director of Yu Ming Investments Limited (now known as SHK Hong Kong), a subsidiary of AGL. He is a cousin of Mr. Patrick Lee Seng Wei (the Managing Director of the Company).

董事及高級管理人員之個人資料

非執行董事(續)

鄭慕智, 現年六十一歲, 於一九九七年五月 獲委任為本公司之獨立非執行董事,並於二 零零四年九月改任為本公司之非執行董事。 彼乃本公司其中一所法律顧問香港胡百全律 師事務所之首席合夥人。彼為前任行政長官 及政治委任官員離職後工作咨詢委員會主 席、離職公務員就業申請咨詢委員會主席及 教育統籌委員會主席。彼亦為香港董事學會 有限公司之創會主席,現任該會榮譽會長及 榮譽主席。鄭博士於一九九一年至一九九五 年期間擔任香港立法局議員,並於一九九七 年至二零零六年期間擔任香港浸會大學校董 會暨諮議會主席,彼亦於多間於香港及海外 上市公司出任獨立非執行董事及非執行董 事,包括ARA Asset Management Limited、 中國遠洋控股股份有限公司、中國移動有限 公司、華潤創業有限公司、城市電訊(香港) 有限公司、粤海投資有限公司、香港交易及 結算所有限公司、嘉華國際集團有限公司、 開達集團有限公司、廖創興企業有限公司及 港華燃氣有限公司。彼亦曾分別為銀河娛樂 集團有限公司之非執行董事,以及置富資產 管理有限公司(置富產業信託之管理人,該信 託均於新加坡及香港上市)、北京首都國際機 場股份有限公司及瑞安建業有限公司之獨立 非執行董事。

BIOGRAPHICAL DETAILS OF DIRECTORS AND SENIOR MANAGEMENT (CONTINUED)

Non-Executive Directors (continued)

Moses Cheng Mo Chi, aged 61, was appointed an Independent Non-Executive Director of the Company in May 1997 and was re-designated as a Non-Executive Director of the Company in September 2004. He is the senior partner of P. C. Woo & Co., a firm of solicitors and notaries in Hong Kong, and also one of the Company's solicitors. He is the Chairman of the Advisory Committee on Post-office Employment for Former Chief Executives and Politically Appointed Officials, the Chairman of the Advisory Committee on Post-service Employment of Civil Servants and the Chairman of the Education Commission. He is also the Founder Chairman of the Hong Kong Institute of Directors Limited of which he is currently the Honorary President and Chairman Emeritus. Dr. Cheng served as a member of the Legislative Council of Hong Kong from 1991 to 1995 and Chairman of the Council and Court of the Hong Kong Baptist University between 1997 and 2006. He also serves on the boards of various listed companies in Hong Kong and overseas, both as independent non-executive director and non-executive director, including ARA Asset Management Limited, China COSCO Holdings Company Limited, China Mobile Limited, China Resources Enterprise, Limited, City Telecom (H.K.) Limited, Guangdong Investment Limited, Hong Kong Exchanges and Clearing Limited, K. Wah International Holdings Limited, Kader Holdings Company Limited, Liu Chong Hing Investment Limited and Towngas China Company Limited. He was previously a non-executive director of Galaxy Entertainment Group Limited and an independent non-executive director of ARA Asset Management (Fortune) Limited (the manager of Fortune Real Estate Investment Trust which is dually listed in Hong Kong and Singapore), Beijing Capital International Airport Company Limited and Shui On Construction and Materials Limited respectively.

董事及高級管理人員之個人資料

非執行董事(續)

李樹賢,現年四十四歲,於二零一一年三月獲委任為本公司之非執行董事。彼持有倫敦商學院之金融碩士學位及史丹福大學之文學士學位及理學士學位。李先生為特許財經分析師持有人。彼擁有逾二十年企業融資及企業管理之經驗。李先生現為 Grand River Properties (China) Ltd.(為一間李先生與合夥人於二零零三年創辦並以上海為基地之房地產投資顧問公司)之投資總監,並為PGR Asian RE Fund GP, Ltd.(現管理本公司一全資附屬公司之地產相關投資戶口)之行政人員。彼曾出任摩根大通證券有限公司 / Robert Fleming Securities於倫敦、紐約及波士頓基地之亞洲分區副總裁及董事,及香港Goldman Sachs International之執行董事。

獨立非執行董事

BIOGRAPHICAL DETAILS OF DIRECTORS AND SENIOR MANAGEMENT (CONTINUED)

Non-Executive Directors (continued)

Lee Shu Yin, aged 44, was appointed a Non-Executive Director of the Company in March 2011. He holds a Master's Degree in Finance from the London Business School, and Bachelor of Arts and Bachelor of Science Degrees from Stanford University. Mr. Lee is a Chartered Financial Analyst charterholder. He has over twenty years of experience in corporate finance, investment and management. Mr. Lee is currently the chief investment officer of Grand River Properties (China) Ltd., a Shanghai-based real estate investment consulting company that he cofounded in 2003, and also an executive of PGR Asian RE Fund GP, Ltd. which manages a property-related investment account of a whollyowned subsidiary of the Company. He previously held various positions as a vice president and director in the Asian Equities division of JP Morgan Securities Limited / Robert Fleming Securities while based in London, New York and Boston and as an executive director of Goldman Sachs International in Hong Kong.

Independent Non-Executive Directors

Francis J. Chang Chu Fai, aged 56, was appointed an Independent Non-Executive Director of the Company in September 2004. He holds a Bachelor's Degree in Commerce from Concordia University in Montreal, Canada since 1976 and a Master's Degree in Business Administration from York University in Toronto, Canada since 1977. He has over thirty-three years of experience in banking, corporate finance, investment and management and has held various executive positions at financial institutions and directorships of listed companies. Mr. Chang is currently the managing director of Ceres Consultancy Limited and a registered person under the Securities and Futures Ordinance. He is also the deputy chairman and an independent non-executive director of Allied Overseas Limited (formerly known as Quality HealthCare Asia Limited); and an independent non-executive director of APAC Resources and Royale Furniture Holdings Limited. Mr. Chang was previously the managing director of Ceres Capital Limited.

董事及高級管理人員之個人資料

獨立非執行董事(續)

金惠志,現年五十歲,於二零一零年四月獲 委任為本公司之獨立非執行董事。彼持有。 商管理碩士學位。彼具有豐富營商經驗。 先生現為上海豪萊辰投資有限公司(「上海豪萊辰投資有限公司(「上海豪萊辰投資有限公司(「協會是」)之董事長及上海青年企業資本。 副會長、商業房地產和醫療衛生三大行司文化 司。彼亦為本公司前非全資附屬公司文化 司。據之獨立非執行董事。金先生亦完室主任 科員、副主任,常委及青工部部長。

魏華生,現年五十二歲,於二零零四年九月 獲委任為本公司之獨立非執行董事。彼持有 英國倫敦大學之理學士學位,亦分別為澳 洲特許會計師公會及香港會計師公會資深剛 員。彼在核數、會計、財務管理以及處理業 務發展及投資方面擁有豐富經驗,並曾任 香港及海外多間國際會計師事務所及上市公司 司。魏先生現時為安利時投資控股有限公司 之副主席兼行政總裁。

楊麗琛,現年四十四歲,於一九九九年十一月獲委任為本公司之獨立非執行董事,並於二零零四年九月改任為本公司之非執行董事。彼於二零零七年七月由本公司之非執行董事改任為獨立非執行董事。彼畢業於澳洲雪梨大學,取得法律及經濟學士學位,亦取得澳洲及英國之律師資格。彼現為香港執業律師,並為柯伍陳律師事務所之顧問。

BIOGRAPHICAL DETAILS OF DIRECTORS AND SENIOR MANAGEMENT (CONTINUED)

Independent Non-Executive Directors (continued)

Jin Hui Zhi, aged 50, was appointed an Independent Non-Executive Director of the Company in April 2010. He holds a Master's Degree in Business Administration. He has extensive experience in the business market. Mr. Jin is currently the chairman of Shanghai Horizon Investment Co. Ltd. ("Shanghai Horizon") and the deputy president of the Youth Entrepreneur Association of Shanghai. Shanghai Horizon is a company principally engaged in the investment of three major industries, namely bio-engineering, commercial real estate and medical. He is also an independent non-executive director of ChinaVision Media, a former non wholly-owned subsidiary of the Company. Mr. Jin was formerly chief member of Youth Work Ministry, chief member and deputy director of Research Department, member of Standing Committee and minister of Youth Work Ministry of China Communist Youth League Shanghai Committee.

Ngai Wah Sang, aged 52, was appointed an Independent Non-Executive Director of the Company in September 2004. He holds a Bachelor's Degree in Science from the University of London in United Kingdom and is a fellow of The Institute of Chartered Accountants in Australia and the Hong Kong Institute of Certified Public Accountants in Hong Kong respectively. He has broad experience in auditing, accounting, financial management and dealing with business development and investments and previously worked for international accounting firms and listed companies in Hong Kong and overseas. Mr. Ngai is currently the deputy chairman and the chief executive officer of Earnest Investments Holdings Limited.

Lisa Yang Lai Sum, aged 44, was appointed an Independent Non-Executive Director of the Company in November 1999 and was redesignated as a Non-Executive Director of the Company in September 2004. She was re-designated from a Non-Executive Director to an Independent Non-Executive Director of the Company in July 2007. She graduated from the University of Sydney with a Bachelor's Degree in Law and Economics and is also qualified as a solicitor in Australia and England. She is a practicing solicitor in Hong Kong and a consultant of ONC Lawyers.

董事及高級管理人員之個人資料

高級管理人員

張震頻,現年四十歲,本集團基金及投資部董事兼市場及銷售部總經理,於二零零八年八月加入本集團。張先生持有香港大學之全球企業管理及電子商務碩士學位及英國University of Strathclyde之工商管理碩士學位。彼具有超過十六年中國房地產業務經驗。

戴宏亮,現年四十二歲,本集團華南地區總經理,於二零零九年四月重新加入本集團,曾於二零零三年十二月至二零零五年十一月出任本集團福州地區代理總經理。戴先生持有建築學學士學位及金融碩士學位。彼具有超過十六年中國投資經驗。

宋珠峰,現年五十歲,本集團合約部總經理,於二零零三年十二月加入本集團。宋先生畢業於北京清華大學土木工程系,持有工程學學士學位。彼具有超過二十年工程管理及房地產發展經驗。

夏謙,現年四十八歲,本集團華北地區總經理,於一九九一年十一月加入本集團。夏先生持有工商管理碩士學位。彼具有超過二十年中國房地產發展及投資經驗。

容綺媚,現年四十五歲,於二零零四年三月 獲委任為本公司之公司秘書。彼為香港特許 秘書公會及英國特許秘書及行政人員公會會 員。

董事之服務合約

擬於應屆股東週年大會上膺選連任之董事概 無與本集團訂立本集團不可於一年內毋須賠 償(法定賠償除外)而可予以終止之未到期服 務合約。

BIOGRAPHICAL DETAILS OF DIRECTORS AND SENIOR MANAGEMENT (CONTINUED)

Senior Management

Foley Cheung Chun Pan, aged 40, is the Director of Fund and Investment Division, and the General Manager of Sales and Marketing Department of the Group. He joined the Group in August 2008. Mr. Cheung holds a Master's Degree in Global Management and E-Commerce from The University of Hong Kong and a Master's Degree in Business Administration from University of Strathclyde, United Kingdom. He has over sixteen years of experience in China Real Estate business.

Dai Hong Liang, aged 42, is the General Manager of the Southern China Region. He re-joined the Group in April 2009 and was previously the Acting General Manager of the Fuzhou Region from December 2003 to November 2005. Mr. Dai holds a Bachelor Degree of Architecture and a Master's Degree in Finance. He has over sixteen years of experience in the field of investment in China.

Song Zhu Feng, aged 50, is the General Manager of the Contracts Department of the Group. He joined the Group in December 2003. Mr. Song graduated from The Civil Engineering Department of Tsing Hua University in Beijing with a Bachelor's Degree in Engineering. He has over twenty years of experience in the fields of engineering and property development.

Xia Qian, aged 48, is the General Manager of the Northern China Region. He joined the Group in November 1991. Mr. Xia holds an Executive Master's Degree in Business Administration. He has over twenty years of experience in property development and investment in China.

Cindy Yung Yee Mei, aged 45, was appointed the Company Secretary of the Company in March 2004. She is an associate of The Hong Kong Institute of Chartered Secretaries and The Institute of Chartered Secretaries and Administrators

DIRECTORS' SERVICE CONTRACTS

None of the Directors proposed for re-election at the forthcoming AGM has an unexpired service contract with the Group which is not determinable by the Group within one year without payment of compensation, other than statutory compensation.

非執行董事之任期

所有非執行董事(包括獨立非執行董事(「獨立 非執行董事」))均獲為期兩年的指定任期,任 期將持續至二零一二年十二月三十一日,惟 董事之離任或退任須受章程細則之有關條文 或任何其他適用法例所規限。

董事之權益

於二零一零年十二月三十一日,根據證券及 期貨條例(「證券及期貨條例」)第352條規定所 存置之登記冊所載,董事李成輝先生及馬申 先生於本公司股份中持有以下權益:

TERMS OF OFFICE FOR THE NON-EXECUTIVE DIRECTORS

All the Non-Executive Directors (including the Independent Non-Executive Directors ("INEDs")) were appointed for a specific term of two years which shall continue until 31st December, 2012 but subject to the relevant provisions of the Articles of Association or any other applicable laws whereby the Directors shall vacate or retire from their office.

DIRECTORS' INTERESTS

At 31st December, 2010, Messrs. Lee Seng Hui and Ma Sun, Directors, had the following interests in the shares of the Company as recorded in the register required to be kept under Section 352 of the Securities and Futures Ordinance ("SFO"):

| 董事姓名 Name of Directors | 持有股份之數目 Number of shares held | 石有關 已發行股本之 概約百分比 Approximate % of the relevant issued share capital | 權益性質 Nature of interests |
|---------------------------|---|--|--|
| 李成輝 Lee Seng Hui | 595,023,096 <i>(附註1)</i> (Note 1) | 39.48% | 其他權益 Other interests |
| 馬申 Ma Sun | 62,550 | 0.004% | 個人權益 Personal interests (以實益擁有人身份持有) (held as beneficial owner) |

附註:

- 1. 李成輝先生與李淑慧女士及李成煌先生皆為全權信託Lee and Lee Trust之信託人。彼等透過 Lee and Lee Trust合共持有聯合集團有限公司 (「聯合集團」)已發行股本約53.32%權益,故 被視作擁有聯合集團透過其擁有72.34%權益 之附屬公司聯合地產(香港)有限公司所持有之 股份之權益。
- 2. 上述所有權益均屬好倉。

除上文所披露者外,於二零一零年十二月三十一日,本公司之各董事及最高行政人員概無於本公司或其任何相聯法團(釋義見證券及期貨條例第XV部)之任何股份、相關股份或債券中擁有須記錄於根據證券及期貨條例第352條規定所存置之登記冊,或根據香港聯合交易所有限公司證券上市規則(「上市規則」)附錄十所載之上市發行人董事進行證券交易的標準守則須另行知會本公司及香港聯合。易所有限公司(「聯交所」)之任何權益或淡倉。

Notes:

- Mr. Lee Seng Hui together with Ms. Lee Su Hwei and Mr. Lee Seng Huang are the trustees of Lee and Lee Trust, being a discretionary trust. They together, through Lee and Lee Trust, owned approximately 53.32% interest in the issued share capital of Allied Group Limited ("AGL") and were therefore deemed to have an interest in the shares in which AGL was interested through Allied Properties (H.K.) Limited, its 72.34%-owned subsidiary.
- 2. All interests stated above represent long positions.

Save as disclosed above, at 31st December, 2010, none of the Directors and chief executives of the Company had any interests or short positions in any shares, underlying shares or debentures of the Company or any of its associated corporations, within the meaning of Part XV of the SFO, as recorded in the register required to be kept under Section 352 of the SFO or as otherwise notified to the Company and The Stock Exchange of Hong Kong Limited ("Stock Exchange") pursuant to the Model Code for Securities Transactions by Directors of Listed Issuers as set out in Appendix 10 of the Rules Governing the Listing of Securities on The Stock Exchange of Hong Kong Limited ("Listing Rules").

董事在構成競爭業務中之利益

於年內及截至本報告日期止,根據上市規則,以下董事(獨立非執行董事除外)被視為於下列與本集團業務競爭或有可能的競爭業務中持有權益:

- 1. 李成輝先生(於二零一零年六月十八日 獲委任為聯合地產之董事)及李成偉先 生(於二零一零年六月十八日退任為聯 合地產之前任董事)為聯合地產之董 事,該公司透過其若干附屬公司統 從事借貸、物業發展與投資業等中 成偉先生為新鴻基(於二零一零年六月 二十八日前為本公司之主要股東,亦是 聯合地產之附屬公司)之董事,該與物 透過其若干附屬公司部份從事借貸與物 業投資業務:
- 2. 李成輝先生及勞景祐先生為聯合集團之董事,該公司透過其若干附屬公司部份從事借貸、物業發展與投資業務。勞景祐先生為聯合集團之附屬公司聯合融資有限公司之董事,該公司部份從事借貸業務;及
- 3. 李成輝先生為Lee and Lee Trust之信託 人之一,Lee and Lee Trust被視為聯合 集團、聯合地產及新鴻基各自之主要股 東,該等公司透過彼等之附屬公司部份 從事借貸、物業發展與投資業務。

上述董事雖因彼等各自同時於其他公司出任 董事一職而持有競爭性權益,彼等仍會履行 其受託人的責任,以確保彼等於任何時候均 以股東及本公司之整體最佳利益行事。故 此,本集團得以按公平原則以獨立於該等公 司業務之方式進行其本身之業務。

DIRECTORS' INTERESTS IN COMPETING BUSINESSES

During the year and up to the date of this report, the following Directors (not being the INEDs) are considered to have interests in the businesses which compete or are likely to compete with the businesses of the Group pursuant to the Listing Rules as set out below:

- I. Mr. Lee Seng Hui (a director of APL who was appointed on 18th June, 2010) is, and Mr. Patrick Lee Seng Wei (a former director of APL who retired on 18th June, 2010) was, a director of APL which, through certain of its subsidiaries, is partly engaged in the businesses of money lending, property development and investment. Mr. Patrick Lee Seng Wei is a director of SHK (a substantial shareholder of the Company prior to 28th June, 2010 and also a subsidiary of APL) which, through certain of its subsidiaries, is partly engaged in the businesses of money lending and property investment;
- 2. Messrs. Lee Seng Hui and Edwin Lo King Yau are directors of AGL which, through certain of its subsidiaries, is partly engaged in the businesses of money lending, property development and investment. Mr. Edwin Lo King Yau is a director of AG Capital Limited (a subsidiary of AGL) which is partly engaged in the business of money lending; and
- 3. Mr. Lee Seng Hui is one of the trustees of Lee and Lee Trust which is a deemed substantial shareholder of each of AGL, APL and SHK which, through their subsidiaries, are partly engaged in the businesses of money lending, property development and investment.

Although the above mentioned Directors have competing interest in other companies by virtue of their respective common directorship, they will fulfil their fiduciary duties in order to ensure that they will act in the best interest of the Shareholders and the Company as a whole at all times. Hence, the Group is capable of carrying on its businesses independently of, and at arm's length from, the businesses of such companies.

董事在合約中之權益

於年底或於年內任何時間,本公司或其任何 附屬公司並無訂立董事或前任董事直接或間 接擁有重大權益之任何重要合約。

購買股份或債券之安排

本公司或其任何附屬公司於年內概無參與任何安排,使董事或前任董事能藉此獲得本公司或其他任何法人團體之股份或債券而獲得利益。

主要股東及其他人士之權益

於二零一零年十二月三十一日,根據證券及 期貨條例第336條規定所存置之登記冊所載, 擁有本公司股份或相關股份權益之股東如下:

DIRECTORS' INTERESTS IN CONTRACTS

No contracts of significance, to which the Company or any of its subsidiaries was a party and in which the Directors or former Director had a material interest, whether directly or indirectly, subsisted at the end of the year or at any time during the year.

ARRANGEMENTS TO PURCHASE SHARES OR DEBENTURES

At no time during the year was the Company or any of its subsidiaries a party to any arrangements to enable the Directors or former Director to acquire benefits by means of the acquisition of shares in, or debentures of, the Company or any other body corporate.

SUBSTANTIAL SHAREHOLDERS' AND OTHER PERSONS' INTERESTS

At 31st December, 2010, the following Shareholders had interests in the shares or underlying shares of the Company as recorded in the register required to be kept under Section 336 of the SFO:

持有股份及相關股份之數目 Number of shares and underlying shares held

| | Number of shares and underlying shares held | | | | |
|--|---|---|---|---|---|
| 股東名稱 Name of Shareholders | 個人權益 (以實益擁有人 身份持有) Personal Interests (held as beneficial owner) | 法團權益 (受控法團 之權益) Corporate Interests (interest of controlled corporation) | 其他權益 Other Interests | 權益總額 Total Interests | 佔有關 已發行股本之 概約百分比 Approximate % of the relevant issued share capital |
| 聯合地產(香港)有限公司(「聯合地產」) Allied Properties (H.K.) Limited ("APL") | - | 595,023,096 <i>(附註1)</i> (Note 1) | - | 595,023,096 <i>(附註2)</i> (Note 2) | 39.48% |
| 聯合集團有限公司(「聯合集團」) Allied Group Limited ("AGL") | _ | 595,023,096 <i>(附註3)</i> (Note 3) | - | 595,023,096 <i>(附註2)</i> (Note 2) | 39.48% |
| Lee and Lee Trust | _ | 595,023,096 <i>(附註4)</i> (Note 4) | - | 595,023,096 <i>(附註2)</i> (Note 2) | 39.48% |
| Penta Investment Advisers Limited ("Penta") | _ | - | 437,217,476 (以投資管理人 身份持有) (held as investment manager) | 437,217,476 <i>(附註5)</i> (Note 5) | 29.02% |

主要股東及其他人士之權益(續)

SUBSTANTIAL SHAREHOLDERS' AND OTHER PERSONS' INTERESTS (CONTINUED)

持有股份及相關股份之數目 Number of shares and underlying shares held

| 股東名稱 Name of Shareholders | 個人權益 (以實益擁有人 身份持有) Personal Interests (held as beneficial owner) | 法團權益 (受控法團 之權益) Corporate Interests (interest of controlled corporation) | 其他權益 Other Interests | 權益總額 Total Interests | 佔有關 已發行股本之 概約百分比 Approximate % of the relevant issued share capital |
|--|---|---|---------------------------------------|---|---|
| Penta Master Fund, Limited | 144,615,440 | - | - | 144,615,440 <i>(附註6)</i> <i>(Note 6)</i> | 9.60% |
| Penta Asia Long/Short Fund, Ltd. | 90,454,064 | - | - | 90,454,064 <i>(附註7)</i> <i>(Note 7)</i> | 6.00% |
| 高盛集團有限公司(「高盛」) The Goldman Sachs Group, Inc. ("Goldman Sachs") | - | 174,571,400 | - | 174,571,400 <i>(附註8)</i> <i>(Note 8)</i> | 11.59% |
| UBS AG | 15,256,000 (好倉) (long position) 15,105,000 (淡倉) (short position) | 7,000 (好倉) (long position) 7,000 (淡倉) (short position) | 90,148,258 (好倉) (long position) | 105,411,258 (好倉) (long position) 15,112,000 (淡倉) (short position) (附註9) (Note 9) | 6.99% (好倉) (long position) 1.00% (淡倉) (short position) |
| IGM Financial Inc. ("IGM") | - | 75,364,000 | _ | 75,364,000 | 5.00% |
| Power Financial Corporation ("Power Financial") | - | 75,387,000 | - | 75,387,000 <i>(附註10)</i> <i>(Note 10)</i> | 5.00% |
| Power Corporation of Canada ("Power Corporation") | - | 75,387,000 | - | 75,387,000 <i>(附註11)</i> <i>(Note 11)</i> | 5.00% |
| Gelco Enterprises Ltd ("Gelco") | - | 75,387,000 | - | 75,387,000 <i>(附註12)</i> <i>(Note 12)</i> | 5.00% |
| Nordex Inc. ("Nordex") | - | 75,387,000 | - | 75,387,000 <i>(附註13)</i> <i>(Note 13)</i> | 5.00% |
| Paul G. Desmarais | - | 75,387,000 | - | 75,387,000 <i>(附註14)</i> (Note 14) | 5.00% |
| | | | | | |

主要股東及其他人士之權益(續)

SUBSTANTIAL SHAREHOLDERS' AND OTHER PERSONS' INTERESTS (CONTINUED)

附註:

- 有關權益由Fine Class Holdings Limited之全資 附屬公司China Elite Holdings Limited (「China Elite」)持有,而前者則為聯合地產之全資附屬 公司,故聯合地產被視作擁有China Elite所持 有之股份之權益。
- 2. 此數字指APL持有之同一批595,023,096股股份。
- 3. 聯合集團擁有聯合地產已發行股本約72.34% 權益,故被視作擁有聯合地產所持有之股份之 權益。
- 4. 董事李成輝先生與李淑慧女士及李成煌先生為 全權信託Lee and Lee Trust之信託人,彼等合 共持有聯合集團已發行股本約53.32%權益, 故被視作擁有聯合集團所持有之股份之權益。
- 5. 該等權益包括(i)424,045,476股股份之權益; 及(ii)相當於13,172,000股本公司相關股份之本 公司非上市以現金結算之衍生工具之權益。
- 6. 此為 Penta 部份重複之權益,並包括 (i)138,541,440股股份之權益:及(ii)相當於 6,074,000股本公司相關股份之本公司非上市 以現金結算之衍生工具之權益。
- 7. 此為Penta透過其控制之管理賬戶(Penta Asia Long/Short Fund, Ltd.)部份重複之權益,並包括(i)87,896,064股股份之權益;及(ii)相當於2,558,000股本公司相關股份之本公司非上市以現金結算之衍生工具之權益。
- 8. 於二零一零年十二月三十一日,高盛透過其 多家聯屬公司(包括Sky (Delaware) LLC、Sky (Cayman) Ltd.及Elevatech Limited)被視為擁有 (i)112,171,400股股份:(ii)相當於31,200,000 股股份之保證權益:及(iii)相當於31,200,000 股本公司相關股份之本公司非上市以現金結算 之衍生工具之權益。

Notes:

- 1. The interest was held by China Elite Holdings Limited ("China Elite"), a wholly-owned subsidiary of Fine Class Holdings Limited which in turn was a wholly-owned subsidiary of APL. APL was therefore deemed to have an interest in shares which China Elite was interested.
- 2. The figure refers to the same interest of APL in 595,023,096 shares.
- AGL owned approximately 72.34% interest in the issued share capital of APL and was therefore deemed to have an interest in the shares in which APL was interested.
- 4. Mr. Lee Seng Hui, a Director, together with Ms. Lee Su Hwei and Mr. Lee Seng Huang are the trustees of Lee and Lee Trust, being a discretionary trust. They together owned approximately 53.32% interest in the issued share capital of AGL and were therefore deemed to have an interest in the shares in which AGL was interested.
- 5. These include (i) an interest in 424,045,476 shares; and (ii) an interest in unlisted cash settled derivatives of the Company equivalent to 13,172,000 underlying shares of the Company.
- 6. These duplicated parts of the interests of Penta and include (i) an interest in 138,541,440 shares; and (ii) an interest in unlisted cash settled derivatives of the Company equivalent to 6,074,000 underlying shares of the Company.
- 7. These duplicated parts of the interests of Penta held through its controlled management account, Penta Asia Long/Short Fund, Ltd. and include (i) an interest in 87,896,064 shares; and (ii) an interest in unlisted cash settled derivatives of the Company equivalent to 2,558,000 underlying shares of the Company.
- 8. Goldman Sachs (through various of its affiliates including Sky (Delaware) LLC, Sky (Cayman) Ltd. and Elevatech Limited) was deemed to be economically interested in (i) 112,171,400 shares; (ii) security interests equivalent to 31,200,000 shares; and (iii) unlisted cash settled derivatives of the Company equivalent to 31,200,000 underlying shares of the Company as at 31st December, 2010.

主要股東及其他人士之權益(續)

- 9. 有關權益包括持有(i) 105,411,258股股份(好 倉):及(ii) 15,112,000股股份(淡倉)·當中包 括可產生15,105,000股本公司相關股份權益之 本公司非上市以現金結算之衍生工具。
- 10. Power Financial擁有IGM已發行股本約56.37%權益,故被視作擁有IGM所持有之股份之權益。此外,Power Financial被視作擁有其非全資附屬公司Great-West Lifeco Inc.所持有23,000股股份之權益。
- 11. Power Corporation 透過 171263 Canada Inc. (乃Power Corporation之全資附屬公司)擁有Power Financial已發行股本約66.26%權益,故被視作擁有Power Financial所持有之股份之權益。
- 12. Gelco擁有Power Corporation已發行股本約53.74%權益,故被視作擁有Power Corporation所持有之股份之權益。
- 13. Nordex擁有Gelco已發行股本約94.95%權益, 故被視作擁有Gelco所持有之股份之權益。
- 14. Paul G. Desmarais先生擁有Nordex已發行股本 約68.00%權益,故被視作擁有Nordex所持有 之股份之權益。
- 15. 除UBS AG之淡倉外,上述所有於二零一零年 十二月三十一日,根據證券及期貨條例第336 條規定所存置之登記冊所載之權益皆屬好倉。

SUBSTANTIAL SHAREHOLDERS' AND OTHER PERSONS' INTERESTS (CONTINUED)

- The interest includes the holding of (i) 105,411,258 shares (long position); and (ii) 15,112,000 shares (short position), of which included unlisted cash settled derivatives of the Company giving rise to an interest in 15,105,000 underlying shares of the Company.
- 10. Power Financial owned approximately 56.37% interest in the issued share capital of IGM and was therefore deemed to have an interest in the shares in which IGM was interested. Additionally, Power Financial was deemed to have an interest in 23,000 shares held by Great-West Lifeco Inc., a non wholly-owned subsidiary of Power Financial.
- 11. Power Corporation, through 171263 Canada Inc. (a wholly-owned subsidiary of Power Corporation), owned approximately 66.26% interest in the issued share capital of Power Financial and was therefore deemed to have an interest in the shares in which Power Financial was interested.
- 12. Gelco owned approximately 53.74% interest in the issued share capital of Power Corporation and was therefore deemed to have an interest in the shares in which Power Corporation was interested.
- 13. Nordex owned approximately 94.95% interest in the issued share capital of Gelco and was therefore deemed to have an interest in the shares in which Gelco was interested.
- 14. Mr. Paul G. Desmarais owned approximately 68.00% interest in the issued share capital of Nordex and was therefore deemed to have an interest in the shares in which Nordex was interested.
- 15. Save for the short positions of UBS AG, all interests stated above as at 31st December, 2010 represent long positions as recorded in the register required to be kept under Section 336 of the SFO.

持續關連交易

1. 誠如本公司於二零零八年二月一日之公佈 及二零零九年年報中所披露,本公司與聯 合集團於二零零八年一月三十一日訂立重 訂行政服務及管理服務分攤協議(「服務 協議」),據此,本公司同意重訂及延長日 期為二零零五年十二月十五日之行政服務 及管理服務分攤協議條款,由二零零八年 一月一日起至二零一零年十二月三十一日 **山為期三年,並同意支付聯合集團向本集** 團提供之行政服務(包括公司秘書服務、 提供註冊辦事處地址、辦公場所、水電供 應、郵遞及送遞、電話(包括國際長途電 話)、互聯網、影印及其他辦公室配套服 務)(「行政服務」),及管理服務(包括聯合 集團之高級管理層及選定的僱員向本集團 提供管理、顧問、策略及業務諮詢服務) (「管理服務」)所產生之實際成本。

由於聯合集團透過其於附屬公司聯合地產之權益成為本公司之主要股東(定義見上市規則),故聯合集團為本公司之關連人士。因此,根據上市規則第14A.14條,訂立服務協議及其項下之有關分攤管理服務之交易構成本公司持續關連交易,根及之規定,但獲豁免遵守獨立股東批務協議項下之有關分攤行政服務之交易,乃根據上市規則第14A.31(8)條及第14A.33(2)條,獲豁免遵守申報、年度審核、公佈及獲獨立股東批准之規定。

根據上市規則第14A.37條,獨立非執行董事已審閱有關分攤管理服務之交易,並確認該等交易乃:

(i) 於本公司之一般及日常業務範圍內訂 立;

CONTINUING CONNECTED TRANSACTIONS

1. As disclosed in the announcement of the Company dated 1st February, 2008 and the 2009 Annual Report of the Company, the Company entered into a renewed sharing of administrative services and management services agreement ("Services Agreement") with AGL on 31st January, 2008, pursuant to which the Company agreed to renew and extend the terms of the sharing of administrative services and management services agreement dated 15th December, 2005 for a period of three years commencing from 1st January, 2008 to 31st December, 2010 and to reimburse AGL the actual costs incurred in respect of the administrative services, which included the corporate secretarial services, provision of registered office address, office space, utilities, courier and delivery, telephone (including international telephone), internet, photocopying and other ancillary office services provided by AGL to the Group ("Administrative Services") and management services, which included the management, consultancy, strategic and business advice provided by the senior management and the selected staff of AGL to the Group ("Management Services").

Since AGL is a substantial shareholder (as defined in the Listing Rules) of the Company through its interests in its subsidiary, APL, AGL is a connected person of the Company. Accordingly, the entering into of the Services Agreement and the transactions regarding the sharing of the Management Services contemplated thereunder constituted continuing connected transactions for the Company under Rule 14A.14 of the Listing Rules, which are subject to the reporting, annual review and announcement requirements but are exempt from the independent shareholders' approval requirements under the Listing Rules. The transaction regarding the sharing of the Administrative Services between the Company and AGL contemplated under the Services Agreement are exempt from the reporting, annual review, announcement and independent shareholders' approval requirements under Rules 14A.31(8) and 14A.33(2) of the Listing Rules.

Pursuant to Rule 14A.37 of the Listing Rules, the INEDs have reviewed the transactions regarding the sharing of the Management Services and have confirmed that the transactions were:

(i) entered into in the ordinary and usual course of business of the Company;

持續關連交易(續)

- (ji) 按一般商業條款進行;及
- (iii) 根據規管有關分攤管理服務之交易之 服務協議條款及按公平合理且符合股 東之整體利益之條款而訂立。

本公司核數師已獲聘用根據香港鑑證業務 準則第3000號「非審核或審閱過往財務資 料之鑑證工作」及參考香港會計師公會發 出的實務説明第740條「關於香港(上市 則)所述持續關連交易的核數師函件」, 就本集團之持續關連交易作出報告,, 據上市規則第14A.38條,核數師出中 份無保留函件,包括其就本集團於本年 內所披露之上述持續關連交易之調查 論。該份核數師函件之副本已經本公司提 交聯交所。

根據上市規則第14A.34條,服務協議之 詳情及截至二零一零年十二月三十一日止 年度管理服務之總金額為14,140,000港 元,須按上市規則第14A.45條之規定列 載於本報告內。

CONTINUING CONNECTED TRANSACTIONS

(CONTINUED)

- (ii) conducted on normal commercial terms; and
- (iii) entered into in accordance with the terms of the Services Agreement governing the transactions regarding the sharing of the Management Services and on terms that were fair and reasonable and in the interests of the Shareholders as a whole.

The Company's auditor was engaged to report on the Group's continuing connected transactions in accordance with Hong Kong Standard on Assurance Engagements 3000 "Assurance Engagements Other Than Audits or Reviews of Historical Financial Information" and with reference to Practice Note 740 "Auditor's Letter on Continuing Connected Transactions under the Hong Kong Listing Rules" issued by the Hong Kong Institute of Certified Public Accountants. The auditor has issued his unqualified letter containing his findings and conclusions in respect of the above continuing connected transactions disclosed by the Group in the Annual Report in accordance with Rule 14A.38 of the Listing Rules. A copy of the auditor's letter has been provided by the Company to the Stock Exchange.

Pursuant to Rule 14A.34 of the Listing Rules, details of the Services Agreement and the aggregate amount of the Management Services for the year ended 31st December, 2010 of HK\$14,140,000 are required to be included in this report of the Company in accordance with Rule 14A.45 of the Listing Rules.

As disclosed in the announcement of the Company dated 31st January, 2011, subsequent to the year end date, the Company further entered into a renewed sharing of administrative services and management services agreement ("Renewed Services Agreement") with AGL on 31st January, 2011, pursuant to which the Company agreed to renew and extend the terms of the Services Agreement dated 31st January, 2008 for a period of three years commencing from 1st January, 2011 to 31st December, 2013 and to reimburse AGL the actual costs incurred in respect of the Administrative Services and the Management Services. Since AGL is a connected person of the Company, the entering into of the Renewed Services Agreement and the transactions regarding the sharing of the Management Services contemplated thereunder constituted continuing

持續關連交易(續)

下之有關分攤管理服務之交易構成本公司持續關連交易,根據上市規則須遵,有關申報、年度審核及公佈之規定。有關中發之類,與東批准之規定。有關本公司與聯合集團根據重訂服務協議上市規則第14A.31(8)條及第14A.33(2)條,獲豁免遵守申報、年度審核、公佈及獲獨立股東批准之規定。根據上市規則第14A.45條及第14A.46條之規定,持續關連交易之詳情將載於本公司下一份刊發之年報及賬目內。

2. 誠如本公司於二零一一年一月三十一 日之公佈所披露,於年底後,本公司 (作為客戶)與新鴻基保險顧問有限公 司(「新鴻基保險」)(為新鴻基之全資附 屬公司,而新鴻基則為本公司主要股東 (定義見上市規則)聯合地產之非全資附 屬公司)(作為服務提供商)於二零一一 年一月三十一日訂立保險經紀服務協議 (「保險經紀服務協議」),據此,新鴻 基保險同意向本集團提供整套保險經紀 服務,由二零一一年一月一日起至二零 ---年十二月三十-日止為期兩年。由 於新鴻基及新鴻基保險為聯合地產之聯 繫人,故新鴻基及新鴻基保險被視為本 公司之關連人士。因此,根據上市規則 第14A.14條,訂立保險經紀服務協議 及其項下之交易構成本公司持續關連交 易,根據上市規則須遵守有關申報、年 度審核及公佈之規定,但獲豁免遵守 獨立股東批准之規定。根據上市規則第 14A.45條及第14A.46條之規定,該持續 關連交易之詳情將載於本公司下一份刊 發之年報及賬目內。

CONTINUING CONNECTED TRANSACTIONS

(CONTINUED)

connected transactions for the Company under Rule 14A.14 of the Listing Rules, which are subject to the reporting, annual review and announcement requirements but are exempt from the independent shareholders' approval requirements under the Listing Rules. The transaction regarding the sharing of the Administrative Services between the Company and AGL contemplated under the Renewed Services Agreement are exempt from the reporting, annual review, announcement and independent shareholders' approval requirements under Rules 14A.31(8) and 14A.33(2) of the Listing Rules. In accordance with the requirements of Rules 14A.45 and 14A.46 of the Listing Rules, details of the continuing connected transactions will be included in the next published annual report and accounts of the Company.

2. As disclosed in the announcement of the Company dated 31st January, 2011, subsequent to the year end date, the Company as customer entered into an insurance brokerage services agreement ("Insurance Brokerage Services Agreement") with Sun Hung Kai Insurance Consultants Limited ("SHK Insurance"), a wholly-owned subsidiary of SHK which is in turn a non wholly-owned subsidiary of APL (a substantial shareholder (as defined in the Listing Rules) of the Company), as service provider on 31st January, 2011, pursuant to which SHK Insurance agreed to provide packaged insurance brokerage services to the Group for a term of two years commencing from 1st January, 2011 to 31st December, 2012. Since SHK and SHK Insurance are associates of APL, SHK and SHK Insurance are regarded as connected persons of the Company. Accordingly, the entering into of the Insurance Brokerage Services Agreement and the transactions contemplated thereunder constituted continuing connected transactions for the Company under Rule 14A.14 of the Listing Rules, which are subject to the reporting, annual review and announcement requirements but are exempt from the independent shareholders' approval requirements under the Listing Rules. In accordance with the requirements of Rules 14A.45 and 14A.46 of the Listing Rules, details of the continuing connected transactions will be included in the next published annual report and accounts of the Company.

董事會報告 Directors' Report

關連交易

誠如本公司於二零零十年十二月十日 1. 之公佈所披露,本公司之全資附屬公 司天安中國酒店房地產投資有限公司 (「天安中國酒店」)(作為賣方)與Lead Step Holdings Limited ([Lead Step]) (作為買方),本公司(作為賣方擔保 人)及方挺先生(「方先生」,現稱「方 啟 丞 先 生 1)(作 為 買 方 擔 保 人)於二 零零七年十二月三日訂立一份買賣協 議(「Asia Coast協議」),據此,(i)天 安中國酒店同意出售,而Lead Step 同意分別以代價100,000,000港元及 560,000,000港元(「期權價」)(可予調 整)購買本公司一間間接全資附屬公司 Coast |) 每股面值1.00美元之2.121.212 股股份(「銷售股份」)及11,878,788股 股份(「期權股份」), 佔Asia Coast已發 行股本約15.15%及84.85%(「出售事 項」);及(ii)Lead Step獲授予,當中包 括,可要求天安中國酒店於經延長認購 期權期間(已於二零零八年十二月三日 屆滿)(「經延長認購期權期間」)按期權 價向Lead Step出售期權股份之期權。

由於方先生為Lead Step全部股本之實蓋擁有人,亦為CBI投資有限公司之肇慶高爾夫發展有限公司(兩者均董本,內國主資附屬公司)之董大生為本公司之關連人士。因本本,內國主為本公司之關連人士。因本與其一項關連交易,並須根據上市規則之獨立股東批准定義見上市規則)超過5%但少於25%,根據須普之代價比率(根據須普之代價比率)超過5%但少於25%,根據須普之規則,該等交易亦構成本公司一有。由於出售事項之代價比率(根據須普之股則)超過5%但少於25%,根據須普之股則,該等交易亦構成本公司一有。由於出售。

CONNECTED TRANSACTIONS

As disclosed in the announcement of the Company dated 10th 1. December, 2007, Tian An China Hotel and Property Investments Company Limited ("TACHP"), a wholly-owned subsidiary of the Company, as vendor entered into a sale and purchase agreement ("Asia Coast Agreement") with Lead Step Holdings Limited ("Lead Step") as purchaser, the Company as vendor's guarantor and Mr. Fong Ting ("Mr. Fong", now known as "Mr. Fong Kai Shing") as purchaser's guarantor on 3rd December, 2007, pursuant to which: (i) TACHP agreed to sell and Lead Step agreed to purchase 2,121,212 shares ("Sale Shares") and 11,878,788 shares ("Option Shares") of US\$1.00 each, representing approximately 15.15% and 84.85% of the issued share capital of Asia Coast Investments Limited ("Asia Coast"), an indirect wholly-owned subsidiary of the Company, at the considerations of HK\$100,000,000 and HK\$560,000,000 ("Option Price") (subject to adjustment) respectively ("Disposal"); and (ii) Lead Step was granted, inter alia, the option to require TACHP to sell to Lead Step the Option Shares at the Option Price within the extended call option period, which expired on 3rd December, 2008 ("Extended Call Option Period").

Since Mr. Fong is a beneficial owner of the entire share capital of Lead Step and a director of CBI Investment Limited and Zhao Qing Golf and Development Co., Ltd., both being the indirect non wholly-owned subsidiaries of the Company, Mr. Fong is a connected person of the Company. Accordingly, the Disposal under the Asia Coast Agreement constituted a connected transaction for the Company and was subject to the reporting, announcement and independent shareholders' approval requirements under the Listing Rules. Since the consideration ratio (as defined in the Listing Rules) for the Disposal was more than 5% but less than 25%, it also constituted a discloseable transaction for the Company under the Listing Rules. The ordinary resolution approving the Asia Coast Agreement was passed by the independent shareholders of the Company by poll at the extraordinary general meeting held on 30th January, 2008.

董事會報告 Directors' Report

關連交易(續)

其後,誠如本公司於二零零八年十二月四日之另一份公佈所披露,天安中國酒店與Lead Step正商討訂立一份補充協議,以延長經延長認購期權期間及買賣期權股份之完成日期,已分別於二零零八年十二月三日及二零零八年十二月五日屆滿。

誠如本公司於二零一零年十月二十七日 2. 之公佈所披露,(i)本公司之直接及間接 全資附屬公司天安(上海)投資有限公司 (「天安上海」)與新鴻基之間接非全資 附屬公司深圳市亞聯財小額信貸有限公 司(「深圳亞聯財」)於二零一零年十月 二十七日訂立貸款協議(「貸款協議」), 據此,天安上海同意透過招商銀行股份 有限公司深圳車公廟分行(「深圳招商」) (作為委託貸款人)向深圳亞聯財提供 本金額為人民幣40,000,000元(相等於 約46,511,600港元)之委託貸款(「委託 貸款」),惟須根據分別由(a)天安上海 (作為委託人)與深圳招商(作為委託貸 款人);及(b)深圳招商(作為委託貸款 人)與深圳亞聯財(作為借款人)於二零 一零年十月二十七日各自訂立之兩份委 託貸款協議(「委託貸款協議」)所載之條 款並受其條件規限,據此,天安上海同 意透過深圳招商(作為委託貸款人)向深 圳亞聯財提供委託貸款;及(ii)本公司之 間接全資附屬公司Sunwealth Holdings Limited(「SHL」)、天安上海與亞洲聯合 財務有限公司(「亞洲聯合財務」)(直接 及間接持有深圳亞聯財之全部已發行 股本,並為新鴻基之間接非全資附屬公 司)於二零一零年十月二十七日訂立費 用交付契據(「費用交付契據」),據此, 亞洲聯合財務同意(a)支付就委託貸款之 未償還本金額按2%年利率計算向SHL支 付不可退還貸款安排及手續費(「貸款安 排費用」); (b)監督深圳亞聯財根據貸款 協議及委託貸款協議履行還款責任;及 (c)倘深圳亞聯財未能分別根據並按照貸 款協議及/或委託貸款協議之條款及條 件償還任何所欠款項,則向天安上海提 供一切所需協助以悉數收回債務。

CONNECTED TRANSACTIONS (CONTINUED)

Subsequently, as disclosed in another announcement of the Company dated 4th December, 2008, TACHP and Lead Step were in the process of negotiation for the entering into of a supplemental agreement to extend the Extended Call Option Period and the completion date for the sale and purchase of the Option Shares following the expiry on 3rd December, 2008 and 5th December, 2008 respectively.

2. As disclosed in the announcement of the Company dated 27th October, 2010, (i) 天安(上海)投資有限公司 (Tian An (Shanghai) Investments Co., Ltd.) ("TASI"), a direct and indirect wholly-owned subsidiary of the Company, entered into a loan agreement ("Loan Agreement") with 深圳市亞聯財小額信貸有限公司 (Shenzhen United Asia Finance Limited) ("UAF Shenzhen"), an indirect non wholly-owned subsidiary of SHK, on 27th October, 2010, pursuant to which TASI agreed to make available the entrusted loan in the principal amount of RMB40,000,000 (equivalent to approximately HK\$46,511,600) ("Entrusted Loan") through China Merchants Bank Co., Ltd., Shenzhen Che Gong Miao Branch ("CMB Shenzhen") as the entrusted lender, to UAF Shenzhen on the terms and subject to the conditions set out in two entrusted loan agreements both dated 27th October, 2010 ("Entrusted Loan Agreements") entered into between (a) TASI as principal and CMB Shenzhen as the entrusted lender; and (b) CMB Shenzhen as the entrusted lender and UAF Shenzhen as the borrower respectively, pursuant to which TASI agreed to make available the Entrusted Loan to UAF Shenzhen through CMB Shenzhen as the entrusted lender; and (ii) Sunwealth Holdings Limited ("SHL"), an indirect wholly-owned subsidiary of the Company, TASI and United Asia Finance Limited ("UAF"), holding directly and indirectly the entire issued share capital of UAF Shenzhen and an indirect non whollyowned subsidiary of SHK, entered into a fee settlement deed ("Fee Settlement Deed") on 27th October, 2010, pursuant to which UAF agreed to (a) pay the non-refundable loan arrangement and handling fee of 2% per annum on the outstanding principal amount ("Loan Arrangement Fee") under the Entrusted Loan to SHL; (b) monitor the repayment obligation of UAF Shenzhen under the Loan Agreement and the Entrusted Loan Agreements; and (c) provide all necessary assistance to TASI to recover the indebtedness in full if UAF Shenzhen failed to repay any money owing under and in accordance with the terms and conditions of the Loan Agreement and/or the Entrusted Loan Agreements respectively.

董事會報告

Directors' Report

關連交易(續)

由於聯合地產分別為本公司之主要股東 (定義見上市規則)及新鴻基之控股公 司,故新鴻基、亞洲聯合財務及深圳亞 聯財因而成為本公司之關連人士。因此 根據上市規則,貸款協議、委託貸款協 議及費用交付契據項下之交易(「交易數 項」)構成本公司之一項關連交易。由於 交易事項之一個或所有適用百分比(盈 利比率除外)低於5%,根據上市規則, 該交易事項僅須遵守有關申報及公佈規 定。

主要客戶及供應商

於年內,本集團最大五位客戶之銷售總額及本集團最大五位供應商之採購總額分別為本 集團銷售總額及採購總額約8%及41%。

據董事所知,持有本公司已發行股本5%以上的董事、彼等之聯繫人士或任何股東並無於本集團最大五位供應商及客戶擁有任何實益權益。

購回、出售或贖回股份

於截至二零一零年十二月三十一日止年度 內,本公司或其任何附屬公司概無購回、出 售或贖回本公司之任何股份。

捐款

本集團於本年度內之慈善捐款為102,000港 元。

企業管治

本公司致力維持高水平之企業管治常規。有關本公司所採納之企業管治常規之資料載於第35頁至第52頁之企業管治報告內。

CONNECTED TRANSACTIONS (CONTINUED)

Since APL is a substantial shareholder (as defined in the Listing Rules) of the Company and the holding company of SHK respectively, SHK, UAF and UAF Shenzhen are therefore connected persons of the Company. Accordingly, the transaction(s) contemplated under the Loan Agreement, the Entrusted Loan Agreements and the Fee Settlement Deed ("Transaction") constituted a connected transaction for the Company under the Listing Rules. Since each or all the percentage ratios (other than the profits ratio) applicable to the Transaction is/are less than 5%, the Transaction was only subject to the reporting and announcement requirements under the Listing Rules.

MAJOR CUSTOMERS AND SUPPLIERS

During the year, the aggregate sales attributable to the Group's five largest customers and the aggregate purchases attributable to the Group's five largest suppliers were approximately 8% and 41% of the Group's sales and purchases respectively.

None of the Directors, their associates or any shareholders, which to the knowledge of the Directors owned more than 5% of the Company's issued share capital, had a beneficial interest in any of the Group's five largest suppliers and customers.

PURCHASE, SALE OR REDEMPTION OF SHARES

During the year ended 31st December, 2010, neither the Company nor any of its subsidiaries had purchased, sold or redeemed any of the Company's shares.

DONATIONS

The Group made charitable donations of HK\$102,000 during the year.

CORPORATE GOVERNANCE

The Company is committed to maintaining a high standard of corporate governance practices. Information on the corporate governance practices adopted by the Company is set out in the Corporate Governance Report on pages 35 to 52.

董事會報告 Directors' Report

足夠之公眾持股量

於本報告日,按本公司可以得悉之公開資料 所示及就董事所知悉,本公司已維持上市規 則所規定之足夠公眾持股量。

核數師

本公司將於股東週年大會上提呈決議案重新 委聘德勤 ● 關黃陳方會計師行連任本公司之 核數師。

承董事會命

主席 李成輝

香港,二零一一年三月十八日

SUFFICIENCY OF PUBLIC FLOAT

Based on the information that is publicly available to the Company and within the knowledge of the Directors, as at the date of this report, the Company has maintained sufficient public float as required under the Listing Rules.

AUDITOR

A resolution will be submitted to the AGM to re-appoint Deloitte Touche Tohmatsu as the auditor of the Company.

On behalf of the Board

Lee Seng Hui

Chairman

Hong Kong, 18th March, 2011

獨立核數師報告 Independent Auditor's Report

Deloitte.

德勤

致:天安中國投資有限公司各股東

(於香港註冊成立之有限公司)

吾等已審核列載於第78頁至203頁天安中國 投資有限公司(「貴公司」)及其附屬公司(統稱 「貴集團」)之綜合財務報表。綜合財務報表包 括二零一零年十二月三十一日之綜合和公司 財務狀況表,以及截至該日止年度之綜合收 益賬、綜合全面收益表、綜合權益變動表及 綜合現金流量表連同主要會計政策摘要及其 他附詳解釋。

董事就綜合財務報表之責任

貴公司之董事須根據由香港會計師公會頒佈 之香港財務報告準則及香港公司條例編製及 真實與公平地列報該等綜合財務報表,並實 施彼等認為必要的內部控制,避免綜合財務 報表因欺詐或錯誤而出現重大失實陳述。

核數師之責任

吾等之責任是根據吾等之審核,對該等綜合 財務報表提出意見,並根據香港公司條例第 141條,僅向全體股東報告本行之意見,除此 以外,本報告不可用作其他用途。吾等概不 就本報告內容向任何其他人士承擔或負上任 何責任。吾等乃根據香港會計師公會頒佈之 香港審計準則進行審核工作。該準則要,以合 理確定該等綜合財務報表是否不存在任何重 大錯誤陳述。

TO THE SHAREHOLDERS OF TIAN AN CHINA INVESTMENTS COMPANY LIMITED

(incorporated in Hong Kong with limited liability)

We have audited the consolidated financial statements of Tian An China Investments Company Limited (the "Company") and its subsidiaries (collectively referred as the "Group") set out on pages 78 to 203, which comprise the consolidated and Company's statement of financial position as at 31st December, 2010, and the consolidated income statement, consolidated statement of comprehensive income, consolidated statement of changes in equity and consolidated statement of cash flows for the year then ended, and a summary of significant accounting policies and other explanatory information.

DIRECTORS' RESPONSIBILITY FOR THE CONSOLIDATED FINANCIAL STATEMENTS

The directors of the Company are responsible for the preparation of consolidated financial statements that give a true and fair view in accordance with Hong Kong Financial Reporting Standards issued by the Hong Kong Institute of Certified Public Accountants and the Hong Kong Companies Ordinance, and for such internal control as the directors determine is necessary to enable the preparation of consolidated financial statements that are free from material misstatement, whether due to fraud or error.

AUDITOR'S RESPONSIBILITY

Our responsibility is to express an opinion on these consolidated financial statements based on our audit and to report our opinion solely to you, as a body, in accordance with section 141 of the Hong Kong Companies Ordinance, and for no other purpose. We do not assume responsibility towards or accept liability to any other person for the contents of this report. We conducted our audit in accordance with Hong Kong Standards on Auditing issued by the Hong Kong Institute of Certified Public Accountants. Those standards require that we comply with ethical requirements and plan and perform the audit to obtain reasonable assurance as to whether the consolidated financial statements are free from material misstatement.

獨立核數師報告 Independent Auditor's Report

核數師之責任(續)

吾等相信吾等得到足夠及適當之審核憑證以 作為提供該審核意見之基礎。

意見

吾等認為,該等綜合財務報表已根據香港 財務報告準則真實與公平地反映 貴公司 及 貴集團於二零一零年十二月三十一日之 財政狀況及 貴集團於截至該日止年度之溢 利及現金流量,並已按照香港公司條例妥善 編製。

Debattle Trushe Throaten

德勤 ◆ 關黃陳方會計師行 執業會計師

香港,二零一一年三月十八日

AUDITOR'S RESPONSIBILITY (CONTINUED)

An audit involves performing procedures to obtain audit evidence about the amounts and disclosures in the consolidated financial statements. The procedures selected depend on the auditor's judgment, including the assessment of the risks of material misstatement of the consolidated financial statements, whether due to fraud or error. In making those risk assessments, the auditor considers internal control relevant to the entity's preparation of the consolidated financial statements that give a true and fair view in order to design audit procedures that are appropriate in the circumstances, but not for the purpose of expressing an opinion on the effectiveness of the entity's internal control. An audit also includes evaluating the appropriateness of accounting policies used and the reasonableness of accounting estimates made by the directors, as well as evaluating the overall presentation of the consolidated financial statements.

We believe that the audit evidence we have obtained is sufficient and appropriate to provide a basis for our audit opinion.

OPINION

In our opinion, the consolidated financial statements give a true and fair view of the state of affairs of the Company and of the Group as at 31st December, 2010 and of the Group's profit and cash flows for the year then ended in accordance with Hong Kong Financial Reporting Standards and have been properly prepared in accordance with the Hong Kong Companies Ordinance.

Delaitle Timbe Thinatin

DELOITTE TOUCHE TOHMATSU

Certified Public Accountants

Hong Kong, 18th March, 2011

綜合收益賬(截至二零一零年十二月三十一日止年度) Consolidated Income Statement (For the year ended 31st December, 2010)

| | | 附註 NOTES | 2010 千港元 HK\$′000 | 2009 千港元 HK\$'000 |
|--|--|-------------|-------------------------|-------------------------|
| 收入 | Revenue | 6 | 1,411,986 | 1,083,528 |
| 銷售成本 | Cost of sales | | (787,113) | (594,064) |
| 毛利 | Gross profit | | 624,873 | 489,464 |
| 其他收入及收益 | Other income and gains | 7 | 99,548 | 118,260 |
| 市場及分銷費用 | Marketing and distribution expenses | | (36,099) | (17,930) |
| 行政費用 | Administrative expenses | | (237,764) | (174,572) |
| 其他營運費用 | Other operating expenses | | (92,337) | (73,874) |
| 持作買賣投資公允價值之 | Net (decrease) increase in fair value of | | | |
| 淨(減少)增加 | held-for-trading investments | | (7,915) | 9,218 |
| 衍生財務工具公允價值之 | Change in fair value of derivative | | | |
| 變動 | financial instrument | | - | 9,066 |
| 已竣工物業存貨轉撥至 | Fair value gain on transfer of inventories of | 20 | | |
| 投資物業之公允價值 | completed properties to | | | |
| 收益 | investment properties | | 7,211 | 8,710 |
| 投資物業公允價值之 | Increase in fair value of | 20 | | |
| 增加 | investment properties | | 386,824 | 575,765 |
| 已竣工物業存貨之 | Write-down of inventories of | | | |
| 減值撥備 | completed properties | | (30,517) | (16,809) |
| 呆壞賬準備 | Reversal of allowance for bad and | | | |
| 撥回 | doubtful debts | | 2,610 | 2,264 |
| 待發展物業攤銷 | Amortisation of properties for development | | (53,991) | (58,957) |
| 出售附屬公司之收益 | Gain on disposal of subsidiaries | 8 | 613,665 | 57,024 |
| 出售一間聯營公司之收益 | Gain on disposal of an associate | 9 | 12,297 | _ |
| 出售一項物業發展項目權益之 | Gain on disposal of interest in a property | 37(f) | | 77 727 |
| 收益 41.14.14.14.14.14.14.14.14.14.14.14.14.1 | development project | 1.0 | - | 77,727 |
| 場地動拆遷補償收益 | Gain on site relocation compensation | 10 | 513,851 | 156.451 |
| 收購附屬公司之折讓 | Discount on acquisition of subsidiaries | 11 | - (426 277) | 156,451 |
| 融資成本 | Finance costs | 12 | (136,377) | (84,837) |
| 應佔聯營公司溢利(虧損) | Share of profit (loss) of associates | | 1,728 | (8,025) |
| 應佔共同控制公司溢利 | Share of profit of jointly controlled entities | | 264,537 | 298,885 |
| 除税前溢利 | Profit before tax | | 1,932,144 | 1,367,830 |
| 税項 | Taxation | 13 | (310,423) | (284,837) |
| 1/1072 | TUNGTION | 15 | (310,723) | (204,037) |
| 本年度溢利 | Profit for the year | 14 | 1,621,721 | 1,082,993 |
| · T · 1 /×/(1.) | Transfer the year | 1.7 | 1,021,721 | 1,002,555 |

綜合收益賬(截至二零一零年十二月三十一日止年度) Consolidated Income Statement (For the year ended 31st December, 2010)

| | | 附註 NOTES | 2010 千港元 HK\$′000 | 2009 千港元 HK\$′000 |
|-----------------------------|--|-------------|-------------------------|-------------------------|
| 本年度溢利應佔方: 本公司股東 非控股權益 | Profit for the year attributable to: Owners of the Company Non-controlling interests | | 1,432,455 189,266 | 1,067,379 15,614 |
| | | | 1,621,721 | 1,082,993 |
| | | | 港仙 HK cents | 港仙 HK cents |
| 每股盈利 基本 | Earnings per share Basic | 18 | 95.07 | 70.84 |
| 攤薄 | Diluted | | N/A | 70.84 |

綜合全面收益表 (截至二零一零年十二月三十一日止年度) Consolidated Statement of Comprehensive Income (For the year ended 31st December, 2010)

| | | 2010 | 2009 |
|---------------|--|-----------|-----------|
| | | 千港元 | 千港元 |
| | | HK\$'000 | HK\$'000 |
| | | | |
| 本年度溢利 | Profit for the year | 1,621,721 | 1,082,993 |
| | | | |
| 其他全面收益(費用) | Other comprehensive income (expense) | | |
| 換算境外業務所產生之 | Exchange differences arising on translation of | | |
| 匯兑差異 | foreign operations | 355,560 | 549 |
| 應佔共同控制公司之 | Share of other comprehensive income of | | |
| 其他全面收益 | jointly controlled entities | 41,641 | 68 |
| 可供出售投資公允價值之 | (Decrease) increase in fair value of | | |
| (減少)增加 | available-for-sale investments | (3,251) | 12,102 |
| 於出售物業時所實現之儲備 | Reserves released upon disposal of properties | 139 | 531 |
| 於出售一間附屬公司時確認之 | Exchange reserve realised on disposal of | | |
| 匯兑儲備 | a subsidiary | | 1,500 |
| | | | |
| 本年度之其他全面收益 | Other comprehensive income for the year | 394,089 | 14,750 |
| | | | |
| 本年度全面收益總額 | Total comprehensive income for the year | 2,015,810 | 1,097,743 |
| | | | |
| 全面收益總額應佔方: | Total comprehensive income attributable to: | | |
| 本公司股東 | Owners of the Company | 1,813,747 | 1,082,250 |
| 非控股權益 | Non-controlling interests | 202,063 | 15,493 |
| | | | |
| | | 2,015,810 | 1,097,743 |

综合財務狀況表 (於二零一零年十二月三十一日) Consolidated Statement of Financial Position (At 31st December, 2010)

| | | 附註 NOTES | 2010 千港元 HK\$′000 | 2009 千港元 HK\$'000 |
|--|--|-------------|-------------------------|-------------------------|
| 北法科次客 | Non groupent agents | | | |
| 非流動資產 物業、廠房及設備 收購物業、廠房及設備 | Non-current assets Property, plant and equipment Deposits for acquisition of property, | 19 | 639,205 | 478,712 |
| 之按金 | plant and equipment | | 41 | 14,684 |
| 投資物業 | Investment properties | 20 | 6,651,340 | 6,004,810 |
| 待發展物業 收購待發展物業 之按金 | Properties for development Deposits for acquisition of properties for development | 21 | 3,586,628 1,426,113 | 3,201,835 1,356,867 |
| 土地使用權之預付租賃款 | Prepaid lease payments on land use rights | 22 | 90,753 | 90,928 |
| 於聯營公司之權益 | Interests in associates | 24 | 7,408 | 241,193 |
| 於共同控制公司之權益 | Interests in jointly controlled entities | 25 | 776,838 | 741,289 |
| 應收貸款 | Loans receivable | 33 | 47,059 | - |
| 可供出售投資 | Available-for-sale investments | 26 | 112,340 | 94,704 |
| 商譽 | Goodwill | 27 | 640 | 640 |
| 遞延税項資產 | Deferred tax assets | 45 | 37,559 | 18,384 |
| | | | 13,375,924 | 12,244,046 |
| 流動資產 | Current assets | | | |
| 物業存貨 | Inventories of properties | 28 | | |
| 一發展中 | – under development | 20 | 1,169,064 | 1,050,950 |
| 一已竣工 | – completed | | 601,011 | 727,909 |
| 其他存貨 | Other inventories | 29 | 43,994 | 20,667 |
| 聯營公司欠款 | Amounts due from associates | 30 | 3,244 | - |
| 共同控制公司 | Amounts due from jointly controlled | 24 | 404 500 | 220 470 |
| 欠款 非控股股東 | entities Amount due from a non-controlling | 31 | 101,503 | 229,479 |
| 新控放放来 欠款 | shareholder | 32 | 12,166 | _ |
| 應收貸款 | Loans receivable | 33 | 160,505 | 353,311 |
| 貿易及其他應收賬款、 | Trade and other receivables, deposits | | | , |
| 按金及預付款 | and prepayments | 34 | 1,080,966 | 456,418 |
| 土地使用權之預付租賃款 | Prepaid lease payments on land use rights | 22 | 1,824 | 1,793 |
| 指定透過損益按公允價值 | Financial assets designated as at fair value | | | |
| 處理之金融資產 # // 罗惠也沒 | through profit or loss | 35 | 35,608 | 21.070 |
| 持作買賣投資 預繳税項 | Held-for-trading investments Prepaid tax | 36 | 24,131 15,810 | 31,879 12,101 |
| 用作抵押之銀行存款 | Pledged bank deposits | 52 | 288,183 | 543,518 |
| 銀行結存及現金 | Bank balances and cash | 32 | 2,923,509 | 2,507,579 |
| | | | | |
| | | | 6,461,518 | 5,935,604 |
| 分類為待售資產 | Assets classified as held for sale | 37 | 736,113 | 805,383 |
| | | | | |
| | | | 7,197,631 | 6,740,987 |
| | | | | |

Consolidated Statement of Financial Position (At 31st December, 2010)

| | 附註 NOTES | 2010 千港元 HK\$′000 | 2009 千港元 HK\$'000 |
|---|---|--|---|
| Current liabilities Trade and other payables Pre-sale deposits Tax liabilities Dividends payable to pon-controlling | 38 | 1,262,893 482,199 578,552 | 1,872,490 211,448 490,516 |
| shareholders Interest-bearing borrowings Interest-free borrowings | 41 42 | 1,139,844 26,652 | 193 1,176,588 29,211 |
| | 27 | 3,490,140 | 3,780,446 |
| as held for sale | 37 | 392,602 | 181,784 |
| | | 3,882,742 | 3,962,230 |
| Net current assets | | 3,314,889 | 2,778,757 |
| Total assets less current liabilities | | 16,690,813 | 15,022,803 |
| Capital and reserves Share capital Reserves | 39 40 | 301,354 12,291,235 | 301,354 10,582,962 |
| Equity attributable to owners of the Company Non-controlling interests | | 12,592,589 773,574 | 10,884,316 501,201 |
| Total equity | | 13,366,163 | 11,385,517 |
| Non-current liabilities Interest-bearing borrowings Interest-free borrowings Deferred rental income from a tenant Rental deposits from tenants Deferred tax liabilities | 41 42 43 | 1,761,137 - 93,074 18,065 1,452,374 | 2,148,502 475 98,074 17,962 1,372,273 |
| | | 3,324,650 | 3,637,286 |
| | | 16,690,813 | 15,022,803 |
| | Trade and other payables Pre-sale deposits Tax liabilities Dividends payable to non-controlling shareholders Interest-bearing borrowings Interest-free borrowings Liabilities associated with assets classified as held for sale Net current assets Total assets less current liabilities Capital and reserves Share capital Reserves Equity attributable to owners of the Company Non-controlling interests Total equity Non-current liabilities Interest-bearing borrowings Interest-free borrowings Deferred rental income from a tenant Rental deposits from tenants | Current liabilities Trade and other payables Pre-sale deposits Tax liabilities Dividends payable to non-controlling shareholders Interest-bearing borrowings 41 Interest-free borrowings 42 Liabilities associated with assets classified as held for sale Net current assets Total assets less current liabilities Capital and reserves Share capital 39 Reserves 40 Equity attributable to owners of the Company Non-controlling interests Total equity Non-current liabilities Interest-bearing borrowings 41 Interest-free borrowings 41 Interest-free borrowings 42 Deferred rental income from a tenant 43 Rental deposits from tenants | ではいます。 大き元 (Current liabilities |

刊載於第78頁至第203頁之綜合財務報表已於二零一一年三月十八日經董事會通過及授權發表,並由下列董事代表簽署:

The consolidated financial statements on pages 78 to 203 were approved and authorised for issue by the Board of Directors on 18th March, 2011 and are signed on its behalf by:

Patrick Lee Seng Wei 李成偉

Director

董事

Edwin Lo King Yau 勞景祐 Director 董事

公司財務狀況表 (於二零一零年十二月三十一日)

Company Statement of Financial Position (At 31st December, 2010)

| | | 附註 NOTES | 2010 千港元 HK\$′000 | 2009 千港元 HK\$'000 |
|---|--|----------------|-------------------------------|------------------------------|
| 非流動資產 物業、廠房及設備 於附屬公司之權益 於共同控制公司之權益 | Non-current assets Property, plant and equipment Interests in subsidiaries Interests in jointly controlled entities | 19 23 25 | 16,440 2,888,785 10,393 | 6,374 2,802,765 10,339 |
| | | | 2,915,618 | 2,819,478 |
| 流動資產 其他應收賬款、按金及 預付款 附屬公司欠款 共同控制公司 | Current assets Other receivables, deposits and prepayments Amounts due from subsidiaries Amounts due from jointly controlled | | 683 7,410,436 | 7,946 7,554,347 |
| 欠款 銀行結存及現金 | entities Bank balances and cash | | 1,553 16,537 | 1,553 2,400 |
| 或 门 和 | Daily Dalatices and Cash | | 10,337 | |
| | | | 7,429,209 | 7,566,246 |
| 流動負債 其他應付賬款 税項負債 免息借款 | Current liabilities Other payables Tax liabilities Interest-free borrowings | 42 | 10,722 28,132 55,184 | 8,499 30,787 36,929 |
| | | | 94,038 | 76,215 |
| 流動資產淨值 | Net current assets | | 7,335,171 | 7,490,031 |
| 總資產減流動負債 | Total assets less current liabilities | | 10,250,789 | 10,309,509 |
| 股本及儲備 股本 儲備 | Capital and reserves Share capital Reserves | 39 40 | 301,354 9,949,435 | 301,354 10,008,155 |
| | | | 10,250,789 | 10,309,509 |
| | | | | |

Patrick Lee Seng Wei

李成偉 Director 董事 Edwin Lo King Yau

勞景祐 Director

董事

Consolidated Statement of Changes in Equity (For the year ended 31st December, 2010)

本公司股東應佔 Attributable to owners of the Company

| | _ | 股本 Share capital 千港元 HK\$'000 | 股本 溢價儲備 Share premium reserve 千港元 HK\$'000 | 特殊 資本儲備 Special capital reserve 千港元 HK\$'000 | 資本 贖回儲備 Capital redemption reserve 千港元 HK\$'000 | 匯兑 浮動儲備 Exchange translation reserve 千港元 HK\$'000 | 重估儲備 Revaluation reserves 千港元 HK\$'000 | 其他儲備 Other reserves 千港元 HK\$'000 | 累計溢利 Retained earnings 千港元 HK\$'000 | 總計 Total 千港元 HK\$'000 | 非控股權益 Non- controlling interests 千港元 HK\$'000 | 權益總額 Total equity 千港元 HK\$'000 |
|--|---|---|--|--|---|--|--|--|---|--|--|--|
| 於二零零九年一月一日 | At 1st January, 2009 | 301,350 | 3,352,603 | 1,417,669 | 134,679 | 916,162 | 14,350 | (61,885) | 3,772,159 | 9,847,087 | 291,234 | 10,138,321 |
| 換算所產生之 匯兑差異 | Exchange differences arising on translation | - | - | - | - | 670 | - | - | - | 670 | (121) | 549 |
| 應佔共同控制公司 之其他全面 收益 | Share of other comprehensive income of jointly controlled entities | _ | - | _ | _ | 68 | - | _ | - | 68 | - | 68 |
| 可供出售投資公允價值 之增加 | Increase in fair value of available-for-sale investments | - | - | - | - | - | 12,102 | - | - | 12,102 | - | 12,102 |
| 於出售物業時所實現 之儲備 | Reserves released upon disposal of properties | - | - | - | - | - | - | 531 | - | 531 | - | 531 |
| 於出售一間附屬公司時確認(附註8) | Realised on disposal of a subsidiary (note 8) | - | - | - | - | 1,500 | - | - | - | 1,500 | - | 1,500 |
| 本年度溢利 | Profit for the year - | _ | _ | _ | | _ | | _ | 1,067,379 | 1,067,379 | 15,614 | 1,082,993 |
| 本年度全面 收益總額 | Total comprehensive income for the year | _ | _ | - | _ | 2,238 | 12,102 | 531 | 1,067,379 | 1,082,250 | 15,493 | 1,097,743 |
| 行使認股權證而發行 之股份 | Issue of shares on exercise of warrants | 4 | 178 | - | - | - | - | - | - | 182 | - | 182 |
| 於出售附屬公司時 確認 <i>(附註8)</i> 因收購一間附屬公司 | Realised on disposal of subsidiaries (note 8) Decrease in non-controlling | - | - | - | - | (24,971) | - | - | 24,971 | - | 15,215 | 15,215 |
| 額外權益而導致 非控股權益減少 <i>(附註)</i> | interests as a result of acquisition of additional interests in a subsidiary (Note) | - | - | - | - | - | - | - | - | - | (4,988) | (4,988) |
| 因收購一間附屬公司 而導致非控股 權益增加 (附註11) | Increase in non-controlling interests as a result of acquisition of a subsidiary (note 11) | _ | - | _ | _ | - | - | - | - | _ | 198,077 | 198,077 |
| 於出售一項 物業發展項目 權益時確認 | Realised on disposal of interest in a property development project | - | - | - | - | (18,539) | - | - | 18,539 | - | - | - |
| 股息分配 已分配予非控股 權益之股息 | Dividend recognised as distribution Dividend distributed to non-controlling interests | - | - | - | - | - | - | - | (45,203) | (45,203) | (13,830) | (45,203) (13,830) |
| 於二零零九年十二月三十一日 | At 31st December, 2009 | 301,354 | 3,352,781 | 1,417,669 | 134,679 | 874,890 | 26,452 | (61,354) | 4,837,845 | 10,884,316 | 501,201 | 11,385,517 |

綜合權益變動表 (截至二零一零年十二月三十一日止年度)

Consolidated Statement of Changes in Equity (For the year ended 31st December, 2010)

本公司股東應佔 Attributable to owners of the Company

| | _ | | | | Attributable | to owners o | tile Collipally | | | | _ | |
|-------------------|--------------------------------------|----------|------------|-------------|--------------|-------------|-----------------|-------------|-----------|------------|-------------|--------------------|
| | | nn d | 股本 溢價儲備 | 特殊 資本儲備 | 資本 贖回儲備 | 匯兑 浮動儲備 | = 11 H.H. | 11 (1 01 11 | #1 W ~1 | | 非控股權益 | 14h- V / July 2007 |
| | | 股本 | Share | Special | Capital | Exchange | 重估儲備 | 其他儲備 | 累計溢利 | | Non- | 權益總額 |
| | | Share | premium | capital | redemption | translation | Revaluation | Other | Retained | 總計 | controlling | Total |
| | | capital | reserve | reserve | reserve | reserve | reserves | reserves | earnings | Total | interests | equity |
| | | 千港元 | 千港元 | 千港元 | 千港元 | 千港元 | 千港元 | 千港元 | 千港元 | 千港元 | 千港元 | 千港元 |
| | - | HK\$'000 | HK\$'000 | HK\$'000 | HK\$'000 | HK\$'000 | HK\$'000 | HK\$'000 | HK\$'000 | HK\$'000 | HK\$'000 | HK\$'000 |
| 於二零一零年一月一日 | At 1st January, 2010 | 301,354 | 3,352,781 | 1,417,669 | 134,679 | 874,890 | 26,452 | (61,354) | 4,837,845 | 10,884,316 | 501,201 | 11,385,517 |
| 換算所產生之 | Exchange differences arising on | | | | | | | | | | | |
| 匯兑差異 | translation | _ | _ | - | _ | 342,763 | _ | _ | _ | 342,763 | 12,797 | 355,560 |
| 應佔共同控制公司 | Share of other comprehensive | | | | | · | | | | · | · | · |
| 之其他全面 | income of jointly controlled | | | | | | | | | | | |
| 收益 | entities | _ | _ | _ | _ | 41,641 | _ | _ | _ | 41,641 | _ | 41,641 |
| 可供出售投資公允價值 | Decrease in fair value of | | | | | ,• | | | | ,• | | ,• |
| 之減少 | available-for-sale investments | _ | _ | _ | _ | _ | (3,251) | _ | _ | (3,251) | _ | (3,251) |
| 於出售物業時所實現 | Reserves released upon disposal of | | | | | | (3,231) | | | (3,231) | | (5,251) |
| 之儲備 | properties | _ | _ | _ | _ | _ | _ | 139 | _ | 139 | _ | 139 |
| 本年度溢利 | Profit for the year | | | | | | | - | 1,432,455 | 1,432,455 | 189,266 | 1,621,721 |
| 平十尺皿刊 | - | | | | | | | | 1,432,433 | 1,732,733 | 103,200 | |
| 本年度全面 | Total comprehensive income | | | | | | | | | | | |
| 收益總額 | for the year | - | - | | - | 384,404 | (3,251) | 139 | 1,432,455 | 1,813,747 | 202,063 | 2,015,810 |
| 非控股權益 | Capital contribution from | | | | | | | | | | | |
| 注資 | non-controlling interests | _ | _ | - | _ | - | _ | _ | _ | _ | 96,872 | 96,872 |
| 於出售附屬公司時 | Realised on disposal of subsidiaries | | | | | | | | | | | |
| 確認(附註8) | (note 8) | _ | _ | - | _ | (1,525) | - | _ | 1,525 | _ | _ | _ |
| 於出售一間聯營公司時 | Realised on disposal of an | | | | | | | | | | | |
| 確認(附註9) | associate (note 9) | _ | _ | _ | _ | (8,008) | - | _ | 8,008 | _ | _ | _ |
| 於出售共同控制公司時 | Realised on disposal of jointly | | | | | (-,, | | | -, | | | |
| 確認 | controlled entities | _ | _ | _ | _ | (11,619) | _ | _ | 11,619 | _ | _ | _ |
| 股息分配 | Dividend recognised as distribution | | | | | (11,013) | _ | _ | (105,474) | (105,474) | | (105,474) |
| 成ぶカ乱 已分配予非控股 | Dividend distributed to | _ | _ | | _ | _ | _ | | (103,414) | (103,414) | _ | (103,414) |
| 位力能了非住权 權益之股息 | | | | | | | | | | | (26 562) | (26 562) |
| 惟盆之収尽 | non-controlling interests | | | | | _ | | | | | (26,562) | (26,562) |
| 於一零—零年十一日二十— | -日 At 31st December, 2010 | 301,354 | 3,352,781 | 1,417,669 | 134,679 | 1,238,142 | 23,201 | (61,215) | 6,185,978 | 12,592,589 | 773 574 | 13,366,163 |
| n/− ≤ ≤ [−/] = | A THE STOCK DECEMBER, 2010 | 701,334 | 3,332,701 | נטטן ווידןו | 137,013 | 1,230,142 | 23,201 | (01,213) | 0,103,310 | 12,332,303 | 113,314 | 13,300,103 |

附註: 於截至二零零九年十二月三十一日止年度 內,本集團以現金代價17,250,000港元收 購一間附屬公司額外15%之權益。該附屬 公司於中國成立,並從事物業發展。收購 之溢價包含於待發展物業及發展中物業。

Note: During the year ended 31st December, 2009, the Group acquired an additional 15% interest in a subsidiary for a cash consideration of HK\$17,250,000. The subsidiary is established in the PRC and engaged in property development. The premium of the acquisition is absorbed in the property for development and property under development.

綜合現金流動表 (截至二零一零年十二月三十一日止年度) Consolidated Statement of Cash Flows (For the year ended 31st December, 2010)

2010

2009

| | 附註 NOTES | 千港元 HK\$′000 | 千港元 HK\$'000 |
|--|--|--------------------------------|-------------------------------|
| 營運業務 | OPERATING ACTIVITIES | | |
| 除税前溢利 調整: 其他收入及收益 一股息收入 | Profit before taxation Adjustments for: | 1,932,144 | 1,367,830 |
| | Other income and gains – Dividend income | (3,829) | (2,723) |
| 一銀行存款、應收賬款及 應收貸款利息收入 一共同控制公司欠款 | Interest income on bank deposits, receivables and loan receivables | (43,076) | (58,242) |
| 一共问控制公司欠款 利息收入 一非流動免息應收賬款 | Interest income from jointly controlled entities Imputed interest income on | (7,641) | (27,135) |
| 之估算利息 收入 | non-current interest-free receivables | (2,395) | (1,204) |
| 持作買賣投資公允價值之 減少(增加) | Decrease (increase) in fair value of held-for-trading investments | 7,915 | (9,218) |
| 出售持作買賣投資之 收益 | Gain on disposal of held-for-trading investments | (83) | - |
| 指定诱過損益按公允價值 | Fair value gain on financial assets designated as at fair value through | (65) | |
| 處理之金融資產之 公允價值收益 已竣工物業存貨轉撥至 | profit or loss Fair value gain on transfer of inventories | (5,538) | - |
| 投資物業之 公允價值收益 | of completed properties to investment properties | (7,211) | (8,710) |
| 投資物業公允價值之 增加 | Increase in fair value of investment properties | (386,824) | (575,765) |
| 已竣工物業存貨之 减值撥備 | Write-down of inventories of completed properties | 30,517 | 16,809 |
| 呆壞賬準備 機蹈 機器 2 3 3 7 | Reversal of allowance for bad and doubtful debts | (2,610) | (2,264) |
| 出售附屬公司及 一項物業發展項目權益之 | Gain on disposal of subsidiaries and interest in a property development | (642.665) | (424.754) |
| 收益 出售一間聯營公司之收益 | project Gain on disposal of an associate | (613,665) (12,297) | (134,751) – |
| 出售一間聯營公司之收益 場地動拆遷補償收益 收購附屬公司公并設 作作聯繫公司公并設 | Gain on site relocation compensation Discount on acquisition of subsidiaries | (513,851) | (156,451) |
| 應佔聯營公司(溢利)虧損 應佔共同控制公司 | Share of (profit) loss of associates Share of profit of jointly controlled entities | (1,728) | 8,025 |
| 溢利 融資成本 折舊及攤銷 | Finance costs Depreciation and amortisation | (264,537) 136,377 89,730 | (298,885) 84,837 81,415 |
| 行生財務工具公允價值之 變動 | Change in fair value of derivative financial instrument | 69,730 | (9,066) |
| 出售及註銷物業、廠房及 | Loss on disposal and write-off of property, plant and equipment | 9,533 | 518 |
| 設備之虧損 一間聯營公司減值虧損之 撥回 | Reversal of impairment loss of an associate | (370) | _ |
| 營運資金變動前之 營運現金流入 | Operating cash inflows before movements in working capital | 340,561 | 275,020 |
| 物業存貨增加 待發展物業及收購 | Increase in inventories of properties Increase in properties for development | (220,394) | (388,765) |
| 待發展物業之 按金增加 | and deposits for acquisition of properties for development | (449,357) | (391,482) |
| 透過收購附屬公司額外 權益從而收購 | Purchase of properties under development through purchase of | (1.15,551) | (33:7:32) |
| 發展中物業 其他存貨(增加)減少 | additional interests in subsidiaries (Increase) decrease in other inventories | (23,465) | (17,250) 11,831 |
| 貿易及其他應收賬款、 按金及預付款增加 | Increase in trade and other receivables, deposits and prepayments | (562,111) | (64,216) |
| 貿易及其他應付賬款 (減少)增加 | (Decrease) increase in trade and other payables | (62,746) | 305,279 |
| 預售按金增加 一名租戶之遞延租金 | Increase in pre-sale deposits Decrease in deferred rental income from | 270,424 | 132,811 |
| 收入減少 租戶之租金按金增加 | a tenant Increase in rental deposits from tenants | (5,000) | (8,173) 7,518 |

綜合現金流動表 (截至二零一零年十二月三十一日止年度) Consolidated Statement of Cash Flows (For the year ended 31st December, 2010)

| | | 附註 NOTES | 2010 千港元 HK\$′000 | 2009 千港元 HK\$'000 |
|---------------------------------------|--|-------------|----------------------------------|--------------------------------|
| 用於營運業務之現金 | Cash used in operations | | (711,985) | (137,427) |
| 已付中國所得税及土地增值税 (「土地增值税」) 中國所得税退税 | PRC income tax and Land Appreciation Tax ("LAT") paid PRC income tax refunded | | (206,138) 916 | (93,124) 2,652 |
| 用於營運業務之 現金淨值 | NET CASH USED IN OPERATING ACTIVITIES | | (917,207) | (227,899) |
| 投資業務 | INVESTING ACTIVITIES | | | |
| 已收利息 已收股息來自 | Interest received Dividends received from: | | 48,046 | 116,021 |
| 一聯營公司 一共同控制公司 一可供出售投資 | associatesjointly controlled entitiesavailable-for-sale investments | | 27,500 78,906 3,829 | 6,938 172,159 2,597 |
| 購買物業、廠房及設備 出售物業、廠房及 | Purchase of property, plant and equipment Proceeds on disposal of property, plant and | | (138,739) | (116,271) |
| 設備所得 購買投資物業 出售投資物業 | equipment Purchase of investment properties Proceeds from disposal of investment | | 1,901 (62,714) | 324 (1,055,734) |
| 所得 收購附屬公司 | properties Acquisition of subsidiaries | 11 | 17,798 - | 35,765 (128,056) |
| 股本投入至 共同控制公司 | Capital contribution to jointly controlled entities | | (88,235) | (113,610) |
| 出售附屬公司所得 出售一間聯營公司所得 出售一項物業發展項目 | Proceeds from disposal of subsidiaries Proceeds from disposal of an associate Proceed from disposal of interest in | 8 9 | 1,035,778 271,003 | `388,816 [°] - |
| 權益所得 | a property development project | | - | 173,213 |
| 購買持作買賣投資 購買可供出售投資 購買指定透過損益按公允價值 | Purchase of held-for-trading investment Purchase of available-for-sale investments Purchase of financial assets designated as at | | (19,936) | (22) (65,019) |
| 處理之金融資產 | fair value through profit or loss | | (335,294) | _ |
| 出售持作買賣投資 所得 出售指定透過損益按公 價值 | Proceeds from disposal of held-for-trading investment Proceeds from disposal of financial assets | | 105 | - |
| 處理之金融資產 所得 | designated as at fair value through profit or loss | | 305,354 | _ |
| 場地動拆遷補償扣除 相關費用所得 | Proceeds from site relocation compensation, net of related expenses | 37(d) | 187,328 | 555,192 |
| 共同控制公司 | Repayment from (advances to) jointly | 27(4) | | |
| 還款(借款) 聯營公司借款 | controlled entities Advances to associates | | 141,079 (51,715) | (28,677) – |
| 非控股股東(借款) 還款 | (Advances to) repayment from non-controlling shareholders | | (12,166) | 27,502 |
| 歸還貸款 | Loans repayment | | 288,582 | 165,067 |
| 給予貸款 用於抵押之銀行存款減少 用於抵押之銀行存款增加 | Loans advanced Decrease in pledged bank deposits Increase in pledged bank deposits | | (142,835) 305,334 (49,999) | (352,728) 60,155 (3,001) |
| 來自(用於)投資業務之 | NET CASH FROM (USED IN) INVESTING | | | |
| 現金淨值 | ACTIVITIES | | 1,810,910 | (159,369) |

綜合現金流動表 (截至二零一零年十二月三十一日止年度) Consolidated Statement of Cash Flows (For the year ended 31st December, 2010)

| | | | 2010 | 2009 |
|--------------------------------|---|-------|--------------|-----------|
| | | 附註 | 千港元 | 千港元 |
| | | NOTES | HK\$'000 | HK\$'000 |
| 融資業務 | FINANCING ACTIVITIES | | | |
| 已付利息 | Interest paid | | (156,924) | (116,777) |
| 已付股息 | Dividend paid | | (105,474) | (45,203) |
| 已付非控股股東 股息 | Dividends paid to non-controlling shareholders | | (26,762) | (21,021) |
| 發行股份所得款項 | Proceeds from issue of shares | | ` - | 182 |
| 新借銀行及其他貸款 | New bank and other loans raised | | 1,003,974 | 2,173,769 |
| 歸還銀行及其他貸款 非控股股東之 | Repayment of bank and other loans Capital contribution from non-controlling | | (1,355,583) | (680,289) |
| 注資 | shareholders | | 96,872 | _ |
| 來自(歸還) | Advances from (repayment to) | | 620 | (52.040) |
| 非控股股東 來自聯營公司借款 | non-controlling shareholders Advances from associates | | 629 1,693 | (53,048) |
| 歸還共同控股公司借款 | Repayment to jointly controlled entities | | (5,248) | (256,498) |
| | | | | |
| (用於)來自融資業務之 現金淨值 | NET CASH (USED IN) FROM FINANCING ACTIVITIES | | (546,823) | 1,001,115 |
| 况立 伊祖 | ACTIVITIES | | (340,623) | 1,001,115 |
| 現金及現金等值項目 | NET INCREASE IN CASH AND | | | |
| 增加淨額 | CASH EQUIVALENTS | | 346,880 | 613,847 |
| 於一月一日之現金及 | CASH AND CASH EQUIVALENTS | | | |
| 成 | AT 1ST JANUARY | | 2,510,926 | 1,896,531 |
| LI 55 1/ 1/2 → ¬1 454 → P/ 461 | | | | 5.40 |
| 外匯兑換率改變之影響 | Effect of foreign exchange rate changes | | 88,039 | 548 |
| 於十二月三十一日之現金及 | CASH AND CASH EQUIVALENTS | | | |
| 現金等值項目 | AT 31ST DECEMBER | | 2,945,845 | 2,510,926 |
| | | ! | | |
| 現金及現金等值項目 | ANALYSIS OF THE BALANCES OF CASH | | | |
| 結餘分析 | AND CASH EQUIVALENTS | | | |
| 銀行結存及現金 包括在分類為待售資產之 | Bank balances and cash Bank balances and cash included in assets | | 2,923,509 | 2,507,579 |
| 銀行結存及現金 | classified as held for sale | | 22,336 | 3,347 |
| | | | | |
| | | | 2,945,845 | 2,510,926 |
| | | | | |

Notes to the Consolidated Financial Statements (For the year ended 31st December, 2010)

1. 概括

本公司為一間在香港註冊成立之公眾上市有限公司,其股份在香港聯合交易所有限公司(「聯交所」)上市。本公司註冊辦事處地址亦即是主要營業地點於本年報「公司資料」一節中披露。

本集團主要從事物業發展及投資,生產、銷售及買賣水泥和熟料,高爾夫球場營運,物業管理及投資控股。本公司之功能貨幣為人民幣,因本集團之大部份業務均在中國經營。綜合財務報表以港元呈列,這與本公司的功能貨幣有所不同。考慮到本公司之上市地方,本公司董事認為港元乃是最合適之呈列貨幣。

2. 應用新訂及經修訂香港財務報 告準則

於本年度,本集團已應用下列由香港會計師公會(「香港會計師公會」)所頒佈之新訂及經修訂之香港會計準則(「香港會計準則」)、香港財務報告準則(「香港財務報告準則」)、修訂及詮釋(「香港(國際財務報告詮釋委員會)詮釋」)(以下統稱「新訂及經修訂之香港財務報告準則」):

| 香港財務報告準則第2號 | 集團之現金結算股份 |
|-------------|--------------|
| (修訂本) | 付款交易 |
| 香港財務報告準則第3號 | 業務合併 |
| (二零零八年經修訂) | |
| 香港會計準則第27號 | 綜合及獨立財務報表 |
| (二零零八年經修訂) | |
| 香港會計準則第39號 | 合資格對沖項目 |
| (修訂本) | |
| 香港財務報告準則 | 於二零零九年頒佈的香港 |
| (修訂本) | 財務報告準則的改進 |
| 香港財務報告準則 | 香港財務報告準則第5號修 |
| (修訂本) | 訂本作為於二零零八年 |
| | 頒佈的香港財務報告 |
| | 準則的改進的一部份 |
| 香港(國際財務報告詮釋 | 向所有者分派非現金資產 |
| 委員會)-詮釋第17號 | |
| 香港-詮釋第5號 | 財務報表的呈列-借款人 |
| | 對包含可按要求償還 |
| | 條款的定期貸款的分類 |
| | |

1. GENERAL

The Company is a public limited company incorporated in Hong Kong and its shares are listed on The Stock Exchange of Hong Kong Limited ("Stock Exchange"). The address of the registered office which is also principal place of business of the Company is disclosed in the "Corporate Information" section to the annual report.

The principal activities of the Group are property development and investment, manufacture, sale and trading of cement and clinker, golf course operation, property management and investment holding. The functional currency of the Company is Renminbi as the Group conducts most of its operations in the PRC. The consolidated financial statements are presented in Hong Kong dollars which is different from the functional currency of the Company, as the directors of the Company consider that Hong Kong dollars is the most appropriate presentation currency in view of its place of listing.

2. APPLICATION OF NEW AND REVISED HONG KONG FINANCIAL REPORTING STANDARDS

In the current year, the Group has applied the following new and revised Hong Kong Accounting Standards ("HKAS(s)"), Hong Kong Financial Reporting Standards ("HKFRSs"), amendments and interpretations ("HK(IFRIC) Int") (hereinafter collectively referred to as the "new and revised HKFRSs") issued by the Hong Kong Institute of Certified Public Accountants ("HKICPA"):

| HKFRS 2 (Amendments) | Group Cash-settled Share-based Payment Transactions | |
|------------------------|--|--|
| HKFRS 3 (Revised 2008) | Business Combinations | |
| HKAS 27 (Revised 2008) | Consolidated and Separate Financial Statements | |
| HKAS 39 (Amendments) | Eligible Hedged Items | |
| HKFRSs (Amendments) | Improvements to HKFRSs issued in 2009 | |
| HKFRSs (Amendments) | Amendment to HKFRS 5 as part of Improvements to HKFRSs issued in 2008 | |
| HK(IFRIC)-Int 17 | Distributions of Non-cash Assets to Owners | |
| HK-Int 5 | Presentation of Financial Statements – Classification by the Borrower of a Term Loan that Contains a Repayment on Demand Clause | |

Notes to the Consolidated Financial Statements (For the year ended 31st December, 2010)

2. 應用新訂及經修訂香港財務報 告準則(續)

2. APPLICATION OF NEW AND REVISED HONG KONG FINANCIAL REPORTING STANDARDS

除下文所述者外,於本年度應用新訂及經修 訂之香港財務報告準則對本綜合財務報表內 所報告金額及/或本綜合財務報表所載的披 露並無重大影響。

香港一詮釋第5號「財務報表的呈列一借款人對包含可按要求償還條款的定期貸款的分類 |

香港一詮釋第5號「財務報表的呈列一借款人對包含可按要求償還條款的定期貸款的分類」 (「香港一詮釋第5號」)闡明借款人應將附有賦予放款人無條件權利隨時要求還款條款(「可按要求償還條款」)之定期貸款分類為流動負債。本集團已於本年度首次應用香港一詮釋第5號。香港一詮釋第5號須追溯應用。

為符合香港一詮釋第5號所載之規定,本集團 已將有關分類具有可按要求償還條款之定期 貸款之會計政策變更。過往有關定期貸款之 分類乃根據載於貸款協議之議定預期還款日 期釐定。根據香港一詮釋第5號,具有可按要 求償還條款之定期貸款被分類為流動負債。

本集團重新評估於二零零九年十二月三十一日及二零一零年十二月三十一日之未償還定期貸款之償還條款。該詮釋對本集團於二零零九年十二月三十一日所呈報的業績或財務狀況並無重大影響。於二零一零年十二月三十一日,總賬面金額為122,141,000港元之銀行貸款(於報告期末後一年以上償還,但包含可按要求償還條款)分類為流動負債。應用香港詮釋一第5號現行及過往年度所呈報之損益並無影響。

該等定期貸款呈列於金融負債的到期日分析 的最早時間帶(詳見附註5)。 Except as described below, the application of the new and revised HKFRSs in the current year has had no material effect on the amounts reported in these consolidated financial statements and/or disclosures set out in these consolidated financial statements.

Hong Kong Interpretation 5 "Presentation of Financial Statements – Classification by the Borrower of a Term Loan that Contains a Repayment on Demand Clause"

Hong Kong Interpretation 5 "Presentation of Financial Statements – Classification by the Borrower of a Term Loan that Contains a Repayment on Demand Clause" ("HK-Int 5") clarifies that term loans that include a clause that gives the lender the unconditional right to call the loans at any time ("repayment on demand clause") should be classified by the borrower as current liabilities. The Group has applied HK-Int 5 for the first time in the current year. HK-Int 5 requires retrospective application.

In order to comply with the requirements set out in HK-Int 5, the Group has changed its accounting policy on classification of term loans with a repayment on demand clause. In the past, the classification of such term loans were determined based on the agreed scheduled repayment dates set out in the loan agreements. Under HK-Int 5, term loans with a repayment on demand clause are classified as current liabilities.

The Group reassessed the repayment clauses of outstanding term loans as at 31st December, 2009 and 31st December, 2010. There is no material impact on the reported results or financial position of the Group as at 31st December, 2009. As at 31st December, 2010, bank loans (that are repayable more than one year after the end of the reporting period but contain a repayment on demand clause) with the aggregate carrying amount of HK\$122,141,000 have been classified as current liabilities. The application of HK-Int 5 has had no impact on the reported profit or loss for the current and prior years.

Such term loans have been presented in the earliest time band in the maturity analysis for financial liabilities (see note 5 for details).

Notes to the Consolidated Financial Statements (For the year ended 31st December, 2010)

2. 應用新訂及經修訂香港財務報 告準則(續)

2. APPLICATION OF NEW AND REVISED HONG KONG FINANCIAL REPORTING STANDARDS

已頒佈但尚未生效的新訂及經修訂準 則及詮釋

New and revised standards and interpretations issued but not effective

本集團並無提早應用下列已頒佈但尚未生效 的新訂或經修訂準則、修訂或詮釋。 The Group has not early applied the following new or revised standards, amendments or interpretations that have been issued but are not yet effective.

| 香港財務報告準則 (修訂本) | 二零一零年頒佈的香港財 務報告準則的改進1 | HKFRSs (Amendments) | Improvements to HKFRSs issued in 2010 ¹ |
|-------------------------------------|--|-------------------------------|---|
| 香港財務報告準則第1號 (修訂本) | 香港財務報告準則第7號對 首次採納者於披露比較 數字之有限豁免3 | HKFRS 1 (Amendments) | Limited Exemption from Comparative HKFRS 7 Disclosures for First-time Adopters ³ |
| 香港財務報告準則第1號 (修訂本) | 嚴重高通脹及剔除首次採 納者的固定日期5 | HKFRS 1 (Amendments) | Severe Hyperinflation and Removal of Fixed Dates for First-time Adopters ⁵ |
| 香港財務報告準則第7號 (修訂本) | 披露-轉讓金融資產5 | HKFRS 7 (Amendments) | Disclosures – Transfers of Financial Assets ⁵ |
| 香港財務報告準則第9號 | 金融工具7 | HKFRS 9 | Financial Instruments ⁷ |
| 香港會計準則第12號 (修訂本) | 遞延税項:收回相關資產6 | HKAS 12 (Amendments) | Deferred Tax: Recovery of Underlying Assets ⁶ |
| 香港會計準則第24號 (二零零九年經修訂) | 關連方披露4 | HKAS 24 (Revised 2009) | Related Party Disclosures ⁴ |
| 香港會計準則第32號 (修訂本) | 供股分類2 | HKAS 32 (Amendments) | Classification of Rights Issues ² |
| 香港(國際財務報告詮釋 委員會)一詮釋第14號 (修訂本) | 最低資金規定的預付4 | HK(IFRIC)-Int 14 (Amendments) | Prepayments of a Minimum Funding Requirement ⁴ |
| 香港(國際財務報告詮釋 委員會)一詮釋第19號 | 以權益工具清償金融負債3 | HK(IFRIC)-Int 19 | Extinguishing Financial Liabilities with Equity Instruments ³ |

- · 於二零一零年七月一日及二零一一年一月一日 (按情況適用)或以後開始之年度期間生效。
- ² 於二零一零年二月一日或以後開始之年度期間 生效。
- 3 於二零一零年七月一日或以後開始之年度期間 生效。
- 4 於二零一一年一月一日或以後開始之年度期間 生效。
- 5 於二零一一年七月一日或以後開始之年度期間 生效。
- 6 於二零一二年一月一日或以後開始之年度期間 生效。
- 7 於二零一三年一月一日或以後開始之年度期間 生效。

- Effective for annual periods beginning on or after 1st July, 2010 and 1st January, 2011, as appropriate.
- ² Effective for annual periods beginning on or after 1st February, 2010.
- Effective for annual periods beginning on or after 1st July, 2010.
- Effective for annual periods beginning on or after 1st January, 2011.
- ⁵ Effective for annual periods beginning on or after 1st July, 2011.
- ⁶ Effective for annual periods beginning on or after 1st January, 2012.
- ⁷ Effective for annual periods beginning on or after 1st January, 2013.

Notes to the Consolidated Financial Statements (For the year ended 31st December, 2010)

2. 應用新訂及經修訂香港財務報 告準則(續)

已頒佈但尚未生效的新訂及經修訂準則及詮釋(續)

香港財務報告準則第9號「金融工具」(於二零零九年十一月頒佈)引進有關金融資產分類及計量之新要求。香港財務報告準則第9號「金融工具」(於二零一零年十一月經修訂)加入對金融負債及終止確認之規定。

具體來說,根據香港財務報告準則第9號,屬香港會計準則第39號「金融工具:確認及計量」範圍以內之所有已確認金融資產其後均須按攤銷成本或公允價值計量。具體來說,即債務投資於業務模式中之目的為收取合約規金流量而持有;及具有合約現金流純粹用以支付本金及未償還本金利息者,一般於其後會計期末按攤銷成本計量。所有其他債項投資及權益投資均於其後會計期末按公允價值計量。

香港財務報告準則第9號自二零一三年一月一日或其後開始之年度期間生效,並可提早應用。

董事預期,香港財務報告準則第9號將於截至 二零一三年十二月三十一日止財政年度之本 集團綜合財務報表採納以及應用新訂準則可 能對本集團金融資產所呈報之金額有所影響。

本集團現正評估其他新訂及經修訂之準則、 修訂或詮釋之潛在影響。本集團現時尚未適 宜去判斷這些新訂及經修訂的準則或詮釋對 本集團營運業績及財務狀況之影響。該等新 訂及經修訂之準則或詮釋可能導致改變未來 本集團業績及財務狀況編製及呈列。

2. APPLICATION OF NEW AND REVISED HONG KONG FINANCIAL REPORTING STANDARDS

(CONTINUED)

New and revised standards and interpretations issued but not effective (continued)

HKFRS 9 "Financial Instruments" (as issued in November 2009) introduces new requirements for the classification and measurement of financial assets. HKFRS 9 "Financial Instruments" (as revised in November 2010) adds requirements for financial liabilities and for derecognition.

Specifically, under HKFRS 9, all recognised financial assets that are within the scope of HKAS 39 "Financial Instruments: Recognition and Measurement" are subsequently measured at either amortised cost or fair value. Specifically, debt investments that are held within a business model whose objective is to collect the contractual cash flows, and that have contractual cash flows that are solely payments of principal and interest on the principal outstanding are generally measured at amortised cost at the end of subsequent accounting periods. All other debt investments and equity investments are measured at their fair values at the end of subsequent accounting periods.

HKFRS 9 is effective for annual periods beginning on or after 1st January, 2013, with earlier application permitted.

The directors anticipate that HKFRS 9 that will be adopted in the Group's consolidated financial statements for the financial year ending 31st December, 2013 and that the application of the new standard may have impact on amounts reported in respect of the Group's financial assets.

The Group is in the process of making an assessment on the potential impact of the other new and revised standards, amendments or interpretations. The Group is not yet in position to determine the impact of these new and revised standards or interpretations on the results of operations and financial position of the Group. These new and revised standards or interpretations may result in changes in the future as to how the results and financial position of the Group are prepared and presented.

Notes to the Consolidated Financial Statements (For the year ended 31st December, 2010)

3. 重要會計政策

誠如下列會計政策所述,綜合財務報表乃按 歷史成本基準編製,惟若干物業及金融工具 按公允價值計算者除外。

綜合財務報表乃根據香港會計師公會所頒佈 之香港財務報告準則編製。此外,本綜合財 務報表包括聯交所證券上市規則及香港公司 條例規定之適用披露。

綜合賬目編製準則

綜合財務報表包括本公司及由本公司控制之 實體(其附屬公司)之財務報表。控制是指本 公司有權力掌管該實體之財務及營運政策, 從而自其經營活動獲得利益。

於年內所收購或出售之附屬公司,其業績乃 由收購生效日期起及至出售生效日期止(按情 況適用)計算在綜合收益賬內。

如有需要,本集團會就附屬公司之財務報表 作出調整,使其會計政策與本集團其他成員 公司所採用者保持一致。

所有集團內交易、結餘、收益及費用均於綜 合賬目內抵銷。

於附屬公司的非控股權益與本集團於其中的權益分開列賬。

3. SIGNIFICANT ACCOUNTING POLICIES

The consolidated financial statements have been prepared on the historical cost basis except for certain properties and financial instruments, which are measured at fair values, as explained in the accounting policies set out below.

The consolidated financial statements have been prepared in accordance with Hong Kong Financial Reporting Standards issued by the HKICPA. In addition, the consolidated financial statements include applicable disclosures required by the Rules Governing the Listing of Securities on the Stock Exchange and by the Hong Kong Companies Ordinance.

Basis of consolidation

The consolidated financial statements incorporate the financial statements of the Company and entities controlled by the Company (its subsidiaries). Control is achieved where the Company has the power to govern the financial and operating policies of an entity so as to obtain benefits from its activities.

The results of subsidiaries acquired or disposed of during the year are included in the consolidated income statement from the effective date of acquisition and up to the effective date of disposal, as appropriate.

Where necessary, adjustments are made to the financial statements of subsidiaries to bring their accounting policies into line with others used by other members of the Group.

All intra-group transactions, balances, income and expenses are eliminated on consolidation.

Non-controlling interests in subsidiaries are presented separately from the Group's equity therein.

Notes to the Consolidated Financial Statements (For the year ended 31st December, 2010)

3. 重要會計政策(續)

綜合賬目編製準則(續)

全面收益總額分配至非控股權益

附屬公司的綜合全面收益與費用會分配予本公司股東及非控股權益,即使這將導致非控股權益金額為負數。於二零一零年一月一日之前,非控股權益應佔虧損如超出非控股權益於附屬公司股本中的權益,該虧損則分配至本集團的權益內,惟具約束性責任及作出額外投資以彌補虧損的非控股權益除外。

集團於現有附屬公司的擁有權權益的變動

集團於現有附屬公司在二零一零年一月一日或之後的擁有權權益的變動

集團於附屬公司內的擁有權變動如不導致集團對其喪失控制權,將作股權交易核算。本集團持有的權益與非控股權益的賬面金額應予調整以反映附屬公司中相關權益的變動。調整的非控股權益的金額與支付或收取的對價的公允價值之間差額直接計入權益並歸屬於本公司股東。

當本集團失去對一間附屬公司之控制權,則 於出售時之損益乃以下列兩項之差額計算:(i) 所收取代價之公允價值及任何保留權益公允 價值之總和,及(ii)附屬公司先前之資產(包括 商譽)及負債及任何非控股權益之賬面值。倘 附屬公司之若干資產按重估金額或公允價值 計算,而相關累計損益已於其他全面收益確 認並於權益累計,則早前於其他全面收益確 認及於權益累計之金額將會以猶如本公司已 直接出售相關資產之方式入賬(即重新分類至 損益或直接轉撥至保留溢利)。於失去控制權 當日仍保留於前附屬公司之任何投資公允價 值,則根據香港會計準則第39號「金融工具: 確認及計算」,將被視為其後入賬初次確認之 公允價值,或(如適用)於聯營公司或共同控 制公司之投資之首次確認成本。

3. SIGNIFICANT ACCOUNTING POLICIES (CONTINUED)

Basis of consolidation (continued)

Allocation of total comprehensive income to non-controlling interests

Total comprehensive income and expense of a subsidiary is attributed to the owners of the Company and to the non-controlling interests even if this results in the non-controlling interests having a deficit balance. Prior to 1st January, 2010, losses applicable to the non-controlling interests in excess of the non-controlling interests in the subsidiary's equity were allocated against the interests of the Group except to the extent that the non-controlling interests had a binding obligation and were able to make an additional investment to cover the losses.

Changes in the Group's ownership interests in existing subsidiaries

Changes in the Group's ownership interests in existing subsidiaries on or after 1st January, 2010

Changes in the Group's ownership interests in subsidiaries that do not result in the Group losing control over the subsidiaries are accounted for as equity transactions. The carrying amounts of the Group's interests and the non-controlling interests are adjusted to reflect the changes in their relative interests in the subsidiaries. Any difference between the amount by which the non-controlling interests are adjusted and the fair value of the consideration paid or received is recognised directly in equity and attributed to owners of the Company.

When the Group loses control of a subsidiary, the profit or loss on disposal is calculated as the difference between (i) the aggregate of the fair value of the consideration received and the fair value of any retained interest and (ii) the previous carrying amount of the assets (including goodwill), and liabilities of the subsidiary and any non-controlling interests. Where certain assets of the subsidiary are measured at revalued amounts or fair values and the related cumulative gain or loss has been recognised in other comprehensive income and accumulated in equity, the amounts previously recognised in other comprehensive income and accumulated in equity are accounted for as if the Company had directly disposed of the related assets (i.e. reclassified to profit or loss or transferred directly to retained earnings). The fair value of any investment retained in the former subsidiary at the date when control is lost is regarded as the fair value on initial recognition for subsequent accounting under HKAS 39 "Financial Instruments: Recognition and Measurement" or, when applicable, the cost on initial recognition of an investment in an associate or a jointly controlled entity.

Notes to the Consolidated Financial Statements (For the year ended 31st December, 2010)

3. 重要會計政策(續)

綜合賬目編製準則(續)

集團於現有附屬公司的擁有權權益的變動 (續)

集團於現有附屬公司在二零一零年一月一日前的擁有權權益的變動

當本集團增加其於本集團已控制企業之權益時,該收購所產生之商譽乃指收購額外權益之成本與本集團應佔可確定資產、負債及或有負債公允價值之增加的差額。所付代價與商譽及收購額外權益之資產公允價值的差額被確認為儲備變動。此差額乃指自原收購日本集團於該附屬公司所增加權益應佔之重估差額。

業務合併

業務合併發生於二零一零年一月一日或之後

業務收購採用收購法入賬。於業務合併轉撥之代價按公允價值計量,即本集團對被收購公司原擁有人所轉讓之資產、所承擔之負債及本集團於交換被收購公司之控制權所發行之股權於收購日之公允價值總和。與收購事項有關之成本於產生時在損益確認。

於收購日,已收購可識別資產及所承擔負債 於收購日期按其公允價值確認,惟下列項目 除外:

 遞延税項資產或負債及與僱員福利安排有關之負債或資產分別根據香港會計準則第 12號「所得税」及香港會計準則第19號「員工福利」確認及計量:

3. SIGNIFICANT ACCOUNTING POLICIES (CONTINUED)

Basis of consolidation (continued)

Changes in the Group's ownership interests in existing subsidiaries (continued)

Changes in the Group's ownership interests in existing subsidiaries prior to 1st January, 2010

When the Group increases its interest in an entity that is already controlled by the Group, goodwill arising on such acquisition represents the difference between the cost of additional interest acquired and the increase in the Group's share of the fair value of the identifiable assets, liabilities and contingent liabilities acquired. The difference between the consideration paid and the aggregate of goodwill and the fair value of the assets attributable to the additional interest acquired is recognised as a reserve movement. This difference represents the portion of the revaluation difference that arose since the original acquisition date that is attributable to the Group's increased interest in the subsidiary.

Business combinations

Business combinations that took place on or after 1st January, 2010

Acquisitions of businesses are accounted for using the acquisition method. The consideration transferred in a business combination is measured at fair value, which is calculated as the sum of the acquisition-date fair values of the assets transferred by the Group, liabilities incurred by the Group to the former owners of the acquiree and the equity interests issued by the Group in exchange for control of the acquiree. Acquisition related costs are generally recognised in profit or loss as incurred.

At the acquisition date, the identifiable assets acquired and the liabilities assumed are recognised at their fair value at the acquisition date, except that:

 deferred tax assets or liabilities and liabilities or assets related to employee benefit arrangements are recognised and measured in accordance with HKAS 12 "Income Taxes" and HKAS 19 "Employee Benefits" respectively;

Notes to the Consolidated Financial Statements (For the year ended 31st December, 2010)

3. 重要會計政策(續)

業務合併(續)

業務合併發生於二零一零年一月一日或之後(續)

- 與被收購公司以股份付款交易或本集團取 代被收購公司以股份付款交易有關的負債 或股權工具根據香港財務報告準則第2號 「股份付款」於收購日計量;及
- 根據香港財務報告準則第5號[待售之非流 動資產及已終止經營業務]劃分為待售之 資產(或被處理組)根據該項準則計量。

商譽按所轉撥之代價、任何非控股權益佔被 收購方之金額及收購方先前所持被收購方股 權(如有)之公允價值總和超出所收購之可識 別資產及所承擔之負債於收購日期淨額之差 額計量。如果在重新評估後,本集團在被收 購方的可辨認淨資產的公允價值中的權益份 額超過了所轉讓的對價、在被收購方的任何 非控制性權益金額以及購買方先前在被收購 方持有的權益(如有)的總額,超出的差額立 即作為負商譽利得計入利潤或虧損。

屬現時所有者權益且於清盤時賦予其持有人按比例分佔實體資產淨值之非控股權益可初步按公允價值或非控股權益應佔被收購公司可識別資產淨值之公允價值比例計量,計量基準視乎個別交易作出選擇。非控股權益之其他類別按其公允價值或其他準則規定之其他計量基準計量。

3. SIGNIFICANT ACCOUNTING POLICIES (CONTINUED)

Business combinations (continued)

Business combinations that took place on or after 1st January, 2010 (continued)

- liabilities or equity instruments related to share-based payment transactions of the acquiree or the replacement of an acquiree's share-based payment transactions with share-based payment transactions of the Group are measured in accordance with HKFRS 2 "Share-based Payment" at the acquisition date; and
- assets (or disposal groups) that are classified as held for sale in accordance with HKFRS 5 "Non-current Assets Held for Sale and Discontinued Operations" are measured in accordance with that Standard.

Goodwill is measured as the excess of the sum of the consideration transferred, the amount of any non-controlling interests in the acquiree, and the fair value of the acquirer's previously held equity interest in the acquiree (if any) over the net of the acquisition-date amounts of the identifiable assets acquired and the liabilities assumed. If, after reassessment, the net of the acquisition-date amounts of the identifiable assets acquired and liabilities assumed exceeds the sum of the consideration transferred, the amount of any non-controlling interests in the acquiree and the fair value of the acquirer's previously held interest in the acquire (if any), the excess is recognised immediately in profit or loss as a bargain purchase gain.

Non-controlling interests that are present ownership interests and entitle their holders to a proportionate share of the entity's net assets in the event of liquidation may be initially measured either at fair value or at the non-controlling interests' proportionate share of the recognised amounts of the acquiree's identifiable net assets. The choice of measurement basis is made on a transaction-by-transaction basis. Other types of non-controlling interests are measured at their fair value or another measurement basis required by another Standard.

Notes to the Consolidated Financial Statements (For the year ended 31st December, 2010)

3. 重要會計政策(續)

業務合併(續)

業務合併發生於二零一零年一月一日或之後 (續)

當本集團於一項業務合併轉撥之代價包含源於或有代價安排的資產或負債,或有代價乃按於收購日之公允價值計量及作為於業務合併轉撥的代價的一部份。合資格作為計量期間調整的或有代價公允價值之改變會追溯調整,相關調整總是與商譽或議價收購收益對銷。計量期間調整乃源於在計量期間獲得存在於收購日的事實和情况的額外資料之調整。計量期間不會超過自收購日後的一年。

不合資格作為計量期間調整的或有代價公允價值改變之其後會計處理,取決於或有代價的分類。分類為權益的或有代價不會於其後報告日重新計量,及其後續結算於權益處理。分類為資產或負債之或有代價於其後報告日,根據香港會計準則39號或香港會計準則37號「撥備、或有負債及或有資產」(按情況適用)重新計量,而其相關之收益或虧損於損益內確認。

當一項業務合併分階段完成,本集團之前已 持有被收購方的權益會重新計量至於收購日 之公允價值(即當本集團取得控制的日期), 及其產生之收益或虧損(如有)於損益內確 認。於收購日前源自被收購方的權益之金額 (先前已在其他全面收益內確認),會重新分 類至損益。如該權益被出售,這處理是合適 的。

當本集團取得被收購方的控制時,於收購日前,在其他全面收益確認及累計於權益的以前持有的股權的價值改變會被分類至損益。

3. SIGNIFICANT ACCOUNTING POLICIES (CONTINUED)

Business combinations (continued)

Business combinations that took place on or after 1st January, 2010 (continued)

Where the consideration the Group transfers in a business combination includes assets or liabilities resulting from a contingent consideration arrangement, the contingent consideration is measured at its acquisition-date fair value and considered as part of the consideration transferred in a business combination. Changes in the fair value of the contingent consideration that qualify as measurement period adjustments are adjusted retrospectively, with the corresponding adjustments being made against goodwill or gain on bargain purchase. Measurement period adjustments are adjustments that arise from additional information obtained during the measurement period about facts and circumstances that existed as of the acquisition date. Measurement period does not exceed one year from the acquisition date.

The subsequent accounting for changes in the fair value of the contingent consideration that do not qualify as measurement period adjustments depends on how the contingent consideration is classified. Contingent consideration that is classified as equity is not remeasured at subsequent reporting dates and its subsequent settlement is accounted for within equity. Contingent consideration that is classified as an asset or a liability is remeasured at subsequent reporting dates in accordance with HKAS 39, or HKAS 37 "Provisions, Contingent Liabilities and Contingent Assets", as appropriate, with the corresponding gain or loss being recognised in profit or loss.

When a business combination is achieved in stages, the Group's previously held equity interest in the acquiree is remeasured to fair value at the acquisition date (i.e. the date when the Group obtains control), and the resulting gain or loss, if any, is recognised in profit or loss. Amounts arising from interests in the acquiree prior to the acquisition date that have previously been recognised in other comprehensive income are reclassified to profit or loss where such treatment would be appropriate if that interest were disposed of.

Changes in the value of the previously held equity interest recognised in other comprehensive income and accumulated in equity before the acquisition date are reclassified to profit or loss when the Group obtains control over the acquiree.

Notes to the Consolidated Financial Statements (For the year ended 31st December, 2010)

3. 重要會計政策(續)

業務合併(續)

業務合併發生於二零一零年一月一日或之後 (續)

倘若於合併發生的報告期末,業務合併的首次會計處理仍未完成,本集團會對會計處理 未能完成的項目呈列暫時性的金額。該等暫時性的金額會於為計量期間作出調整(見上文),或額外資產或負債會被確認,以反映 獲得有關存在於收購日的事實和情况的新資料,該等資料(如若獲悉)將對該日確認之金額有所影響。

業務合併發生於二零一零年一月一日之前

收購附屬公司乃以購買法入賬(涉及受共同控制的實體的集團重組除外)。收購成本乃按為換取被收購方控制權而於收購日期所給予資產、所產生或所承擔的負債及本集團發行的權益工具的公平價值總和,加上業務合併的直接應佔成本計算。被收購方符合有關確認條件的可識別資產、負債及或有負債一般於收購日期按其公平價值確認。

收購所產生的商譽(即收購成本超出本集團於已確認數額的可識別資產、負債及或有負債的所佔權益的部份)乃確認為資產,並初步按成本計量。倘於評估後,本集團於被收購方可識別資產、負債及或有負債的已確認數額的所佔權益超出收購成本,則該超出部分即時於損益確認。

被收購方少數股東所佔權益初步按少數股東權益所佔被收購方的資產、負債及或有負債 的已確認數額的比例計算。

或有代價的確認,僅於只可能支付或有代價 及能夠可靠計量時,或有代價的任何其後調 整總是與收購成本對銷。

3. SIGNIFICANT ACCOUNTING POLICIES (CONTINUED)

Business combinations (continued)

Business combinations that took place on or after 1st January, 2010 (continued)

If the initial accounting for a business combination is incomplete by the end of the reporting period in which the combination occurs, the Group reports provisional amounts for the items for which the accounting is incomplete. Those provisional amounts are adjusted during the measurement period (see above), or additional assets or liabilities are recognised, to reflect new information obtained about facts and circumstances that existed as of the acquisition date that, if known, would have affected the amounts recognised as of that date.

Business combinations that took place prior to 1st January, 2010

Acquisition of businesses was accounted for using the purchase method. The cost of the acquisition was measured at the aggregate of the fair values, at the date of exchange, of assets given, liabilities incurred or assumed, and equity instruments issued by the Group in exchange for control of the acquiree, plus any costs directly attributable to the business combination. The acquiree's identifiable assets, liabilities and contingent liabilities that met the relevant conditions for recognition were generally recognised at their fair value at the acquisition date.

Goodwill arising on acquisition was recognised as an asset and initially measured at cost, being the excess of the cost of the acquisition over the Group's interest in the recognised amounts of the identifiable assets, liabilities and contingent liabilities recognised. If, after assessment, the Group's interest in the recognised amounts of the acquiree's identifiable assets, liabilities and contingent liabilities exceeded the cost of the acquisition, the excess was recognised immediately in profit or loss.

The minority interest in the acquiree was initially measured at the minority interest's proportionate share of the recognised amounts of the assets, liabilities and contingent liabilities of the acquiree.

Contingent consideration was recognised, if and only if, the contingent consideration was probable and could be measured reliably. Subsequent adjustments to contingent consideration were recognised against the cost of the acquisition.

Notes to the Consolidated Financial Statements (For the year ended 31st December, 2010)

3. 重要會計政策(續)

業務合併(續)

業務合併發生於二零一零年一月一日之前 (續)

業務合併將會以幾個不同的階段分期進行。 商譽在每一措施中確定。任何額外收購將不 會影響在較早前被確認之商譽。

商譽

收購一項業務所產生之商譽乃按成本減任何 累計減值虧損列賬及於綜合財務狀況表分開 列賬。

就減值測試而言,收購一項業務所產生之商 譽分配至每一所屬現金產生單位,或集團現 金產生單位,均預期會受惠於合併的協同效 應。

獲分配商譽的現金產生單位須每年,或在該 單位出現可能減值的跡象時進行減值測試 就於財政年度的收購所產生的商譽而言 獲分配商譽的現金產生單位於該報告期 進行減值測試。倘現金產生單位的可值 額少於該單位的賬面值,則會先將減值商 分配至該單位以減少該單位務不 是準按比例分配至該單位的其他資產的 基準按比例分配至該單位的其他資產 的任何減值虧損直接於綜合全面收益表期間 益確認。就商譽確認的減值虧損於其後期間 不予撥回。

於出售相關產生現金單位時,其所屬已資本 化但還未減值之商譽金額計入出售之損益金 額內。

於附屬公司之投資

於附屬公司之投資乃按成本值扣除任何已確定之減值虧損於本公司之財務狀況表內列賬。

3. SIGNIFICANT ACCOUNTING POLICIES (CONTINUED)

Business combinations (continued)

Business combinations that took place prior to 1st January, 2010 (continued)

Business combinations achieved in stages were accounted for as separate steps. Goodwill was determined at each step. Any additional acquisition did not affect the previously recognised goodwill.

Goodwill

Goodwill arising on an acquisition of a business is carried at cost less any accumulated impairment losses and is presented separately in the consolidated statement of financial position.

For the purpose of impairment testing, goodwill arising from an acquisition is allocated to each of the relevant cash-generating units, or groups of cash-generating units, that are expected to benefit from the synergies of the combination.

A cash-generating unit to which goodwill has been allocated is tested for impairment annually, and whenever there is an indication that the unit may be impaired. For goodwill arising on an acquisition in a financial year, the cash-generating unit to which goodwill has been allocated is tested for impairment before the end of that financial year. When the recoverable amount of the cash-generating unit is less than the carrying amount of the unit, the impairment loss is allocated to reduce the carrying amount of any goodwill allocated to the unit first, and then to the other assets of the unit pro rata on the basis of the carrying amount of each asset in the unit. Any impairment loss for goodwill is recognised directly in the consolidated income statement. An impairment loss for goodwill is not reversed in subsequent periods.

On disposal of the relevant cash-generating unit, the attributable amount of goodwill capitalised but not yet impaired is included in the determination of the amount of profit or loss on disposal.

Investments in subsidiaries

Investments in subsidiaries are included in the Company's statement of financial position at cost less any identified impairment loss.

Notes to the Consolidated Financial Statements (For the year ended 31st December, 2010)

3. 重要會計政策(續)

於聯營公司之權益

聯營公司乃指投資方對其有重大影響力之實體,且並非附屬公司或共同控制公司。重大影響力是一種參與被投資方的財務及營運政策,但並不是控制或共同控制該等政策。

聯營公司之業績、資產及負債乃以權益會計法計入綜合財務報表。根據權益法,於聯營公司之投資乃按成本於綜合財務狀況表中司之投資乃按成本於綜應佔該聯營公司之就本集團於收購後應佔該聯營公司已之變動作出調整,以及減去營河公司之權,當本集團於或超出其於該聯營公司司之權的人類,則本集團於該聯營公司司不再之,則本集團於該聯營公司司不再之,則本集團於該聯營公司司不再之,則本集團於該聯營公司,則本集團於該聯營公司司不可以該等額之任何長期權益),則本集團內之繼之,則本集團之任可長期權益,則本集團之任可長期權益,則本集團之任或代表該聯營公司,因為應任之,才會以該等金額為限,額外為應佔之虧損撥備及確認負債。

收購成本超出本集團於收購當日確認的分佔 聯營公司可識別資產、負債及或有負債公允 淨值的任何差額,乃確認為商譽並計入該投 資的賬面值。

本集團應佔可識別資產、負債及或有負債的 公允淨值超出收購成本的任何差額,於重新 評估後即時於損益確認。

香港會計準則第39號的規定被應用以釐定是否需要就本集團於聯營公司的投資確認任何減值虧損。於需要時,該項投資的全部賬面值(包括商譽)會根據香港會計準則第36號/資產減值/以單一資產的方式進行減值測試,方產減值/以單一資產的方式進行減值測試,方價上地較其可收回金額(即使用價值與公允價值減出售成本的較高者)與其賬面值。任何已確認的減值虧損構成該項投資的賬面值的一確認的減值虧損構成該項投資的賬面值的一份,有關減值虧損的任何撥回乃於該項投資的可收回金額其後增加的情況下根據香港會計準則第36號確認。

3. SIGNIFICANT ACCOUNTING POLICIES (CONTINUED)

Interests in associates

An associate is an entity over which the investor has significant influence and that is neither a subsidiary nor a jointly controlled entity. Significant influence is the power to participate in the financial and operating policy decisions of the investee but is not control or joint control over those policies.

The results and assets and liabilities of associates are incorporated in the consolidated financial statements using the equity method of accounting. Under the equity method, investments in associates are carried in the consolidated statement of financial position at cost as adjusted for post-acquisition changes in the Group's share of net assets of the associate, less any identified impairment loss. When the Group's share of losses of an associate equals or exceeds its interest in that associate (which includes any long-term interests that, in substance, form part of the Group's net investment in the associate), the Group discontinues recognising its share of further losses. An additional share of losses is provided for and a liability is recognised only to the extent that the Group has incurred legal or constructive obligations or made payments on behalf of that associate.

Any excess of the cost of acquisition over the Group's share of the net fair value of the identifiable assets, liabilities and contingent liabilities of the associate recognised at the date of acquisition is recognised as goodwill, which is included within the carrying amount of the investment.

Any excess of the Group's share of the net fair value of the identifiable assets, liabilities and contingent liabilities over the cost of acquisition, after reassessment, is recognised immediately in profit or loss.

The requirements of HKAS 39 are applied to determine whether it is necessary to recognise any impairment loss with respect to the Group's investment in an associate. When necessary, the entire carrying amount of the investment (including goodwill) is tested for impairment in accordance with HKAS 36 "Impairment of Assets" as a single asset by comparing its recoverable amount (higher of value in use and fair value less costs to sell) with its carrying amount, Any impairment loss recognised forms part of the carrying amount of the investment. Any reversal of that impairment loss is recognised in accordance with HKAS 36 to the extent that the recoverable amount of the investment subsequently increases.

Notes to the Consolidated Financial Statements (For the year ended 31st December, 2010)

3. 重要會計政策(續)

於聯營公司之權益(續)

二零一零年一月一日起,倘出售聯營公司會 導致本集團失去對該聯營公司的重大影響 力,則任何保留投資會按當日之公允價值計 量,並以其根據香港會計準則第39號首次確 認為金融資產之公允價值作其公允價值。先 前已保留權益應佔聯營公司賬面值與其公允 價值之間的差額,乃計入出售該聯營公司之 損益。此外,本集團將先前在其他全面收益 就該聯營公司確認之所有金額入賬,基準與 該聯營公司直接出售相關資產或負債的基準 相同。因此,倘該聯營公司先前已確認其他 全面收益之損益,則會於出售相關資產或負 債時重新分類至損益,當本集團失去對該聯 營公司之重大影響力時,本集團將收益或虧 損由權益重新分類至損益(作為重新分類調 整)。

當某集團公司與本集團之聯營公司進行交 易,與聯營公司交易所產生的損益須於本集 團的綜合財務報表確認,惟以與本集團無關 的於聯營公司之權益為限。

合營企業

共同控制公司

合營企業安排若涉及設立一家各合營者共同 控制其經濟活動之獨立個體,該合營企業則 稱為共同控制公司。

3. SIGNIFICANT ACCOUNTING POLICIES (CONTINUED)

Interests in associates (continued)

From 1st January, 2010 onwards, upon disposal of an associate that results in the Group losing significant influence over that associate, any retained investment is measured at fair value at that date and the fair value is regarded as its fair value on initial recognition as a financial asset in accordance with HKAS 39. The difference between the previous carrying amount of the associate attributable to the retained interest and its fair value is included in the determination of the gain or loss on disposal of the associate. In addition, the Group accounts for all amounts previously recognised in other comprehensive income in relation to that associate on the same basis as would be required if that associate had directly disposed of the related assets or liabilities. Therefore, if a gain or loss previously recognised in other comprehensive income by that associate would be reclassified to profit or loss on the disposal of the related assets or liabilities, the Group reclassifies the gain or loss from equity to profit or loss (as a reclassification adjustment) when it loses significant influence over that associate.

When a group entity transacts with its associate, profits and losses resulting from the transactions with the associate are recognised in the Group's consolidated financial statements only to the extent of interests in the associate that are not related to the Group.

Joint ventures

Jointly controlled entities

Joint venture arrangements that involve the establishment of a separate entity in which venturers have joint control over the economic activity of the entity are referred to as jointly controlled entities.

Notes to the Consolidated Financial Statements (For the year ended 31st December, 2010)

3. 重要會計政策(續)

合營企業(續)

共同控制公司(續)

共同控制公司之業績和資產及負債乃以權益 會計法計入綜合財務報表。根據權益法,於 共同控制公司之投資乃按成本於綜合財務狀 況表中列賬, 並就本集團於收購後應佔該共 同控制公司之損益及權益變動作出調整,以 及減去任何已確定之減值虧損。當本集團應 佔某共同控制公司之虧損相等於或超出其於 該共同控制公司之權益(包括實質上構成本集 團於該共同控制公司部份投資淨額之任何長 期權益),則本集團不再繼續確認其應佔之進 一步虧損。當本集團已產生法定或推定責任 或代表該共同控制公司作出付款時,才會以 該等金額為限,額外為應佔之虧損撥備及確 認負債。

任何收購成本超出於收購日本集團應佔共同 控制公司已確認可識別資產、負債及或有負 債公允淨值之差額,均確認為商譽,而商譽 計入投資賬面值。

本集團應佔可識別資產、負債及或有負債的 公允淨值超出收購成本的任何差額,於重新 評估後即時於損益確認。

3. SIGNIFICANT ACCOUNTING POLICIES (CONTINUED)

Joint ventures (continued)

Jointly controlled entities (continued)

The results and assets and liabilities of jointly controlled entities are incorporated in the consolidated financial statements using the equity method of accounting. Under the equity method, investments in jointly controlled entities are carried in the consolidated statement of financial position at cost as adjusted for post-acquisition changes in the Group's share of the profit or loss and of changes in equity of the jointly controlled entities, less any identified impairment loss. When the Group's share of losses of a jointly controlled entity equals or exceeds its interest in that jointly controlled entity (which includes any long-term interests that, in substance, form part of the Group's net investment in the jointly controlled entity), the Group discontinues recognising its share of further losses. An additional share of losses is provided for and a liability is recognised only to the extent that the Group has incurred legal or constructive obligations or made payments on behalf of that jointly controlled entity.

Any excess of the cost of acquisition over the Group's share of the net fair value of the identifiable assets, liabilities and contingent liabilities of a jointly controlled entity recognised at the date of acquisition is recognised as goodwill, which is included within the carrying amount of the investment.

Any excess of the Group's share of the net fair value of the identifiable assets, liabilities and contingent liabilities over the cost of acquisition, after reassessment, is recognised immediately in profit or loss.

Notes to the Consolidated Financial Statements (For the year ended 31st December, 2010)

3. 重要會計政策(續)

合營企業(續)

共同控制公司(續)

香港會計準則第39號的規定被應用以釐定是 否需要就本集團於共同控制公司之投資確認 任何減值虧損。於需要時,該項投資的全部 賬面值(包括商譽)會根據香港會計準則第36 號「資產減值」以單一資產的方式進行減值測 試,方法是比較其可收回金額(即使用價值與 公允價值減出售成本的較高者)與其賬面值。 任何已確認的減值虧損構成該項投資的賬面 值的一部份,有關減值虧損的任何撥回乃於 該項投資的可收回金額其後增加的情況下根 據香港會計準則第36號確認。

自二零一零年一月一日起,倘出售共同控制 公司會導致本集團失去對該共同控制公司的 重大影響力,則任何保留投資會按當日之公 允價值計量,並以其根據香港會計準則第39 號首次確認為金融資產之公允價值作其公允 價值。先前已保留權益應佔共同控制公司賬 面值與其公允價值之間的差額,乃計入出售 該共同控制公司之損益。此外,本集團將先 前在其他全面收益就該共同控制公司確認之 所有金額入賬,基準與該共同控制公司直接 出售相關資產或負債的基準相同。因此,倘 該共同控制公司先前已確認於其他全面收益 之收益或虧損,則會於出售相關資產或負債 時重新分類至損益,當本集團失去對該共同 控制公司之重大影響力時,本集團將收益或 虧損由權益重新分類至損益(作為重新分類調 整)。

當某集團公司與本集團之共同控制公司進行 交易,與共同控制公司交易所產生的損益須 於本集團的綜合財務報表確認,惟以與本集 **團無關的於共同控制公司之權益為限。**

3. SIGNIFICANT ACCOUNTING POLICIES (CONTINUED)

Joint ventures (continued)

Jointly controlled entities (continued)

The requirements of HKAS 39 are applied to determine whether it is necessary to recognise any impairment loss with respect to the Group's investment in a jointly controlled entity. When necessary, the entire carrying amount of the investment (including goodwill) is tested for impairment in accordance with HKAS 36 "Impairment of Assets" as a single asset by comparing its recoverable amount (higher of value in use and fair value less costs to sell) with its carrying amount. Any impairment loss recognised forms part of the carrying amount of the investment. Any reversal of that impairment loss is recognised in accordance with HKAS 36 to the extent that the recoverable amount of the investment subsequently increases.

From 1st January, 2010 onwards, upon disposal of a jointly controlled entity that results in the Group losing joint control over that jointly controlled entity, any retained investment is measured at fair value at that date and the fair value is regarded as its fair value on initial recognition as a financial asset in accordance with HKAS 39. The difference between the previous carrying amount of the jointly controlled entity attributable to the retained interest and its fair value is included in the determination of the gain or loss on disposal of the jointly controlled entity. In addition, the Group accounts for all amounts previously recognised in other comprehensive income in relation to that jointly controlled entity on the same basis as would be required if that jointly controlled entity had directly disposed of the related assets or liabilities. Therefore, if a gain or loss previously recognised in other comprehensive income by that jointly controlled entity would be reclassified to profit or loss on the disposal of the related assets or liabilities, the Group reclassifies the gain or loss from equity to profit or loss (as a reclassification adjustment) when it loses joint control over that jointly controlled entity.

When a group entity transacts with its jointly controlled entity, profits and losses resulting from the transactions with the jointly controlled entity are recognised in the Group's consolidated financial statements only to the extent of interests in the jointly controlled entity that are not related to the Group.

Notes to the Consolidated Financial Statements (For the year ended 31st December, 2010)

3. 重要會計政策(續)

合營企業(續)

共同控制公司(續)

當某集團公司與本集團之共同控制公司進行 交易,則按本集團所佔有關共同控制公司中 之權益為限抵銷損益。

本公司於共同控制公司之投資,乃按成本值 減任何已確定減值虧損列賬。共同控制公司 的業績按已收及應收的股息為限計入財務報 表。

其他合營企業安排

當投資項目是以合營企業架構成立,而本集 團並不因此與其他合營者共同控制此合營企 業時,本集團會將其視為附屬公司(當本集團 擁有權力監管其財務及經營政策)、聯營公司 (當本集團可對其發揮重大影響力)、或其他 投資(當本集團不能行使控制權或發揮重大影 響力)。

具工癌金

當某集團實體成為工具合約性條文之訂約方 時,金融資產及金融負債便於財務狀況表確 認。金融資產及金融負債按公允價值首次確 認。因收購或發行金融資產及金融負債而直 接應佔之交易成本(透過損益按公允價值處理 之金融資產及金融負債除外)乃於首次確認時 按適用情況加入或扣減自該金融資產或金融 負債之公允價值。收購透過損益按公允價值 處理之金融資產或金融負債而直接應佔之交 易成本立即於損益內確認。

3. SIGNIFICANT ACCOUNTING POLICIES (CONTINUED)

Joint ventures (continued)

Jointly controlled entities (continued)

Where a group entity transacts with a jointly controlled entity of the Group, profits or losses are eliminated to the extent of the Group's interest in the jointly controlled entity.

Investment in a jointly controlled entity of the Company is stated at cost less any identified impairment loss. Results of the jointly controlled entity are dealt with in the financial statements to the extent of dividends received and receivable.

Other joint venture arrangements

Investments made by means of joint venture structures which do not result in the Group having joint control with the other venturers are accounted for as subsidiaries (where the Group has the power to govern the financial and operating policies of an enterprise), associates (where the Group is in a position to exercise significant influence) or other investments (where the Group exercises neither control nor significant influence).

Financial instruments

Financial assets and financial liabilities are recognised on the statement of financial position when a group entity becomes a party to the contractual provisions of the instrument. Financial assets and financial liabilities are initially measured at fair value. Transaction costs that are directly attributable to the acquisition or issue of financial assets and financial liabilities (other than financial assets and financial liabilities at fair value through profit or loss) are added to or deducted from the fair value of the financial assets or financial liabilities, as appropriate, on initial recognition. Transaction costs directly attributable to the acquisition of financial assets or financial liabilities at fair value through profit or loss are recognised immediately in profit or loss.

Notes to the Consolidated Financial Statements (For the year ended 31st December, 2010)

3. 重要會計政策(續)

金融工具(續)

金融資產

本集團及本公司之金融資產歸入下列四個類 別之其中一個,包括透過損益按公允價值處 理之金融資產、貸款及應收款項、持有至到 期日之投資及可供出售之金融資產。所有透 過正常方式購買或出售金融資產乃按交易日 基準確認及取消確認。透過正常方式進行之 購買或出售乃按市場規則或慣例設定之時間 框架內交付資產之金融資產購買或銷售。

實際利率法

實際利率法乃計算金融資產之攤銷成本及按 有關期間攤分利息收入之方法。實際利率乃 按金融資產之預計年期或適用的較短期間內 該項金融資產於首次確認時之賬面淨值之準 確折讓估計未來現金收入(包括構成實際利率 不可或缺部份已付或已收之一切費用、交易 成本及其他溢價及折讓)之利率。

利息收入乃按實際利率基準確認為債務工具。

透過損益按公允價值處理之金融資產

透過損益按公允價值處理之金融資產有兩個 子分類,包括持作買賣的金融資產及於首次 確認時指定透過損益按公允價值處理之金融 資產。

一種金融資產分類為可持有作買賣的條件為:

- 該資產購入的主要目的為於近期內出售; 或
- 該資產是作為本集團共同管理的金融工具 組合的一部分,最近亦曾有短期見利沽售 的實質模式;或
- 該資產是一種衍生工具,而該工具並非設 定為及有效地對沖的交易工具。

3. SIGNIFICANT ACCOUNTING POLICIES (CONTINUED)

Financial instruments (continued)

Financial assets

The Group's and the Company's financial assets are classified into one of the four categories, including financial assets at fair value through profit or loss, loans and receivables, held-to-maturity investments and available-for-sale financial assets. All regular way purchases or sales of financial assets are recognised and derecognised on a trade date basis. Regular way purchases or sales are purchases or sales of financial assets that require delivery of assets within the time frame established by regulation or convention in the marketplace.

Effective interest method

The effective interest method is a method of calculating the amortised cost of a financial asset and of allocating interest income over the relevant period. The effective interest rate is the rate that exactly discounts estimated future cash receipts (including all fees on points paid or received that form an integral part of the effective interest rate, transaction costs and other premiums or discounts) through the expected life of the financial asset, or, where appropriate, a shorter period to the net carrying amount on initial recognition.

Interest income is recognised on an effective interest basis for debt instruments.

Financial assets at fair value through profit or loss

Financial assets at FVTPL has two subcategories, including financial assets held for trading and those designated as at FVTPL on initial recognition.

A financial asset is classified as held for trading if:

- it has been acquired principally for the purpose of selling in the near future; or
- it is a part of an identified portfolio of financial instruments that the Group manages together and has a recent actual pattern of short-term profit-taking; or
- it is a derivative that is not designated and effective as a hedging instrument.

Notes to the Consolidated Financial Statements (For the year ended 31st December, 2010)

3. 重要會計政策(續)

金融工具(續)

金融資產(續)

倘發生下列情況,則持作交易用途之金融資 產除外之金融資產可於首次確認時指定為透 過損益賬按公允價值處理之金融資產:

- 該指定取消或大幅減少可能另外產生之計 量或確認不一致;或
- 金融資產構成金融資產或金融負債或兩者 之組別之一部份, 並根據本集團之已定風 險管理或投資策略按公允價值基準管理及 評估其業績,該組別之資料按該基準內部 提供;或
- 其構成包括一個或以上嵌入式衍生工具之 合約之一部份,香港會計準則第39號允 許全部合併合約(資產或負債)指定為透過 損益賬按公允價值處理。

透過損益賬按公允價值處理之金融資產按公 允價值計量,有關公允價值變動於變動產生 期間透過損益賬直接確認。於損益賬確認之 盈虧淨額不包括通過金融資產所賺取的股息 或利息。

貸款及應收款項

貸款及應收款項乃非於活躍市場報價而具有 固定或可釐定付款之非衍生金融資產。於首 次確認後,貸款及應收款項(包括貿易及其他 應收賬款、應收貸款、聯營公司欠款、共同 控制公司欠款及非控股股東欠款、用作抵押 之銀行存款和銀行結存及現金)均採用實際利 率法按攤銷成本減任何已確定減值虧損入賬。

3. SIGNIFICANT ACCOUNTING POLICIES (CONTINUED)

Financial instruments (continued)

Financial assets (continued)

A financial asset other than a financial asset held for trading may be designated as at FVTPL upon initial recognition if:

- such designation eliminates or significantly reduces a measurement or recognition inconsistency that would otherwise arise; or
- the financial asset forms part of a group of financial assets or financial liabilities or both, which is managed and its performance is evaluated on a fair value basis, in accordance with the Group's documented risk management or investment strategy, and information about the grouping is provided internally on that basis; or
- it forms part of a contract containing one or more embedded derivatives, and HKAS 39 permits the entire combined contract (asset or liability) to be designated as at FVTPL.

Financial assets at FVTPL are measured at fair value, with changes in fair value arising from remeasurement recognised directly in profit or loss in the period in which they arise. The net gain or loss recognised in profit or loss excludes any dividend or interest earned on the financial assets.

Loans and receivables

Loans and receivables are non-derivative financial assets with fixed or determinable payments that are not quoted in an active market. Subsequent to initial recognition, loans and receivables (including trade and other receivables, loans receivable, amounts due from associates, amounts due from jointly controlled entities, amounts due from noncontrolling shareholders, pledged bank deposits and bank balances and cash) are carried at amortised cost using the effective interest method, less any identified impairment losses.

Notes to the Consolidated Financial Statements (For the year ended 31st December, 2010)

3. 重要會計政策(續)

金融工具(續)

金融資產(續)

可供出售之金融資產

可供出售之金融資產為非衍生項目,其須指 定為可供出售金融資產或未有劃分為透過損 益按公允價值處理之金融資產、貸款及應收 款項或持有至到期日之投資。可供出售金融 資產按報告期末之公允價值計量。公允價值 之變動於其他全面收益確認及累計於重估 儲備,直至該金融資產被出售或決定有所減 值, 屆時過往於重估儲備確認之累計收益或 虧損會自權益剔除,並於收益賬確認。

該等並無活躍市場之市價報價,及其公允價 值未能可靠計量的可供出售股權投資,及與 該等股本權益工具關連且必須透過交付這類 股本權益工具作結算之衍生工具,於首次確 認後之各報告期末按成本值減任何已確定減 值虧損計算。

金融資產減值

金融資產(透過損益按公允價值處理之金融資 產除外)會於報告期末評定是否有減值跡象。 金融資產於有客觀證據顯示其估計未來現金 流量因於首次確認該金融資產後發生之一項 或多項事件而受到影響時作出減值。

就可供出售股本投資而言,該項投資之公允 價值大幅或持續下跌至低於成本,則視作減 值之客觀證據。

就所有其他金融資產而言,減值之客觀證據 可包括:

- 發行人或交易方出現重大財政困難;或
- 未能繳付或延遲償還利息或本金;或
- 借款人有可能面臨破產或財務重組;或
- 因財務困難,該金融資產的活躍市場消 失。

3. SIGNIFICANT ACCOUNTING POLICIES (CONTINUED)

Financial instruments (continued)

Financial assets (continued)

Available-for-sale financial assets

Available-for-sale financial assets are non-derivatives that are either designated as available for sales or are not classified as financial assets at fair value through profit or loss, loans and receivables or held-to-maturity investments. Available-for-sale financial assets are measured at fair value at the end of the reporting period. Changes in fair value are recognised in other comprehensive income and accumulated in revaluation reserve, until the financial asset is disposed of or is determined to be impaired, at which time, the cumulative gain or loss previously recognised in revaluation reserve is reclassified from equity to profit or loss.

For available-for-sale equity investments that do not have a quoted market price in an active market and whose fair value cannot be reliably measured, and derivatives that are linked to and must be settled by delivery of such unquoted equity instruments, they are measured at cost less any identified impairment losses at the end of each reporting period subsequent to initial recognition.

Impairment of financial assets

Financial assets, other than those at fair value through profit and loss, are assessed for indicators of impairment at the end of the reporting period. Financial assets are impaired where there is objective evidence that, as a result of one or more events that occurred after the initial recognition of the financial asset, the estimated future cash flows of the financial assets have been affected.

For an available-for sale equity investment, a significant or prolonged decline in the fair value of that investment below its cost is considered to be objective evidence of impairment.

For the other financial assets, objective evidence of impairment could include:

- significant financial difficulty of the issuer or counterparty; or
- default or delinquency in interest or principal payments; or
- it becoming probable that the borrower will enter bankruptcy or financial re-organisation; or
- The disappearance of an active market for that financial asset because of financial difficulties.

Notes to the Consolidated Financial Statements (For the year ended 31st December, 2010)

3. 重要會計政策(續)

金融工具(續)

金融資產減值(續)

個別重大之金融資產會個別評估是否有減值 跡象。就若干類別之金融資產(如貿易應收賬 款)而言及被評估不會個別減值之資產,將會 其後彙集一併評估是否有減值跡象。

就按已攤銷成本列賬之金融資產而言,當有 客觀證據證明資產已減值,減值虧損於損益 中確認,並按資產賬面值與按原實際利率貼 現之估計日後現金流量現值之差額計算。

就按成本列賬之金融資產而言,減值虧損金 額乃按資產賬面值與按類似金融資產現時市 場回報率貼現之估計日後現金流量之現值之 差額計算。有關減值虧損將不會於往後期間 撥回。

金融資產賬面值之減值會直接按減值虧損扣 減,惟貿易應收賬款除外,其賬面值會透過 使用撥備賬作出扣減。撥備賬內之賬面值變 動會於損益中確認。當貿易應收賬款被視為 不可收回時,其將於撥備賬內撇銷。其後收 回已撇銷的款項,均計入損益內。

就按已攤銷成本計量之金融資產而言,如在 隨後期間,減值虧損金額減少,而有關減少 在客觀上與確認減值虧損後發生之事件有 關,則先前已確認之減值虧損將透過損益予 以撥回,惟該資產於減值被撥回當日之賬面 值,不得超過未確認減值時之已攤銷成本。

3. SIGNIFICANT ACCOUNTING POLICIES (CONTINUED)

Financial instruments (continued)

Impairment of financial assets (continued)

Financial assets that are individually significant are assessed for indicators of impairment individually. For certain types of financial assets, such as trade receivables, assets that are assessed not to be impaired individually are subsequently assessed for indicators of impairment on a collective basis.

For financial assets carried at amortised cost, an impairment loss is recognised in profit or loss when there is objective evidence that the asset is impaired, and is measured as the difference between the asset's carrying amount and the present value of the estimated future cash flows discounted at the original effective interest rate.

For financial assets carried at cost, the amount of the impairment loss is measured as the difference between the asset's carrying amount and the present value of the estimated future cash flows discounted at the current market rate of return for a similar financial asset. Such impairment loss will not be reversed in subsequent periods.

The carrying amount of the financial asset is reduced by the impairment loss directly for all financial assets with the exception of trade receivables, where the carrying amount is reduced through the use of an allowance account. Changes in the carrying amount of the allowance account are recognised in profit or loss. When a trade receivable is considered uncollectible, it is written off against the allowance account. Subsequent recovery of amounts previously written off are credited to profit or loss.

For financial assets measured at amortised cost, if, in a subsequent period, the amount of impairment loss decreases and the decrease can be related objectively to an event occurring after the impairment losses was recognised, the previously recognised impairment loss is reversed through profit or loss to the extent that the carrying amount of the asset at the date the impairment is reversed does not exceed what the amortised cost would have been had the impairment not been recognised.

Notes to the Consolidated Financial Statements (For the year ended 31st December, 2010)

3. 重要會計政策(續)

金融工具(續)

金融資產減值(續)

可供出售股本投資之減值虧損不會於往後期 間撥回損益。減值虧損其後增加之公允價值 會於其他全面收益直接確認及累計於重估儲 備。就可供出售債務投資而言, 倘投資之公 允價值之增加客觀地與確認減值虧損後發生 之事件有關,則於其後撥回減值虧損。

金融負債及股本權益

由集團實體發行之金融負債及股本權益工具 乃根據合同安排之性質與金融負債及股本權 益工具之定義分類。

股本權益工具乃證明集團於扣減所有負債後 之資產中擁有剩餘權益之任何合同。本集團 之金融負債一般分為透過損益按公允價值處 理之金融負債及其他金融負債。

實際利率法

實際利率法乃計算金融負債之攤銷成本及按 有關期間攤分利息支出之方法。實際利率乃 按金融負債之預計年期或適用的較短期間內 該項金融負債於首次確認時之賬面淨值之準 確折讓估計未來現金支出之利率。

利息費用按實際利率法確認。

其他金融負債

其他金融負債包括附息及免息借款,貿易及 其他應付賬款,應付非控股股東股息及會籍 債券,於確認後乃採用實際利率法按攤銷成 本計量。

3. SIGNIFICANT ACCOUNTING POLICIES (CONTINUED)

Financial instruments (continued)

Impairment of financial assets (continued)

Impairment losses on available-for-sale equity investments will not be reversed in profit or loss in subsequent periods. Any increase in fair value subsequent to impairment loss is recognised directly in other comprehensive income and accumulated in revaluation reserve. For available-for-sale debt investments, impairment losses are subsequently reversed if an increase in the fair value of the investment can be objectively related to an event occurring after the recognition of the impairment loss.

Financial liabilities and equity

Financial liabilities and equity instruments issued by a group entity are classified according to the substance of the contractual arrangements entered into and the definitions of a financial liability and an equity instrument.

An equity instrument is any contract that evidences a residual interest in the assets of the group after deducting all of its liabilities. The Group's financial liabilities are generally classified into financial liabilities at fair value through profit and loss and other financial liabilities.

Effective interest method

The effective interest method is a method of calculating the amortised cost of a financial liability and of allocating interest expense over the relevant period. The effective interest rate is the rate that exactly discounts estimated future cash payments through the expected life of the financial liability, or, where appropriate, a shorter period to the net carrying value on initial recognition.

Interest expense is recognised on an effective interest basis.

Other financial liabilities

Other financial liabilities that include interest-bearing and interestfree borrowings, trade and other payables, dividend payable to noncontrolling shareholders and membership debentures are subsequently measured at amortised cost, using the effective interest method.

Notes to the Consolidated Financial Statements (For the year ended 31st December, 2010)

3. 重要會計政策(續)

金融工具(續)

實際利率法(續)

股本權益工具

本公司所發行之股本權益工具按所收取金額 扣除直接發行成本入賬。

財務擔保合約

財務擔保合約是因指定債務人未能按債務工 具之原有或經修改條款如期付款時,發行者 需支付指定金額給持有人以補償其所遭受損 失之合約。本集團及本公司已發行及並非以 指定诱過損益按公允價值處理之財務擔保合 約首次以公允價值減發行財務擔保合約之直 接交易費用確認。於首次確認後,本集團及 本公司以(i)按照香港會計準則第37號/撥備、 或有負債及或有資產」釐定之金額及(ii)首次確 認之金額減(如適用)按照香港會計準則第18 號「收入」確認之累計攤銷兩者中之較高者計 量財務擔保合約。

取消確認

若從資產收取現金流量之權利已到期,或金 融資產已轉讓及本集團或本公司已將其於金 融資產擁有權之絕大部份風險及回報轉移, 則金融資產將被取消確認。於取消確認金融 資產時,資產賬面值與已收及應收代價及已 直接於其他全面收益確認之累計損益之總和 之差額,乃於損益中確認。

當於有關合約指定之責任獲解除、取消或到 期,金融負債則取消確認。取消確認之金融 負債賬面值與已付及應付代價之差額乃於損 益中確認。

3. SIGNIFICANT ACCOUNTING POLICIES (CONTINUED)

Financial instruments (continued)

Effective interest method (continued)

Equity Instruments

Equity instruments issued by the Company are recorded at the proceeds received, net of direct issue costs.

Financial guarantee contracts

A financial guarantee contract is a contract that requires the issuer to make specified payments to reimburse the holder for a loss it incurs because a specified debtor fails to make payment when due in accordance with the original or modified terms of a debt instrument. A financial guarantee contract issued by the Group and the Company and not designated as at fair value through profit or loss is recognised initially at its fair value less transaction costs that are directly attributable to the issue of the financial guarantee contract. Subsequent to initial recognition, the Group and the Company measure the financial guarantee contracts at the higher of: (i) the amount determined in accordance with HKAS 37 "Provisions, Contingent Liabilities and Contingent Assets"; and (ii) the amount initially recognised less, when appropriate, cumulative amortisation recognised in accordance with HKAS 18 "Revenue".

Derecognition

Financial assets are derecognised when the rights to receive cash flows from the assets expire, or the financial assets are transferred and the Group or the Company has transferred substantially all the risks and rewards of ownership of the financial assets. On derecognition of a financial asset, the difference between the asset's carrying amount and the sum of the consideration received and receivable and the cumulative gain or loss that had been recognised directly in other comprehensive income is recognised in profit or loss.

Financial liabilities are derecognised when the obligation specified in the relevant contract is discharged, cancelled or expires. The difference between the carrying amount of the financial liability derecognised and the consideration paid and payable is recognised in profit or loss.

Notes to the Consolidated Financial Statements (For the year ended 31st December, 2010)

3. 重要會計政策(續)

物業存貨

供銷售之已竣工物業存貨及供銷售之發展中 物業存貨均以成本值及可變現淨值之較低者 入賬。成本包括土地成本、發展費用、其他 應佔成本及已資本化之借貸成本。可變現淨 值乃按管理階層根據現行市場環境而作出之 估計而釐定。當改變用涂(以營業和賃開始作 為證明),物業存貨以公允價值轉撥至投資物 業,賬面值與於轉撥日之公允價值之差額直 接於損益內確認。

待發展物業

待發展物業以成本值扣除累計攤銷及任何已 確定之減值虧損列賬。成本包含購買土地使 用權之代價及使該租賃土地達到適合物業開 發所需之狀態的其他直接成本。購買土地使 用權之代價指持作將來發展之租賃土地。使 該租賃土地達到適合物業開發所需之狀態的 直接成本乃資本化為待發展物業之成本。

待發展物業攤銷乃以直線法按有關租賃期確 認於損益內。

物業、廠房及設備

物業、廠房及設備(在建工程除外)以成本值 扣除其後累計折舊及累計減值虧損列賬。

轉撥自投資物業之土地及樓宇乃按改變用途 的日期時的公允價值列賬。已轉撥之物業按 租約剩餘年期折舊。

3. SIGNIFICANT ACCOUNTING POLICIES (CONTINUED)

Inventories of properties

Inventory of completed properties held for sale and inventories of properties under development for sale are stated at the lower of cost and net realisable value. Cost comprises the cost of land, development expenditure, other attributable costs and borrowing costs capitalised. Net realisable value is determined by reference to management estimates based on prevailing market conditions. Inventories of properties are transferred to investment properties at fair value when there is a change in use, evidenced by commencement of an operating lease. The difference between the carrying amount and the fair value at the date of transfer is recognised directly in profit or loss.

Properties for development

Properties for development is stated at cost less accumulated amortisation and any identified impairment loss. Cost comprises the consideration for acquisition of land use rights and other costs directly attributable to bringing the leasehold land to the condition necessary for it to be capable of development of the properties. The consideration for acquisition of land use rights represent leasehold land held for future development. The costs that are directly attributable to bringing the leasehold land to the condition necessary for it to be capable of development of the properties are capitalised as costs of properties for development.

Amortisation of properties for development are recognised in profit or loss on a straight-line basis over the term of the relevant lease.

Property, plant and equipment

Property, plant and equipment, other than construction in progress, are stated at cost less subsequent accumulated depreciation and accumulated impairment losses.

Land and buildings transferred from investment properties are stated at deemed cost equal to its fair value at the date of change in use. The transferred properties are depreciated over their unexpired lease term.

Notes to the Consolidated Financial Statements (For the year ended 31st December, 2010)

3. 重要會計政策(續)

物業、廠房及設備(續)

物業、廠房及設備(在建工程除外)之折舊以 直線法,按該資產估計可使用之年期及考慮 其殘值撇銷其成本值。採用之折舊年率如下:

中期和約之十地及樓宇 中期租約之高爾夫球場 廠房及機器

其他

4%-8% 20%-30%

按和約剩餘年期

按租約剩餘年期

在建工程指用作生產或自用之興建中之物 業、廠房及設備。在建工程以成本值扣除任 何已確認減值虧損列賬。於完成後及可供擬 定使用時,在建工程分類為物業、廠房及設 備之適當類別。此等資產按其他物業資產之 相同基準進行折舊,於可供擬定用途時開始 計算。

物業、廠房及設備項目於出售時或當繼續使 用該資產預期不會產生任何未來經濟利益時 取消確認。資產取消確認所產生之任何收益 或虧損(按該項目之出售所得款項淨額及賬面 值間之差額計算)於該項目取消確認之期間計 入損益。

當有證據顯示物業不作自用時,該自用物業 以公允價值轉撥至投資物業。賬面值與於轉 撥日之公允價值之差額於其他全面收益內確 認及累計於重估儲備。當其後出售或報廢資 產,其相關之重估儲備將會直接轉撥至累計 溢利。

3. SIGNIFICANT ACCOUNTING POLICIES (CONTINUED)

Property, plant and equipment (continued)

Depreciation is provided to write off the cost of items of property, plant and equipment other than construction in progress over their estimated useful lives and after taking into account of their estimated residual value, using the straight-line method, at the following rates per annum:

Land and buildings on medium-term lease Over the unexpired lease term Golf course on medium-term lease Plant and machinery

Over the unexpired lease term

4%-8% Others 20%-30%

Construction in progress represents property, plant and equipment in the course of construction for production or for its own use purposes. Construction in progress is carried at cost less any recognised impairment loss. Construction in progress is classified to the appropriate category of property, plant and equipment when completed and ready for intended use. Depreciation of these assets, on the same basis as other property assets, commences when the assets are ready for their intended use.

An item of property, plant and equipment is derecognised upon disposal or when no future economic benefits are expected to arise from the continued use of the asset. Any gain or loss arising on derecognition of the asset (calculated as the difference between the net disposal proceeds and the carrying amount of the item) is included in the profit or loss in the period in which the item is derecognised.

Owner-occupied property is transferred to investment property at fair value when it is evidenced by end of owner-occupation. The difference between the carrying amount and its fair value at the date of transfer is recognised in other comprehensive income and accumulated in revaluation reserve. On the subsequent sale or retirement of the asset, the relevant revaluation reserve will be transferred directly to retained profits.

Notes to the Consolidated Financial Statements (For the year ended 31st December, 2010)

3. 重要會計政策(續)

投資物業

投資物業指為獲得租金收益或資本增值或兩 者兼備而持有之物業。

投資物業於首次確認時按成本(包括所有有關 的直接支出)計量。於首次確認後,投資物業 按公允價值模式計量。投資物業之公允價值 變動所產生之收益或虧損包括於產生期間之 捐益。

投資物業於出售時或當投資物業永久地不再 使用或當出售該資產預期不會產生任何未來 經濟利益時取消確認。資產取消確認所產生 之任何收益或虧損(按該資產之出售所得款項 淨額及賬面值之差額計算)於該項目取消確認 之年度計入綜合收益賬。

當給予另外一方的營業租賃開始以作為證明 時,物業存貨轉撥至投資物業。於轉撥日的 公允價值與賬面值的差額於損益確認。

減值虧損(商譽除外)

於各報告期末,本集團會檢討其有形和具明 確可使用年期之無形資產的賬面值,以確定 是否有任何迹象顯示這些資產已發生減值虧 損。如果估計資產的可收回金額低於其賬面 值,則將該資產的賬面值減少至其可收回金 額。減值虧損會立即確認為費用。

如果減值虧損在以後撥回,該資產的賬面值 會增加至其可收回金額的重新估計值,但增 加後的賬面值不能超過該資產以前年度未確 認減值虧損時的賬面值。減值虧損的撥回立 即確認為收入。

3. SIGNIFICANT ACCOUNTING POLICIES (CONTINUED)

Investment properties

Investment properties are properties which are held to earn rentals or for capital appreciation or both.

On initial recognition, investment properties are measured at cost, including any directly attributable expenditure. Subsequent to initial recognition, investment properties are measured using the fair value model. Gains or losses arising from changes in the fair value of investment properties are included in profit or loss for the period in which they arise.

An investment property is derecognised upon disposal or when the investment property is permanently withdrawn from use or no future economic benefits are expected from its disposals. Any gain or loss arising on derecognition of the asset, calculated as the difference between the net disposal proceeds and the carrying amount of the asset, is included in the consolidated income statement in the year in which the item is derecognised.

Inventory of properties is transferred to investment property when it is evidenced by the commencement of an operating lease to another party. The difference between the fair value and the carrying amount at the date of transfer is recognised in profit or loss.

Impairment losses (other than goodwill)

At the end of each reporting period, the Group reviews the carrying amounts of its tangible and intangible assets with finite useful lives to determine whether there is any indication that those assets have suffered an impairment loss. If the recoverable amount of an asset is estimated to be less than its carrying amount, the carrying amount of the asset is reduced to its recoverable amount. An impairment loss is recognised as an expense immediately.

When an impairment loss subsequently reverses, the carrying amount of the asset is increased to the revised estimate of its recoverable amount, but so that the increased carrying amount does not exceed the carrying amount that would have been determined had no impairment loss been recognised for the asset in prior years. A reversal of an impairment loss is recognised as income immediately.

Notes to the Consolidated Financial Statements (For the year ended 31st December, 2010)

3. 重要會計政策(續)

和賃

如果租賃條款將所涉及擁有權之絕大部份風 險和回報轉讓給承租人時,該租賃則歸類為 融資租賃。所有其他租賃則歸類為營業租賃。

本集團作為出租人

來自經營租約之租金收入按直線法於有關租 約年期於損益確認。

本集團作為承租人

根據經營租約應付租金按直線法於有關租約 年期確認為費用。訂立經營租約時已收及應 收作為獎勵之利益,按直線法於租約年期確 認為租金開支減少。

和賃土地及建築物

當租賃包括土地和建築物部分,本集團會按 因擁有每個部分而附帶的絕大部份風險和回 報是否已轉移到本集團的基礎上評估每個部 分,以分類為融資或經營租賃。具體來說, 最低租賃款項(包括任何一次性預付款)按在 開始租賃時土地部分及建築物部分租賃權益 之相對公允價值,按比例分配到土地及建築 物部分。

在一定程度上租賃費能可靠地分配,租賃土 地權益以「預付租賃款」在綜合財務狀況報表 列賬為經營租賃, 並在租賃期內按直線法攤 銷,除非那些在公允價值模式下分類和列賬 為投資物業。當租賃費無法可靠地分配在土 地及建築物部分,整個租賃一般歸類為融資 租賃及列為物業,廠房及設備,除非該兩部 分明顯地為經營租賃,在這種情況下,整個 租賃被歸類為經營租賃。

3. SIGNIFICANT ACCOUNTING POLICIES (CONTINUED)

Leases

Leases are classified as finance leases whenever the terms of the lease transfer substantially all the risks and rewards of ownership to the leasee. All other leases are classified as operating leases.

The Group as lessor

Rental income from operating leases is recognised in profit or loss on a straight-line basis over the term of the relevant lease.

The Group as lessee

Operating lease payments are recognised as an expense on a straightline basis over the term of the relevant lease. Benefits received and receivable as an incentive to enter into an operating lease are recognised as a reduction of rental expense over the lease term on a straight-line basis.

Leasehold land and buildings

When a lease includes both land and building elements, the Group assesses the classification of each element as a finance or an operating lease separately based on the assessment as to whether substantially all the risks and rewards incidental to ownership of each element have been transferred to the Group. Specifically, the minimum lease payments (including any lump-sum upfront payments) are allocated between the land and the building elements in proportion to the relative fair values of the leasehold interests in the land element and building element of the lease at the inception of the lease.

To the extent the allocation of the lease payments can be made reliably, interest in leasehold land that is accounted for as an operating lease is presented as "prepaid lease payments" in the consolidated statement of financial position and is amortised over the lease term on a straightline basis except for those that are classified and accounted for as investment properties under the fair value model. When the lease payments cannot be allocated reliably between the land and building elements, the entire lease is generally classified as a finance lease and accounted for as property, plant and equipment, unless it is clear that both elements are operating leases, in which case the entire lease is classified as an operating lease.

Notes to the Consolidated Financial Statements (For the year ended 31st December, 2010)

3. 重要會計政策(續)

其他存貨

其他存貨以成本值及可變現淨值之較低者入 賬。成本包括直接物料及(如適用)直接勞工 成本及使存貨達致現有位置及狀況所產生之 間接成本。成本按加權平均成本法計算。可 變現淨值指估計售價減估計完成所需之全部 成本以及市場推廣、銷售及分銷將發生之成 本。

借貸成本

因購買、建造或生產合資格資產(即需要一段 較長時期作準備以作既定用途或銷售之資產) 而直接產生的借貸成本會被加入為該資產成 本內,直至當資產可大致上用作既定用途或 出售。

所有其餘借貸成本均於發生時被確認於當期 損益。

税項

所得税支出乃指本期應付税項加上遞延税項 之總額。

本期應付税項乃按本年度之應課税溢利計 算。由於應課稅溢利不包括於其他年度應課 税或可獲減免之收支項目,亦不包括收益賬 內不需課税或不獲減免之項目,故應課税溢 利與綜合收益賬所列示之溢利有所不同。即 期税務負債乃按報告期末已實行或即將實行 之税率計算。

3. SIGNIFICANT ACCOUNTING POLICIES (CONTINUED)

Other inventories

Other inventories are stated at the lower of cost and net realisable value. Cost comprises direct materials and, where applicable, direct labour costs and those overheads that have been incurred in bringing the inventories to their present location and condition. Cost is computed on a weighted average cost method. Net realisable value represents the estimated selling price less all estimated cost of completion and costs to be incurred in marketing, selling and distribution.

Borrowing costs

Borrowing costs directly attributable to the acquisition, construction or production of qualifying assets, which are assets that necessarily take a substantial period of time to get ready for their intended use or sale, are added to the cost of those assets until such time as the assets are substantially ready for their intended use or sale.

All other borrowing costs are recognised in profit or loss in the period in which they are incurred.

Taxation

Income tax expense represents the sum of the tax currently payable and deferred tax.

The tax currently payable is based on taxable profit for the year. Taxable profit differs from profit as reported in the consolidated income statement because it excludes items of income or expense that are taxable or deductible in other years and it further excludes income statement items that are never taxable or deductible. Liability for current tax is calculated using tax rates that have been enacted or substantively enacted by the end of the reporting period.

Notes to the Consolidated Financial Statements (For the year ended 31st December, 2010)

3. 重要會計政策(續)

税項(續)

遞延税項乃按綜合財務報表所載資產及負債 賬面值與計算應課税溢利所採用相應税基之 臨時差異而確認,並採用資產負債表負債法 計算。一切應課税臨時差異一般確認為遞延 税項負債,及倘應課税溢利可能足以抵銷可 獲減免之臨時差異,則確認為遞延稅項資產。 倘因商譽或首次確認(業務合併除外)交易之 其他資產及負債而產生之臨時差異不會影響 應課稅溢利或會計溢利,則有關資產及負債 不予確認。

遞延税項負債乃按因於附屬公司及聯營公司 之投資及於合營公司之權益而引致之應課稅 臨時差異而確認,惟若本集團可控制臨時差 異之逆轉,以及臨時差異可能不會於可見將 來逆轉者除外。與該等投資及權益相關的可 扣減臨時差額所產生的遞延税項資產,僅在 按可能出現可利用臨時差額扣税之足够應課 税溢利時,並預期於可見將來回撥時確認。

遞延税項資產之賬面值會於各報告期末審 核,及調低至再無可能有足够應課税溢利足 以撥回全部或部分資產。

遞延税項乃按預期於償還負債或變現資產期 間適用之税率及基於於報告期末已實施或實 際實施之税率(及税法)計算。遞延税項負債 及資產之計量反映本集團預期於報告期末將 出現的稅務後果,以收回或清償資產及負債 之賬面值。遞延税項於損益確認,惟當其與 於其他全面收益確認或直接於權益確認之項 目有關時,在此情況下,遞延税項亦會分別 於其他全面收益或直接於權益確認。

3. SIGNIFICANT ACCOUNTING POLICIES (CONTINUED)

Taxation (continued)

Deferred tax is recognised on temporary differences between the carrying amounts of assets and liabilities in the consolidated financial statements and the corresponding tax bases used in the computation of taxable profit, and is accounted for using the balance sheet liability method. Deferred tax liabilities are generally recognised for all taxable temporary differences and deferred tax assets are recognised to the extent that it is probable that taxable profits will be available against which deductible temporary differences can be utilised. Such assets and liabilities are not recognised if the temporary difference arises from goodwill or from the initial recognition (other than in a business combination) of other assets and liabilities in a transaction that affects neither the taxable profit nor the accounting profit.

Deferred tax liabilities are recognised for taxable temporary differences associated with investments in subsidiaries and associates, and interests in joint ventures, except where the Group is able to control the reversal of the temporary difference and it is probable that the temporary difference will not reverse in the foreseeable future. Deferred tax assets arising from deductible temporary differences associated with such investments and interests are only recognised to the extent that it is probable that there will be sufficient taxable profits against which to utilise the benefits of the temporary differences and they are expected to reverse in the foreseeable future.

The carrying amount of deferred tax assets is reviewed at the end of each reporting period and reduced to the extent that it is no longer probable that sufficient taxable profits will be available to allow all or part of the asset to be recovered.

Deferred tax is calculated at the tax rates that are expected to apply in the period when the liability is settled or the asset is realised, based on tax rates (and tax laws) that have been enacted or substantively enacted by the end of the reporting period. The measurement of deferred tax liabilities and assets reflects the tax consequences that would follow from the manner in which the Group expects, at the end of the reporting period, to recover or settle the carrying amount of its assets and liabilities. Deferred tax is recognised to profit or loss, except when it relates to items recognised in other comprehensive income or directly in equity, in which case the deferred tax is also recognised in other comprehensive income or directly in equity respectively.

Notes to the Consolidated Financial Statements (For the year ended 31st December, 2010)

3. 重要會計政策(續)

收入確認

收入按已收或應收代價之公允價值計量及指 日常業務運作中所供應貨品及服務(扣除折 扣)之應收金額。

供銷售的已發展物業之收入於該等物業擁有 權之重大風險及回報轉移至買方,即該等物 業的建造已經完成及該等物業已經交付予買 家,而且相關的應收款的可收回性已獲得保 證時確認。在建築期完成前整個發展物業出 售所得的溢利或虧損,乃當一個有約束力的 銷售合同成為無條件及於擁有權之風險及回 報已轉移給買方時被確認。

符合以上收入確認條件前的已收樓宇定金則 列入綜合財務狀況表之流動負債內。

銷售其他貨品乃於貨品已交付及所有權移交 時確認。

高爾夫球場營運,酒店及物業管理收入於提 供服務時確認。

金融資產產生之利息收入乃按時間基準,並 參照尚未償還本金額及按所適用之實際利率 計提,而實際利率為透過金融資產之預期可 用年期將估計未來現金收入折現至該資產於 首次確認時之賬面淨值。

從投資收取之股息收入在本集團確定有收取 權利時確認。

3. SIGNIFICANT ACCOUNTING POLICIES (CONTINUED)

Revenue recognition

Revenue is measured at the fair value of the consideration received or receivable and represents amounts receivable for goods sold and services provided in the normal course of business, net of discounts.

Income from properties developed for sale is recognised when the significant risks and rewards of ownership of the properties are transferred to buyers, which is when the construction of relevant properties has been completed and the properties have been delivered to the purchasers and collectibility of related receivables is reasonably assured. Profit or loss arising from the outright sale of an entire development property prior to completion is recognised when a binding sales contract becomes unconditional and the risks and rewards of the ownership have been transferred to the buyer.

Deposits received from sales of properties prior to meeting the above criteria for revenue recognition are carried in the consolidated statement of financial position under current liabilities.

Sales of other goods are recognised when goods are delivered and title has passed.

Income from golf course operation and hotel and property management is recognised when services are provided.

Interest income from a financial asset is accrued on a time basis, by reference to the principal outstanding and at the effective interest rate applicable, which is the rate that exactly discounts the estimated future cash receipts through the expected life of the financial asset to that asset's net carrying amount on initial recognition.

Dividend income from investments is recognised when the Group's rights to receive payment have been established.

Notes to the Consolidated Financial Statements (For the year ended 31st December, 2010)

3. 重要會計政策(續)

外幣

於編製各個別集團實體之財務報表時,以該 實體功能貨幣以外之貨幣(外幣)進行之交易 均按交易日期之適用匯率換算為相關功能貨 幣(即該實體主要經營之經濟地區之貨幣)記 賬。於報告期末,以外幣為定值之貨幣項目 均按當日之適用匯率重新換算。按公允價值 以外幣定值之非貨幣項目乃按於公允價值釐 定當日之適用匯率重新換算。按外幣歷史成 本計量之非貨幣項目毋須重新換算。

於結算及換算貨幣項目時產生之匯兑差額均 於產生期間於損益內確認,惟組成公司的境 外業務的淨投資部份之貨幣項目所產生之匯 兑差額須於其他全面收益入賬及累計於權益 及於出售該境外業務時,該匯兑差額將由權 益分類至損益。以公允價值定值之非貨幣項 目經重新換算後產生之匯兑差額於該期間列 作損益,惟換算直接於其他全面收益內確認 盈虧之非貨幣項目產生之差額除外,在此情 況下, 匯兑差額亦直接於其他全面收益內確 認。

就呈列綜合財務報表而言,本集團公司之資 產及負債乃按於報告期末之適用匯率換算為 本集團之呈列貨幣(即港元),而其收入及費 用乃按該年度之平均匯率進行換算,除非匯 率於該期間內出動大幅波動則作別論,於此 情況下,則採用交易當日之適用匯率。所產 生之匯兑差額(如有)乃確認於其他全面收益 及累計於權益(匯兑浮動儲備)。

3. SIGNIFICANT ACCOUNTING POLICIES (CONTINUED)

Foreign currencies

In preparing the financial statements of each individual group entity, transactions in currencies other than the functional currency of that entity (foreign currencies) are recorded in the respective functional currency (i.e. the currency of the primary economic environment in which the entity operates) at the rates of exchanges prevailing on the dates of the transactions. At the end of the reporting period, monetary items denominated in foreign currencies are retranslated at the rates prevailing at that date. Non-monetary items carried at fair value that are denominated in foreign currencies are retranslated at the rates prevailing on the date when the fair value was determined. Nonmonetary items that are measured in terms of historical cost in a foreign currency are not retranslated.

Exchange differences arising on the settlement of monetary items, and on the translation of monetary items, are recognised in profit or loss in the period in which they arise, except for exchange difference arising on a monetary item that forms part of the Company's net investment in a foreign operation, in which case, such exchange differences are recognised in other comprehensive income and accumulated in equity and will be reclassified from equity to profit or loss on disposal of foreign operation. Exchange differences arising on the retranslation of non-monetary items carried at fair value are included in profit or loss for the period except for differences arising on the retranslation of nonmonetary items in respect of which gains and losses are recognised directly in other comprehensive income, in which cases, the exchange differences are also recognised directly in other comprehensive income.

For the purposes of presenting the consolidated financial statements, the assets and liabilities of the Group's entities are translated into the Group presentation currency (i.e. Hong Kong dollars) at the rate of exchange prevailing at the end of the reporting period, and their income and expenses are translated at the average exchange rates for the year, unless exchange rates fluctuate significantly during the period, in which case, the exchange rates prevailing at the dates of transaction are used. Exchange differences arising, if any, are recognised in other comprehensive income and accumulated in equity (the exchange translation reserve).

Notes to the Consolidated Financial Statements (For the year ended 31st December, 2010)

3. 重要會計政策(續)

外幣(續)

自二零一零年一月一日起,倘出售境外業務 (如出售本集團所持境外業務的全部權益,或 出售涉及失去對持有境外業務之附屬公司的 控制權、出售涉及失去對持有境外業務之共 同控制公司的共同控制或出售涉及失去對持 有境外業務之聯營公司的重大影響力),則本 公司股東應佔該業務相關所有於權益累計的 匯兑差額重新分類至損益。此外,就出售不 會導致本集團失去其控制權之附屬公司的部 分權益而言,應佔累計匯兑差額的比例重新 歸屬非控股權益且不會於損益確認。對於所 有其他部分出售(如部分出售不會導致本集團 失去重大影響力或共同控制的聯營公司或共 同控制實體),應佔累計匯兑差額的比例重新 分類至損益。

於二零零五年一月一日或以後,於收購境外 業務時產生之有關所收購可確定資產之商譽 及公允價值調整乃視為該境外經營業務之資 產及負債,並按於報告期末之適用匯率進行 換算。產生之匯兑差額乃於匯兑浮動儲備內 確認。

於二零零五年一月一日前因收購境外業務所 產生之商譽和公允價值調整視作收購者之非 貨幣性外幣項目處理,並按收購日之歷史兑 換率計算。

3. SIGNIFICANT ACCOUNTING POLICIES (CONTINUED)

Foreign currencies (continued)

From 1st January, 2010 onwards, on the disposal of a foreign operation (i.e. a disposal of the Group's entire interest in a foreign operation, or a disposal involving loss of control over a subsidiary that includes a foreign operation, a disposal involving loss of joint control over a jointly controlled entity that includes a foreign operation, or a disposal involving loss of significant influence over an associate that includes a foreign operation), all of the exchange differences accumulated in equity in respect of that operation attributable to the owners of the Company are reclassified to profit or loss. In addition, in relation to a partial disposal of a subsidiary that does not result in the Group losing control over the subsidiary, the proportionate share of accumulated exchange differences are re-attributed to non-controlling interests and are not recognised in profit or loss. For all other partial disposals (i.e. partial disposals of associates or jointly controlled entities that do not result in the Group losing significant influence or joint control), the proportionate share of the accumulated exchange differences is reclassified to profit or loss.

Goodwill and fair value adjustments on identifiable assets acquired arising on an acquisition of a foreign operation on or after 1st January, 2005 are treated as assets and liabilities of that foreign operation and translated at the rate of exchange prevailing at the end of the reporting period. Exchange differences arising are recognised in the exchange translation reserve.

Goodwill and fair value adjustments arising on acquisitions of foreign operations prior to 1st January, 2005 are treated as non-monetary foreign currency items of the acquirer and reported using the historical exchange rate prevailing at the date of the acquisition.

Notes to the Consolidated Financial Statements (For the year ended 31st December, 2010)

3. 重要會計政策(續)

退休福利費用

向定額供款退休福利計劃、國家監管退休福 利計劃及強制性公積金計劃的供款於僱員提 供有權享有供款之服務時計作費用。

分類為待售非流動資產

若非流動資產及待出售之被處理組之賬面值 主要是透過出售交易收回,而非透過持續使 用,則分類為待售資產。當出售之可能性很 高,同時該資產(被處理組)可以現時狀態即 時出售者,方能視為達到上述條件。

待售之非流動資產(及被處理組)以資產(被處 理組)原先之賬面值或公允價值扣除出售成本 之較低者入賬。

4. 不確定性估計之主要來源

於應用本集團之會計政策(如附註3所述)時, 本公司之董事須對未能透過其他來源確定之 資產及負債之賬面值作出判斷、估計及假 設。所作出之估計及相關假設乃以過往經驗 及其他被視為相關之因素為基準。實際結果 可能與該等估計有異。

估計及相關假設乃以持續基準被審閱。倘對 會計估計之修訂僅影響進行修訂之期間,則 於該期間確認,或倘修訂會影響目前及未來 期間,則會於審閱及未來期間確認。

3. SIGNIFICANT ACCOUNTING POLICIES (CONTINUED)

Retirement benefit costs

Payments to defined contribution retirement benefit plans, statemanaged retirement benefit schemes and the Mandatory Provident Fund Scheme are charged as an expense when employees have rendered service entitling them to the contributions.

Non-current assets classified as held for sale

Non-current assets and disposal groups are classified as held for sale if their carrying amount will be recovered principally through sale transaction rather than through continuing use. This condition is regarded as met only when the sale is highly probable and the asset (disposal group) is available for immediate sale in its present condition.

Non-current assets (and disposal groups) classified as held for sale are measured at the lower of the assets' (disposal groups') previous carrying amount and fair value less costs to sell.

4. KEY SOURCES OF ESTIMATION UNCERTAINTY

In the application of the Group's accounting policies, which are described in note 3, the directors of the Company are required to make judgements, estimates and assumptions about the carrying amounts of assets and liabilities that are not readily apparent from other sources. The estimates and associated assumptions are based on historical experience and other factors that are considered to be relevant. Actual results may differ from these estimates.

The estimates and underlying assumptions are reviewed on an ongoing basis. Revisions to accounting estimates are recognised in the period in which the estimate is revised if the revision affects only that period, or in the period of the revision and future periods if the revision affects both current and future periods.

Notes to the Consolidated Financial Statements (For the year ended 31st December, 2010)

4. 不確定性估計之主要來源(續)

應用本集團會計政策之重要判斷

以下為董事於應用本集團會計政策過程中所 作出而對於財務報表確認之金額具有重大影 響之重要判斷(涉及估計者除外(見下文))。

呆壞賬準備

本集團及本公司呆壞賬準備政策以可收回性 評估、賬齡分析及管理層判斷為基礎。評估 該等應收賬款之最終變現能力需要進行大量 判斷,包括每位客戶及借款人之現時信譽及 過往收款歷史記錄。倘本集團客戶及借款人 財務狀況日趨惡化,削弱其付款能力,則須 提撥額外準備。

物業存貨之估值

物業存貨乃按成本及可變現淨值的較低者入 賬。估計的可變現淨值乃以估計的售價減估 計的銷售費用及估計的完工成本(如有)計 算,並根據最可靠的資料作出估計。

投資物業公允價值之估計

於報告期末,投資物業是按獨立專業評估師 之評估,以公允價值入賬。評估師於決定公 允價值時乃根據包含若干估計之估值方法進 行,管理層於信賴估值報告時已作出了判斷 及認同該估值方法乃反映市場現況。

4. KEY SOURCES OF ESTIMATION **UNCERTAINTY** (CONTINUED)

Critical judgements in applying the Group's accounting policies

The following are the critical judgements, apart from those involving estimations (see below), that the directors have made in the process of applying the entity's accounting policies and that have the most significant effect on the amounts recognised in financial statements.

Allowance for bad and doubtful debts

The policy for allowance for bad and doubtful debts of the Group and the Company is based on the evaluation of collectability and aging analysis of accounts and on management's judgment. A considerable amount of judgment is required in assessing the ultimate realisation of these receivables, including the current creditworthiness and the past collection history of each customer and borrower. If the financial positions of customers and borrowers of the Group were to deteriorate, resulting in an impairment of their ability to make payments, additional allowances may be required.

Valuation of inventories of properties

Inventories of properties are stated at the lower of the cost and net realisable value. The estimated net realisable value is estimated selling price less estimated selling expenses and estimated cost of completion (if any), which are estimated based on best available information.

Estimate of fair value of investment properties

At the end of the reporting period, investment properties are stated at fair value based on the valuation performed by independent professional valuers. In determining the fair value, the valuers have based on a method of valuation which involves certain estimates. In relying on the valuation report, the management has exercised their judgement and is satisfied that the assumptions used in valuation have reflected the current market conditions

Notes to the Consolidated Financial Statements (For the year ended 31st December, 2010)

4. 不確定性估計之主要來源(續)

物業、廠房及設備之估計可使用之 年期

於應用關於物業、廠房及設備折舊之會計政 策,管理層根據對物業、廠房及設備使用的 行業的經驗及參考相關的行業規範,而估 計不同種類的物業、廠房及設備的可使用之 年期。如因商業及科技環境的改變而導致物 業、廠房及設備之實際可使用之年期少於原 來估計的的可使用之年期,該差異將影響剩 餘期間的折舊費用。

税項

於二零一零年十二月三十一日,有關未動用 税項虧損之遞延税項資產4,348,000港元已被 確認,見附註45。由於無法預知未來可用作 扣減税項虧損及可扣減暫時差異的應課税溢 利,故無就餘下之税項虧損358,628,000港元 及其他可扣減暫時差異524,230,000港元確認 遞延税項資產。遞延税項資產之變現主要有 賴於是否有足夠未來溢利或將來可供利用之 應課税暫時差額而定。倘產生之未來實際溢 利乃少於預期溢利,重大遞延税項資產可能 會予以撥回,而該撥回會於其發生期間之收 益賬內確認。

4. KEY SOURCES OF ESTIMATION **UNCERTAINTY** (CONTINUED)

Estimated useful lives of property, plant and equipment

In applying the accounting policy on property, plant and equipment with respect to depreciation, management estimates the useful lives of various categories of property, plant and equipment according to the industrial experiences over the usage of property, plant and equipment and also by reference to the relevant industrial norm. If the actual useful lives of property, plant and equipment is less than the original estimate useful lives due to changes in commercial and technological environment, such difference will impact the depreciation charge for the remaining period.

Taxation

At 31st December, 2010, a deferred tax asset of HK\$4,348,000 in relation to unused tax losses has been recognised as set out in note 45. No deferred tax asset has been recognised on the remaining tax losses of HK\$358,628,000 and other deductible temporary differences of HK\$524,230,000 as it is not probable that taxable profit will be available against which the tax losses and deductible temporary differences can be utilised. The realisability of the deferred tax asset mainly depends on whether sufficient future profits or taxable temporary differences will be available in the future. In cases where the actual future profits generated are less than expected, a material reversal of deferred tax assets may arise, which would be recognised in the income statement for the period in which such a reversal takes place.

Notes to the Consolidated Financial Statements (For the year ended 31st December, 2010)

4. 不確定性估計之主要來源(續)

土地增值税

中國土地增值税乃就土地價值的增值數額(即 出售物業所得款項減包括出售費用、借貸成 本及所有物業發展開支在內的可扣減開支)按 介平30%至60%不等的遞增税率徵收。

本集團須支付中國的土地增值税。若干主要 城市之地方税務局已公佈有關執行的細節, 然而,本集團尚未與中國這些主要城市之地 方税務局落實土地增值税的計算及付款方 法。因此,須作出重大判斷以釐定土地增值 額及其相關税項。本集團根據管理層按其對 税務規則的理解作出的最佳估計,確定此等 土地增值税。最終税務結果可能與最初記錄 的金額不同,而有關差異將於有關執行細節 落實期間影響所得税撥備。

物業擁有權

於二零一零年十二月三十一日,於中國的一個 哥爾夫球場及待發展物業共值1,372,752,000 港元(二零零九年:1,378,666,000港元)之若 干土地使用權證已經屆滿。為更新土地使用 權證,須獲地方土地局授予建設用地使用批 文。本集團已向地方土地局呈交所需文件, 仍未獲准更新。更新申請之最終結果取決於 當地土地政策。若此項更新被否決,項目發 展計劃或需修訂。管理層已作出判斷(當中已 考慮到所得到的法律意見)並滿意本集團仍然 擁有哥爾夫球場及待發展物業之實益擁有權。

4. KEY SOURCES OF ESTIMATION **UNCERTAINTY** (CONTINUED)

Land appreciation tax

PRC land appreciation tax is levied at progressive rates ranging from 30% to 60% on the appreciation of land value, being the proceeds of sales of properties less deductible expenditures including sales charges, borrowing costs and all property development expenditures.

The Group is subject to land appreciation taxes in the PRC. The details of implementation have been announced by local tax bureaux in certain major cities, however, the Group has not finalised its LAT calculation and payments with local tax bureaux in those cities in PRC. Accordingly, significant judgments are required in determining the amount of land appreciation and its related taxes. The Group recognises these liabilities based on management's best estimates according to the understanding of the tax rules. Where the final tax outcome of these matters is different from the amounts that were initially recorded, such differences will impact the income tax provisions in the period in which such determination is made.

Ownership of properties

At 31st December, 2010, certain land use rights certificates of a golf course and properties for development of totaling HK\$1,372,752,000 (2009: HK\$1,378,666,000) in the PRC have expired. In order to renew the land use rights certificates, permit of Land Usage for Construction must be granted by the local land bureau. The Group has submitted the necessary documents to the local land bureau and the renewal has not been granted yet. The final outcome of the renewal application depends on the local land policies. If the renewal was rejected, amendment to the development plan may be required. The management has exercised their judgement, taking into consideration legal opinion obtained, and is satisfied that the Group still have the beneficial ownership of the golf course and properties for development.

Notes to the Consolidated Financial Statements (For the year ended 31st December, 2010)

5. 金融工具

5a. 金融工具之類別

5. FINANCIAL INSTRUMENTS

5a. Categories of financial instruments

| | | 本集團 本公司 | | \司 | |
|-------------|--|-----------------------|-----------|-----------|-----------|
| | | THE GROUP THE COMPANY | | | MPANY |
| | | 2010 | 2009 | 2010 | 2009 |
| | | 千港元 | 千港元 | 千港元 | 千港元 |
| | | HK\$'000 | HK\$'000 | HK\$'000 | HK\$'000 |
| | | | | | |
| 金融資產 | Financial assets | | | | |
| | | | | | |
| 可供出售投資 | Available-for-sale investments | 112,340 | 94,704 | _ | _ |
| 持作買賣投資 | Held-for-trading investments | 24,131 | 31,879 | _ | _ |
| 指定透過損益按公允價值 | Financial assets designated as at fair | | | | |
| 處理之金融資產 | value through profit or loss | 35,608 | _ | _ | _ |
| 貸款及應收賬款 | Loan and receivables | | | | |
| (包括銀行結存及現金、 | (including bank balances and cash, | | | | |
| 已抵押銀行存款) | and pledged bank deposits) | 4,617,135 | 4,111,913 | 7,429,209 | 7,566,246 |
| | | | | | |
| 金融負債 | Financial liabilities | | | | |
| | | | | | |
| 按攤銷成本計量之 | Financial liabilities measured at | | | | |
| 金融負債 | amortised cost | 4,190,526 | 5,227,459 | 65,906 | 45,428 |

5b. 財務風險管理目標及政策

本集團之主要金融工具包括可供出售投資、 持作買賣投資、聯營公司欠款、共同控制公 司欠款、非控股股東欠款、應收貸款、貿易 及其他應收賬款、已作抵押之銀行存款、銀 行結存及現金、貿易及其他應付賬款、附息 及免息借款、會藉債券及應付非控股股東股 息。該等金融工具詳情於各附註披露。下文 載列與該等金融工具有關之風險及如何降低 該等風險之政策。管理層管理及監控該等風 險,以確保及時和有效地採取適當之措施。

5b. Financial risk management objective and policies

The Group's major financial instruments include available-for-sale investments, held-for-trading investments, amounts due from associates, amounts due from jointly controlled entities, amounts due from noncontrolling shareholders, loans receivable, trade and other receivables, pledged bank deposits, bank balances and cash, trade and other payables, interest-bearing and interest-free borrowings, membership debentures, and dividend payable to non-controlling shareholders. Details of these financial instruments are disclosed in respective notes. The risks associated with these financial instruments and the policies on how to mitigate these risks are set out below. The management manages and monitors these exposures to ensure appropriate measures are implemented on a timely and effective manner.

Notes to the Consolidated Financial Statements (For the year ended 31st December, 2010)

5. 金融工具(續)

5b. 財務風險管理目標及政策(續)

市場風險

本集團業務承受主要為利率及外幣匯率浮 動、權益及衍生財務工具之其他價格變動之 財務風險(見下文)。

本集團承受之市場風險或其管理及計量風險 之方法並無改變。

(i) 利率風險管理

本集團之固定利率計息借款承受公允價值利 率變動風險。本集團之流動資金利率風險主 要涉及以浮動利率計息之借款。本集團仍然 會保持合理的浮息及定息借款組合, 並於有 需要時作出對沖可預見之利率風險。本集團 之銀行及其他借款之利率及歸還條款於附註 41披露。

利率敏感度

於各報告期末,倘利率增加/減少200基本點 而所有其他變數維持不變,則本集團溢利將 分別於截至二零一零年十二月三十一日止年 度及截至二零零九年十二月三十一日止年度 減少/增加約15,795,000港元及7,814,000港 元。

管理層認為,敏感度分析不能代表內在利率 風險,因為年末風險並不反映年度內的風險。

5. FINANCIAL INSTRUMENTS (CONTINUED)

5b. Financial risk management objective and policies (continued)

Market risk

The Group's activities expose primarily to the financial risks of changes in interest rates and foreign currency exchange rates and change in other prices of equity and derivative financial instruments (see below).

There has been no change to the Group's exposure to market risks or the manner in which it manages and measures the risk.

(i) Interest rate risk management

The Group is exposed to fair value interest rate risk through the impact of rate changes on fixed-rate borrowings. The Group's cash flow interest rate risk relates primarily to variable-rate borrowings. The Group will continue to maintain a reasonable mix of floating rate and fixed rate borrowings and take actions to hedge against any foreseeable interest rate exposure, if necessary. The interest rates and terms of repayment of bank and other borrowings of the Group are disclosed in note 41.

Interest rate sensitivity

At the end of the respective reporting periods, if interest rates increased/decreased by 200 basis points and all other variables were held constant, the Group's profit would decrease/increase by approximately HK\$15,795,000 and HK\$7,814,000 for the years ended 31st December, 2010 and 31st December, 2009 respectively.

In management's opinion, the sensitivity analysis is unrepresentative of the inherent interest rate risk as the year end exposure does not reflect the exposure during the year.

Notes to the Consolidated Financial Statements (For the year ended 31st December, 2010)

5. 金融工具(續)

5b. 財務風險管理目標及政策(續)

市場風險(續)

(ii) 外幣風險管理

外匯風險指來自金融工具之價值隨外幣匯率 變動而波動之風險。本集團之業務主要於中 國,當中並不包含香港地區,而本集團若干 銀行貸款以外匯列值(見附註41及42)。本集 **国**現時並無任何外匯對沖政策。然而,管理 層會密切監察相關外匯風險,並將在有需要 時考慮對沖重大外匯風險。

於各報告期末,本集團以人民幣(「人民幣」) 以外列值之貨幣資產及貨幣負債之賬面值如 下:

5. FINANCIAL INSTRUMENTS (CONTINUED)

5b. Financial risk management objective and policies (continued)

Market risk (continued)

(ii) Foreign currency risk management

Foreign currency risk is the risk that the value of a financial instrument will fluctuate because of changes in foreign exchange rates. The Group's operations are mainly in the PRC other than Hong Kong and certain bank loans of the Group are denominated in foreign currencies (see notes 41 and 42). The Group currently does not have a foreign currency hedging policy. However, the management monitors the related foreign exchange exposure closely and will consider hedging significant foreign currency exposure should the need arise.

The carrying amount of monetary assets and monetary liabilities that are denominated in a currency other than Renminbi ("RMB") at the end of the respective reporting periods are as follow:

| | | 本集團 | | 本公司 | |
|----|-----------------------|----------------------|-----------|----------|----------|
| | | THE GROUP THE COMPAN | | MPANY | |
| | | 2010 | 2009 | 2010 | 2009 |
| | | 千港元 | 千港元 | 千港元 | 千港元 |
| | | HK\$'000 | HK\$'000 | HK\$'000 | HK\$'000 |
| | | | | | |
| 資產 | Assets | | | | |
| 美元 | United States Dollars | 366,149 | 322,508 | 407 | 351 |
| 港元 | Hong Kong Dollars | 1,377,772 | 1,054,164 | 16,393 | 9,540 |
| | | | | | |
| 負債 | Liabilities | | | | |
| 美元 | United States Dollars | 9,315 | 3,420 | 228 | 318 |
| 港元 | Hong Kong Dollars | 550,633 | 1,123,981 | 2,298 | 5,477 |
| | | | | | |

Notes to the Consolidated Financial Statements (For the year ended 31st December, 2010)

5. 金融工具(續)

5b. 財務風險管理目標及政策(續)

市場風險(續)

(ii) 外幣風險管理(續)

外幣敏感度

本集團主要承受美國貨幣(「美元」)及香港貨 幣(「港元」)之風險。

下表詳細載列本集團就人民幣兑相關外幣敏 感度上升及下降5%之影響。敏感度分析包括 尚餘以外幣列值之貨幣項目及於年終以外幣 匯率5%之變動進行換算調整。敏感度分析包 括附息及免息借款以及銀行結存及現金。正 數表示當人民幣兑相關外幣表現強勁,則年 度溢利增加。倘人民幣兑相關外幣增加5%, 則本年度溢利增加(減少)如下:

5. FINANCIAL INSTRUMENTS (CONTINUED)

5b. Financial risk management objective and policies (continued)

Market risk (continued)

(ii) Foreign currency risk management (continued)

Foreign currency sensitivity

The Group mainly exposes to the currency of United States ("United States Dollars") and the currency of Hong Kong ("Hong Kong Dollars").

The following table details the Group's sensitivity to a 5% increase and decrease in the RMB against the relevant foreign currencies. The sensitivity analysis includes only outstanding foreign currency denominated monetary items and adjusts their translation at the year end for a 5% change in foreign currency rates. The sensitivity analysis includes interest-bearing and interest-free borrowings as well as bank balances and cash. A positive number indicates an increase in profit for the year where the RMB strengthens against the relevant currency. If there is 5% increase in RMB against the relevant foreign currencies, the increase (decrease) in the profit for the year is shown as below:

| | 本集 | [] | 本公司 | | |
|--------------|----------|----------|-------------|----------|--|
| | THE G | ROUP | THE COMPANY | | |
| | 2010 | 2009 | 2010 | 2009 | |
| | 千港元 | 千港元 | 千港元 | 千港元 | |
| | HK\$'000 | HK\$'000 | HK\$'000 | HK\$'000 | |
| | | | | | |
| the year | (17,842) | (15,954) | (9) | (2) | |
| | | | | | |
| n profit for | | | | | |
| | (41,357) | 3,491 | (705) | (203) | |
| | | | <u> </u> | | |

United States Dollars 美元 本年度溢利減少 Decrease in profit for 港元 Hong Kong Dollars 本年度溢利(減少)增加 (Decrease) increase in the year

管理層認為,敏感度分析不能代表內在外匯 風險,因為年末風險並不反映年度內的風險。

In management's opinion, the sensitivity analysis is unrepresentative of the inherent foreign exchange risk as the year end exposure does not reflect the exposure during the year.

Notes to the Consolidated Financial Statements (For the year ended 31st December, 2010)

5. 金融工具(續)

5b. 財務風險管理目標及政策(續)

市場風險(續)

(iii) 其他價格風險

本集團須承受股權投資所產生之股本證券價 格風險。管理層將監察價格變動,並於有需 要時採取適當行動。

股票價格敏感度分析

下列敏感度分析根據報告期末股票價格之風 險釐定。

倘股票價格高/低10%:

- 由於可供出售之股份公允價值變動, 因此本集團重估儲備將增加/減少 11,234,000港元(二零零九年:增加/減 少9,470,000港元)。
- 由於持作買賣投資公允價值變動,因此本 集團淨溢利將增加/減少2,413,000港元 (二零零九年:增加/減少3,188,000港 元)。

信貸風險

於二零一零年十二月三十一日,倘因相關人 十未能履行責任或由本公司及本集團提供之 財務擔保而導致本公司及本集團財務虧損, 則本公司及本集團須承受之最大信貸風險為 已於綜合財務狀況表列值之金融資產賬面值 及於附註49披露之或有負債額。為了將信貸 風險降至最低,本集團已實行監控措施,以 確保採取跟進措施收回逾期未付之債項。此 外,於各報告期末,本集團評估每項個別貿 易應收款、其他應收款及應收貸款之可收回 金額,以確保就不可收回金額所作出之減值 虧損已足夠。就本公司向銀行對附屬公司提 供之銀行信貸作出財務擔保,董事們認為由 於該等附屬公司之財務狀況良好,信貸風險 有限。同時管理層認為向銀行就物業買家獲 取之銀行信貸提供財務擔保的信貸風險亦有 限,原因是該等按揭貸款乃以物業作抵押, 而該等物業之市場價值高於擔保金額。就此 而言,本公司董事認為本集團之信貸風險已 大幅降低。

5. FINANCIAL INSTRUMENTS (CONTINUED)

5b. Financial risk management objective and policies *(continued)*

Market risk (continued)

(iii) Other price risk

The Group is exposed to equity security price risk arising from equity investments. The management will monitor the price movements and take appropriate actions when it is required.

Equity price sensitivity analysis

The sensitivity analyses below have been determined based on the exposure to equity price risks at the end of the reporting period.

If equity prices were 10% higher/lower:

- revaluation reserve would increase/decrease by HK\$11,234,000 (2009: increase/decrease by HK\$9,470,000) for the Group as a result of the changes in fair value of available-for-sale shares.
- net profit would increase/decrease by HK\$2,413,000 (2009: increase/decrease by HK\$3,188,000) for the Group as a result of the changes in fair value of held-for-trading investments.

Credit risk

As at 31st December, 2010, the Company's and the Group's maximum exposure to credit risk which will cause a financial loss to the Company and the Group due to failure to discharge an obligation by the counterparties or financial guarantees provided by the Company and the Group is represented by the carrying amount of the respective recognised financial assets as stated in the consolidated statement of financial position and the amount of contingent liabilities disclosed in note 49. In order to minimise the credit risk, the monitoring procedures are carried out to ensure that follow-up action is taken to recover overdue debts. In addition, the Group reviews the recoverable amount of each individual trade receivables, other receivables and loans receivable at the end of each reporting period to ensure that adequate impairment losses are made for irrecoverable amounts. With respect to financial guarantees provided to banks to secure the banking facilities granted to subsidiaries by the Company, the directors consider the credit risk is limited because the subsidiaries have strong financial positions. The management considers the credit risk exposure to financial guarantee provided to banks to secure the banking facilities granted to property purchasers is also limited because the facilities are secured by the properties and the market price of the properties is higher than the guaranteed amounts. In this regard, the directors of the Company consider that the Group's credit risk is significantly reduced.

Notes to the Consolidated Financial Statements (For the year ended 31st December, 2010)

5. 金融工具(續)

5b. 財務風險管理目標及政策(續)

信貸風險(續)

由於往來銀行均為由國際評級機構評為高信 貸評級之銀行,故流動資金之信貸風險有限。

本公司及本集團之信貸風險並無過份集中, 有關風險乃分散至多個合作方及客戶。

流動性風險

本集團監控及維持現金和現金等值項目在管 理層認為足夠的水平,為本集團之營運提供 資金及減輕資金浮動之影響。管理層控制銀 行借款之使用及確保遵守貸款之條款。

流動資金表

下表詳列本公司及本集團的非衍生金融負債 的剩餘合約期限。該表乃根據本集團於可被 要求償還金融負債的最早日期的金融負債未 貼現現金流量編製。該表包括利息及本金現 金流量。倘利息流量為浮息時,未貼現金額 源自於報告期末之利率曲線。

5. FINANCIAL INSTRUMENTS (CONTINUED)

5b. Financial risk management objective and policies (continued)

Credit risk (continued)

The credit risk on liquid funds is limited because the counterparties are banks with high credit ratings assigned by international credit-rating agencies.

The Company and the Group have no significant concentration of credit risk, with exposure spread over a number of counterparties and customers.

Liquidity risk

The Group monitors and maintains a level of cash and cash equivalents deemed adequate by the management to finance the Group's operations and mitigate the effects of fluctuations in cash flows. The management monitors the utilisation of bank borrowings and ensures compliance with loan covenants.

Liquidity tables

The following tables detail the Company's and the Group's remaining contractual maturity for its non-derivative financial liabilities. The tables have been drawn up based on the undiscounted cash flows of financial liabilities based on the earliest date on which the Group can be required to pay. The tables include both interest and principal cash flows. To the extent that interest flows are floating rate, the undiscounted amount is derived from interest rate curve at the end of the reporting period.

Notes to the Consolidated Financial Statements (For the year ended 31st December, 2010)

5. 金融工具(續)

5b. 財務風險管理目標及政策(續)

流動性風險(續)

流動資金表(續)

5. FINANCIAL INSTRUMENTS (CONTINUED)

5b. Financial risk management objective and policies (continued)

Liquidity risk (continued)

Liquidity tables (continued)

| | 加權平均利率 Weighted average interest rate 百分比 % | 於需要時 價運或 少於1個月 Repayable on demand or less than 1 month 千港元 HK\$'000 | 1至3個月 1-3 months 千港元 HK\$'000 | 3個月至1年 3 months to 1 year 干港元 HK\$'000 | 1至5年 1-5 years 干港元 HK\$'000 | 5年以上 5+ years 千港元 HK \$ '000 | 未貼現 現金流量總額 Total undiscounted cash flows 千港元 HK\$'000 | 於十二月 三十一日 之賬面值 Carrying amount at 31st December 千港元 HK\$'000 |
|--|--|--|--|--|--|--|--|--|
| 本集團 THE GROUP | | | | | | | | |
| 工 零-零年 非衍生財務負債 貿易及其他應付賬款 附息借款 一定息 附息借款 一浮息 免息借款 所務擔保合同 | 5.93% 3.18% — | 1,262,893 94,412 224,000 26,652 209,924 | - 34,149 60,284 - - | - 700,388 140,258 - - | - 1,381,663 299,798 - - | 123,529 100,986 - - | 1,262,893 2,334,141 825,326 26,652 209,924 | 1,262,893 2,195,469 705,512 26,652 |
| | | 1,817,881 | 94,433 | 840,646 | 1,681,461 | 224,515 | 4,658,936 | 4,190,526 |
| 二零零九年 非 衍生財務負債 貿易及其他應付賬款 應付非控股股東 股息 附息借款 一定息 附息借款 一浮息 内・浮息 免息借款 一深息 知息作款 所務擔保合同 | - - 5.24% 2.85% - - | 1,872,490 193 175,400 - 29,211 153,863 | - 206,019 - - - 206,019 | - 701,404 156,977 - - 858,381 | - 1,137,682 863,424 475 - 2,001,581 | - 147,727 169,659 - - 317,386 | 1,872,490 193 2,368,232 1,190,060 29,686 153,863 5,614,524 | 1,872,490 193 2,202,948 1,122,142 29,686 — |
| | | | | | | · · · · · · · · · · · · · · · · · · · | | |
| 本公司 THE COMPANY 二零一零年 非衍生財務負債 其他應付賬款 免息借款 財務擔保合同 Sinancial guarantee contracts | - | 10,722 55,184 1,649,540 | - - - | - - - | - - - | - - | 10,722 55,184 1,649,540 | 10,722 55,184 - 65,906 |
| | | 1,715,440 | _ | _ | | | 1,/15,440 | 05,900 |
| 工 零零九年 非 衍生財務負債 其他應付賬款 免息借款 財務擔保合同 2009 Non-derivative financial liabilities Other payables Interest-free borrowings Financial guarantee contracts | - | 8,499 36,929 1,608,392 | <u>-</u> | - - - | - - - | - - - | 8,499 36,929 1,608,392 | 8,499 36,929 <u>-</u> |
| | | 1,653,820 | - | - | - | - | 1,653,820 | 45,428 |

Notes to the Consolidated Financial Statements (For the year ended 31st December, 2010)

5. 金融工具(續)

5b. 財務風險管理目標及政策(續)

流動性風險(續)

對包含可按要求償還條款的銀行貸款包含於 以上的到期日分析的「於需要時或少於1個月」 的時間帶。於二零一零年十二月三十一日及 二零零九年十二月三十一日,該等銀行貸款 的未折現本金總額分別為122,141,000港元及 無。考慮到本集團的財務狀况,董事並不認 為銀行可能將會行使其酌情權,要求立即還 款。董事相信,該等銀行貸款將根據貸款協 議內的計劃還款日期在報告日四年後償還。 於該時候,本金及利息的總現金流出將達到 148.936.000港元。

上述包括之財務擔保合同之金額為倘擔保的 交易方索償,本集團或本公司根據安排需要 清償的全部擔保的最大金額。根據於報告期 末之預期,本集團或本公司認為很有可能根 據該安排,沒有金額將須支付。然而,此估 計視乎根據擔保,交易方索償的可能性而改 變,該改變為交易方持有被擔保的金融應收 款遭受信貸損失可能性的函數。

上述包括之非衍生金融負債之浮息工具之金 額,視乎倘浮息之改變與於報告期末釐定之 利率估計之差異而改變。

5. FINANCIAL INSTRUMENTS (CONTINUED)

5b. Financial risk management objective and policies (continued)

Liquidity risk (continued)

Bank loans with a repayment on demand clause are included in the "on demand or less than 1 month" time band in the above maturity analysis. As at 31st December, 2010 and 31st December, 2009, the aggregate undiscounted principal amounts of these bank loans amounted to HK\$122,141,000 and HK\$ nil respectively. Taking into account the Group's financial position, the directors do not believe that it is probable that the banks will exercise their discretionary rights to demand immediate repayment. The directors believe that such bank loans will be repaid four years after the reporting date in accordance with the scheduled repayment dates set out in the loan agreements. At that time, the aggregate principal and interest cash outflows will amount to HK\$148,936,000.

The amounts included above for financial guarantee contracts are the maximum amounts to the Group or the Company could be required to settle under the arrangement for the full guaranteed amount if that amount is claimed by the counterparty to the guarantee. Based on expectation at the end of the reporting period, the Group or the Company considers that it is more likely than not that no amount will be payable under the arrangement. However, this estimate is subject to change depending on the probability of the counterparty claiming under the guarantee which is a function of the likelihood that the financial receivables held by the counterparty which are guaranteed suffer credit losses.

The amounts included above for variable interest rate instruments for non-derivative financial liabilities are subject to change, if changes in variable interest rates differ to those estimates of interest rates determined at the end of the reporting period.

Notes to the Consolidated Financial Statements (For the year ended 31st December, 2010)

5. 金融工具(續)

5b. 財務風險管理目標及政策(續)

資本風險管理

本集團管理其資本,以確保本集團之實體將 可持續經營,並誘過優化債務及權益結餘為 股東帶來最大回報。

本集團之資本結構包括債務,其包括於附註 41及附註42披露之借款、於附註44披露之會 藉債券及本公司股東應佔權益,包括股本、 儲備及累計溢利。

本公司董事定時審閱資本結構。作為此審閱 之一環,本公司董事考慮資本成本及與各類 別資本相關之風險。本集團將根據董事之意 見於必要時诱過支付股息、發行新股及購回 股份以及新增債務或贖回現有債務而平衡其 整體資本結構。

由去年起,本集團之整體策略維持不變。

金融工具之公允價值

金融資產和金融負債之公允價值按下列而釐 定:

- (a) 有標準條款及條件及於活躍的流動市場交 易之金融資產及金融負債公允價值乃按所 報之市場買入價釐定;
- (b) 其他金融資產和金融負債之公允價值乃根 據普遍接受的定價模式,以現金流量貼現 分析按可觀察之當時市場交易之價格而釐 定;及
- (c) 衍生財務工具之公允價值乃根據有關交易 所所報之認股權證之市場報價釐定。

5. FINANCIAL INSTRUMENTS (CONTINUED)

5b. Financial risk management objective and policies (continued)

Capital risk management

The Group manages its capital to ensure that entities in the Group will be able to continue as a going concern while maximising the return to shareholders through the optimisation of the debt and equity balance.

The capital structure of the Group consists of debts, which includes the borrowings disclosed in notes 41 and 42, membership debentures disclosed in note 44 and equity attributable to owners of the Company, comprising share capital, reserves and retained earnings.

The directors of the Company review the capital structure periodically. As a part of this review, the directors of the Company considers the cost of capital and the risks associated with each class of capital. Based on recommendations of the directors, the Group will balance its overall capital structure through the payment of dividends, new share issues and share buy-backs as well as the issue of new debt or the redemption of existing debt, if necessary.

The Group's overall strategy remains unchanged from prior year.

Fair value of financial instruments

The fair value of financial assets and financial liabilities are determined as follows:

- (a) the fair value of financial assets and financial liabilities with standard terms and conditions and traded on active liquid markets are determined with reference to quoted market bid prices;
- (b) the fair value of other financial assets and financial liabilities are determined in accordance with generally accepted pricing models based on discounted cash flow analysis using prices from observable current market transactions; and
- (c) The fair value of derivative financial instrument is determined based on the quoted price of warrants available from the relevant stock exchange.

Notes to the Consolidated Financial Statements (For the year ended 31st December, 2010)

5. 金融工具(續)

5b. 財務風險管理目標及政策(續)

金融工具之公允價值(續)

於綜合財務狀況表確認之公允價值計量

下表提供首次確認後以公允價值計量之金融 工具之分析,該等金融工具根據公允價值可 觀察的程度,分為第一級至第三級:

- (a) 第一級公允價值計量來自於活躍市場中相 同金融資產或負債的報價(未經調整);
- (b) 第二級公允價值計量來自於除了包括於第 一級的資產或負債外的直接(即價格)或間 接(即來自於價格)之可觀察報價的輸入; 及
- (c) 第三級公允價值計量來自於並非根據可觀 察市場數據(非可觀察的輸入)的資產或負 债的輸入的估值技巧。

5. FINANCIAL INSTRUMENTS (CONTINUED)

5b. Financial risk management objective and policies (continued)

Fair value of financial instruments (continued)

Fair value measurements recognised in the consolidated statement of financial position

The following table provides an analysis of financial instruments that are measured subsequent to initial recognition at fair value, grouped into Levels 1 to 3 based on the degree to which the fair value is observable:

- (a) Level 1 fair value measurements are those derived from quoted prices (unadjusted) in active markets for identical assets or liabilities;
- (b) Level 2 fair value measurements are those derived from inputs other than guoted prices included within Level 1 that are observable for the asset or liability, either directly (i.e. as prices) or indirectly (i.e. derived from prices); and
- (c) Level 3 fair value measurements are those derived from valuation techniques that include inputs for the asset or liability that are not based on observable market data (unobservable inputs).

Notes to the Consolidated Financial Statements (For the year ended 31st December, 2010)

5. 金融工具(續)

5b. 財務風險管理目標及政策(續)

金融工具之公允價值(續)

於綜合財務狀況表確認之公允價值計量(續)

5. FINANCIAL INSTRUMENTS (CONTINUED)

5b. Financial risk management objective and policies (continued)

Fair value of financial instruments (continued)

Fair value measurements recognised in the consolidated **statement of financial position** (continued)

| | | 第一級 Level 1 千港元 HK\$'000 | 201 第二級 Level 2 千港元 HK\$'000 | 0 第三級 Level 3 千港元 HK\$'000 | 總計 Total 千港元 HK\$'000 |
|---|---|---|--|--|--|
| 金融資產 持作買賣投資 一於香港以外上市之 股本證券 一非上市債務證券 | Financial assets Held-for-trading investments – Equity securities listed outside Hong Kong – Unlisted debt securities | 16,201 - | - 5,527 | Ξ | 16,201 5,527 |
| | | 16,201 | 5,527 | _ | 21,728 |
| 可供出售投資 一於香港以外上市之 股本證券 一非上市債務證券 | Available-for-sale investments – Equity securities listed outside Hong Kong – Unlisted equity fund | 17,481 - | - 67,992 | = | 17,481 67,992 |
| | | 17,481 | 67,992 | _ | 85,473 |
| 指定透過損益按公允價值 處理之金融資產 -結構性存款 | Financial assets designated as at fair value through profit or loss – Structured deposit | - | 35,608 | _ | 35,608 |
| | | 第一級 Level 1 千港元 HK\$'000 | 200 第二級 Level 2 千港元 HK\$'000 | 9 第三級 Level 3 千港元 HK\$'000 | 總計 Total 千港元 HK\$'000 |
| 金融資產 持作買賣投資 一於香港以外上市之 股本證券 一非上市債務證券 | Financial assets Held-for-trading investments – Equity securities listed outside Hong Kong – Unlisted debt securities | 24,098 - | - 5,378 | Ī | 24,098 5,378 |
| | | 24,098 | 5,378 | _ | 29,476 |
| | <u> </u> | | | | |
| 可供出售投資 一於香港以外上市之 股本證券 一非上市債務證券 | Available-for-sale investments – Equity securities listed outside Hong Kong – Unlisted equity fund | 26,825 | 60,942 60,942 | - - | 26,825 60,942 87,767 |

Notes to the Consolidated Financial Statements (For the year ended 31st December, 2010)

5. 金融工具(續)

5b. 財務風險管理目標及政策(續)

金融工具之公允價值(續)

於綜合財務狀況表確認之公允價值計量(續)

於本年度內, 並沒有第一級及第二級之間的 調撥。

就分類為第二級之非上市債務證券及非上市 股本基金而言,其公允價值由相關的投資經 理提供。非上市股本基金以於報告期末之公 允價值計量。根據相關之協議,本集團可發 出一個不少於90個工作天之書面的贖回通知 要求投資經理以單位資產淨值贖回基金單位 及非上市股本基金之公允價值由相關之投資 經理提供。

包括於損益之本年度總收益或虧損,其中 7,915,000港元乃關於報告期末之持作買賣投 資。

包括於其他全面收益之3,251,000港元乃關於 報告期末持有之可供出售投資並呈報為「重估 儲備」變動(見附註40)。

5. FINANCIAL INSTRUMENTS (CONTINUED)

5b. Financial risk management objective and policies (continued)

Fair value of financial instruments (continued)

Fair value measurements recognised in the consolidated **statement of financial position** (continued)

There were no transfers between Level 1 and 2 in the current year.

For unlisted debt securities and unlisted equity fund classified as level 2, the fair values are provided by the relevant investment manager. The unlisted equity fund is measured at fair value at the end of the reporting period. Based on the relevant agreements, the Group can require the relevant investment manager to redeem the units at the net asset value per unit by giving a written redemption notice not less than 90 business days and the fair value of the unlisted equity fund is provided by the relevant investment manager.

Of the total gains or losses for the year included in profit or loss, HK\$7,915,000 related to held-for-trading investments at the end of the reporting period.

Included in other comprehensive income is an amount of HK\$3,251,000 related to available-for-sale investments held at the end of the reporting period and is reported as changes of "revaluation reserves". (see note 40)

Notes to the Consolidated Financial Statements (For the year ended 31st December, 2010)

6. 分部資料

本集團於本年度之收入主要來自在中華人民 共和國(「中國」)所經營之業務,當中並不 包含香港地區。本集團之基礎組織之釐定基 於四項主要業務:物業發展、物業投資、生 產、銷售及買賣水泥、熟料及建築物料及其 他營運(包括酒店及物業管理及高爾夫球場營 運)。同樣地,按匯報予本公司董事會就資源 分配及評估表現之本集團經營分部亦集中於 四項主要業務。

於回顧年度,本集團按經營分部之收入及業 績的分析如下:

銷售已竣工之物業 租金收入 銷售水泥、熟料及 建築物料 高爾夫球場營運收入 酒店及物業管理 收入

6. SEGMENTAL INFORMATION

The Group's revenue for the year was derived mainly from activities carried out and located in the People's Republic of China ("PRC") other than Hong Kong. The Group's basis of organisation is determined based on four main operations: property development, property investment, manufacture, sale and trading of cement, clinker and construction materials and other operations, that includes hotel and property management and golf course operation. Similarly, the Group's operating segments, reported to the Board of the Company for the purposes of resource allocation and performance assessment, also focused on the four main operations.

The following is an analysis of the Group's revenue and results by operating segments for the year under review:

| Sale of completed properties |
|-----------------------------------|
| Rental income |
| Sale of cement, clinker and |
| construction materials |
| Income from golf course operation |
| Income from hotel and property |
| management |

| 2010 | 2009 |
|-----------|-----------|
| 千港元 | 千港元 |
| HK\$'000 | HK\$'000 |
| | |
| 518,372 | 627,576 |
| 346,747 | 216,788 |
| | |
| 452,617 | 149,894 |
| 25,574 | 25,115 |
| | |
| 68,676 | 64,155 |
| | |
| 1,411,986 | 1,083,528 |
| | |

Notes to the Consolidated Financial Statements (For the year ended 31st December, 2010)

6. 分部資料(續)

本集團於本年度之收入及資產主要來自在中 國所經營之業務,當中並不包含香港地區。 本集團之收入及分部業績按應呈報分部分析 如下:

6. SEGMENTAL INFORMATION (CONTINUED)

The Group's revenue and assets for the year was derived mainly from activities carried out and located in the PRC other than Hong Kong. An analysis of the Group's revenue and segment results by reportable segment is as follows:

| | | 生產、銷售 | | |
|--------------|------------|--------------|------------|-------------|
| | | 及買賣水泥、 | | |
| | | 熟料及 | | |
| | | 建築物料 | | |
| | | Manufacture, | | |
| | | sale and | | |
| | | trading of | | |
| | | cement, | | |
| | 其他營運 | clinker and | 物業投資 | 物業發展 |
| 合計 | Other | construction | Property | Property |
| Consolidated | operations | materials | investment | development |
| 千港元 | 千港元 | 千港元 | 千港元 | 千港元 |
| HK\$'000 | HK\$'000 | HK\$'000 | HK\$'000 | HK\$'000 |
| | | | | |

| 截至二零一零年 | Consolidated income |
|----------|---------------------|
| 十二月三十一日止 | statement for |
| 年度之綜合收益賬 | the year ended |
| | 31st December, 2010 |

| 分部收入 對外銷售 | Segment revenue External sales | 518,372 | 346,747 | 452,617 | 94,250 | 1,411,986 |
|--------------------------------|--|---------|---------|---------|----------|------------------------|
| 業績 | Results | | | | | |
| 分部溢利(虧損) 其他收入及收益 未能分攤之企業 | Segment profit (loss) Other income and gains Unallocated corporate | 650,847 | 642,281 | 531,801 | (25,915) | 1,799,014 99,548 |
| 費用 融資成本 | expenses Finance costs | | | | | (96,306) (136,377) |
| 應佔聯營公司溢利 (虧損) 應佔共同控制 | Share of profit (loss) of associates Share of profit of jointly | (838) | 2,566 | _ | - | 1,728 |
| 公司溢利 | controlled entities | 150,539 | 113,882 | | 116 | 264,537 |
| 除税前溢利 税項 | Profit before tax Taxation | | | | _ | 1,932,144 (310,423) |
| 本年度溢利 | Profit for the year | | | | _ | 1,621,721 |

Notes to the Consolidated Financial Statements (For the year ended 31st December, 2010)

6. 分部資料(續)

6. SEGMENTAL INFORMATION (CONTINUED)

| 於二零一零年 十二月三十一日之 綜合財務狀況表 | Consolidated statement of financial position as at 31st December, 2010 | 物業發展 Property development 千港元 HK\$'000 | 物業投資 Property investment 千港元 HK\$'000 | 生產、銷售 及買賣水泥、 熟料及 建築物料 Manufacture, sale and trading of cement, clinker and construction materials 千港元 HK\$'000 | 其他營運 Other operations 千港元 HK\$'000 | 合計 Consolidated 千港元 HK\$'000 |
|---|---|--|---|--|--|--|
| 資產 分部資產 於聯營公司之權益 於共同控制公司之 權益 未能分攤之企業資產 | Assets Segment assets Interests in associates Interests in jointly controlled entities Unallocated corporate assets | 7,736,045 10,595 439,817 | 6,856,813 - 428,628 | 632,462 - - | 386,270 57 9,896 | 15,611,590 10,652 878,341 4,072,972 |
| 合併總資產 | Consolidated total assets | | | | | 20,573,555 |
| 負債 分部負債 未能分攤之企業 負債 | Liabilities Segment liabilities Unallocated corporate liabilities | 1,415,808 | 190,497 | 15,594 | 281,258 | 1,903,157 5,304,235 |
| 合併總負債 | Consolidated total liabilities | | | | | 7,207,392 |

Notes to the Consolidated Financial Statements (For the year ended 31st December, 2010)

6. 分部資料(續)

6. SEGMENTAL INFORMATION (CONTINUED)

| | | 工注 野口 | | |
|--------------|------------|--------------|------------|-------------|
| | | 及買賣水泥、 | | |
| | | 熟料及 | | |
| | | 建築物料 | | |
| | | Manufacture, | | |
| | | sale and | | |
| | | trading of | | |
| | | cement, | | |
| | 其他營運 | clinker and | 物業投資 | 物業發展 |
| 合計 | Other | construction | Property | Property |
| Consolidated | operations | materials | investment | development |
| 千港元 | 千港元 | 千港元 | 千港元 | 千港元 |
| HK\$'000 | HK\$'000 | HK\$'000 | HK\$'000 | HK\$'000 |

牛產、銷售

| 截至二零一零年 十二月三十一日 止年度之其他資料 | Other information for the year ended 31st December, 2010 | | | | | |
|---|---|-------------------|-----------------|-------------------|-----------------|-------------------|
| 包括於分部溢利或 虧損或分部資產 計量之金額: | Amounts included in the measure of segment profit or loss or segment assets: | | | | | |
| 非流動資產之增加 折舊及攤銷 出售及註銷物業、 廠房和設備之 | Addition to non-current assets Depreciation and amortisation Loss (gain) on disposal and write off of property, plant and | 459,401 64,603 | 67,117 4,647 | 125,754 12,445 | 13,182 8,035 | 665,454 89,730 |
| 虧損(收益) 已竣工物業存貨轉撥 至投資物業之 公允價值 | equipment Fair value gain on transfer of inventories of completed properties to investment | 3,348 | 401 | 6,302 | (518) | 9,533 |
| 收益 投資物業公允價值 | properties Increase in fair value of | _ | 7,211 | - | - | 7,211 |
| 之增加 已竣工物業存貨之 | investment properties Write-down inventories of | - | 386,824 | - | - | 386,824 |
| 減值撥備 呆壞賬撥回 | completed properties Reversal of (allowance for) bad | 30,517 | - | - | - | 30,517 |
| (準備) 持作買賣投資公允 | and doubtful debts Decrease in fair value of held-for- | 4,898 | 541 | 162 | (2,991) | 2,610 |
| 價值之減少 | trading investments | _ | _ | _ | 7,915 | 7,915 |
| 出售附屬公司之收益 出售一間聯營公司之 | Gain on disposal of subsidiaries Gain on disposal of | 536,469 | 77,196 | - | · – | 613,665 |
| 收益 場地動拆遷補償 | an associate Gain on site relocation | - | 12,297 | - | - | 12,297 |
| 收益 | compensation | - | - | 513,851 | - | 513,851 |

Notes to the Consolidated Financial Statements (For the year ended 31st December, 2010)

6. 分部資料(續)

6. SEGMENTAL INFORMATION (CONTINUED)

| | | 工庄人奶口 | | |
|--------------|------------|--------------|------------|-------------|
| | | 水泥、熟料 | | |
| | | 及建築物料 | | |
| | | Manufacture | | |
| | | and sale of | | |
| | | cement, | | |
| | 其他營運 | clinker and | 物業投資 | 物業發展 |
| 合計 | Other | construction | Property | Property |
| Consolidated | operations | materials | investment | development |
| 千港元 | 千港元 | 千港元 | 千港元 | 千港元 |
| HK\$'000 | HK\$'000 | HK\$'000 | HK\$'000 | HK\$'000 |

牛產及銷售

截至二零零九年 Consolidated income 十二月三十一日 statement for 止年度之綜合收益賬 the year ended 31st December, 2009

| 分部收入 | Segment revenue | | | | | |
|----------|----------------------------|---------|---------|---------|----------|-----------|
| 對外銷售 | External sales | 627,576 | 216,788 | 149,894 | 89,270 | 1,083,528 |
| | | | | | | |
| 業績 | Results | | | | | |
| 分部溢利(虧損) | Segment profit (loss) | 276,004 | 705,738 | 162,543 | (63,175) | 1,081,110 |
| 其他收入及收益 | Other income and gains | | | | | 118,260 |
| 未能分攤之企業 | Unallocated corporate | | | | | |
| 費用 | expenses | | | | | (46,629) |
| 衍生財務工具 | Change in fair value of | | | | | |
| 公允價值之 | derivative financial | | | | | |
| 變動 | instrument | | | | | 9,066 |
| 融資成本 | Finance costs | | | | | (84,837) |
| 應佔聯營公司溢利 | Share of profit (loss) of | | | | | |
| (虧損) | associates | 506 | (9,073) | - | 542 | (8,025) |
| 應佔共同控制 | Share of profit of jointly | | | | | |
| 公司溢利 | controlled entities | 233,165 | 63,443 | | 2,277 | 298,885 |
| 於 | Drafit hafara tay | | | | | 1 267 920 |
| 除税前溢利 | Profit before tax | | | | | 1,367,830 |
| 税項 | Taxation | | | | _ | (284,837) |
| 本年度溢利 | Profit for the year | | | | | 1,082,993 |

Notes to the Consolidated Financial Statements (For the year ended 31st December, 2010)

6. 分部資料(續)

負債

合併總負債

未能分攤之企業

6. SEGMENTAL INFORMATION (CONTINUED)

| | | 物業發展 Property development 千港元 HK\$'000 | 物業投資 Property investment 千港元 HK\$'000 | 生產及銷售 水泥、熟料 及建築物料 Manufacture and sale of cement, clinker and construction materials 千港元 HK\$'000 | 其他營運 Other operations 千港元 HK\$'000 | 合計 Consolidated 千港元 HK\$'000 |
|-------------------------------|--|--|---|---|--|--|
| 於二零零九年十二月 三十一日之 綜合財務狀況表 | Consolidated statement of financial position as at 31st December, 2009 | | | | | |
| 資產 | Assets | | | | | |
| 分部資產 | Segment assets | 6,823,683 | 6,083,267 | 778,053 | 350,796 | 14,035,799 |
| 於聯營公司之權益 於共同控制公司之 | Interests in associates Interests in jointly controlled | 9,705 | 231,432 | _ | 56 | 241,193 |
| 權益 | entities | 417,459 | 540,621 | _ | 12,688 | 970,768 |
| 未能分攤之企業資產 | Unallocated corporate assets | | | | | 3,737,273 |
| 合併總資產 | Consolidated total assets | | | | | 18,985,033 |
| 負債 | Liabilities | | | | | |
| 分部負債 | Segment liabilities | 1,527,504 | 187,220 | 5,246 | 203,635 | 1,923,605 |

應呈報分部的會計政策與於附註3所述的本集 團會計政策一致。分部溢利(虧損)指每個分 部賺取的利潤(產生的虧損),當中並無分攤 其他收入及收益、融資成本、應佔聯營公司 及共同控制公司溢利(虧損)及未能分攤之企 業費用。此乃匯報予管理層就資源分配及評 估表現為目的之計量。

liabilities

Unallocated corporate

Consolidated total liabilities

The accounting policies of the reportable segments are the same as the Group's accounting policies described in note 3. Segment profit (loss) represents the profit earned by (loss from) each segment without allocation of other income and gains, finance costs, share of profit (loss) of associates and jointly controlled entities and unallocated corporate expenses. This is the measure reported to the management for the purposes of resource allocation and performance assessment.

5,675,911

7,599,516

Notes to the Consolidated Financial Statements (For the year ended 31st December, 2010)

6. 分部資料(續)

6. SEGMENTAL INFORMATION (CONTINUED)

| | | 生產及銷售 | | |
|-------------|------------|--------------|------------|--------------|
| | | 水泥、熟料 | | |
| | | 及建築物料 | | |
| | | Manufacture | | |
| | | and sale of | | |
| | | cement, | | |
| 物業發展 | 物業投資 | clinker and | 其他營運 | |
| Property | Property | construction | Other | 合計 |
| development | investment | materials | operations | Consolidated |
| 千港元 | 千港元 | 千港元 | 千港元 | 千港元 |
| HK\$'000 | HK\$'000 | HK\$'000 | HK\$'000 | HK\$'000 |

| 対 By | 截至二零零九年 十二月三十一日 止年度之其他資料 | Other information for the year ended 31st December, 2009 | | | | | |
|---|--------------------------------|--|--------------------|-----------|----------|---------|-----------|
| 対 By | 虧損或分部資產 | measure of segment profit or | | | | | |
| 出售及註銷物業、 | 非流動資產之增加 | Addition to non-current assets | 505,656 | 1,060,746 | 117,580 | 3,557 | 1,687,539 |
| equipment 477 (3) - 44 51 已竣工物業存貨轉撥 Fair value gain on transfer of 至投資物業之 公允價值 properties to investment 收益 properties | 出售及註銷物業、 | Loss (gain) on disposal and write | 62,810 | 3,693 | 7,522 | 7,390 | 81,415 |
| 至投資物業之 inventories of completed 公允價值 properties to investment 收益 properties — 8,710 — 575,765 — 575,765 — 575,765 — 575,765 — 575,765 — 575,765 — 16,80 — 16, | | | 477 | (3) | _ | 44 | 518 |
| 投資物業公允價值 Increase in fair value of 之增加 investment properties — 575,765 — — 575,76 — 575,76 — — 575,76 — — 575,76 — — 575,76 — — 575,76 — — 575,76 — — 575,76 — — 575,76 — — — 575,76 — — — 16,80 — — — — — — 16,80 — — — — — — — 16,80 — — — — — — — — — — — 16,80 — — — — — — — — — — — — — — — — — — — | 至投資物業之 | inventories of completed | | | | | |
| 之増加investment properties-575,765575,765已竣工物業存貨之 減值撥備Write-down inventories of 減值撥備16,80916,809呆壞賬撥回 (準備)Reversal of (allowance for) bad (準備)4,968-1,033(3,737)2,26持作買賣投資公允 價值之增加 收購附屬公司 之折讓Increase in fair value of held- (實值之增加 文折讓9,2189,21收購附屬公司 之折讓Discount on acquisition of 支折讓156,451-156,45出售附屬公司之收益Gain on disposal of subsidiaries49,0917,93357,02 | 收益 | properties | _ | 8,710 | _ | - | 8,710 |
| 已竣工物業存貨之 Write-down inventories of 減值撥備 completed properties 16,809 - - - - 16,80 呆壞脹撥回 Reversal of (allowance for) bad (準備) and doubtful debts 4,968 - 1,033 (3,737) 2,26 持作買賣投資公允 Increase in fair value of held- 價值之增加 for-trading investments - - - - 9,218 9,21 收購附屬公司 Discount on acquisition of 之折讓 subsidiaries - - 156,451 - 156,45 出售附屬公司之收益 Gain on disposal of subsidiaries 49,091 - - 7,933 57,02 | 投資物業公允價值 | Increase in fair value of | | | | | |
| 減值撥備 completed properties 16,809 16,800 Reversal of (allowance for) bad (準備) and doubtful debts 4,968 - 1,033 (3,737) 2,266 持作買賣投資公允 Increase in fair value of held-價值之增加 for-trading investments 9,218 9,21 收購附屬公司 Discount on acquisition of 之折讓 subsidiaries 156,451 - 156,45 出售附屬公司之收益 Gain on disposal of subsidiaries 49,091 7,933 57,02 | | investment properties | - | 575,765 | - | - | 575,765 |
| Reversal of (allowance for) bad (準備) and doubtful debts 4,968 - 1,033 (3,737) 2,26 持作買賣投資公允 Increase in fair value of held- 價值之增加 for-trading investments 9,218 9,21 收購附屬公司 Discount on acquisition of 之折讓 subsidiaries 156,451 - 156,45 出售附屬公司之收益 Gain on disposal of subsidiaries 49,091 - 7,933 57,02 | | | | | | | |
| (準備) and doubtful debts 4,968 - 1,033 (3,737) 2,265 持作買賣投資公允 Increase in fair value of held-價值之增加 for-trading investments 9,218 9,21 收購附屬公司 Discount on acquisition of 之折讓 subsidiaries 156,451 - 156,45 出售附屬公司之收益 Gain on disposal of subsidiaries 49,091 7,933 57,02 | | | 16,809 | - | - | - | 16,809 |
| 持作買賣投資公允 Increase in fair value of held- 價值之增加 for-trading investments — — — 9,218 9,21 收購附屬公司 Discount on acquisition of 之折讓 subsidiaries — — 156,451 — 156,45 出售附屬公司之收益 Gain on disposal of subsidiaries 49,091 — — 7,933 57,02 | | · · · · · · · · · · · · · · · · · · · | | | | () | |
| 價值之增加 for-trading investments 9,218 9,218 收購附屬公司 Discount on acquisition of 之折讓 subsidiaries 156,451 - 156,45 出售附屬公司之收益 Gain on disposal of subsidiaries 49,091 - 7,933 57,02 | | | 4,968 | - | 1,033 | (3,737) | 2,264 |
| 收購附屬公司Discount on acquisition of之折讓subsidiaries156,451-156,45出售附屬公司之收益Gain on disposal of subsidiaries49,0917,93357,02 | | | | | | 0.310 | 0.240 |
| 之折讓 subsidiaries - - 156,451 - 156,45 出售附屬公司之收益 Gain on disposal of subsidiaries 49,091 - - 7,933 57,02 | | - | _ | _ | _ | 9,218 | 9,218 |
| 出售附屬公司之收益 Gain on disposal of subsidiaries 49,091 – 7,933 57,02 | | · · | | | 156 //51 | | 156 /51 |
| | | | 49 N91 | _ | 150,451 | 7 933 | |
| 市馬二坦物美發展 (Jain On disposal of interest in a | 出售一項物業發展 | Gain on disposal of interest in a | 4 5,051 | | | ,,555 | 31,024 |
| · | | · | 77,727 | _ | _ | _ | 77,727 |

Notes to the Consolidated Financial Statements (For the year ended 31st December, 2010)

6. 分部資料(續)

地區資料

本集團之業務位於中國。所有本集團對外客 戶產生之收入根據服務提供或貨品交付的位 置釐定。本集團非流動資產均位於中國。

主要客戶之資料

本集團未有與單一對外客戶交易之收入達本 集團年度收入10%或以上。

7. 其他收入及收益

股息收入 一非上市股份 一上市股份 銀行存款及應收賬款 利息收入 共同控制公司利息 收入 應收貸款利息收入 非流動免息應收賬款之 估算利息收入 指定透過損益按公允價值 處理之金融資產 之公允價值收益 補貼收入 其他收入

8. 出售附屬公司之收益

於截至二零一零年十二月三十一日止年度 內,本集團出售二間附屬公司之全部權益及 股東貸款予獨立第三者。其中一間附屬公司 於英屬維京群島成立,及其共同控制公司從 事物業發展。另一間附屬公司於英屬維京群 島成立,及其共同控制公司從事物業投資。

6. SEGMENTAL INFORMATION (CONTINUED)

Geographical information

The Group's operations are located in the PRC. All of the Group's revenue from external customers is determined based on the location at which the services were provided or the goods were delivered. The Group's non-current assets are located in the PRC.

Information about major customers

No revenue from transaction with single external customer is amounted to 10% or more of the Group's revenue for the year.

7. OTHER INCOME AND GAINS

| | 2010 | 2009 |
|---|----------|----------|
| | 千港元 | 千港元 |
| | HK\$'000 | HK\$'000 |
| | | |
| Dividend income | | |
| unlisted shares | 3,657 | 2,424 |
| listed shares | 172 | 299 |
| Interest income on bank deposits and | | |
| receivables | 38,419 | 31,172 |
| Interest income from jointly controlled | | |
| entities | 7,641 | 27,135 |
| Interest income from loans receivable | 4,657 | 27,070 |
| Imputed interest income on non- | | |
| current interest-free receivables | 628 | 1,204 |
| Fair value gain on financial assets | | |
| designated as at fair value through | | |
| profit or loss | 5,538 | - |
| Subsidy income | 18,383 | - |
| Other income | 20,453 | 28,956 |
| | | |
| | 99,548 | 118,260 |

8. GAIN ON DISPOSAL OF SUBSIDIARIES

During the year ended 31st December, 2010, the Group disposed of its entire interests in, and shareholder's loans to, two subsidiaries to independent third parties. One of the subsidiaries is established in the British Virgin Islands and its jointly controlled entity is engaged in property development. The other subsidiary is established in the British Virgin Islands and its jointly controlled entity is engaged in property investment.

8. 出售附屬公司之收益(續)

於截至二零零九年十二月三十一日止年度內,本集團出售若干於中國成立之附屬公司之全部權益及股東貸款。出售一間附屬公司予一間共同控制公司亦於附註51(h)披露。該等附屬公司從事物業發展業務。出售之詳情如下:

在出售當日,被出售之附屬公司資產淨值如下:

8. GAIN ON DISPOSAL OF SUBSIDIARIES (CONTINUED)

During the year ended 31st December, 2009, the Group disposed of its entire interests in and shareholder's loan to certain subsidiaries which are established in the PRC. A subsidiary was disposed of to a jointly controlled entity as disclosed in note 51(h). The subsidiaries are engaged in property development. Details of these disposals are as follows:

The net assets of the subsidiaries at the date of disposal were as follows:

2010

2009

| | | 千港元 HK\$′000 | 千港元 HK\$'000 |
|---|---|------------------------|--|
| 所出售資產淨值: 物業、機器及設備 待發展物業 於一間聯營公司之權益 於共同控制公司之權益 | Net assets disposed of: Property, plant and equipment Property for development Interest in an associate Interest in jointly controlled entities | - - - 350,389 | 605 144,768 446 12,657 |
| 發展中物業 一間共同控制公司 欠款 其他應收賬款、按金及 | Property under development Amount due from a jointly controlled entity Other receivables, deposits and | 15,623 | 83,752 205,756 |
| 預付款 銀行結存及現金 貿易及其他應付賬款 附息借款 免息借款 遞延税項負債 | prepayments Bank balances and cash Trade and other payables Interest-bearing borrowings Interest-free borrowings Deferred tax liabilities | - - - - | 4,147 52,571 (12,296) (85,228) (35,553) (3,977) |
| 匯兑浮動儲備分類至 | Exchange translation reserve | 366,012 | 367,648 |
| 損益 非控股權益 | reclassified to profit or loss Non-controlling interests | | 1,500 15,215 |
| 出售收益 | Gain on disposal | 366,012 613,665 | 384,363 57,024 |
| 出售所得淨額, 包括 | Net proceeds on disposals, comprising | 979,677 | 441,387 |
| - 現金代價 - 應付交易成本 | Cash considerationTransaction costs payable | 1,035,778 (56,101) | 441,387 _ |
| | , | 979,677 | 441,387 |
| 匯兑浮動儲備轉撥至 累計溢利(附註) | Exchange translation reserve transferred to retained earnings (<i>Note</i>) | 10,947 | 24,971 |
| 因出售產生之現金流入淨額: 現金代價 已出售之銀行結存及現金 | Net cash inflow arising on disposal: Cash consideration Bank balances and cash disposed of | 1,035,778 - | 441,387 (52,571) |
| | | 1,035,778 | 388,816 |

附註:因該等已出售附屬公司與本公司之功能貨幣 相同,於出售時,有關該等已出售附屬公司 之累計於匯兑浮動儲備之匯兑差異從匯兑浮 動儲備分類至累計溢利。 Note: Since the functional currencies of the disposed subsidiaries and the Company are the same, exchange differences accumulated in exchange translation reserve relating to the disposed subsidiaries are reclassified from exchange translation reserve to retained earnings at the time of disposal.

Notes to the Consolidated Financial Statements (For the year ended 31st December, 2010)

9. 出售一間聯營公司之收益

於截至二零一零年十二月三十一日止年度 內,本集團以271,003,000港元之現金代價, 出售其於一間聯營公司全部31.25%權益及股 東貸款(該聯營公司持有一間附屬公司80%之 權益),從而帶來的出售收益為12,297,000港 元。該等聯營公司從事物業投資(附註54)。

10. 場地動拆遷補償收益

於二零零九年十一月二十七日,本集團與上 海市政府訂立一份關於收回由一間非全資附 屬公司持有的土地使用權之場地動拆遷補償 合同。於二零零九年十二月三十一日,這分 類為待售資產及負債並於附註37(d)披露。於 截至二零一零年十二月三十一日止年度內, 本集團已完成該需要之動拆遷。該補償為本 集團帶來的收益為513,851,000港元,於截 至二零一零年十二月三十一日止年度,就場 地動拆遷而言,本公司股東應佔税後溢利為 192,617,000港元。

11. 收購附屬公司之折讓

於二零零九年五月二十一日,本集團以總代 價200,000,000港元(包括轉讓股東借款)從 上海聯合水泥股份有限公司(「上聯股份」)收 購上聯水泥集團有限公司(「上聯水泥」)全 部已發行股本。上聯水泥持有兩間附屬公司 之全部註冊資本及一間非全資附屬公司。本 公司的一位董事亦是上聯股份之董事。上聯 水泥及其附屬公司之主要業務為水泥和熟料 生產及銷售。由於收購而產生之收購折讓為 156,451,000港元。收購後,上聯水泥其中一 間附屬公司簽訂了一份場地拆遷補償協議。 場地拆遷補償之詳情於附註37(d)披露。

9. GAIN ON DISPOSAL OF AN ASSOCIATE

During the year ended 31st December, 2010, the Group disposed of all of its 31.25% interest in and shareholder's loan to an associate that holds 80% equity in a subsidiary for a cash consideration of HK\$271,003,000, resulting in a gain on disposal of HK\$12,297,000. The associates are engaged in property investment (note 54).

10. GAIN ON SITE RELOCATION COMPENSATION

On 27th November, 2009, the Group entered into a site relocation compensation agreement with Shanghai Municipal Government for land resumption in respect of land use right which was held by a non wholly-owned subsidiary. This was disclosed as assets and liabilities classified as held for sale as at 31st December, 2009 as set out in note 37(d). During the year ended 31st December, 2010, the Group had completed the required relocation. The compensation resulted in a gain of HK\$513,851,000 to the Group. Profit after tax attributable to the owners of the Company in respect of site relocation amounted to HK\$192,617,000 for the year ended 31st December, 2010.

11. DISCOUNT ON ACQUISITION OF SUBSIDIARIES

On 21st May, 2009, the Group acquired, from Shanghai Allied Cement Limited ("SAC"), the entire issued share capital of Shanghai Allied Cement Holdings Limited ("SACHL") including assignment of shareholders' loans for a total consideration of HK\$200,000,000, which held the entire registered capital of two subsidiaries and a nonwholly owned subsidiary. A director of the Company is also a director of SAC. The principal businesses of SACHL and its subsidiaries are the manufacture and sale of cement and clinker. The amount of discount on acquisition arising as a result of the acquisition was HK\$156,451,000. Subsequent to the acquisition, one of the subsidiaries of SACHL has entered into a site demolition compensation agreement. Details of the site demolition compensation are disclosed in note 37(d).

Notes to the Consolidated Financial Statements (For the year ended 31st December, 2010)

11. 收購附屬公司之折讓(續)

11. DISCOUNT ON ACQUISITION OF SUBSIDIARIES

在交易中被收購的資產淨值如下:

The net assets acquired in the transaction are as follows:

| 非控股權益 收購附屬公司之折讓 Non-controlling interests 以購附屬公司之折讓 Discount on acquisition of subsidiaries 総代價・支付方式: 現金 Total consideration, satisfied by: Cash Discount on acquisition: | | | 合併前被 收購公司之 賬面金額 Acquiree's carrying amount before combination 千港元 HK\$'000 | 公允價值調整 Fair value adjustments 千港元 HK\$'000 | 公允價值 Fair value 千港元 HK\$′000 |
|---|--------------------|--|--|--|---|
| 程賃款 rights 16,637 88,949 105,586 已竣工物業存貨 Inventories of completed properties 1,333 2,817 4,150 其他存貨 Other inventories 50,728 79 50,807 貿易及其他應收賬款 Trade and other receivables, deposits 按金及預付款 and prepayments 236,258 - 236,258 預繳稅項 Prepaid tax 159 - 159 銀行結存及現金 Bank balances and cash 71,944 - 71,944 貿易及其他應付賬款 Trade and other payables (106,623) 24 (106,593) 銀行借款 Bank borrowings (171,795) - (171,795) か (171,795) か (171,795) か (171,795) か (171,795) か (171,795) か (18,817) か (18,817) が | 物業、廠房及設備 | Property, plant and equipment | 461,571 | (32,802) | 428,769 |
| 已竣工物業存貨 其他存貨 日水中行貨 日本的資料 Inventories of completed properties (Other inventories) 1,333 50,728 2,817 79 4,150 50,807 貿易及其他應收賬款 按金及預付款 銀行額存及現金 日繳稅項 同場及其他應付賬款 銀行結存及現金 日本的人財子 銀行借款 日本的人財子 (Deferred taxation) 236,258 236,258 236,258 236,258 236,258 236,258 236,258 236,258 24 24 24 24 25,29 24 24 25,29 26,29 26,29 26,29 26,29 27,29 27,29 28,29 | | The state of the s | | | |
| 其他存貨 Other inventories 50,728 79 50,807 貿易及其他應收賬款、 Trade and other receivables, deposits 按金及預付款 and prepayments 236,258 — 236,258 預繳稅項 Prepaid tax 159 — 159 组份结合及现金 Bank balances and cash 71,944 — 71,944 (106,599) 銀行借款 Bank borrowings (106,623) 24 (106,599) 银行借款 Bank borrowings (171,795) — (171,795) — (171,795) 免息借款 Interest-free borrowings (3,750) — (3,750) 底付集團款項 Amounts due to the Group (18,817) — (18,817) — (18,817) — (18,817) — (18,817) — (18,817) — (18,817) — (18,817) — (18,617) — (1 | | | | | |
| 関易及其他應收賬款 | | | | | |
| 按金及預付款 預繳稅項 and prepayments 236,258 — 236,258 預繳稅項 Prepaid tax 159 — 159 銀行結存及現金 Bank balances and cash 71,944 — 71,944 貿易及其他應付賬款 Trade and other payables (106,623) 24 (106,559) 銀行借款 Bank borrowings (171,795) — (171,795) 免息借款 Interest-free borrowings (3,750) — (3,750) — 應代轉集團款項 Amounts due to the Group (18,817) — (18,817) — (18,817) — (18,817) — (18,817) — (198,077) (42,184) 非控股權益 Non-controlling interests (27,423) (14,761) (42,184) (198,077) (156,451) (198,077) (156,451) (200,000) — 總代價,支付方式: Total consideration, satisfied by: 200,000 — 200,000 總代價,支付方式: Total consideration, satisfied by: 200,000 — 200,000 上總代價,支付方式: Total consideration, satisfied by: — 200,000 — 大學社會 Cash Cash consideration paid <td></td> <td></td> <td>50,728</td> <td>/9</td> <td>50,807</td> | | | 50,728 | /9 | 50,807 |
| 預繳税項 Prepaid tax 159 - 159 銀行結存及現金 Bank balances and cash 71,944 - 71,944 で 71,944 | | • | 226.250 | | 226 250 |
| 銀行結存及現金 Bank balances and cash 71,944 - 71,944 (106,599) | | | • | _ | |
| 関易及其他應付賬款 Trade and other payables (106,623) 24 (106,599) 銀行借款 Bank borrowings (171,795) - (171,795) 免息借款 Interest-free borrowings (3,750) - (3,750) 應付集團款項 Amounts due to the Group (18,817) - (18,817) 遞延税項負債 Deferred taxation (27,423) (14,761) (42,184) (42,184) (19,8077) (| | • | | _ | |
| 銀行借款 Bank borrowings (171,795) - (171,795) 免息借款 Interest-free borrowings (3,750) - (3,750) 應付集團款項 Amounts due to the Group (18,817) - (18,817) 逐延税項負債 Deferred taxation (27,423) (14,761) (42,184) | | | | | |
| 免息借款 Interest-free borrowings (3,750) - (3,750) 施付集團款項 Amounts due to the Group (18,817) - (18,817) 振延税項負債 Deferred taxation (27,423) (14,761) (42,184) (42,184) (14,761) (42,184) (14,761) (42,184) (19,077) (1 | | | | | |
| 應付集團款項 Amounts due to the Group (18,817) — | | <u> </u> | | _ | |
| 遞延税項負債 Deferred taxation (27,423) (14,761) (42,184) \$\frac{198,077}{\text{w 購附屬公司之折讓}}\$ Non-controlling interests \text{vight bis piscount on acquisition of subsidiaries}} (198,077) w w w w w w w w w | | | | _ | |
| 非控股權益 Non-controlling interests (198,077) 收購附屬公司之折讓 Discount on acquisition of subsidiaries (156,451) 200,000 | | · | | (14,761) | (42,184) |
| 中購附屬公司之折譲 Discount on acquisition of subsidiaries (156,451) 200,000 総代價・支付方式: Total consideration, satisfied by: 現金 Cash 200,000 因收購產生之現金流出淨額: Net cash outflow arising on acquisition: こ付現金代價 Cash consideration paid (200,000) | | | 510,222 | 44,306 | 554,528 |
| 中購附屬公司之折譲 Discount on acquisition of subsidiaries (156,451) 200,000 総代價・支付方式: Total consideration, satisfied by: 現金 Cash 200,000 因收購產生之現金流出淨額: Net cash outflow arising on acquisition: こ付現金代價 Cash consideration paid (200,000) | II 12-00 He V | | | | (400.000) |
| 總代價,支付方式: Total consideration, satisfied by: Qash Cash 200,000 200,00 | | | | | |
| 總代價,支付方式: Total consideration, satisfied by: Quo,000 Cash 200,000 Consideration paid Quo,000 Cash 200,000 Quo,000 Quo | 収購附 <i>屬公可</i> 之折議 | Discount on acquisition of subsidiaries | | - | (156,451) |
| 現金Cash200,000因收購產生之現金流出淨額:Net cash outflow arising on acquisition: 已付現金代價Cash consideration paid (200,000) | | | | = | 200,000 |
| 已付現金代價 Cash consideration paid (200,000) | | | | = | 200,000 |
| | 已付現金代價 | Cash consideration paid | | | (200,000) 71,944 |
| (128,056 | | | | | (128,056) |

Notes to the Consolidated Financial Statements (For the year ended 31st December, 2010)

11. 收購附屬公司之折讓(續)

物業、廠房及設備及土地使用權之預付租賃 款於收購日之公允價值乃由與本集團無任何 關係的獨立及專業評估師一普敦國際評估有 限公司於當日進行評估。物業、廠房及設備 之評估主要基於折舊重置成本法,該評估法 考慮該等被評估之資產根據類似資產現時之 市場價格,並計入已計提之折舊之重新生產 或重置之成本,並且參考市場法。土地使用 權之預付租賃款之公允價值主要基於直接比 較法,該評估法參考當地之可比較之交易。

本集團管理層預期中國之房地產發展將繼續 增長,以及建築物料之需求因中國經濟長遠 的增長前景而持續強勁。本集團管理層並且 相信這是一個良好的機會去收購上聯股份之 水泥業務。

上聯水泥及其附屬公司從收購日到二零零九 年期末為本集團貢獻1,315,000港元溢利。

倘收購已於二零零九一月一日完成,則本集 團於二零零九年間總收入應為1,425,014,000 港元及二零零九年度溢利應為994,608,000港 元。上述備考資料僅供參考,並非表示收購 若於二零零九年一月一日完成,本集團實際 可取得之收益及經營業績,亦非用作預測日 後業績。

11. DISCOUNT ON ACQUISITION OF SUBSIDIARIES

The fair value of the property, plant and equipment and prepaid lease payments on land use rights at the date of acquisition have been arrived at on the basis of a valuation carried out on that date by Norton Appraisals Limited, a firm of independent and qualified professional valuers not connected with the Group. The valuation of property, plant and equipment was principally based on the depreciated replacement cost approach by considering the costs to reproduce or replace in new condition the assets appraised in accordance with the current market prices for similar assets, with allowance for accrued depreciation and also make reference to the market approach. The fair value of prepaid lease payments on land use rights was principally based on direct comparison approach by making reference to comparable transactions as available in the locality.

The management of the Group expects that property development in the PRC will continue to grow and the demand for construction materials will remain strong based on the long term growth prospects of the PRC economy. The management of the Group also believes that it is a good opportunity to acquire the cement business from SAC.

SACHL and its subsidiaries contributed HK\$1,315,000 to the Group's profit for the period between the date of acquisition and the end of 2009.

If the acquisition had been completed on 1st January, 2009, total group revenue for the year of 2009 would have been HK\$1,425,014,000, and profit for the year of 2009 would have been HK\$994,608,000. The pro forma information is for illustration purposes only and is not necessarily an indication of revenue and results of operations of the Group that actually would have been achieved had the acquisition been completed on 1st January, 2009, nor is it intended to be a projection of future results.

Notes to the Consolidated Financial Statements (For the year ended 31st December, 2010)

12.融資成本

12. FINANCE COSTS

| | | 2010 | 2009 |
|---------------------|--|----------|----------|
| | | 千港元 | 千港元 |
| | | HK\$'000 | HK\$'000 |
| | | | |
| 利息付予: | Interest on: | | |
| 銀行貸款 | Bank loans | 159,117 | 115,094 |
| 其他貸款 | Other loans | 700 | 894 |
| 非流動免息借款之 | Imputed interest expenses on non- | | |
| 估算利息費用 | current interest-free borrowings | 2,094 | 4,853 |
| | | | |
| | | 161,911 | 120,841 |
| | | | |
| <i>減:</i> 資本化於發展中物業 | Less: amount capitalised on properties | | |
| 金額 | under development | (25,534) | (36,004) |
| | | | |
| | | 136,377 | 84,837 |

於本年度內已資本化之借款成本來自一般借 款,其計算方法是以合資格資產之支出按資 本化率4.97%(二零零九年:4.41%)計算。

Borrowing costs capitalised during the year arose on the general borrowing pool and are calculated by applying a capitalisation rate of 4.97% (2009: 4.41%) to expenditure on qualifying assets.

13. 税項

13.TAXATION

| | | 2010 千港元 HK\$′000 | 2009 千港元 HK\$'000 |
|--|---|-------------------------|-------------------------|
| 支出包括: | The charge comprises: | | |
| 中國企業所得税及土地增值税 一本年度撥備 一過往年度不足撥備 | PRC Enterprise Income Tax and LAT – current year provision – under provision in prior years | 263,878 4,843 | 159,621 7,177 |
| \(\text{\tint{\text{\tint{\text{\tin}\text{\tex{\tex | Deferred to v (note 45) | 268,721 | 166,798 |
| 遞延税項(<i>附註45)</i> | Deferred tax <i>(note 45)</i> | 310,423 | 284,837 |

Notes to the Consolidated Financial Statements (For the year ended 31st December, 2010)

13. 税項(續)

於香港經營之集團公司於該兩年度內並無任 何應課稅溢利,故並無就香港利得稅作出撥 備。中國企業所得税按其附屬公司適用税 率計算提撥。根據適用於外商投資企業的稅 法,一間附屬公司有權免繳從首個經營獲利 年度即二零零七年開始兩年的中國企業所得 税及於其後三年享有50%的中國企業所得税 减免。根據於二零零七年三月十六日頒佈之 中國企業所得税法,該附屬公司能夠繼續享 有該税務優惠及經考慮該等税務獎勵後,本 年度之中國企業所得税已作出提撥。

按照財政部及國家税務總局之聯合通知財税 【2008】1號,自二零零八年一月一日以來, 於中國成立之附屬公司所產生溢利分派予非 居民投資者之股息須繳納中國企業所得税並 根據中國企業所得税法第3及27條關於外國投 資企業及外國企業及其實施細則第91條關於 外國投資企業及外國企業由中國實體預扣。 未分派盈利之遞延税項支出15,521,000港元 及16,548,000港元已分別記入截至二零一零 年十二月三十一日止年度及截至二零零九年 十二月三十一日止年度之綜合收益賬內。

13.TAXATION (CONTINUED)

No provision for Hong Kong Profits Tax has been made as the group companies operating in Hong Kong do not have any assessable profit for both years. The PRC Enterprise Income Tax is calculated at the rates applicable to respective subsidiaries. In accordance with the tax legislations applicable to foreign investment enterprises, a subsidiary is entitled to exemptions from the PRC Enterprise Income Tax for the two years commencing from the first profit-making year of operation in 2007 and thereafter, entitled to a 50% relief from the PRC Enterprise Income Tax for the following three years. The subsidiary can continue to entitle such tax concession according to the Law of the PRC on Enterprise Income Tax promulgated on 16th March, 2007 and the charge of PRC Enterprise Income Tax for the year has been provided for after taking these tax incentive into account.

According to a joint circular of the Ministry of Finance and State Administration of Taxation - Cai Shui 2008 No. 1, dividend distributed out of the profits generated by its subsidiaries incorporated in the PRC to "non-residential" investors since 1st January, 2008 shall be subject to PRC Enterprise Income Tax and which held by the PRC entity pursuant to Articles 3 and 27 of the Income Tax Law Concerning Foreign Investment Enterprises and Foreign Enterprises and Article 91 of the Detailed Rules for the Implementation of the Income Tax Law for Enterprises with Foreign Investment Enterprises and Foreign Enterprises. Deferred tax charge of HK\$15,521,000 and HK\$16,548,000 on the undistributed earnings has been recognised in the consolidated income statement for the year ended 31st December, 2010 and 31st December, 2009 respectively.

Notes to the Consolidated Financial Statements (For the year ended 31st December, 2010)

13. 税項(續)

如下:

本年度税項支出與綜合收益賬內溢利之對照

13.TAXATION (CONTINUED)

The tax charge for the year can be reconciled to the profit per the consolidated income statement as follows:

| | | 2010 千港元 HK\$′000 | 2009 千港元 HK\$′000 |
|------------------------------|--|-------------------------|-------------------------|
| | | 1110 000 | 111(\$ 000 |
| 除税前溢利 | Profit before taxation | 1,932,144 | 1,367,830 |
| | - | | |
| 按國內所得稅稅率25%計算之稅項 (二零零九年:25%) | Tax at the domestic income tax rate of 25% (2009: 25%) | 483,036 | 341,958 |
| 應佔聯營公司及共同控制公司 | Tax effect of share of profit of | 403,030 | 541,550 |
| 溢利之税項 | associates and jointly controlled | | |
| 影響 | entities | (66,566) | (72,715) |
| 於釐定應課稅溢利時不可扣稅開支之 | Tax effect of expenses not deductible | | |
| 税項影響 | for tax purpose | 25,701 | 19,656 |
| 於釐定應課税溢利時毋須課税收入之 税項影響 | Tax effect of income not taxable for | (156,626) | (78,925) |
| | tax purpose Tax effect of tax losses and other | (150,020) | (76,923) |
| 可扣減暫時差異之 | deductible temporary differences | | |
| 税項影響 | not recognised | 33,234 | 30,984 |
| 動用過往未確認税項虧損及 | Tax effect of utilisation of taxes losses | | |
| 其他可扣減暫時 | and other deductible temporary | | |
| 差異之税項 | differences previously not | | |
| 影響 | recognised | (12,568) | (36,692) |
| 授予一間中國附屬公司之 | Effect on tax exemption granted to a | (4.610) | |
| 税項豁免之影響 未分派盈利之 | PRC subsidiary Withholding tax on undistributed | (4,610) | _ |
| 預提稅 | earnings | 15,521 | 16,548 |
| 土地增值税之影響 | Effect on land appreciation tax | (10,799) | 56,883 |
| 過往年度不足撥備 | Under provision in prior years | 4,843 | 7,177 |
| 其他 | Others | (743) | (37) |
| | | | |
| 本年度税項支出 | Tax charge for the year | 310,423 | 284,837 |

本集團所使用之國內稅率乃本集團主要經營 地點之税率(即中國企業所得税税率)。

The domestic tax rate (which is PRC Enterprise Income Tax rate) in the jurisdiction where the operation of the Group is substantially based is used.

14. 本年度溢利

14. PROFIT FOR THE YEAR

| | | 2010 千港元 HK\$′000 | 2009 千港元 HK\$'000 |
|---|--|-------------------------|-------------------------|
| 本年度溢利 已扣除(加入): | Profit for the year has been arrived at after charging (crediting): | | |
| 物業、廠房及設備 折舊 <i>減:</i> 資本化於發展中 | Depreciation of property, plant and equipment Less: amount capitalised on properties | 34,780 | 22,305 |
| 物業金額 | under development | (1,580) | (1,892) |
| ₩ ΔΨ . | Americation of | 33,200 | 20,413 |
| 攤銷: 待發展物業 | Amortisation of: Properties for development | 53,991 | 58,957 |
| 土地使用權之預付 租賃款 | Prepaid lease payments on land use rights | 2,539 | 2,045 |
| 折舊和攤銷總額 | Total depreciation and amortisation | 89,730 | 81,415 |
| 核數師酬金 | Auditor's remuneration | 3,977 | 3,644 |
| 存貨之成本作費用 處理 名為其 4 ※ 選集 田 2 | Cost of inventories recognised as an expenses | 604,818 | 436,510 |
| 包含於其他營運費用之 | Exchange loss included in other operating expenses (Note a) | 28,287 | _ |
| 包含於其他營運費用之 城鎮土地使用稅 | Urban land use tax included in other operating expenses | 26,035 | 21,224 |
| 出售及註銷物業、廠房及設備之 虧損 | Loss on disposal and write-off property, plant and equipment | 9,533 | 518 |
| 關於土地及樓宇之 營業租賃費用 員工費用(包括董事酬金) | Operating lease charges in respect of land and buildings Staff costs (including directors' | 3,101 | 3,610 |
| <i>(附註b)</i> - 薪金及其他費用 - 退休福利費用 | emoluments) (Note b) – Salaries and other costs – Retirement benefits costs | 96,151 10,894 | 69,120 8,024 |
| 應佔聯營公司税項(已包括在應佔聯營公司 溢利(虧損)內) | Share of tax of associates (included in share of profit (loss) of associates) | 1,819 | (1,411) |
| 應佔共同控制公司税項(已包括在 應佔共同控制公司 溢利內) | Share of tax of jointly controlled entities (included in share of profit of jointly controlled entities) | 325,499 | 290,288 |
| 從投資物業收取之 租金收入 減:於年內產生租金收入之 投資物業的 | Gross rental income from investment properties Less: direct operating expenses from investment properties | (346,747) | (216,788) |
| 直接營運 費用 | that generated rental income during the year | 94,873 | 53,167 |
| | | (251,874) | (163,621) |

附註:

- (a) 匯兑損失主要指由港元及美元的銀行結存及用作抵押之銀行存款換算成本集團之功能貨幣人民幣時(於截至二零一零年十二月三十一日止年度內,人民幣相對港元及美元出現升值),所產生之淨匯兑損失。
- (b) 員工費用並不包括如綜合財務報表附註15及附 註51(b)所披露的管理費分攤予若干董事及非本 公司之董事或員工之管理層人員。

Notes:

- (a) Exchange loss mainly represented the net foreign exchange loss on translation of bank balances and pledged bank deposits denominated in Hong Kong dollars and United States dollars into the Group's functional currency Renminbi, which had appreciated against Hong Kong dollars and United States dollars during the year ended 31st December, 2010.
- (b) The staff costs have excluded the apportionment of management fee as disclosed in note 15 and note 51(b) to the consolidated financial statements for certain directors as well as management personnel who are not directors or staff of the Company.

15. 董事酬金

15. DIRECTORS' EMOLUMENTS

已付或應付予十四位(二零零九年:十五位) 董事之酬金如下:

The emoluments paid or payable to each of the fourteen (2009: fifteen) directors were as follows:

| 胡愛民 Hu Aimin 7 1,417 | 1,424 3,010 2,088 4,316 3,027 1,689 1,572 4,744 10 80 |
|--|---|
| 鄭鑄輝 Francis J. Chẳng Chu Fai 10 70 - - 金惠志 Jin Hui Zhi 7 50 - - 魏華生 Ngai Wah Sang 10 90 - - 楊麗琛 Lisa Yang Lai Sum 10 70 - - 徐溯經 Xu Su Jing 3 20 - - | 57 100 80 23 |
| 127 14,539 7,007 547 | 22,220 |
| 2009 | |
| 展業績有關 基外に 新金及 之獎金 計劃供款 其他福利 Performance Retirement 董事袍金 Salaries related benefits Directors' and other incentive scheme fee benefits payments contributions 千港元 千港元 千港元 千港元 千港元 千港元 HK\$'000 HK\$'000 HK\$'000 (附註a) (Note a) | 總計 Total 千港元 HK\$'000 |
| 李成偉 Patrick Lee Seng Wei 10 1,015 - 26 黃清海(附註c) Ng Qing Hai (Note c) 10 624 - 24 馬申 Ma Sun 10 2,774 - 243 勞素祐 Edwin Lo King Yau 10 711 405 32 杜燦生(附註d) Tao Tsan Sang (Note d) 2 182 - 13 李志剛 Li Chi Kong 8 540 225 27 Yasushi Ichikawa 8 316 - - - 李成輝 Lee Seng Hui 10 2,370 - 19 宋增彬 Song Zengbin 10 2,000 - - - 東書智 Moses Cheng Mo Chi 10 - - - - Kazunori Okimoto Kazunori Okimoto 3 - - - - 鄭壽輝 Francis J. Chang Chu Fai 10 70 - - - 佛鄉經 Xu Su Jing 10 70 - - - 佛鄉經 Xu Su Jing 10 70 | 1,051 658 3,027 1,158 197 800 324 2,399 2,010 10 3 80 100 80 80 |

Notes to the Consolidated Financial Statements (For the year ended 31st December, 2010)

15. 董事酬金(續)

附註:

- (a) 金額指於本年內支付給相關董事之去年實際獎 金。二零一零年之獎金尚未決定。
- (b) 於二零一一年一月二十八日,本公司與本公司 之董事總經理李成偉先生(「李先生」)(繼李先 生自二零一零年六月十八日起退任公司之主要 股東聯合地產(香港)有限公司之執行董事, 並投放時間全職處理本公司之業務後)訂立了 一份僱傭合約,據此李先生有權收取(i)月薪 173,000港元(除本公司提供彼於上海的住所 外);(ii)根據李先生及本公司業績之表現而發 放之酌情花紅;及(iii)就該年度於十二月支付第 十三個月薪金。李先生之薪酬乃參考當時市場 環境狀況並根據李先生在本公司之表現及貢獻 而釐定。
- (c) 於二零零九年九月十六日,本公司與黃清海先 生(「黃先生」)訂立了一份僱傭合約,據此(i)繼 本公司於二零零九年九月十六日收購上聯水泥 後,黃先生被借調至上聯水泥擔任行政總裁; 及(ii)黃先生有權收取(a)月薪138,736港元(包 括收取本集團於香港及中國之所有薪金及津 貼);(b)根據黃先生及本公司業績之表現而發 放之酌情花紅;及(c)就該年度於十二月支付第 十三個月薪金。黃先生之薪酬乃參考當時市場 環境狀況並根據黃先生在本公司之表現及貢獻 而釐定。
- (d) 因杜燦生先生之委任於二零零九年期間生效, 披露於以上之二零零九年酬金為整體酬金之部 份,而獲委任為董事前的酬金為1,100,460港 元。

於年底後,從二零一一年一月一日起,每位 獨立非執行董事,即鄭鑄輝先生、金惠志先 生、魏華生先生及楊麗琛女士之服務費較二 零一零年上調10%。

15. DIRECTORS' EMOLUMENTS (CONTINUED)

Notes:

- (a) The amounts represented the actual bonus of the preceding year paid to respective directors during the year. The bonus of the year 2010 has yet to be decided.
- (b) On 28th January, 2011, an employment contract was entered into between the Company and Mr. Patrick Lee Seng Wei ("Mr. Lee"), the Managing Director of the Company, subsequent to his retirement as an executive director of Allied Properties (H.K.) Limited (a substantial shareholder of the Company) and devotion of his time on a full time basis on the Company with retrospective effect from 18th June, 2010, pursuant to which Mr. Lee is entitled to receive (i) a monthly salary of HK\$173,000 (other than the Company's provision of accommodation to him in Shanghai); (ii) a discretionary bonus which is based on the performance of both Mr. Lee and the Company; and (iii) a thirteen-month salary payment that is made each December in respect of that year. The remuneration of Mr. Lee was determined with reference to the prevailing market conditions and based on the performance and contribution of Mr. Lee in the Company.
- (c) On 16th September, 2009, an employment contract was entered into between Mr. Ng Qing Hai ("Mr. Ng") and the Company, pursuant to which (i) Mr. Ng was seconded to SACHL as chief executive subsequent to the Company's acquisition of SACHL on 16th September, 2009; and (ii) Mr. Ng is entitled to receive (a) a monthly salary of HK\$138,736 (inclusive of all salaries and allowances to be received with the Group in Hong Kong and the PRC); (b) a discretionary bonus which is based on the performance of both Mr. Ng and the Company; and (c) a thirteen-month salary payment that is made each December in respect of that year. The remuneration of Mr. Ng was determined with reference to the prevailing market conditions and based on the performance and contribution of Mr. Ng in the Company.
- (d) As Mr. Tao Tsan Sang's appointment takes effect in 2009, his emoluments shown above for the year 2009 is a lump sum portion and the emoluments prior to his director's appointment is HK\$1,100,460.

Subsequent to the year end date, the service fee of each of the Independent Non-Executive Directors, namely Mr. Francis J. Chang Chu Fai, Mr. Jin Hui Zhi, Mr. Ngai Wah Sang and Ms. Lisa Yang Lai Sum, was increased by 10% with effect from 1st January, 2011 as compared with 2010.

Notes to the Consolidated Financial Statements (For the year ended 31st December, 2010)

15. 董事酬金(續)

若干本公司董事從一家擁有本公司重大權益 之公司或其全資附屬公司收取酬金。該公司 向本集團提供管理服務, 並向本集團就該等 董事及其他並非本公司董事之管理層人員及 員工所提供服務收取費用,該費用已包括在 附註51(b)所披露之管理費中。

上述之管理費乃按管理層人員於本集團事務 所付出之時間計算,並可分配至上述董事。 總分配金額為5,686,000港元(二零零九年: 3,341,000港元),並已包括在上表內。

16. 僱員酬金

本集團五位最高酬金人士包括四位(二零零九 年:四位)本公司董事,其酬金已包括於上述 附註15中。其餘一位(二零零九年:一位)人 士之酬金如下:

薪金及其他福利 與業績有關之 獎金 退休福利計劃 供款

15. DIRECTORS' EMOLUMENTS (CONTINUED)

Certain directors of the Company received remuneration from a company, or a wholly owned subsidiary of such company which has significant beneficial interests in the Company. Such company provided management services to the Group and charged the Group a fee, which has been included in management fee as disclosed in note 51(b), for services provided by those directors as well as other management personnel who were not directors and staff of the Company.

The above-mentioned management fee is calculated by reference to the time devoted by the management personnel on the affairs of the Group and can be apportioned to the directors mentioned above. The total of such apportioned amounts, which has been included in the above table, is HK\$5,686,000 (2009: HK\$3,341,000).

16. EMPLOYEES' EMOLUMENTS

Of the five individuals with the highest emoluments in the Group, four (2009: four) were directors of the Company whose emoluments are included in note 15 above. The emoluments of the remaining one (2009: one) individuals were as follows:

Salaries and other benefits Performance related incentive payments Retirement benefits scheme contributions

| 2010 | 2009 |
|----------|----------|
| 千港元 | 千港元 |
| HK\$'000 | HK\$'000 |
| 2,040 | 1,879 |
| 2,500 | _ |
| | |
| 102 | 100 |
| | |
| 4,642 | 1,979 |
| | |

Notes to the Consolidated Financial Statements (For the year ended 31st December, 2010)

16. 僱員酬金(續)

16. EMPLOYEES' EMOLUMENTS (CONTINUED)

其酬金之分佈如下:

Their emoluments were within the following bands:

2010

2010

2009

2009

1,500,001港元-2,000,000港元 4,500,001港元-5,000,000港元

HK\$1,500,001 to HK\$2,000,000 HK\$4,500,001 to HK\$5,000,000

本集團之薪酬政策按現行市場薪酬水平及各 相關集團公司及個別僱員之表現釐定。於這 兩年內,本集團並無支付任何酬金予該五名 最高薪之人士作為鼓勵彼等加入本集團之報 酬。

The remuneration policies of the Group are based on the prevailing remuneration level in the market and the performance of respective group companies and individual employees. During both years, no emoluments were paid by the Group to the five highest paid individuals as an inducement to join or upon joining the Group.

17. 股息

17. DIVIDEND

| | | 千港元 | 干港元 |
|---------------|-----------------------------------|----------|----------|
| | | HK\$'000 | HK\$'000 |
| | | | |
| 於年度內確認分派之 | Dividend recognised as | | |
| 股息: | distributions during the year: | | |
| 已付股息為每股7港仙 | Final dividend paid of HK7 cents | | |
| (二零零九年:每股3港仙) | (2009: HK3 cents) per share | 105,474 | 45,203 |
| | | | |
| 建議末期股息為每股10港仙 | Final dividend proposed of HK10 | | |
| (二零零九年:每股7港仙) | cents (2009: HK7 cents) per share | 150,677 | 105,474 |

董事會建議派發截至二零一零年十二月 三十一日止財政年度之末期股息每股10港仙 (二零零九年:每股7港仙)。惟末期股息須待 股東於本公司應屆股東週年大會上批准。

The final dividend of HK10 cents (2009: HK7 cents) per share in respect of the financial year ended 31st December, 2010 has been proposed by the Board of Directors and is subject to approval by the shareholders at the forthcoming annual general meeting of the Company.

Notes to the Consolidated Financial Statements (For the year ended 31st December, 2010)

18. 每股盈利

本公司股東應佔之每股基本及攤薄盈利乃按 下列數據計算:

18. EARNINGS PER SHARE

The calculation of the basic and diluted earnings per share attributable to the owners of the Company is based on the following:

| | | 2010 | 2009 |
|------------------|--------------------------------------|-----------|-----------|
| | | 千港元 | 千港元 |
| | | HK\$'000 | HK\$'000 |
| 盈利 | Earnings | | |
| 用以計算每股基本及攤薄盈利之溢利 | Earnings for the purposes of basic | | |
| (本公司股東應佔本年度溢利) | and diluted earnings per share | | |
| | (profit for the year attributable to | | |
| | owners of the Company) | 1,432,455 | 1,067,379 |
| | | | |
| | | 2010 | 2009 |
| | | 千港元 | 千港元 |
| | | ′000 | ′000 |
| 股數 | Number of shares | | |
| 用以計算每股基本及攤薄盈利之 | Weighted average number of | | |
| 普通股加權平均數 | ordinary shares for the purposes | | |
| | of basic and diluted earnings per | | |
| | share | 1,506,769 | 1,506,751 |

截至二零一零年十二月三十一日止年度,並 沒有呈列每股攤薄盈利,因為於截至二零一 零年十二月三十一日止年度內並沒有潛在的 普通股。

截至二零零九年十二月三十一日止年度,計 算二零零九年十二月三十一日止年度之每股 攤薄盈利並未考慮本公司尚餘認股權證之行 使,因該認股權證之行使價高於市場每股之 平均價格。所有認股權證已於二零零九年到 期。

No diluted earnings per share has been presented for the year ended 31st December, 2010 as there were no outstanding potential ordinary shares during the year ended 31st December, 2010.

The computation of diluted earnings per share for the year ended 31st December, 2009 does not assume the exercise of the Company's outstanding warrants as the exercise price was higher than the average market price per share for the year ended 31st December, 2009. All the warrants were expired in 2009.

19. 物業、廠房及設備 19. PROPERTY, PLANT AND EQUIPMENT

| | | 在中國持有之 中期租約 土地及樓宇 Land and buildings in the PRC on medium- term lease 千港元 HK\$'000 | 中期租約之 高爾夫球場 Golf course on medium- term lease 千港元 HK\$'000 | 在建工程 Construction in progress 千港元 HK\$'000 | 廠房及機器 Plant and machinery 千港元 HK\$*000 | 裝修、傢俬 及設備 Leasehold improvements, furniture, fixtures and equipment 千港元 HK\$'000 | 汽車 Motor vehicles 千港元 HK\$'000 | 總計 Total 千港元 HK \$ '000 |
|---|---|---|--|--|--|--|---|--|
| 本集團 | THE GROUP | | | | | | | |
| 成本值 於二零零九年一月一日 購置 從收購附屬公司時購入 分類為待售資產 出售及註銷 於出售附屬公司時撇除 | COST At 1st January, 2009 Additions Acquired on acquisition of subsidiaries Reclassified as assets held for sale Disposals and write-off Eliminated on disposal of subsidiaries | 51,498 89,080 178,558 (87,902) - | 70,196 - - - (590) | 13,148 5,112 9,388 - - - | 1,358 235,928 (116,655) – | 23,598 17,462 1,001 (2,619) (533) (1,061) | 23,768 3,259 3,894 (656) (1,595) (615) | 182,208 116,271 428,769 (207,832) (2,718) (1,676) |
| 於二零零九年 十二月三十一日 | At 31st December, 2009 | 231,234 | 69,606 | 27,648 | 120,631 | 37,848 | 28,055 | 515,022 |
| 匯 選 | Exchange adjustments Additions Transfer from investment properties Reclassification Reclassified as assets held for sale Disposals and write-off | 9,189 25,651 33,132 - (954) (9,450) | 7,891 - - - (4,911) - | 641 97,217 - (10,427) - - | 4,304 1,684 - 924 - | 1,877 14,410 - 9,503 (2,314) (1,139) | 1,168 14,420 - - (247) (5,093) | 25,070 153,382 33,132 - (8,426) (15,682) |
| 於二零一零年 十二月三十一日 | At 31st December, 2010 | 288,802 | 72,586 | 115,079 | 127,543 | 60,185 | 38,303 | 702,498 |
| 折舊 於二零零九年一月一日 本年度計提 分類為待售資產 於出售及註銷時撤除 於出售附屬公司時撤除 | DEPRECIATION At 1st January, 2009 Provided for the year Reclassified as assets held for sale Eliminated on disposals and write-off Eliminated on disposal of subsidiaries | 750 4,711 (1,969) – | 3,279 5,181 (3,804) (18) | - - - - | - 4,552 (2,642) - - | 10,996 4,143 (2,171) (482) (721) | 13,204 3,718 (691) (1,376) (350) | 28,229 22,305 (11,277) (1,876) (1,071) |
| 於二零零九年 十二月三十一日 | At 31st December, 2009 | 3,492 | 4,638 | | 1,910 | 11,765 | 14,505 | 36,310 |
| 匯兑調整 本年度計提 分類為待售資產 於出售及註銷時撇除 | Exchange adjustments Provided for the year Reclassified as assets held for sale Eliminated on disposals and write-off | 380 6,987 (586) (345) | 718 5,160 (3,847) | - - - | 84 7,212 - - | 619 9,882 (1,253) (684) | 582 5,539 (246) (3,219) | 2,383 34,780 (5,932) (4,248) |
| 於二零一零年 十二月三十一日 | At 31st December, 2010 | 9,928 | 6,669 | | 9,206 | 20,329 | 17,161 | 63,293 |
| 賬面值 於二零一零年 十二月三十一日 | CARRYING VALUES At 31st December, 2010 | 278,874 | 65,917 | 115,079 | 118,337 | 39,856 | 21,142 | 639,205 |
| 於二零零九年 十二月三十一日 | At 31st December, 2009 | 227,742 | 64,968 | 27,648 | 118,721 | 26,083 | 13,550 | 478,712 |

Notes to the Consolidated Financial Statements (For the year ended 31st December, 2010)

19. 物業、廠房及設備(續) 19. PROPERTY, PLANT AND EQUIPMENT (CONTINUED)

| | | 裝修、傢俬 及設備 Leasehold improvements, | 汽 | |
|---|---------------------------------------|--|-----------------|-----------------|
| | | furniture, | 汽車 Mater | ∽ |
| | | fixtures and | Motor | 總計 |
| | | equipment | vehicles | Total -⊤:#= |
| | | 千港元 HK\$'000 | 千港元 HK\$′000 | 千港元 HK\$′000 |
| 本公司 | THE COMPANY | | | |
| 成本值 | COST | | | |
| 於二零零九年一月一日 | At 1st January, 2009 | 19,673 | 5,679 | 25,352 |
| 購置 | Additions | 1,096 | 1,195 | 2,291 |
| 出售及註銷 | Disposals and write-off | (103) | - | (103) |
| 四日次社和 | Disposais and Witte on | | | (103) |
| 於二零零九年十二月三十一日 | At 31st December, 2009 | 20,666 | 6,874 | 27,540 |
| 正 正 注 正 注 正 注 正 二 二 二 二 二 二 二 二 二 二 二 二 二 | Exchange adjustments | 729 | 243 | 972 |
| 購置 | Additions | 8,617 | 2,619 | 11,236 |
| 出售及註銷 | Disposals and write-off | 0,017 | (1,011) | (1,011) |
| 四日久吐射 | Disposais and write on | | (1,011) | (1,011) |
| 於二零一零年十二月三十一日 | At 31st December, 2010 | 30,012 | 8,725 | 38,737 |
| 折舊 | DEPRECIATION | | | |
| 於二零零九年一月一日 | At 1st January, 2009 | 15,916 | 4,754 | 20,670 |
| 年度計提 | Provided for the year | 201 | 398 | 599 |
| 於出售及註銷時撇除 | Eliminated on disposals and write-off | (103) | _ | (103) |
| | | | | |
| 於二零零九年十二月三十一日 | At 31st December, 2009 | 16,014 | 5,152 | 21,166 |
| 匯兑調整 | Exchange adjustments | 565 | 182 | 747 |
| 本年度計提 | Provided for the year | 219 | 1,021 | 1,240 |
| 於出售及註銷時撇除 | Eliminated on disposals and write-off | | (856) | (856) |
| 於二零一零年十二月三十一日 | At 31st December, 2010 | 16,798 | 5,499 | 22,297 |
| 賬面值 | CARRYING VALUES | | | |
| 於二零一零年十二月三十一日 | At 31st December, 2010 | 13,214 | 3,226 | 16,440 |
| W ## K C C | | | 4 | |
| 於二零零九年十二月三十一日 | At 31st December, 2009 | 4,652 | 1,722 | 6,374 |

20. 投資物業

20. INVESTMENT PROPERTIES

本集團

| | | THE GROUP | |
|---------------|--|-------------|-----------|
| | | 2010 | 2009 |
| | | 千港元 | 千港元 |
| | | HK\$'000 | HK\$'000 |
| | | | |
| 公允價值 | FAIR VALUE | | |
| 於一月一日 | At 1st January | 6,004,810 | 4,352,200 |
| 匯兑調整 | Exchange adjustments | 221,469 | _ |
| 購置 | Additions | 62,714 | 1,060,405 |
| 從已竣工物業存貨 | Transferred from inventories of | | |
| 轉入 | completed properties | 19,242 | 43,495 |
| 轉撥至物業、廠房及 | Transferred to property, plant and | | |
| 設備 | equipment | (33,132) | _ |
| 出售 | Disposals | (17,798) | (35,765) |
| 已竣工物業存貨轉撥 | Fair value gain on transfer of | | |
| 至投資物業之 | inventories of completed properties | | |
| 公允價值收益 | to investment properties | 7,211 | 8,710 |
| 確認於收益賬之公允價值增加 | Net increase in fair value recognised in | , | , |
| 淨額 | the income statement | 386,824 | 575,765 |
| | | <u> </u> | <u> </u> |
| 於十二月三十一日 | At 31st December | 6,651,340 | 6,004,810 |
| ~\\ | , 10 5 150 5 650501 | 2,23.173.10 | 5,501,010 |

本集團之投資物業於轉撥日、二零一零年 十二月三十一日及二零零九年十二月三十一 日之公允價值乃由與本集團無任何關係的獨 立專業評估師一普敦國際評估有限公司於當 日進行估值。普敦國際評估有限公司擁有合 適的資格。該估值主要基於投資法,計入現 行租金及日後的租賃回報收入潛力。就目前 空置的物業而言,估值乃按每一個物業權益 的一般租約條款及參考直接比較法,基於假 定合理市場租金的市值。就從已竣工物業存 貨轉撥至投資物業之物業而言,估值乃基於 直接比較法。

所有投資物業位於中國,並按其租約分析如 下:

The fair value of the Group's investment properties at the date of transfer, 31st December, 2010 and 31st December, 2009 have been arrived at on the basis of a valuation carried out on that date by Norton Appraisals Limited, a firm of independent and qualified professional valuers not connected with the Group. The valuation was principally based on investment approach by taking into account the current rents passing and the reversionary income potential of tenancies. For the properties which are currently vacant, the valuation was based on each of the property interests by capitalisation of the hypothetical and reasonable market rents with a typical lease term and also make reference to the direct comparison approach. For the properties which were transferred from inventories of completed properties to investment properties, the valuation was based on direct comparison approach.

Investment properties are all located in the PRC and comprise properties held under:

| | 本集 團 | | | |
|-------------------|-------------|-----------|--|--|
| | THE G | THE GROUP | | |
| | 2010 | 2009 | | |
| | 千港元 | 千港元 | | |
| | HK\$'000 | HK\$'000 | | |
| | | | | |
| ong lease | 3,193,600 | 2,701,600 | | |
| ledium-term lease | 3,457,740 | 3,303,210 | | |
| | | | | |
| | 6,651,340 | 6,004,810 | | |
| | | | | |

長期租約 中期租約 Lo M

Notes to the Consolidated Financial Statements (For the year ended 31st December, 2010)

21. 待發展物業 21. PROPERTIES FOR DEVELOPMENT

| | | 本集團 | |
|---|--|-----------|-----------|
| | | THE G | ROUP |
| | | 2010 | 2009 |
| | | 千港元 | 千港元 |
| | | HK\$'000 | HK\$'000 |
| | | | |
| 於中國之物業,按成本值 | PROPERTIES IN THE PRC, AT COST | | |
| 於一月一日之結餘 | Balance at 1st January | 3,502,250 | 3,657,323 |
| 匯兑調整 | Exchange adjustments | 62,280 | _ |
| 購置 | Additions | 410,993 | 374,617 |
| 轉撥至發展中物業 | Transferred to inventories of properties | | |
| 存貨 | under development | (12,446) | (368,354) |
| 分類為待售資產 | Reclassified as assets held for sale | (20,564) | (11,500) |
| 於出售附屬公司時撇除 | Elimination on disposal of subsidiaries | - | (149,836) |
| | | | |
| 於十二月三十一日之結餘 | Balance at 31st December | 3,942,513 | 3,502,250 |
| 2(1)3 = 1 (1) = 122 | | -,- | |
| 攤銷及減值 | AMORTISATION AND IMPAIRMENT | | |
| 於一月一日之結餘 | Balance at 1st January | 300,415 | 268,779 |
| 進 兑調整 | Exchange adjustments | 4,876 | _ |
| 本年度攤銷 | Amortisation for the year | 53,991 | 58,957 |
| 轉撥至發展中物業 | Transferred to inventories of properties | 22,001 | |
| 存貨 | under development | (51) | (19,121) |
| 分類為待售資產 | Reclassified as assets held for sale | (3,346) | (3,132) |
| 於出售附屬公司時撇除 | Elimination on disposal of subsidiaries | (5,515, | (5,068) |
| 2 (Feet 113 (Feet 2) 3 (10) (13) (| | | (= / / |
| 於十二月三十一日之結餘 | Balance at 31st December | 355,885 | 300,415 |
| | | 555,555 | |
| 賬面值 | CARRYING VALUES | 3,586,628 | 3,201,835 |
| 从四日 | CARRYING VALUES | 3,300,020 | 3,201,033 |
| | | | |
| 本集團待發展物業包括: | The Group's properties for development comprise: | | |
| 於中國之租賃土地 | Leasehold land in the PRC | | |
| 長期租約 | Long lease | 2,911,513 | 2,732,756 |
| 中期組約 | Medium-term lease | 675,115 | 469,079 |
| \A1\u\\\\\\\\\\\\\\\\\\\\\\\\\\\\\\\\\\ | mediani term rease | 0,5,115 | 405,015 |
| | | 2 500 620 | 2 204 025 |
| | | 3,586,628 | 3,201,835 |

Notes to the Consolidated Financial Statements (For the year ended 31st December, 2010)

22. 土地使用權之預付租賃款

22. PREPAID LEASE PAYMENTS ON LAND USE **RIGHTS**

| | | 本集團 THE GROUP | |
|---------------------|-------------------------------------|------------------|----------|
| | | 2010 | 2009 |
| | | 千港元 | 千港元 |
| | | HK\$'000 | HK\$'000 |
| | | | |
| 本集團土地使用權之預付租賃款包括: | The Group's prepaid lease payments | | |
| | on land use rights comprise: | | |
| | | | |
| 於中國之租賃土地 | Leasehold land in the PRC | | |
| 長期租約 | Long lease | 49,613 | 50,197 |
| 中期租約 | Medium-term lease | 42,964 | 42,524 |
| | | | |
| | | 92,577 | 92,721 |
| | | - | <u> </u> |
| 就報告而作出之分析如下: | Analysed for reporting purposes as: | | |
| 非流動資產 | Non-current asset | 90,753 | 90,928 |
| 流動資產 | Current asset | 1,824 | 1,793 |
| //IU <i>7</i> /J 只在 | Carrette asset | 1,324 | 1,,,,,, |
| | | 02.533 | 02.724 |
| | | 92,577 | 92,721 |

23. 於附屬公司之權益

23.INTERESTS IN SUBSIDIARIES

| | | 本名 | 2司 |
|----------------|------------------------------|-----------|-----------|
| | | THE CO | MPANY |
| | | 2010 | 2009 |
| | | 千港元 | 千港元 |
| | | HK\$'000 | HK\$'000 |
| | | | |
| 非上市投資 | Unlisted investments | 3,002,753 | 2,900,387 |
| <i>減:</i> 累計減值 | Less: accumulated impairment | (113,968) | (97,622) |
| | | | |
| | | 2,888,785 | 2,802,765 |

之資料詳載於附註53。

主要附屬公司於二零一零年十二月三十一日 Details of the principal subsidiaries at 31st December, 2010 are set out in note 53.

24.於聯營公司之權益

24. INTERESTS IN ASSOCIATES

| | | 本集團 | |
|-----------------|---------------------------------------|----------|----------|
| | | THE G | ROUP |
| | | 2010 | 2009 |
| | | 千港元 | 千港元 |
| | | HK\$'000 | HK\$'000 |
| | | | |
| 於非上市聯營公司投資之 | Cost of investment in unlisted | | |
| 成本 <i>(附註a)</i> | associates (Note a) | 7,203 | 25,394 |
| 應佔收購後之損益及 | Share of post-acquisition profits and | | |
| 其他全面收益減 | losses and other comprehensive | | |
| 已收股息 | income, net of dividends received | 205 | 213,177 |
| 聯營公司欠款(附註b) | Amounts due from associates (Note b) | _ | 2,622 |
| | | | |
| | | 7,408 | 241,193 |
| | | | |

主要聯營公司於二零一零年十二月三十一日 之資料詳載於附註54。

附註:

- (a) 於聯營公司投資之成本包括於過往年度收購聯營公司所產生之商譽46,000港元(二零零九年:674,000港元)。
- (b) 聯營公司將不會於報告期末後十二個月內償還 欠款,故列作非流動金額。該金額為無抵押及 免息欠款。

本集團於聯營公司之權益之財務資料概要呈 列如下:

Details of the principal associates at 31st December, 2010 are set out in note 54.

Notes:

- (a) Included in the cost of investment in associates is goodwill of HK\$46,000 (2009: HK\$674,000) arising on acquisitions of associates in prior years.
- (b) The associates are not expected to repay the advances within twelve months from the end of the reporting period and the balances are classified as noncurrent. The amounts are unsecured and interest-free.

The summarised financial information in respect of the Group's interests in associates is set out below:

| | | 2010 千港元 HK\$′000 | 2009 千港元 HK\$'000 |
|-----------------------------------|---|-------------------------|-------------------------------------|
| 資產總額 負債總額 非控股權益 | Total assets Total liabilities Non-controlling interests | 46,781 (8,974) – | 1,071,190 (159,582) (149,815) |
| 資產淨值 | Net assets | 37,807 | 761,793 |
| 本集團應佔聯營公司 資產淨值 | Group's share of net assets of associates | 7,408 | 238,571 |
| 收入 | Revenue | 89,304 | 102,079 |
| 本年度溢利(虧損) | Profit (loss) for the year | 8,506 | (28,921) |
| 本年度本集團應佔聯營公司 溢利(虧損)及其他 全面收益 | Group's share of profits (loss) and other comprehensive income of associates for the year | 1,728 | (8,025) |

Notes to the Consolidated Financial Statements (For the year ended 31st December, 2010)

25. 於共同控制公司之權益

25. INTERESTS IN JOINTLY CONTROLLED ENTITIES

| 於非上市共同控制公司投資之 |
|------------------|
| 成本(<i>附註a</i>) |
| 應佔收購後之損益及 |
| 其他全面收益 |
| 減已收股息 |
| 共同控制公司欠款 |
| (附註b) |

减:呆壞賬準備

Cost of investment in unlisted jointly controlled entities (Note a) Share of post-acquisition profits and losses and other comprehensive income, net of dividends received Amounts due from jointly controlled entities (Note b) Less: allowance for doubtful debts

| 平 集圈 | | |
|--------------------|--------------------|--|
| THE G | ROUP | |
| 2010 | 2009 | |
| 千港元 | 千港元 | |
| HK\$'000 | HK\$'000 | |
| 384,101 392,737 | 347,380 374,924 | |
| 38,607 | 57,592 | |
| (38,607) | (38,607) | |
| | | |
| 776,838 | 741,289 | |
| | | |

本公司 THE COMPANY

> 2009 千港元 HK\$'000

> > 10,339

2010

木隹園

| | 千港元 | |
|--|----------|--|
| | HK\$'000 | |
| | | |
| Cost of investment in unlisted jointly | | |
| controlled entities | 10,393 | |

於非上市共同控制公司 投資之成本

主要共同控制公司於二零一零年十二月 三十一日之資料詳載於附註55。

附註:

- (a) 於共同控制公司投資之成本包括於過往年度收 購共同控制公司所產生之商譽409,000港元(二 零零九年:409,000港元)。
- (b) 共同控制公司將不會於報告期末後十二個月內 償還欠款,故列作非流動金額。該金額為無抵 押及免息欠款。

Details of the principal jointly controlled entities at 31st December, 2010 are set out in note 55.

Notes:

- (a) Included in the cost of investment of jointly controlled entities is goodwill of HK\$409,000 (2009: HK\$409,000) arising on acquisitions of jointly controlled entities in prior years.
- (b) The jointly controlled entities are not expected to repay the advances within twelve months from the end of the reporting period and the balances are classified as non-current. The amounts are unsecured and interest-free.

Notes to the Consolidated Financial Statements (For the year ended 31st December, 2010)

25. 於共同控制公司之權益(續)

25. INTERESTS IN JOINTLY CONTROLLED ENTITIES (CONTINUED)

本集團於共同控制公司之權益之財務資料概 要呈列如下:

The summarised financial information in respect of the Group's interests in jointly controlled entities is set out below:

| | | 2010 | 2009 |
|--------------------|---|-------------|-------------|
| | | 千港元 | 千港元 |
| | | HK\$'000 | HK\$'000 |
| | | | |
| 資產總額 | Total assets | 6,538,632 | 4,991,028 |
| 負債總額 | Total liabilities | (4,951,017) | (3,515,280) |
| 非控股權益 | Non-controlling interests | (34,205) | (24,953) |
| | | | |
| 資產淨值 | Net assets | 1,553,410 | 1,450,795 |
| | | | |
| 本集團應佔共同控制公司 | Group's share of net assets of jointly | | |
| | controlled entities | 776,838 | 722,304 |
| 文庄//· LE | controlled entitles | 110,020 | 722,301 |
| | | | |
| 收入 | Revenue | 2,061,692 | 2,086,878 |
| | | | |
| 本年度溢利 | Profit for the year | 633,196 | 605,046 |
| 1 1 /2/ 1 3 | , | | |
| | | | |
| 其他全面收益 | Other comprehensive income | 117,487 | 71,260 |
| | | | |
| 本年度本集團應佔 | Group's share of profits and other | | |
| 共同控制公司溢利 | comprehensive income of jointly | | |
| 及其他全面收益 | controlled entities for the year | 306,178 | 298,953 |
| | | | |

Notes to the Consolidated Financial Statements (For the year ended 31st December, 2010)

26. 可供出售投資

26. AVAILABLE-FOR-SALE INVESTMENTS

於香港以外上市之 股本證券 非上市股本證券 非上市股本基金

Equity securities listed outside Hong Kong Unlisted equity securities Unlisted equity fund

| IIIL G | ROOF |
|----------|----------|
| 2010 | 2009 |
| 千港元 | 千港元 |
| HK\$'000 | HK\$'000 |
| | |
| | |
| 17,481 | 26,825 |
| 26,867 | 6,937 |
| 67,992 | 60,942 |
| | |
| 112,340 | 94,704 |
| | |

本集團 THE GROUP

於香港以外地方上市之股本證券以公允價值 計量。該等投資之公允價值乃根據有關交易 所所報之市場買入報價釐定。

非上市股本證券及非上市股本基金指於中國 成立之公司發行之非上市股本證券及於香港 成立之非上市股本基金之投資。非上市股本 證券乃按成本減去於報告期末之減值虧損列 賬,因合理之公允價值估計之範圍很大,故 本集團認為該等證券之公允價值不能可靠地 計量。非上市股本基金以報告期末之公允價 值計量。根據相關之協議,本集團可發出一 個不少於90個工作天的書面的贖回通知要求 相關投資經理以資產淨值贖回單位。非上市 股本基金之公允價值由相關之投資經理提供。

Equity securities listed outside Hong Kong are stated at fair value which is determined based on the guoted market bid price available on the relevant exchanges.

Unlisted equity securities and unlisted equity fund represent investments in unlisted equity securities issued by the entities established in the PRC and unlisted equity fund established in Hong Kong. Unlisted equity securities are stated at cost less impairment at the end of the reporting period because the range of reasonable fair value estimates is so significant that the directors of the Group are of the opinion that their fair values cannot be measured reliably. The unlisted equity fund is measured at fair value at the end of the reporting period. Based on the relevant agreements, the Group can require the relevant investment manager to redeem the units at net asset value by giving a written redemption notice not less than 90 business days. The fair value of the unlisted equity fund is provided by the relevant investment manager.

Notes to the Consolidated Financial Statements (For the year ended 31st December, 2010)

Property development

27. 商譽及商譽減值測試

就減值測試而言,商譽被分配至一個獨立產 生現金單位(「產生現金單位」),其中包括一 間分部為物業發展之附屬公司。於二零一零 年十二月三十一日之商譽賬面值分配至下列 單位:

27. GOODWILL AND IMPAIRMENT TESTING ON **GOODWILL**

For the purpose of impairment testing, goodwill has been allocated to an individual cash-generating unit ("CGU"), including a subsidiary in property development segment. The carrying amount of goodwill as at 31st December, 2010 allocated is as follows:

| 本集團 | | | |
|----------|----------|--|--|
| THE G | ROUP | | |
| 2010 | 2009 | | |
| 千港元 | 千港元 | | |
| HK\$'000 | HK\$'000 | | |
| | | | |
| 640 | 640 | | |

物業發展

於截至二零一零年十二月三十一日止年度 內,本集團管理層認定包含商譽之產生現金 單位並未發生減值之情況。

28. 物業存貨

本集團之物業存貨位於中國。所有物業存貨 按成本及可變現淨值之較低者減去減值虧損 列賬。賬面值477,136,000港元(二零零九 年:175,885,000港元)之發展中物業預計不 會自報告期末十二個月內變現。

29. 其他存貨

During the year ended 31st December, 2010, management of the Group determines that there is no impairment of its CGU that contains goodwill.

28. INVENTORIES OF PROPERTIES

The Group's inventories of properties are situated in the PRC. All of the inventories of properties are stated at the lower of cost and net realisable value. Properties under development with carrying amount of HK\$477,136,000 (2009: HK\$175,885,000) are expected not to be realised within twelve months from the end of the reporting date.

29. OTHER INVENTORIES

| | 本绚 | 美 團 | |
|------------------|----------------|------------|--|
| | THE GROUP | | |
| | 2010 20 | | |
| | 千港元 | 千港元 | |
| | HK\$'000 | HK\$'000 | |
| | | | |
| aw materials | 27,314 | 14,841 | |
| /ork in progress | 339 | 293 | |
| nished goods | 16,341 | 5,533 | |
| | | | |
| | 43,994 | 20,667 | |

原料 在製品 製成品

Ra W Fir

Notes to the Consolidated Financial Statements (For the year ended 31st December, 2010)

30. 聯營公司欠款

聯營公司欠款是無抵押、免息及於需要時償 燙。

31. 共同控制公司欠款

共同控制公司欠款101.503.000港元(二零零 九年:92,467,000港元) 為免息。於二零零九 年十二月三十一日,餘下的137,012,000港元 之年利率為6.37%至7.99%。該等欠款為無 抵押及預期自報告期末十二個月內被償還。

32. 非控股股東欠款

非控股股東欠款是無抵押、免息及於需要時 僧環。

33. 應收貸款

於二零一零年十二月三十一日,應收貸款 100,023,000港元(二零零九年:353,311,000 港元)以土地及股權抵押作為擔保,年利率為 4.5%至20%(二零零九年:4.5%至24%), 於二零一一年三月至十二月償還。應收貸款 107,541,000港元(二零零九年:無)為無抵押 貸款,年利率為3.5%至4.25%,於二零一一 年三月至二零一二年十一月償還。

30. AMOUNTS DUE FROM ASSOCIATES

Amounts due from associates are unsecured, interest-free and repayable on demand.

31. AMOUNTS DUE FROM JOINTLY CONTROLLED **ENTITIES**

Amounts due from jointly controlled entities of HK\$101,503,000 (2009: HK\$92,467,000) are interest-free. At 31st December, 2009, the remaining of HK\$137,012,000 is interest bearing at 6.37% to 7.99% per annum. The amounts are unsecured and expected to be repaid within twelve months from the end of the reporting date.

32. AMOUNT DUE FROM A NON-CONTROLLING **SHAREHOLDER**

Amount due from a non-controlling shareholder is unsecured, interestfree and repayable on demand.

33.LOANS RECEIVABLE

At 31st December, 2010, loans receivable of HK\$100,023,000 (2009: HK\$353,311,000) bear interests ranging from 4.5% to 20% (2009: ranging from 4.5% to 24%) per annum, are secured by land and share mortgage and repayable between March to December 2011. Loans receivable of HK\$107,541,000 (2009: nil) bear interests ranging from 3.5% to 4.25% per annum, are unsecured and repayable between March 2011 to November 2012.

Notes to the Consolidated Financial Statements (For the year ended 31st December, 2010)

34. 貿易及其他應收賬款

應收租戶之租金乃按出示發票時到期支付。 本集團一般給予物業買家及其他客戶之信用 期限為三十日至一百二十日。於報告期末, 貿易應收賬款之賬齡分析如下:

34. TRADE AND OTHER RECEIVABLES

Rental receivables from tenants are payable upon presentation of invoice. The Group generally allows a credit period of 30 to 120 days to property purchasers and other customers. The following is an aged analysis of trade receivables at the end of the reporting period:

| | 本身 | 長 園 | | |
|-------------------------|---|------------|--|--|
| | THE GROUP | | | |
| | 2010 | 2009 | | |
| | 千港元 | 千港元 | | |
| | HK\$'000 | HK\$'000 | | |
| | | | | |
| Not yet due | 35,648 | 19,556 | | |
| Within 3 months | 138,322 140,89 28,107 44,47 | | | |
| Between 4 and 6 months | | | | |
| Between 7 and 12 months | 11,422 24,116 | | | |
| Over 12 months | 22,546 15,836 | | | |
| | | | | |
| | 236,045 | 244,876 | | |

未到期 三個月內 四至六個月 七至十二個月 超過十二個月

於二零一零年十二月三十一日,其他應收賬 款包括兩個按金。一個390,000,000港元的 按金支付作為於公開拍賣收購一塊土地的招 標拍賣保證金。本集團沒有於拍賣中購入土 地,而該按金已於二零一一年二月退回。另 一個290,041,000港元的按金支付用作收購供 銷售之物業,該交易預計於二零一一年完成。

35. 指定透過損益按公允價值處理 之金融資產

As at 31st December, 2010, other receivables include two deposits. One deposit of HK\$390,000,000 was paid as auction tender deposit for acquiring a parcel of land at an open auction. The Group had not bidden the land during the auction and the deposit was refunded in February 2011. The other deposit of HK\$290,041,000 was paid for acquisition of properties held for sales and the transaction is expected to be completed in 2011.

35. FINANCIAL ASSETS DESIGNATED AS AT FAIR VALUE THROUGH PROFIT AND LOSS

| | 本負 | 美 團 |
|---------|----------|------------|
| | THE G | ROUP |
| | 2010 | 2009 |
| | 千港元 | 千港元 |
| | HK\$'000 | HK\$'000 |
| | | |
| deposit | 35,608 | _ |

結構性存款

Notes to the Consolidated Financial Statements (For the year ended 31st December, 2010)

35. 指定透過損益按公允價值處理 之金融資產(續)

於截至二零一零年十二月三十一日止年度 內,本集團與銀行訂立以人民幣計值, 本金總額為人民幣30,000,000元(相當於 35,294,000港元)的保本結構性存款,到期日 為二零一一年三月。結構性存款的利息因應 美元與歐元的匯率變動而改變。故此,該等 結構性存款包含與主合同並無密切關係的嵌 入式外匯衍生工具。於首次確認時,所有結 構性存款被指定為透過損益按公允價值處理 **之**金融資產。

被指定為透過損益按公允價值處理之金融資 產之結構性存款於報告期末之公允價值乃由 本公司管理層參考外匯匯率變動而作出評估。

36. 持作買賣投資

於香港以外上市之股本證券 非上市股本證券 非上市債務證券

於香港以外上市之股本證券乃按公允價值列 賬。該等投資之公允價值乃根據有關交易所 所報之市場買入價釐定。

非上市股本證券指投資於中國成立之公司所 發行之非上市股本證券。本集團之非上市證 券按成本減去於報告期末之減值虧損列賬, 因合理公允價值之估計範圍很大,故本集團 之董事認為該等證券之公允價值不能可靠地 計量。

35. FINANCIAL ASSETS DESIGNATED AS AT FAIR VALUE THROUGH PROFIT AND LOSS

During the year ended 31st December, 2010, the Group entered into principal protected-structured deposit that is denominated in RMB with the aggregate principal amount of RMB30,000,000 (equivalent to HK\$35,294,000) with banks with maturity date in March 2011. Interest of the structured deposit vary depending on the exchange rate movement between the United States Dollars and the Euro. Hence the structured deposit contains embedded foreign exchange derivatives that are not closely related to the host contract. The entire structured deposit is designated as financial asset at fair value through profit or loss on initial recognition.

The fair value of structured deposit designated as financial asset carried at fair value through profit or loss at the end of the reporting period is assessed by the management of the Company by reference to the foreign exchange rate changes.

36. HELD-FOR-TRADING INVESTMENTS

| | THE GROUP | | |
|--|-----------|----------|--|
| | 2010 | 2009 | |
| | 千港元 | 千港元 | |
| | HK\$'000 | HK\$'000 | |
| | | | |
| Equity securities listed outside Hong Kong | 16,201 | 24,098 | |
| Unlisted equity securities | 2,403 | 2,403 | |
| Unlisted debt securities | 5,527 | 5,378 | |
| | | | |
| | 24,131 | 31,879 | |
| | | | |

本集團

Equity securities listed outside Hong Kong are stated at fair value which is determined based on the quoted market bid price available on the relevant exchanges.

Unlisted equity securities represent investments in unlisted equity securities issued by the entities established in the PRC. They are measured at cost less impairment at the end of the reporting period because the range of reasonable fair value estimates is so significant that the directors of the Group are of the opinion that their fair values cannot be measured reliably.

Notes to the Consolidated Financial Statements (For the year ended 31st December, 2010)

36. 持作買賣投資(續)

非上市債務證券指投資於中國之銀行所發行 之非上市債務證券。公允價值由交易方銀行 提供。公允價值主要利用於二零一零年十二 月三十一日營業結束時之最後買入價或成交 價格。

37. 分類為待售資產及負債

- (a) 於二零零七年十二月三日,本集團與一間 關連公司訂立一份買賣協議,而該擬出售 附屬公司之一位董事為該關連公司之實益 擁有者。根據買賣協議,本集團同意出售 之附屬公司經營高爾夫球場營運及物業發 展。在二零零八年一月三十日,該買賣協 議之普通決議已於股東特別大會上取得 本公司股東批准。根據買賣協議,完成 買賣該附屬公司的日期,不能遲於二零 零八年十二月七日。為了取得代價餘款 560,000,000港元的融資,關連公司要求 延長交易完成的日期。於二零一零年十二 月三十一日及二零零九年十二月三十一 日,本集團正在商議延長代價餘款之到期 日及完成交易的日期的補充協議。本集團 仍然依照計劃出售該附屬公司。
- (b) 於二零零九年一月二十三日,本集團與第 三方訂立了一份買賣協議。根據買賣協 議,本集團同意以11,635,000港元之代價 出售一間從事物業發展之附屬公司。於報 告期末,該交易尚未完成。

36. HELD-FOR-TRADING INVESTMENTS (CONTINUED)

Unlisted debt securities represent investments in unlisted debt securities issued by bank in the PRC. The fair value is provided by the counterparty bank. The fair value was principally taken at the last bid or traded price as at the close of business at 31st December, 2010.

37. ASSETS AND LIABILITIES CLASSIFIED AS HELD FOR SALE

- (a) On 3rd December, 2007, the Group entered into a sale and purchase agreement with a related company, of which a director of the subsidiary to be disposed of is a beneficial owner. Pursuant to the sale and purchase agreement, the Group agreed to sell the subsidiary which is engaged in golf course operation and property development. On 30th January, 2008, the ordinary resolution for approving the sale and purchase agreement was duly passed by the shareholders of the Company at extraordinary general meeting. Pursuant to the sale and purchase agreement, the completion date of sale and purchase of the subsidiary shall not be later than 7th December, 2008. The related company requested to extend the completion date in order to obtain financing for the payment of the balance of the consideration of HK\$560,000,000. As at 31st December, 2010 and 31st December, 2009, the Group was in the process of negotiating supplemental agreement to extend the payment due date for the balance payable as consideration and the completion date. The Group remains committed to its plan to sell the subsidiary.
- (b) On 23rd January, 2009, the Group entered into a sale and purchase agreement with a third party. Pursuant to the sale and purchase agreement, the Group agreed to sell a subsidiary, which is engaged in property development for consideration of HK\$11,635,000. The transaction has not been completed at the end of the reporting date.

Notes to the Consolidated Financial Statements (For the year ended 31st December, 2010)

37. 分類為待售資產及負債(續)

- (c) 於二零零九年十月十三日,本集團與第三者訂立了一份償付契約。根據償付契約,本集團同意退回認沽期權及出售一間透過其共同控制公司從事物業發展之附屬公司。償付契約之完成日期為償付金額全數支付及滿足退回之先決條件之時。於截至二零一零年十二月三十一日止年度內,該償付已完成及產生出售收益536,469,000港元。該收益包含在披露於附註8的出售附屬公司之收益內。
- (d) 於二零零九年十一月二十七日,本集團 與上海市政府訂立一份場地動拆遷補償 協議(「補償協議」)。根據補償協議, 上海市政府因收回土地而應付本集國之 補償約為941,059,000港元。誠如附記 10所披露,在完成補償協議條款後,該 動拆遷已完成及帶來513,851,000港元 場地動拆遷補償收益。直至二零一零年 十二月三十一日,本集團已從上零改 府收取882,235,000港元(二零零九年: 568,382,000港元)之補償款。於二零一 零年十二月三十一日,餘額58,824,000 港元已包括於其他應收款中。
- (e) 於二零一零年七月十五日,本集團與一間關連公司訂立一份買賣協議,而該擬出售附屬公司之一位董事為該關連公司之實益擁有者。根據買賣協議,本集團同意以代價人民幣235,000,000(相當於276,471,000港元)出售一間從事物業發展的附屬公司。於報告期末,該交易尚未完成。
- (f) 於二零零八年七月八日,本集團與一間關連公司訂立一份買賣協議,而該擬出售附屬公司之一位董事為該關連公司之實益擁有者。根據買賣協議,本集團同意出售一項住宅物業發展營運之物業權益。在二零零八年九月五日,該買賣協議之普通決議已於股東特別大會上取得本公司股東批准。於二零零九年十二月三十一日止年度內,該項出售已完成,並產生出售收益77,727,000港元。

37. ASSETS AND LIABILITIES CLASSIFIED AS HELD FOR SALE (CONTINUED)

- (c) On 13th October, 2009, the Group entered into a settlement deed with a third party. Pursuant to the settlement deed, the Group agreed to surrender a put option and sell a subsidiary, which is engaged in property development through its jointly controlled entity. The completion date of the settlement deed shall be upon full payment of settlement amount and the fulfilment of the surrender conditions precedent. During the year ended 31st December, 2010, the settlement was completed and resulted in gain on disposal of HK\$536,469,000. Such a gain was included in gain on disposal of subsidiaries as set out in note 8.
- (d) On 27th November, 2009, the Group entered into a site demolition compensation agreement ("Compensation Agreement") with Shanghai Municipal Government. Pursuant to the Compensation Agreement, the total compensation to be payable to the Group by the Shanghai Municipal Government, as a result of the land resumption, shall be approximately HK\$941,059,000. The relocation was completed and resulted in a gain on site relocation compensation of HK\$513,851,000 upon completion of conditions set out in the Compensation Agreement as disclosed in note 10. Up to 31st December, 2010, the Group has received compensation of HK\$882,235,000 (2009: HK\$568,382,000) from Shanghai Municipal Government to the Group. The remaining balance of HK\$58,824,000 is included in other receivables as at 31st December, 2010.
- (e) On 15th July, 2010, the Group entered into a sale and purchase agreement with a related company, of which a director of the subsidiary to be disposed of is a beneficial owner. Pursuant to the sale and purchase agreement, the Group agreed to sell the subsidiary which is engaged in property development at the consideration of RMB235,000,000 (equivalent to approximately HK\$276,471,000). The transaction has not been completed at the end of the reporting date.
- (f) On 8th July, 2008, the Group entered into a sale and purchase agreement with a related company, of which a director of the subsidiary to be disposed of is a beneficial owner. Pursuant to the sale and purchase agreement, the Group agreed to sell a property interest of residential property development operations. On 5th September, 2008, the ordinary resolution for approving the sale and purchase agreement was duly passed by the shareholders of the Company at extraordinary general meeting. During the year ended 31st December, 2009, the disposal was completed and resulted in gain on disposal of HK\$77,727,000.

37. 分類為待售資產及負債(續)

該三間(二零零九年:四間)附屬公司之資 產及負債於二零一零年十二月三十一日及 於二零零九年十二月三十一日分類為待售之 被處理組(見下文)。其經營業務於分部報 表中被包括在本集團物業發展及其他營運 業務(見附計6)。出售該等附屬公司之收入 預期超出其相關資產及負債之淨賬面值;因 此,該等經營業務分類為待售業務無須作減 值虧損確認。本集團已收到不能退回的按金 208,747,000港元(二零零九年:315,246,000 港元)(包含於貿易及其他應付賬款內)。

被分類為待售之被處理組之主要資產及負債 組成如下:

37. ASSETS AND LIABILITIES CLASSIFIED AS HELD FOR SALE (CONTINUED)

The assets and liabilities attributable to the three (2009: four) subsidiaries have been classified assets and liabilities as disposal group held for sale as at 31st December, 2010 and 31st December, 2009 (see below). The operations are included in the Group's property development and other operations for segment reporting purposes (see note 6). The proceeds of disposal are expected to exceed the net carrying amount of the relevant assets and liabilities and, accordingly, no impairment loss has been recognised on the classification of these operations as held for sale. The Group has already received HK\$208,747,000 (2009: HK\$315,246,000) as non-refundable deposits and included in trade and other payables.

The major classes of assets and liabilities comprising the disposal group classified as held for sale are as follows:

| | | 本集團 | | |
|--|---|----------|----------|--|
| | | THE G | ROUP | |
| | | 2010 | 2009 | |
| | | 千港元 | 千港元 | |
| | | HK\$'000 | HK\$'000 | |
| | | | | |
| 物業、廠房及設備 | Property, plant and equipment | 128,831 | 329,846 | |
| 待發展物業 | Properties for development | 204,717 | 187,502 | |
| 土地使用權之預付租賃款 | Prepaid lease payments on land use rights | 15,941 | 82,397 | |
| 於共同控制公司之權益 | Interest in a jointly controlled entity | _ | 180,605 | |
| 發展中物業存貨 | Inventories of properties under | | · | |
| | development | 363,391 | _ | |
| 其他存貨 | Other inventories | 897 | 21,634 | |
| 銀行結存及現金 | Bank balances and cash | 22,336 | 3,347 | |
| 其他資產 | Other assets | _ | 52 | |
| | | | | |
| 分類為待售資產 | Assets classified as held for sale | 736,113 | 805,383 | |
| 77 X X X X X X X X X X X X X X X X X X | , issues classified as frend for sale | 7507115 | | |
| | | | | |
| 貿易及其他應付賬款 | Trade and other payables | 87,147 | 31,626 | |
| 預售按金 | Pre-sale deposits | 21,239 | 21,566 | |
| 税項負債 | Tax liabilities | 102 | 102 | |
| 附息借款 | Interest-bearing borrowings | 176,258 | 17,967 | |
| 免息借款 | Interest-free borrowings | 6,564 | 6,456 | |
| 會籍債券(附註44) | Membership debentures (note 44) | 43,576 | 40,268 | |
| 遞延税項負債 | Deferred tax liabilities | 57,716 | 63,799 | |
| | | | | |
| 分類為待售資產之 | Liabilities associated with assets classified | | | |
| 相關負債 | as held for sale | 392,602 | 181,784 | |
| | | | | |

Notes to the Consolidated Financial Statements (For the year ended 31st December, 2010)

38.貿易應付賬款

於報告期末,貿易應付賬款(包括在貿易及其 他應付賬款內)根據發票日期呈列之賬齡分析

38.TRADE PAYABLES

The following is an aged analysis of trade payables by age, presented based on the invoice date, which are included in trade and other payables, at the end of the reporting period:

本集團

| | | THE G | ROUP |
|--------|-------------------------|----------|----------|
| | | 2010 | 2009 |
| | | 千港元 | 千港元 |
| | | HK\$'000 | HK\$'000 |
| | | | |
| 三個月內 | Within 3 months | 229,741 | 122,675 |
| 四至六個月 | Between 4 and 6 months | 7,649 | 4,185 |
| 七至十二個月 | Between 7 and 12 months | 2,648 | 7,511 |
| 超過十二個月 | Over 12 months | 233,399 | 249,897 |
| | | | |
| | | 473,437 | 384,268 |

39.股本

39. SHARE CAPITAL

| | | 本集團及 | を本公司 |
|--------------------------------|---|---------------|-----------------|
| | | THE GRO | UP AND |
| | | THE CO | MPANY |
| | | 普通股股份數目 | 面值 |
| | | Number of | Nominal |
| | | ordinary | value |
| | | shares | 千港元 HK\$′000 |
| 法定: | Authorised: | | |
| 於二零零九年十二月三十一日及 二零一零年十二月三十一日 | Ordinary shares of HK\$0.20 each at 31st December, 2009 and | | |
| 每股面值0.20港元之普通股股份 | 31st December, 2010 | 2,000,000,000 | 400,000 |
| 已發行及繳足: | Issued and fully paid: | | |
| 於二零零九年一月一日 | At 1st January, 2009 | 1,506,751,315 | 301,350 |
| 行使認股權證而發行之股份 | Shares issued on exercise of warrants | 18,176 | 4 |
| 於二零零九年十二月三十一日及 | At 31st December, 2009 and | | |
| 二零一零年十二月三十一日 | 31st December, 2010 | 1,506,769,491 | 301,354 |

Notes to the Consolidated Financial Statements (For the year ended 31st December, 2010)

39. 股本(續)

普通股

於截至二零零九年十二月三十一日止年度 內,認股權證持有人以現金按每股10港元行 使認股權證,因此本公司發行18,176股每股 面值0.20港元之股份。該等新股份在各方面 與其他已發行股份享有同等權益。

本公司之購股權計劃

本公司之股東於一九九九年一月二十七日通 過決議案採納購股權計劃(「計劃」),主要為 合資格僱員(包括執行董事)提供獎勵,而該 計劃於二零零九年一月二十六日屆滿。根據 該計劃,本公司之董事會可向合資格僱員(包 括本公司及附屬公司之董事)授出可認購本公 司股份之購股權。

根據該計劃授出之購股權可認購股份最大總 數不得超過授予當日本公司已發行股份之 10%(惟根據計劃授出之購股權獲行使而發 行之任何股份除外)。而根據計劃向任何合資 格僱員授出之購股權可認購之股份不得超過 當時本公司已發行及可予發行之股份總數之 25% °

承授人須支付10港元,作為獲授購股權之代 價。承授人須於持有購股權最少六個月後方 可行使。於兩年行使期間(由授予日起六個月 後開始)之第一個至第六個月內,最高可行 使50%購股權,其餘50%購股權,則可於兩 年行使期間內之第十三至第二十四個月內行 使。倘於第一個至第六個月期間,行使少於 50%購股權,這些尚未行使之購股權,可結 轉至第十三至第二十四個月行使。

行使價由本公司董事釐定,惟將不少於本公 司股份之面值或於緊接購股權授出之日前 五個營業日股份在聯交所之平均收市價之 80%,以較高者為準。

於截至二零一零年及二零零九年十二月 三十一日止年度內,並無授出購股權,亦無 購股權被行使。

39. SHARE CAPITAL (CONTINUED)

Ordinary shares

During the year ended 31st December, 2009, 18,176 shares of HK\$0.20 each were issued at HK\$10 for cash as a result of the exercise of warrants by warrant holders. The new shares rank pari passu with other shares in issue in all respects.

Share Option Scheme of the Company

The Company's share option scheme ("Scheme") was adopted pursuant to a resolution passed by the Company's shareholders on 27th January, 1999 for the primary purpose of providing incentives to eligible employees (including executive directors), and expired on 26th January, 2009. Under the Scheme, the Board of Directors of the Company may grant options to eligible employees, including directors of the Company and its subsidiaries, to subscribe for shares in the Company.

The maximum number of shares in respect of which options may be granted under the Scheme is not permitted to exceed 10% of the shares of the Company in issue at the date of grant excluding any shares issued pursuant to the Scheme. The number of shares in respect of which options may be granted to any eligible employee is not permitted to exceed 25% of the total number of shares of the Company issued and issuable under the Scheme.

A consideration of HK\$10 is payable on the grant of an option. Options granted must be held for a minimum period of six months before they can be exercised. A maximum of 50% of the options may be exercised during the first to sixth month of the 2-year exercisable period (commencing on the expiry of six months after the date of grant) and the remaining 50% are exercisable during the thirteenth to twentyfourth month of the 2-year period. If no option or less than 50% of the options are exercised during the first to sixth month, these unexercised options can be carried forward to the thirteenth to twenty-fourth month.

The exercise price is determined by the directors of the Company, and will not be less than the higher of the nominal value of the Company's share or 80% of the average closing price of the shares on the Stock Exchange for the five business days immediately preceding the date of the grant.

No options were granted nor were exercised during the year ended 31st December, 2010 and 2009.

40.儲備

本集團

其他儲備為因收購附屬公司額外權益所產生 之物業公允價值調整。

在中國成立之附屬公司,聯營公司及合營企 業,其可匯出中國境外之累計溢利需由該地 區機關批准, 並視平該等公司所賺取及保留 之外幣數目而定。

本集團之重估儲備

40. RESERVES

THE GROUP

Other reserves comprise the fair value adjustment on properties arising from acquisition of additional interests in subsidiaries.

The remittance outside of the PRC of accumulated profits of the subsidiaries, associates and joint ventures established in the PRC is subject to approval of the local authorities and the availability of foreign currencies generated and retained by these companies.

Revaluation reserves of the Group

| | | 物業 重估儲備 Property revaluation | 投資 重估儲備 Investment revaluation | 總計 |
|---------------------------|---|---------------------------------------|---|----------|
| | | reserve | reserve | Total |
| | | 千港元 | 千港元 | 千港元 |
| | | HK\$'000 | HK\$'000 | HK\$'000 |
| 於二零零九年一月一日 可供出售投資公允價值之 | At 1st January, 2009 Increase in fair value of | 3,614 | 10,736 | 14,350 |
| 增加 | available-for-sale investments | | 12,102 | 12,102 |
| 於二零零九年十二月三十一日 可供出售投資公允價值之 | At 31st December, 2009 Decrease in fair value of | 3,614 | 22,838 | 26,452 |
| 减少 | available-for-sale investments | | (3,251) | (3,251) |
| 於二零一零年十二月三十一日 | At 31st December, 2010 | 3,614 | 19,587 | 23,201 |

Notes to the Consolidated Financial Statements (For the year ended 31st December, 2010)

40. 儲備(續)

40. RESERVES (CONTINUED)

本公司

THE COMPANY

| | | 股本溢價 儲備 | 特殊 資本儲備 | 資本贖回 儲備 | 匯兑浮動 儲備 | | |
|---------------|--|------------|------------|------------|-------------|-----------|------------|
| | | Share | Special | Capital | Exchange | 累計溢利 | |
| | | premium | capital | redemption | translation | Retained | 總計 |
| | | reserve | reserve | reserve | reserve | earnings | Total |
| | | 千港元 | 千港元 | 千港元 | 千港元 | 千港元 | 千港元 |
| | | HK\$'000 | HK\$'000 | HK\$'000 | HK\$'000 | HK\$'000 | HK\$'000 |
| | | | | | | | |
| 於二零零九年一月一日 | At 1st January, 2009 | 3,352,603 | 1,417,669 | 134,679 | 558,239 | 4,712,762 | 10,175,952 |
| 行使認股權證而發行之股份 | Issue of shares on exercise of warrants | 178 | - | - | - | - | 178 |
| 股東應佔虧損 | Loss attributable to owners | - | - | - | - | (122,772) | (122,772) |
| 股息分配 | Dividend recognised as Distribution | | - | | | (45,203) | (45,203) |
| 於二零零九年十二月三十一日 | At 31st December, 2009 | 3,352,781 | 1,417,669 | 134,679 | 558,239 | 4,544,787 | 10,008,155 |
| 換算所產生之匯兑差異 | Exchange difference arising on translation | _ | _ | _ | 354,150 | - | 354,150 |
| 股東應佔虧損 | Loss attributable to owners | - | - | - | - | (307,396) | (307,396) |
| 股息分配 | Dividend recognised as distribution | | - | - | - | (105,474) | (105,474) |
| 於二零一零年十二月三十一日 | At 31st December, 2010 | 3,352,781 | 1,417,669 | 134,679 | 912,389 | 4,131,917 | 9,949,435 |

於二零一零年十二月三十一日,本公司可分派 予股東之儲備為累計溢利4,131,917,000港元 (二零零九年:4,544,787,000港元)。

香港特別行政區高等法院於二零零四年批准 本公司削減股份面值時規定,就因削減股份 面值而產生之進賬撥入特殊資本儲備,在本 公司於二零零四年三月九日之負債全部清還 前,此儲備不能作為分配用途。於二零一零年 十二月三十一日,本公司於二零零四年三月 九日已存在之負債中,仍有14,064,000港元 (二零零九年:14,064,000港元)並未清還。

The Company's reserves available for distribution to shareholders as at 31st December, 2010 represent the retained earnings of HK\$4,131,917,000 (2009: HK\$4,544,787,000).

When sanctioning a reduction in nominal value of the Company's shares in 2004, the High Court of the Hong Kong Special Administrative Region stipulated that the credit arising on the reduction be transferred to a special capital reserve, and that reserve was not to be regarded as distributable until all of the liabilities of the Company as at the date of the order, 9th March, 2004, were settled. At 31st December, 2010, liabilities of the Company included HK\$14,064,000 (2009: HK\$14,064,000) in respect of liabilities in existence at 9th March, 2004.

41. 附息借款

41. INTEREST-BEARING BORROWINGS

| | | 本集 | |
|--------------------|---|---|---|
| | | THE G | ROUP |
| | | 2010 | 2009 |
| | | 千港元 | 千港元 |
| | | HK\$'000 | HK\$'000 |
| | | | |
| 銀行貸款 | Bank loans | 2,900,981 | 3,322,236 |
| | Other loans | 2,900,961 | |
| 其他借款 | Other loans | _ | 2,854 |
| | | | |
| | | 2,900,981 | 3,325,090 |
| | | | |
| l le le | | | |
| 有抵押 | Secured | 2,804,392 | 3,300,191 |
| 無抵押 | Unsecured | 96,589 | 24,899 |
| | | | |
| | | 2,900,981 | 3,325,090 |
| | | | |
| | | | |
| 賬面金額按以下償還: | Carrying amount repayable: | | |
| 一年內 | Within one year | 1,017,703 | 1,176,588 |
| 多於一年, | More than one year | | |
| 但不超過兩年 | but not exceeding two years | 883,533 | 1,015,616 |
| 多於兩年, | More than two years | , | , |
| 但不超過五年 | but not exceeding five years | 685,968 | 824,607 |
| 多於五年 | More than five years | 191,636 | 308,279 |
| 多於五牛 | More than live years | 191,030 | 300,279 |
| | | | |
| | | 2,778,840 | 3,325,090 |
| | | | |
| 並非於報告期末一年內償還, | Carrying amount of bank loans that are | | |
| 包含可按要求償還條款的 | not repayable within one year from the | | |
| 銀行貸款之 | end of the reporting period but contain | | |
| 賬面值 | a repayment on demand clause | 122,141 | _ |
| W Fed III | a repayment on demand clause | 1==7111 | |
| | | | |
| | | 2,900,981 | 3,325,090 |
| | | | |
| <i>減:</i> 包括於流動負債於 | Less: Amounts due within one year | | |
| 一年內到期之金額 | shown under current liabilities | (1,139,844) | (1,176,588) |
| | | | |
| 一年後到期之金額 | Amount due after one year | 1,761,137 | 2,148,502 |
| | odire due diter one yeur | .,, 0 1, 137 | 2,110,302 |

Notes to the Consolidated Financial Statements (For the year ended 31st December, 2010)

41. 附息借款(續)

本集團面對之定息借款及合約定下之到期日 (或重新定價日)如下:

41. INTEREST-BEARING BORROWINGS (CONTINUED)

The exposure of the Group's fixed-rate borrowings and the contractual maturity dates (or repricing dates) are as follows:

| | | 2010 | 2009 |
|--------|-------------------------------|-----------|-----------|
| | | 千港元 | 千港元 |
| | | HK\$'000 | HK\$'000 |
| | | | |
| 定息借款: | Fixed-rate borrowings: | | |
| 一年內 | Within one year | 735,816 | 938,233 |
| 於多於一年, | In more than one year | | |
| 但不超過兩年 | but not more than two years | 809,629 | 446,273 |
| 於多於兩年, | In more than two years | | |
| 但不超過三年 | but not more than three years | 468,847 | 617,306 |
| 於多於三年, | In more than three years | | |
| 但不超過四年 | but not more than four years | 28,235 | 26,136 |
| 於多於四年, | In more than four years | | |
| 但不超過五年 | but not more than five years | 29,412 | 27,273 |
| 於多於五年 | In more than five years | 123,530 | 147,727 |
| | | | |
| | | 2,195,469 | 2,202,948 |
| | | | |

同時,本集團之浮息借款乃按香港銀行同業 拆息計算利息,並每一、三及六個月重新定 價。

In addition, the Group has variable-rate borrowings which carry interest at Hong Kong Interbank Offered Rate. Interest is repriced every one, three and six months.

Notes to the Consolidated Financial Statements (For the year ended 31st December, 2010)

41. 附息借款(續)

41. INTEREST-BEARING BORROWINGS (CONTINUED)

本集團借款之實際利率(即合約定下之利率) 範圍如下:

The ranges of effective interest rates (which are also equal to contracted interest rates) on the Group's borrowings are as follows:

2010

2009

| 實際利率: | Effective interest rate: | | |
|-------|--------------------------|-----------------|-----------------|
| 定息借款 | Fixed-rate borrowings | 2.88% to 10.00% | 4.78% to 10.00% |
| 浮息借款 | Variable-rate borrowings | 1.07% to 5.94% | 1.17% to 5.94% |

本集團附息借款之賬面值乃以下列貨幣計值:

The carrying amounts of the Group's interest-bearing borrowings are denominated in the following currencies:

| | | | 港元 | |
|---------|----------------------|-----------|-----------|-----------|
| | | 人民幣 | Hong Kong | 總計 |
| | | Renminbi | dollars | Total |
| | | 千港元 | 千港元 | 千港元 |
| | | HK\$'000 | HK\$'000 | HK\$'000 |
| | | | | |
| 二零一零年 | 2010 | | | |
| 銀行貸款 | Bank loans | 2,416,201 | 484,780 | 2,900,981 |
| | | | | |
| 二零零九年 | 2009 | | | |
| 銀行及其他貸款 | Bank and other loans | 2,427,490 | 897,600 | 3,325,090 |

於本年度,本集團獲得之新借款金額 1,003,974,000港元,此等借款以市場利率計 息,並於二零一五年或以前償還,所得款項 乃用於本集團營運業務。

During the year, the Group obtained new loans in the amount of HK\$1,003,974,000. The loans bear interest at market rates and will be repayable in or before 2015. The proceeds were used to finance the operating activities of the Group.

Notes to the Consolidated Financial Statements (For the year ended 31st December, 2010)

42. 免息借款 42. INTEREST-FREE BORROWINGS

| | | 本集團 | | 本公司 | | |
|--------------|-----------------------------------|----------|----------|-------------|----------|--|
| | | THE G | ROUP | THE COMPANY | | |
| | | 2010 | 2009 | 2010 | 2009 | |
| | | 千港元 | 千港元 | 千港元 | 千港元 | |
| | | HK\$'000 | HK\$'000 | HK\$'000 | HK\$'000 | |
| | | | | | | |
| 來自非控股股東 | Advances from non-controlling | | | | | |
| 借款 | shareholders | 5,284 | 4,655 | _ | _ | |
| 應付共同控制公司 | Amounts due to jointly controlled | | | | | |
| 款項 | entities | 3,182 | 8,430 | _ | 5,248 | |
| 應付聯營公司款項 | Amounts due to associates | 18,186 | 16,601 | _ | _ | |
| 應付附屬公司款項 | Amounts due to subsidiaries | - | _ | 55,184 | 31,681 | |
| | | | | | | |
| | | 26,652 | 29,686 | 55,184 | 36,929 | |
| | · | | | | | |
| 賬面金額按以下償還: | Carrying amount repayable: | | | | | |
| 應要求下或一年內 | On demand or within one year | 26,652 | 29,211 | 55,184 | 36,929 | |
| 一年後 | More than one year | 20,032 | 475 | 33,104 | 50,525 | |
| 7 12 | ! | | 473 | | | |
| | | | | | | |
| | | 26,652 | 29,686 | 55,184 | 36,929 | |
| 減:包括於流動負債於一年 | Less: Amounts due within one year | | | | | |
| 內到期之金額 | shown under current liabilities | (26,652) | (29,211) | (55,184) | (36,929) | |
| | | | | | | |
| 一年後到期之金額 | Amount due after one year | _ | 475 | _ | _ | |
| | | | | | | |

Notes to the Consolidated Financial Statements (For the year ended 31st December, 2010)

42. 免息借款(續)

本集團免息借款之賬面值乃以下列貨幣計值:

42. INTEREST-FREE BORROWINGS (CONTINUED)

The carrying amounts of the Group's interest-free borrowings are denominated in the following currencies:

| | | 港元 | |
|----------------------------------|----------|-----------|----------|
| | 人民幣 | Hong Kong | 總計 |
| | Renminbi | dollars | Total |
| | 千港元 | 千港元 | 千港元 |
| | HK\$'000 | HK\$'000 | HK\$'000 |
| 2010 Interest-free borrowings | 5,329 | 21,323 | 26,652 |
| | | | |
| 2009 Interest-free borrowings | 7,765 | 21,921 | 29,686 |

二零一零年 免息借款

二零零九年 免息借款

該金額是無抵押、免息及於需要時償還。

43. 一名租戶之遞延租金收入

於二零零二年五月二十六日,本集團與一名 租戶就出租一項投資物業達成一份為期二十 年之租賃協議,按協議該租戶同意代本集團 承擔該投資物業的裝修費用197.933.000港 元,以代替支付給本集團為期六年之營業租 賃租金,而餘下年期按協議每月支付營業 租賃租金。於截至二零零五年十二月三十一 日止年度內,本集團與該名租戶修訂條款, 由本集團承擔該投資物業的裝修費用修訂為 67,308,000港元,而餘下年期租戶應付每年 營業租金將會減少。按此等安排,減少由 本集團承擔之裝修費用130,625,000港元被 分類為一名租戶之遞延租金收入,並將會按 尚餘之租賃年期十七年以百線法計入損益內 作為租金收入。於二零一零年十二月三十一 日,將於一年內計入損益之一名租戶之遞延 租金收入為8,461,000港元(二零零九年: 8,173,000港元)已包括在貿易及其他應付賬 款內。

The amounts are unsecured, interest-free and repayable on demand.

43. DEFERRED RENTAL INCOME FROM **A TENANT**

On 26th May, 2002, the Group entered into a tenancy agreement with a tenant in respect of leasing of an investment property for a period of 20 years. Pursuant to the agreement, the tenant agreed to bear the costs of fitting out works of the investment property at an agreed amount of HK\$197,933,000 payable on behalf of the Group in lieu of paying operating lease rental to the Group for a period of 6 years, and paying a monthly operating lease rental over the remaining lease period. During the year ended 31st December, 2005, the Group revised the terms of the lease and determined with the tenant that the costs of fitting out works of the investment property to be borne by the Group would be revised to HK\$67,308,000 and the annual operating rental payable by the tenant for the remaining period would be reduced. Taking consideration of the substance of the arrangements, the reduction of costs of fitting out works to be borne by the Group of HK\$130.625.000 was reclassified as deferred rental income from a tenant and is released to the profit or loss as rental income on a straight-line basis over the remaining lease term of 17 years. At 31st December, 2010, deferred rental income from a tenant to be released within one year of HK\$8,461,000 (2009: HK\$8,173,000) has been included in trade and other payables.

Notes to the Consolidated Financial Statements (For the year ended 31st December, 2010)

44. 會籍債券

會籍債券為高爾夫保證金,此保證金需於會 員入會後二十年退還,亦可用於抵扣會員於 高爾夫球場內購買別墅之成本。

於二零一零年十二月三十一日,會籍債券 43,576,000港元(二零零九年:40,268,000港 元)被分類為待售資產之相關負債。

45. 遞延税項

於本年度及過往年度確認的主要遞延税項負 倩和資產及其變動如下:

44. MEMBERSHIP DEBENTURES

Membership debentures represent golf guarantee fees which are refundable to members twenty years after joining the golf club or can be used by members to set off against the cost of purchasing villas at the golf course.

At 31st December, 2010, membership debenture amounting to HK\$43,576,000 (2009: HK\$40,268,000) was reclassified as liabilities associated with assets classified as held for sale.

45. DEFERRED TAXATION

The following are the major deferred tax liabilities and assets recognised and movements thereon during the current and prior years:

| | | 業務合併 Business combinations (<i>附註a</i>) (Note a) 千港元 HK\$'000 | 重估物業 Revaluation of properties 千港元 HK\$'000 | 按照本集團 會計政策 作出調整 Adjustments to conform to the Group's accounting policies (附註b) (Note b) 干港元 HK\$'000 | 未分派盈利 之預提税 Withholding tax on undistributed earnings 千港元 HK\$'000 | 抵銷已計入 物業內之 公司間費用 Elimination of inter- company charges in properties (附註c) (Note c) 干港元 HK\$'000 | 税項虧損 Tax losses 千港元 HK\$'000 | 其他 Others 千港元 HK\$'000 | 總計 Total 千港元 HK\$'000 |
|-----------------------------|---|---|---|--|--|---|---|--|--|
| 本集團 | THE GROUP | | | | | | | | |
| 於二零零九年一月一日 | At 1st January, 2009 | 903,512 | 313,339 | (26,826) | 6,549 | (26,751) | (4,200) | - | 1,165,623 |
| 於年內自收益(撥回)扣除 由收購一間附屬公司產生 | (Credit) charge to income for the year Arising on acquisition of a subsidiary | (1,585) | 143,313 | (40,447) | 16,548 | - | - | 210 | 118,039 |
| (附註11) | (note 11) | 46,317 | - | (4,133) | - | - | - | - | 42,184 |
| 視作收購資產之增加 於出售附屬公司時撇除 | Addition on deemed acquisition of assets Elimination on disposal of subsidiaries | - | - | 36,483 | - | - | - | - | 36,483 |
| <i>(附註8)</i> 於出售一項物業發展 | (note 8) Elimination on disposal of a property | - | - | (3,977) | - | - | - | - | (3,977) |
| 項目時撤除 | development project | - | - | 2,471 | - | - | - | - | 2,471 |
| 分類為待售 | Reclassified as held for sale | - | - | (6,934) | - | | - | - | (6,934) |
| 於二零零九年十二月三十一日 | At 31st December, 2009 | 948,244 | 456,652 | (43,363) | 23,097 | (26,751) | (4,200) | 210 | 1,353,889 |
| 匯兑調整 | Exchange adjustments | 1,819 | 18,686 | (1,969) | - | - | (148) | - | 18,388 |
| 於年內自收益(撥回)扣除 | (Credit) charge to income for the year | (12,297) | 109,725 | (71,153) | 15,521 | - | - | (94) | 41,702 |
| 分類為待售 | Reclassified as held for sale | - | - | 836 | - | - | - | - | 836 |
| 於二零一零年十二月三十一日 | At 31st December, 2010 | 937,766 | 585,063 | (115,649) | 38,618 | (26,751) | (4,348) | 116 | 1,414,815 |

Notes to the Consolidated Financial Statements (For the year ended 31st December, 2010)

45. 遞延税項(續)

45. DEFERRED TAXATION (CONTINUED)

附屬公司之未分派盈利 **Undistributed earnings** of subsidiaries

千港元 HK\$'000

本公司

於二零零九年一月一日 於年內自收益扣除

於二零零九年十二月三十一日及 於二零一零年十二月三十一日

THE COMPANY

At 1st January, 2009 1,557 Credit to income for the year (1,557)

At 31st December, 2009 and at 31st December, 2010

附註:

- (a) 指購入附屬公司時對資產及負債公允價值作出 調整而產生之臨時差異稅項影響。
- (b) 主要指若干附屬公司為按照本集團確認收入及 將物業發展成本資本化之政策對管理賬目作出 調整而產生之臨時差異稅項影響。
- (c) 指抵銷計入附屬公司的發展中物業、已竣工物 業存貨及投資物業成本之公司間費用而產生之 臨時差異税項影響。

若干遞延税項資產及負債因應綜合財務狀況 表呈示用途而作出抵銷,以下為遞延税項結 餘用作財務報告用途時作出的分析:

Notes:

- (a) This represents the tax effect of the temporary differences arising from the fair value adjustments to the carrying amounts of assets and liabilities upon acquisition of subsidiaries.
- (b) This mainly represents the tax effect of the temporary differences arising from the adjustments to management accounts of certain subsidiaries to conform to the Group's policies of revenue recognition and capitalisation of property development cost.
- (c) This represents the tax effect of the temporary differences arising from the elimination of inter-company charges originally capitalised as cost of properties under development, inventories of completed properties and investment properties of subsidiaries.

For the purpose of presentation in the consolidated statement of financial position, certain deferred tax assets and liabilities have been offset. The following is the analysis of the deferred tax balances for financial reporting purposes:

| | 2010 | 2009 |
|--------------------------|-----------|-----------|
| | 千港元 | 千港元 |
| | HK\$'000 | HK\$'000 |
| | | |
| Deferred tax liabilities | 1,452,374 | 1,372,273 |
| Deferred tax assets | (37,559) | (18,384) |
| | | |
| | 1,414,815 | 1,353,889 |

遞延税項負債 遞延税項資產

Notes to the Consolidated Financial Statements (For the year ended 31st December, 2010)

45. 遞延税項(續)

於報告期末,本集團擁有可抵銷未來溢利之 未動用税項虧損376,020,000港元(二零零九 年:350,418,000港元)。此税項虧損中之 17,392,000港元(二零零九年:16,800,000 港元)已確認為遞延税項資產。由於無法 預知未來溢利,故並無就餘下之稅項虧損 358.628.000港元(二零零九年:333.618.000 港元)確認遞延税項資產。未確認税項虧損 包括將於二零一五年以前逐漸地到期之虧損 320,408,000港元(二零零九年:300,803,000 港元)。其他虧損可以無限期保留。

於報告期末,本集團其他可予扣減之暫時 差 異 為 524,230,000 港 元 (二 零 零 九 年 : 542,550,000港元)。鑑於未來不大可能有應 課税溢利抵銷可動用之可扣減暫時差異,故 本集團並無就此可扣減暫時差異確認遞延税 項資產。

46.主要非現金交易

於截至二零一零年十二月三十一日止年度 內,本集團的一間共同控制公司分配公 允價值 139,765,000港元(相當於人民幣 118,800,000元)的物業作為股息支付予本集 團。本集團包含該收到之物業(以本集團應佔 共同控制公司之權益扣除物業未實現收益)於 綜合財務狀況表的物業存貨內。

47. 和賃安排

本集團為出租方

於報告期末,若干投資物業之出租期為二十 年,從承租人佔用該物業和經營之日起計算, 並於出租期完結時有續約權。承租人之租金 乃按收入(已扣除增值税)之一定比率計提, 且每年之租金不少於若干金額。其他投資物 業之租賃期由一至十年及大多數租約並無給 予承租人續約權。本集團將在不可撤銷之營 業租賃中最少應收租金如下:

45. DEFERRED TAXATION (CONTINUED)

At the end of the reporting period, the Group has unused tax losses of HK\$376,020,000 (2009: HK\$350,418,000) available for offset against future profits. A deferred tax asset has been recognised in respect of HK\$17,392,000 (2009: HK\$16,800,000) of such losses. No deferred tax asset has been recognised in respect of the remaining HK\$358,628,000 (2009: HK\$333,618,000) due to the unpredictability of future profit streams. Included in unrecognised tax losses are losses of HK\$320,408,000 (2009: HK\$300,803,000) that will gradually expire until 2015. Other losses may be carried forward indefinitely.

At the end of the reporting period, the Group has other deductible temporary differences of HK\$524,230,000 (2009: HK\$542,550,000). No deferred tax asset has been recognised in relation to such deductible temporary difference as it is not probable that taxable profit will be available against which the deductible temporary differences can be utilised.

46. MAJOR NON-CASH TRANSACTIONS

During the year ended 31 December 2010, a jointly controlled entity of the Group distributed properties with fair value of HK\$139,765,000 (equivalent to RMB118,800,000) as dividend paid to the Group. The Group included the properties received (net of unrealised gain on the properties attributable to the Group's interest in jointly controlled entity) in inventories of properties in the consolidated statement of financial position.

47. LEASE ARRANGEMENTS

The Group as lessor

At the end of the reporting period, certain investment properties are leased out for a period of 20 years from the date of commencement of operation of a lessee that occupies the properties, with a renewal option at the end of the lease. The rentals are calculated at a certain percentage of the revenue (net of value added tax) of the lessee, with a minimum annual rental. Other investment properties were leased out for periods ranging from 1 to 10 years and the majority of the leases did not have any renewal options given to the lessees. The Group had contracted with tenants for the following future minimum lease payments:

Notes to the Consolidated Financial Statements (For the year ended 31st December, 2010)

47. 租賃安排(續)

47. LEASE ARRANGEMENTS (CONTINUED)

本集團為出租方(續)

The Group as lessor (continued)

| | | 本集 | 惠 |
|------------------|--|----------|----------|
| | | THE GI | ROUP |
| | | 2010 | 2009 |
| | | 千港元 | 千港元 |
| | | HK\$'000 | HK\$'000 |
| | | | |
| 於一年之內 | Within one year | 197,717 | 206,852 |
| 於第二年至第五年(包括首尾兩年) | In the second to fifth years inclusive | 310,817 | 302,576 |
| 於五年之後 | After five years | 220,426 | 264,956 |
| | | | |
| | | 728,960 | 774,384 |

於本期間確認為收入的或有租金為 25,118,000港元(二零零九年:22,750,000港 元)。

Contingent rents recognised in income for the period amounted to HK\$25,118,000 (2009: HK\$22,750,000).

本集團為承租方

The Group as lessee

於報告期末,本集團承諾將會按以下時間根 據不可撤消的營業租賃支付有關物業之未來 最低租金:

At the end of the reporting period, the Group had commitments for future minimum lease payments under non-cancellable operating leases in respect of rented premises which fall due as follows:

2010

| | | 十港兀 | 十港兀 |
|------------------|--|----------|----------|
| | | HK\$'000 | HK\$'000 |
| | | | |
| 於一年之內 | Within one year | 3,374 | 3,051 |
| 於第二年至第五年(包括首尾兩年) | In the second to fifth years inclusive | 7,598 | 2 |
| 於五年之後 | After five years | 9,085 | |
| | | | |
| | | 20,057 | 3,053 |
| | | | |

營業租賃費用乃指本集團對於若干辦公樓物 業之應付租金。租約經議定的租賃期為一至 二十年,租金不變。

Operating lease payments represent rentals payable by the Group for certain of its office properties. Leases are negotiated for a term ranging from one to twenty years at fixed rentals.

2009

Notes to the Consolidated Financial Statements (For the year ended 31st December, 2010)

48. 資本承諾 **48. CAPITAL COMMITMENTS**

| | | 本集團 | | 本公司 | |
|------------|---|-----------|----------|----------|----------|
| | | THE G | ROUP | THE CO | MPANY |
| | | 2010 | 2009 | 2010 | 2009 |
| | | 千港元 | 千港元 | 千港元 | 千港元 |
| | | HK\$'000 | HK\$'000 | HK\$'000 | HK\$'000 |
| | | | | | |
| 已簽約承諾之資本 | Capital expenditure in respect of | | | | |
| 支出為: | contracted commitments for: | | | | |
| - 購買國內之土地 | acquisition of land use rights | | | | |
| 使用權 | in the PRC | 1,202,328 | 840,884 | _ | - |
| - 購買物業、廠房及 | acquisition of property, | | | | |
| 設備 | plant and equipment | 2,075 | 34,542 | _ | - |
| -購買一間附屬公司 | acquisition of a subsidiary | _ | 6,023 | _ | - |
| 一購買可供出售 | acquisition of available-for-sale | | | | |
| 投資 | investment | 128,310 | 148,200 | - | _ |

49. CONTINGENT LIABILITIES 49. 或有負債

(a) 本 公 司 及 本 集 團 (a) At 31st December, 2010, the Company and the Group had guarantees as follows: 於二零一零年十二月 三十一日之擔保如下:

| | | 本集團 | | 本公司 | |
|---|--|----------|----------|-------------|-----------|
| | | THE G | ROUP | THE COMPANY | |
| | | 2010 | 2009 | 2010 | 2009 |
| | | 千港元 | 千港元 | 千港元 | 千港元 |
| | | HK\$'000 | HK\$'000 | HK\$'000 | HK\$'000 |
| 就給予物業購買者之 按揭貸款向銀行 作出擔保 就給予附屬公司備用及 已動用之銀行 信貸向銀行 | Guarantees given to banks in respect of mortgage loans granted to property purchasers Guarantees given to banks in respect of banking facilities granted and utilised by | 209,924 | 153,863 | - | - |
| 作出擔保 | the subsidiaries | | - | 1,649,540 | 1,608,392 |

Notes to the Consolidated Financial Statements (For the year ended 31st December, 2010)

49.或有負債(續)

(b) 由一間共同控制公司持有而賬面值為7,035,000港元的部份待發展物業正被當地機關進行閑置土地調查。該塊由共同控制公司持有之土地擁有若干張土地使用證,除了兩張土地使用證之土地部份作為整個項目餘下發展外,約佔一半的土地發展已完成或正在開發。

另外,賬面值為204,717,000港元(包括於分類為待售資產)之待發展物業的再開發時限已經屆滿。為符合當地機關的要求,本集團已作出重組該待發展物業的擁有權的申請及新的附屬公司將會成立以持有及發展該物業。

本集團一塊賬面值為679,000,000港元的 投資物業土地正被當地機關進行閑置土地 調查。第一期發展的基礎工作已於本年度 展開。

本集團現正與當地機關緊密治商防止被分類為閒置土地,包括商討發展方案之可行性。根據法律意見,本集團已對有關問題作出評估,並認為有關土地被沒收之情況可能不會發生。

(c) 一名先前購入深圳一項物業之買家,向本 公司一間全資附屬公司提出法律訴訟, 要求撤銷銷售合同及索回已付樓款合共 約135,327,000港元及賠償。賬面值為 44,117,000港元的已竣工物業存貨由法 院保管持有。於二零零七年及二零零八 年,訂約方達成有條件和解協議;據此物 業買家同意就有關案件進行和解,條件 是本集團須安排以物業買家之名義發出 標的物業之產權證。由於部份標的物業 之產權證已發出給物業買家,於二零一 零年三月及二零一一年一月, 賬面總值 為25,527,000港元之法院保管物業已交 還本集團。預期餘下標的物業之產權證 以物業買家之名義發出後,餘下賬面值為 18,590,000港元現由法院存管之物業將 交還本集團。

49. CONTINGENT LIABILITIES (CONTINUED)

(b) A portion of a property for development that is held by a jointly controlled entity with carrying value of HK\$7,035,000 is under idle land investigation by the local authority. The piece of land owned by the jointly controlled entity was entitled for several land use right certificates. The development of approximately half of the piece of land was either completed or under development, except for a portion of the land with 2 land use right certificates for the remaining development of the whole project.

Further development of another property for development of the Group with carrying value of HK\$204,717,000 (included in assets classified as held for sale) has been overdue. In order to comply with the requirements of local authorities, the Group has made application to restructure the ownership of that property for development and new subsidiaries will be established to hold and develop that property.

A land site included in investment property of the Group with carrying value of HK\$679,000,000 is under idle land investigation by the local authority. Foundation works for the first phase of development was commenced during the year.

The Group is currently working diligently to prevent the possible classification as idle land, including negotiating the feasibility of development plans with local authorities. Based on legal advices, the Group has assessed the issue and considers that the idle land confiscation may not materialise.

(c) A property purchaser who previously purchased a property in Shenzhen initiated legal proceedings against a wholly owned subsidiary of the Company to rescind the sale contracts and claim for total sales proceeds paid of approximately HK\$135,327,000 together with compensation. Inventories of completed properties with carrying amount of HK\$44,117,000 were held in the custody of the court. In 2007 and 2008, conditional settlement agreements had reached between the parties whereby the property purchaser agreed to settle the case on condition that the Group has to arrange the issue of ownership certificates of the subject properties under the name of the property purchaser. In March 2010 and January 2011, portions of the properties held in custody of the court with total carrying amount of HK\$25,527,000 were released to the Group as a result of the issue of ownership certificates of part of the subject properties to the property purchaser. It is expected that the remaining properties held in custody of the court with carrying amount of HK\$18,590,000 will be released to the Group following the issue of ownership certificates of the remaining subject properties under the name of the property purchaser.

Notes to the Consolidated Financial Statements (For the year ended 31st December, 2010)

49.或有負債(續)

- (d) 一名分判商控告一間附屬公司,要求 索償有爭議的未付建築費及賠償共約 29,800,000港元。此項仲裁仍然進行 中,但本集團已根據法律意見,對此項索 償進行評估及認為此項索償之最終結果將 對本集團的財務狀況並無重大影響。
- (e) 於一九九八年,本公司收購一間附屬公 司,該附屬公司持有一塊位於中國之土 地,本公司以一間共同控制公司之權益轉 讓給賣方作為支付部份收購代價。該名聲 稱為賣方之實益擁有人向本公司提出法律 訴訟,就此項訴訟本公司於二零零八年三 月份收到法院傳票,由於本公司沒有把該 共同控制公司之股權過戶給賣方名下,賣 方要求履行轉讓共同控制公司權益及索償 22,400,000港元等值之人民幣損失、利 息及其他費用。於二零零九年七月的法庭 裁決判令本公司勝訴,原告已提出上訴。 於二零一零年十一月,高級人民法院判令 重審此案件。本集團已對此項索償進行評 估及在徵求法律意見後,認為此項索償之 最終結果對本集團的財務狀況並無重大影 響。
- (f) 一名水泥業務之前物料供應商向本公司 附屬公司提出法律訴訟,要求索償有爭 議的未付工程及物料供應款及賠償共約 8,212,000港元。法庭裁決判令前物料供 應商勝訴。本集團已提出上訴,而高級人 民法院亦判令重審此案件。本集團已對此 項索償進行評估及在徵求法律意見後,認 為現階段評估可能產生之責任為時尚早。

49. CONTINGENT LIABILITIES (CONTINUED)

- (d) A contractor has applied for arbitration against a subsidiary claiming for outstanding construction costs and compensation of totally approximately HK\$29,800,000 which are being disputed. The arbitration is still in progress, but based on legal opinions, the Group has assessed the claim and considers that the final outcome of the claim will not have material effect on the financial position of the Group.
- (e) In 1998, the Company acquired a subsidiary that held a land site in the PRC with the consideration partially satisfied by disposing of its interest in a jointly controlled entity to the vendor. A person who claimed to be the beneficial owner of the vendor has initiated legal proceeding against the Company, for which proceedings a writ was received by the Company in March 2008, claiming the transfer of the interest in the jointly controlled entity and losses in Renminbi of HK\$22,400,000 equivalent plus interest and other costs on the grounds that the Company had not effectively transferred the legal title to the interest in that jointly controlled entity to the vendor. The court judgement made in July 2009 was held in favour of the Company and the plaintiff had appealed. In November 2010, the Higher Court had ordered retrial to the case. The Group has assessed the claim and obtained legal advice, and considers that the final outcome of the claim will not have material effect on the financial position of the Group.
- (f) A former material supplier of cement business has initiated legal proceeding against subsidiaries of the Company claiming for outstanding construction and material supply costs and compensation of HK\$8,212,000 which are being disputed. The court judgement was held in favour of the former material supplier. The Group had appealed and the Higher Court had ordered retrial to the case. The Group has assessed the claims and obtained legal advice, and considers that it is too early to assess the possible liability at this stage.

Notes to the Consolidated Financial Statements (For the year ended 31st December, 2010)

50.退休福利計劃

本集團參與根據職業退休計劃條例登記之定額供款計劃(「職業退休計劃」)及根據強積金條例於二零零零年十二月成立之強積金計劃(「強積金計劃」)。該等計劃之資產與本集團之資產分開持有,由受保人管理之信託基惠所持有。在強積金計劃成立之前,原為職業退休計劃成員之僱員可選擇繼續參與職業退休計劃或轉至強積金計劃,所有於二零零與強積金計劃。

對於強積金計劃成員,僱員及本集團之供款為僱員每月有關薪金之5%,強制性上限為20,000港元,如員工每月之基本薪金超過20,000港元,本集團亦會作出5%之補充供款。

僱員及本集團之每月供款為職業退休計劃提供資金。按僱員於本集團之工作年資,僱員之供款率為基本薪金之0%至5%,而本集團則作5%至10%之供款。倘若僱員在完全符合獲取全部供款資格前退出職業退休計劃。於截至二零零九年十二月三十一日止年度內及於二零一零年十二月三十一日止年度內,並無因放棄而用作扣減供款金額。於朝末,並無因僱員退出職業退休計劃而放棄之供款可扣減將來應付供款金額。

本公司於中國成立之附屬公司僱員乃由中國 政府運作之國家監管退休福利計劃之成員。 附屬公司之供款為僱員薪金之若干百分比, 作為該退休福利計劃之資金。本集團之唯一 責任為向該退休福利計劃提供特定的供款。

於截至二零一零年十二月三十一日止年度 內,本集團已支付之退休福利計劃供款為 22,931,000港元(二零零九年:15,877,000港 元)。

50. RETIREMENT BENEFIT PLANS

The Group participates in both a defined contribution scheme which is registered under the Occupational Retirement Scheme Ordinance ("ORSO Scheme") and a Mandatory Provident Fund Scheme ("MPF Scheme") established under the Mandatory Provident Fund Ordinance in December 2000. The assets of the schemes are held separately from those of the Group, in funds under the control of trustees. Employees who were members of the ORSO Scheme prior to the establishment of the MPF Scheme were offered a choice of staying within the ORSO Scheme or switching to the MPF Scheme, whereas all new employees joining the Group on or after 1st December, 2000 are required to join the MPF Scheme.

For members of the MPF Scheme, both employees' and the Group's contributions are calculated at 5% of the employee's monthly relevant income, with the mandatory cap of HK\$20,000, and the Group will make 5% top-up contribution if an employee's monthly basic salary exceeds HK\$20,000.

The ORSO Scheme is funded by monthly contributions from the employees at rates ranging from 0% to 5% and from the Group at rates ranging from 5% to 10% of the employee's basic salary, depending on the length of service with the Group. Where there are employees who leave the ORSO Scheme prior to vesting fully in the contributions, the contributions payable by the Group are reduced by the amount of forfeited contributions. During the year ended 31st December, 2009 and 31st December, 2010, there was no forfeited contributions used to set off contributions. At the end of the reporting period, no forfeited contributions, which arose upon employees leaving the ORSO Scheme, are available to reduce the contributions payable in future years.

The employees of the Company's subsidiaries established in the PRC are members of state-managed retirement benefit schemes operated by the PRC government. These subsidiaries are required to contribute certain percentage of payroll costs to the retirement benefit schemes to fund the benefits. The only obligation of the Group with respect to the retirement benefit schemes is to make the specified contributions.

During the year ended 31st December, 2010, the Group made contributions to the retirement benefits schemes of HK\$22,931,000 (2009: HK\$15,877,000).

51. 有關連人士之交易及結餘

51. RELATED PARTY TRANSACTIONS AND BALANCES

本集團與有關連人士之重大交易及結餘如下:

The Group had material transactions and balances with related parties as follows:

2010 2009

| | | | | 2010 千港元 HK\$′000 | 2009 千港元 HK\$'000 |
|-----|---|-----|--|---|---|
| (a) | 新鴻基有限公司(「新鴻基」) (附註(i)) - 已付保險費用 - 租金收入 - 貸款安排費收入 - 利息收入 - 應付金額 - 應收貸款(附註(ii)) - 應收貸款利息 | (a) | Sun Hung Kai & Co. Limited ("SHK") (Note (i)) – Insurance paid – Rental income – Loan arrangement fee income – Interest income – Amounts payable – Loan receivable (Note (ii)) – Loan interest receivable | 2,922 986 934 217 2,758 47,059 61 | 1,129 1,299 - - 2,242 - - |
| (b) | 聯合地產(香港)有限公司(「聯合地產」) (與本公司有共同董事)及 其附屬公司及 其最終控股公司及 其最終控股公司之 附屬公司 (附註(I)) 一已已空期 管理及 管理費 一其他会額 | (b) | Allied Properties (H.K.) Limited ("APL") (and which have common directors with the Company) and its subsidiaries and its ultimate holding company and subsidiaries of its ultimate holding company (Note (i)) Rent, property management and air-conditioning fees paid Management fee Sundry expenses Amounts payable | 2,465 14,140 1,088 4,960 | 2,157 12,880 - 3,522 |
| (c) | 少數股東 一 水泥生產設備之 租金費用 一 管理費 | (c) | Minority shareholders – Rental expenses for cement production facilities – Management fee | _ 1,399 | 1,427 600 |
| (d) | 本公司一位非執行董事為 其合作夥伴之 公司 一 法律及專業費用 | (d) | A company of which a non-executive director of the Company is a partner – Legal and professional fees | 2,174 | 1,963 |
| (e) | 主要管理層人員 薪酬 - 薪金及其他短期 福利 - 退休福利費用 | (e) | Key management personnel compensation – Salaries and other short-term benefits – Post-employment costs | 23,546 595 | 13,302 467 |
| (f) | 一間公司與本公司有一位共同董事一利息收入擔保費收入收購一間附屬公司(附註11)一其他應收賬款 | (f) | A company which has a director common to the Company – Interest income – Guarantee fee income – Acquisition of a subsidiary (note 11) – Other receivable | <u>-</u> | 489 570 200,000 3 |
| (g) | 本公司一位非執行董事之 一位近親有 重大影響力之 公司 一利息收入 一貸款安排費收入 一應收貸款 | (g) | A company which is significantly influenced by an individual who is a close family member of a non-executive director – Interest income – Loan arrangement fee income – Loan receivable | 10,800 - - | 17,859 1,600 270,000 |
| (h) | 共同控制公司 — 利息收入 — 已收出售一間附屬公司所得 (附註8) | (h) | Jointly controlled entities – Interest income – Proceed on disposal of a subsidiary received (note 8) | 7,641 _ | 27,135 413,419 |
| | (11) 64-7 | | , | | -, |

Notes to the Consolidated Financial Statements (For the year ended 31st December, 2010)

51.有關連人士之交易及結餘(續)

本集團若干主要管理層人員從一家擁有本公司重大權益之公司或其全資附屬公司收取酬金。該公司向本集團提供管理服務,並向本集團就該等人員及其他並非本集團之主要管理層人員所提供服務收取費用,該費用已包括在此附許(b)部份所披露之管理費中。

上述之管理費乃按管理層於本集團事務所付出之時間計算,並可分配至上述主要管理層人員。總分配金額為7,609,000港元(二零零九年:4,032,000港元),並已包括在上述之主要管理層人員薪酬內。

於二零零九年十二月三十一日,於此附註(g) 部份披露的應收一間公司(本公司一位非執行董事之一位近親有重大影響力之公司)之270,000,000港元貸款已於二零一零年歸還。

附註:

- (i) 於二零一零年四月十九日,新鴻基與其母公司聯合地產訂立了一份收購協議,據此新鴻基出售本公司全部已發行股本之38.06%,即新鴻基於本公司之所有權益。於二零一零年六月二十八日交易完成後,聯合地產成為本公司有重大影響力之主要股東。
- (ii) 應收貸款為無抵押貸款,年利率為4.25% 並需於二零一二年十一月償還。

51.RELATED PARTY TRANSACTIONS AND BALANCES (CONTINUED)

Certain key management personnel of the Group received remuneration from a company, or a wholly owned subsidiary of such company, which has significant beneficial interests in the Company. Such company provided management services to the Group and charged the Group a fee, which has been included in management fee as disclosed in part (b) of this note, for services provided by those personnel as well as others who were not key management personnel of the Group.

The above-mentioned management fee is calculated by reference to the time devoted by the management personnel on the affairs of the Group and can be apportioned to the above key management personnel. The total of such apportioned amounts, which has been included in the key management personnel compensation above, is HK\$7,609,000 (2009: HK\$4,032,000).

At 31st December, 2009, the loan receivable of HK\$270,000,000 from the company (which is significantly influenced by an individual who is a close family member of a non-executive director of the Company) as disclosed in part (g) of this note has been fully paid in 2010.

Notes:

- (i) On 19th April, 2010, SHK entered into the Acquisition Agreement with its parent company, APL, where SHK disposed of 38.06% of the total issued share capital of the Company which represents the entire interest of SHK in the Company. Upon completion on 28th June, 2010, APL became a major shareholder with significant influence on the Company.
- (ii) The loan receivable bear interest at 4.25% per annum, is unsecured and repayable in November 2012.

Notes to the Consolidated Financial Statements (For the year ended 31st December, 2010)

52. 資產抵押

於二零一零年十二月三十一日,

- (a) 本集團將由若干附屬公司持有之銀行存 款、物業、廠房及設備、待發展物業、發 展中物業、已竣工物業存貨、投資物業及 持作買賣投資賬面值分別為241,433,000 港元(二零零九年:537.316.000港 元)、254,904,000港元(二零零九年: 141,939,000 港 元)、600,552,000 港 元(二零零九年:763,706,000港元)、 1,234,304,000 港元(二零零九年: 667,360,000 港 元)、374,370,000 港 元(二零零九年:404,821,000港元)、 5,268,151,000 港 元 (二 零 零 九 年 : 4,435,357,000港元)及4,987,000港元 (二零零九年:無)給銀行作為本集團獲授 銀行信貸之抵押。
- (b) 本集團將賬面值1,792,000港元(二零零九 年:1,641,000港元)之待發展物業(包含 於分類為待售資產)作為其他貸款之抵押。
- (c) 本集團將賬面值分別為45,882,000港元 (二零零九年:無)及115,690,000港元 (二零零九年:無)之銀行存款及物業、廠 房及設備作為應付票據之抵押。
- (d) 本集團將銀行存款867,000港元(二零零 九年:6,202,000港元)給銀行作為物業買 家獲授按揭貸款之抵押。
- (e) 本集團之若干資產,按附註49(c)所述, 現由法院保管持有。

52. PLEDGED ASSETS

At 31st December, 2010,

(a) Bank deposits, property, plant and equipment, properties for development, properties under development, inventories of completed properties, investment properties and held-fortrading investments of certain subsidiaries with carrying values of HK\$241,433,000 (2009: HK\$537,316,000), HK\$254,904,000 (2009: HK\$141,939,000), HK\$600,552,000 (2009: HK\$763,706,000), HK\$1,234,304,000 (2009: HK\$667,360,000), HK\$374,370,000 (2009: HK\$404,821,000), HK\$5,268,151,000 (2009: HK\$4,435,357,000) and HK\$4,987,000 (2009: nil) respectively were pledged to banks for banking facilities granted to the Group.

- (b) Properties for development (included in assets classified as held for sale) with carrying value of HK\$1,792,000 (2009: HK\$1,641,000) were pledged against other loans.
- (c) Pledged of bank deposits and property, plant and equipment with carrying value of HK\$45,882,000 (2009: nil) and HK\$115,690,000 (2009: nil) respectively were pledged against the bills payable.
- (d) Bank deposits with carrying value of HK\$867,000 (2009: HK\$6,202,000) were pledged against mortgage loans granted to property purchasers.
- (e) Certain assets of the Group are under the custody of courts, as described in note 49(c).

53.主要附屬公司詳情

53. PARTICULARS OF PRINCIPAL SUBSIDIARIES

除另有説明外,所有主要附屬公司均在香港 註冊成立,並皆主要在香港經營運作,詳情 如下:

Particulars of principal subsidiaries which are incorporated and are operating principally in Hong Kong except where otherwise indicated are as follows:

已發行普通股股本面值/

| 附屬公司名稱 Name of subsidiary | 已發行繳足 普通股股本/ 已繳足註冊資本 Paid up issued ordinary share capital/Paid up registered capital | | | | | 主要業務 Principal activities |
|---|--|-----------|-----------|-----------|-----------|---|
| | | 2010 % | 2009 % | 2010 % | 2009 % | |
| All – Shanghai Inc. (iii) | US\$15,376,500 | 83.33 | 83.33 | 83.33 | 83.33 | 水泥業務 Cement business |
| All – cement Limited (iii) | US\$1 | 100 | 100 | 100 | 100 | 投資控股 Investment holding |
| 北京南湖花園公寓有限公司 ⁽ⁱⁱ⁾ Beijing Nanhu Huayuan Apartment Co., Ltd. ⁽ⁱⁱ⁾ | US\$15,600,000 | 100 | 100 | 100 | 100 | 物業發展及投資 Property development and investment |
| CBI投資有限公司 CBI Investment Limited | HK\$151,031,629 | 99.97 | 99.97 | 99.97 | 99.97 | 投資控股 Investment holding |
| 長春天安房地產開發有限公司 ⁽ⁱⁱ⁾ Changchun Tian An Real Estate Development Co., Ltd. ⁽ⁱⁱ⁾ | RMB50,000,000 | 100 | 100 | 100 | 100 | 物業發展 Property development |
| 常州天安城市發展有限公司 ⁽ⁱⁱ⁾ Changzhou Tian An City Development Co., Ltd. ⁽ⁱⁱ⁾ | US\$2,650,000 | 100 | 100 | 100 | 100 | 物業發展 Property development |
| 常州天安廣場置業有限公司 ⁽ⁱⁱ⁾ Changzhou Tian An Landmark Co., Ltd. ⁽ⁱⁱ⁾ | US\$8,000,000 | 100 | 100 | 100 | 100 | 物業發展及投資 Property development and investment |

Notes to the Consolidated Financial Statements (For the year ended 31st December, 2010)

53.主要附屬公司詳情(續)

| | 已發行普通股股本面值/ 註冊資本之比例 已發行繳足 普通股股本/ 已繳足註冊資本 Paid up issued ordinary share capital/Paid up Description of nominal value of issued ordinary share capital/ registered capital 本公司*/ 附屬公司持有 held by 本集團應佔 | | | | |). TE NK 76 |
|---|--|-----------|--------------------|-----------|-----------------|---|
| 附屬公司名稱 Name of subsidiary | registered capital | subsid | npany*/ diaries | to the | utable Group | 主要業務 Principal activities |
| | | 2010 % | 2009 % | 2010 % | 2009 % | |
| 常州天安元城房地產發展 有限公司 ⁽ⁱⁱ⁾ Changzhou Tian An Yuan Cheng Real Estate Development Company Limited ⁽ⁱⁱ⁾ | US\$32,300,000 | 100 | 100 | 100 | 100 | 物業發展 Property development |
| 姿彩有限公司() & (iii) Cheerchoice Limited (() & (iii) | US\$1 | 100 | - | 100 | - | 物業投資 Property investment |
| 華萊管理有限公司 Chinaland Management Limited | HK\$200 | 100* | 100* | 100 | 100 | 投資控股 Investment holding |
| 港力物業管理(上海)有限公司 ⁽ⁱⁱ⁾ Cornell Properties Services (Shanghai) Co., Ltd. ⁽ⁱⁱ⁾ | US\$620,000 | 100 | 100 | 100 | 100 | 物業管理及投資控股 Property management and investment holding |
| 大連天安房地產開發有限公司 ⁽ⁱⁱ⁾ Dalian Tian An Property Development Co., Ltd. ⁽ⁱⁱ⁾ | US\$6,800,000 | 60 | 60 | 60 | 60 | 物業發展 Property development |
| 大連天安國際大廈有限公司 ⁽ⁱⁱ⁾ Dalian Tian An Tower Co., Ltd. ⁽ⁱⁱ⁾ | US\$29,000,000 | 100 | 100 | 100 | 100 | 物業發展及投資 Property development and investment |
| 匯江廣瀚有限公司 Grandview Square Limited | HK\$2 | 100 | 100 | 100 | 100 | 物業投資 Property investment |
| 匯江景仕有限公司 Grand Kings Limited | HK\$2 | 100 | 100 | 100 | 100 | 物業投資 Property investment |
| Grand Rise Investments Limited (iii) | US\$1 | 100 | 100 | 100 | 100 | 投資控股 Investment holding |

53.主要附屬公司詳情(續)

| 附屬公司名稱 Name of subsidiary | 已發行繳足 普通股股本/ 已繳足註冊資本 Paid up issued ordinary share capital/Paid up registered capital | 已發行普通股股本面值/ 註冊資本之比例 Proportion of nominal value of issued ordinary share capital/registered capital 本公司*/附屬公司持有held by 本集團應估the Company*/attributable subsidiaries to the Group | | | | 主要業務 Principal activities | |
|---|--|--|-----------|-----------|-----------|---|--|
| | | 2010 % | 2009 % | 2010 % | 2009 % | | |
| 滙江廣景有限公司 GRP VI Limited | HK\$3,756 | 100 | 100 | 100 | 100 | 物業投資 Property investment | |
| 惠陽市淡水新陽城建設有限公司 ⁽ⁱⁱ⁾ Huiyang Danshui Xinyangcheng Construction Company Limited ⁽ⁱⁱ⁾ | HK\$50,000,000 | 100 | 100 | 100 | 100 | 物業投資 Property investment | |
| 賢輝發展有限公司 Jack Rock Development Limited | HK\$550,756,798 | 68.40 | 68.06 | 68.40 | 68.06 | 投資控股 Investment holding | |
| 江門市天安房地產開發建設 有限公司 ⁽ⁱⁱ⁾ Jiangmen City Tian An Property Development Co., Ltd. ⁽ⁱⁱ⁾ | RMB20,000,000 | 100 | 100 | 100 | 100 | 物業發展 Property development | |
| 正景發展有限公司 Join View Development Limited | HK\$2 | 100 | 100 | 100 | 100 | 放款服務 Money lending services | |
| Kylie Nominees Limited | HK\$2 | 100 | 100 | 100 | 100 | 提供代理人服務 Provision of nominee services | |
| 南京天都實業有限公司 [®] Nanjing Tiandu Industry Co., Ltd. [®] | US\$13,500,000 | 100 | 100 | 100 | 100 | 物業發展及投資 Property development and Investment | |
| 太平洋(福州)高爾夫俱樂部有限公司(ii) Pacific (Fuzhou) Golf Club Ltd. (ii) | US\$3,000,000 | 100 | 100 | 68.40 | 68.06 | 經營高爾夫球場 Golf course operation | |

Notes to the Consolidated Financial Statements (For the year ended 31st December, 2010)

53.主要附屬公司詳情(續)

| 附屬公司名稱 Name of subsidiary | 已發行繳足 普通股股本/ 已繳足註冊資本 Paid up issued ordinary share capital/Paid up registered capital | Propo issue 本公 附屬公 held the Con | d by | 主要業務 Principal activities | | |
|--|--|--|------|------------------------------|------|--|
| | | 2010 % | 2009 | 2010 % | 2009 | |
| 山東聯合王晁水泥有限公司 ⁽ⁱⁱ⁾ Shandong Allied Wangchao Cement Limited ⁽ⁱⁱ⁾ | US\$13,582,000 | 100 | 100 | 100 | 100 | 生產及分銷水泥和熟料 Manufacture and distribution of cement and clinker |
| 山東上聯水泥發展有限公司 ⁽ⁱⁱ⁾ Shandong Shanghai Allied Cement Co., Ltd. ⁽ⁱⁱ⁾ | US\$1,000,000 | 100 | 100 | 100 | 100 | 生產及分銷水泥和熟料 Manufacture and distribution of cement and clinker |
| 上海聯合水泥有限公司 ⁽ⁱⁱ⁾ Shanghai Allied Cement Co., Ltd. ⁽ⁱⁱ⁾ | US\$24,000,000 | 60 | 60 | 50 | 50 | 生產及分銷水泥和熟料 Manufacture and distribution of cement and clinker |
| 上聯水泥集團有限公司 Shanghai Allied Cement Holdings Limited | HK\$10,000,000 | 100 | 100 | 100 | 100 | 投資控股 Investment holding |
| 上海凱恒置業有限公司 [®] Shanghai Greentree I Company, Ltd. [®] | RMB275,933,200 | 100 | 100 | 100 | 100 | 物業發展 Property development |
| 上海凱隆置業有限公司 [®] Shanghai Greentree II Company, Ltd. [®] | RMB266,315,300 | 100 | 100 | 100 | 100 | 物業發展 Property development |
| 上海海柏置業有限公司 [®] Shanghai Haibo Real Estate Limited [®] | RMB260,000,000 | 100 | 100 | 100 | 100 | 物業投資 Property investment |
| 上海海廣房地產經營有限公司 ⁽ⁱⁱ⁾ Shanghai Haiguang Real Estate Holdings Limited ⁽ⁱⁱ⁾ | RMB37,000,000 | 100 | 100 | 100 | 100 | 物業投資 Property investment |

53.主要附屬公司詳情(續)

| | 已發行繳足 普通股股本/ 已繳足註冊資本 Paid up issued ordinary share capital/Paid up | Propo issue 本公 附屬公 held | | | | |
|---|---|-------------------------------------|-------|-----------|------------------------|---|
| 附屬公司名稱 Name of subsidiary | registered capital | the Company*/ subsidiaries | | attrib | 團應佔 utable Group | 主要業務 Principal activities |
| , | | 2010 % | 2009 | 2010 % | 2009 | |
| 上海海森置業有限公司 ⁽ⁱⁱ⁾ Shanghai Haisen Real Estate Limited ⁽ⁱⁱ⁾ | RMB140,000,000 | 100 | 100 | 100 | 100 | 物業投資 Property investment |
| 上海海逸置業有限公司 [®] Shanghai Haiyi Real Estate Limited [®] | RMB66,000,000 | 100 | 100 | 100 | 100 | 物業投資 Property investment |
| 上海佘山鄉村俱樂部有限公司 ⁽ⁱⁱ⁾ Shanghai Sheshan Country Club Company Limited ⁽ⁱⁱ⁾ | US\$36,240,000 | 100 | 100 | 100 | 100 | 物業發展 Property development |
| 上海天安中心大廈有限公司 ⁽ⁱⁱ⁾ Shanghai Tian An Centre Building Co., Ltd. ⁽ⁱⁱ⁾ | US\$28,000,000 | 98 | 98 | 98 | 98 | 物業發展及投資 Property development and investment |
| 上海天安河濱花園有限公司 ⁽ⁱⁱ⁾ Shanghai Tianan Riverview Co., Ltd. ⁽ⁱⁱ⁾ | RMB50,000,000 | 99 | 99 | 99 | 99 | 物業發展及投資 Property development and investment |
| 上海天洋房地產有限公司 ⁽ⁱⁱ⁾ Shanghai Tianyang Real Estate Co., Ltd. ⁽ⁱⁱ⁾ | RMB50,000,000 | 80 | 80 | 80 | 80 | 物業發展及投資 Property development and investment |
| 天滿企業有限公司 Sky Full Enterprises Limited | HK\$10 | 100 | 100 | 100 | 100 | 投資控股 Investment holding |
| Strait Investments (Shanghai) Limited (iii) | US\$47,500,000 | 99.99 | 99.99 | 99.99 | 99.99 | 投資控股 Investment holding |
| 新海通有限公司 ⁽ⁱⁱ⁾ Sun Hai Tung Co., Ltd. ⁽ⁱⁱ⁾ | US\$30,000,000 | 100 | 100 | 100 | 100 | 物業發展及投資控股 Property development and investment holding |

53.主要附屬公司詳情(續)

| 附屬公司名稱 Name of subsidiary | 已發行繳足 普通股股本/ 已繳足註冊資本 Paid up issued ordinary share capital/Paid up registered capital | ue of vital/ | 主要業務 Principal activities | | | |
|--|--|---------------------|------------------------------|-----------|------|--|
| | | 2010 % | 2009 | 2010 % | 2009 | |
| 新鴻基(中國)有限公司 [®] Sun Hung Kai (China) Limited [®] | HK\$2,000,000 | 100* | 100* | 100 | 100 | 物業投資 Property investment |
| T.A.秘書服務有限公司 T.A. Secretarial Services Limited | HK\$2 | 100 | 100 | 100 | 100 | 提供秘書服務 Provision of secretarial services |
| Tanya Nominees Limited | HK\$2 | 100 | 100 | 100 | 100 | 提供代理人服務 Provision of nominee services |
| 天安中國置業有限公司 Tian An China Enterprise Limited | HK\$2 | 100* | 100* | 100 | 100 | 投資控股及證券買賣 Investment holding and securities dealing |
| 天安中國酒店房地產投資有限公司 Tian An China Hotel and Property Investments Company Limited | HK\$2 | 100* | 100* | 100 | 100 | 投資控股 Investment holding |
| 天安(珠江)發展有限公司 Tian An Pearl River Company Limited | HK\$2 | 100* | 100* | 100 | 100 | 投資控股 Investment holding |
| 天安(上海)投資有限公司 (「天安上海」) ⁽ⁱⁱ⁾ Tian An (Shanghai) Investments Co., Ltd. ("TASH") ⁽ⁱⁱ⁾ | US\$30,000,000 | 100 ^(iv) | 100 ^(iv) | 100 | 100 | 物業發展及投資及 投資控股 Property development and investment and investment holding |
| 天安(深圳)實業發展有限公司 ⁽ⁱⁱ⁾ Tian An (Shenzhen) Enterprise Development Ltd. ⁽ⁱⁱ⁾ | HK\$150,000,000 | 100 | 100 | 100 | 100 | 物業發展 Property development |

53.主要附屬公司詳情(續)

| 附屬公司名稱 | 已發行繳足 普通股股本/ 已繳足註冊資本 Paid up issued ordinary share capital/Paid up registered | issued ordinary share capital/ registered capital 本公司*/ 附屬公司持有 held by 本集團應佔 | | | | | | |
|---|---|--|-----------|-----------|-----------|--|--|--|
| Name of subsidiary | capital | | liaries | | Group | Principal activities | | |
| | | 2010 % | 2009 % | 2010 % | 2009 % | | | |
| 無錫天安智慧城傳感科技有限公司 ⁽ⁱⁱ⁾ Tianan Intelligent Park Sensory Technology (Wuxi) Co., Ltd. ⁽ⁱⁱ⁾ | RMB74,854,876 | 100 | 100 | 100 | 100 | 物業發展 Property development | | |
| 天安登雲(福建)房地產開發有限公司 ⁽ⁱⁱ⁾ Tianan Summit (Fujian) Real Estate Development Co., Ltd. ⁽ⁱⁱ⁾ | US\$12,000,000 | 100 | 100 | 68.40 | 68.06 | 物業發展 Property development | | |
| 寶溢置業(上海)有限公司 ⁽ⁱⁱ⁾ Value Harvest Real Estate (Shanghai) Co., Ltd. ⁽ⁱⁱ⁾ | US\$16,000,000 | 100 | 100 | 100 | 100 | 物業發展 Property development | | |
| 武漢長福房地產開發有限公司 [®] Wuhan Changfu Property Development Co., Ltd. [®] | RMB10,000,000 | 90 | 90 | 90 | 90 | 物業發展 Property development | | |
| 無錫紅山置業有限公司 ⁽ⁱⁱ⁾ Wuxi Redhill Properties Co., Ltd ⁽ⁱⁱ⁾ | US\$5,000,000 | 95 | 95 | 95 | 95 | 物業發展 Property development | | |
| 無錫天信置業有限公司 ⁽ⁱⁱ⁾ Wuxi Tianxin Properties Co., Ltd. ⁽ⁱⁱ⁾ | US\$18,400,000 | 100 | 100 | 100 | 100 | 物業發展 Property development | | |
| 肇慶高爾夫發展有限公司 ⁽ⁱⁱ⁾ Zhao Qing Golf and Development Co., Ltd. ⁽ⁱⁱ⁾ | US\$12,000,000 | 88 | 88 | 87.97 | 87.97 | 物業發展及經營高爾夫 球場 Property development and golf course operation | | |
| 大連經濟技術開發區金馬大厦 企業有限公司 ⁽⁽⁾⁾ | RMB182,201,790 | 100 | 100 | 100 | 100 | 物業發展 Property development | | |

Notes to the Consolidated Financial Statements (For the year ended 31st December, 2010)

53.主要附屬公司詳情(續)

53. PARTICULARS OF PRINCIPAL SUBSIDIARIES

| 附屬公司名稱 Name of subsidiary | 已發行繳足 普通股股本/ 已繳足註冊資本 Paid up issued ordinary share capital/Paid up registered capital | Propr issu 本公 附屬公 held the Con subsid | 主要業務 Principal activities | | | |
|------------------------------|--|---|------------------------------|-----------|-----------|---|
| | | 2010 % | 2009 % | 2010 % | 2009 % | |
| 南京天寧置業有限公司(ii) | US\$41,000,000 | 100 | 100 | 100 | 100 | 物業發展 Property development |
| 南通天安數碼城開發有限公司⑩ | RMB66,761,650 | 100 | _ | 100 | - | 物業發展 Property development |
| 上海海峽思泉房地產有限公司(11) | US\$50,000,000 | 100 | 100 | 99.99 | 99.99 | 物業發展 Property development |
| 上海凱旋門企業發展有限公司(ii) | RMB50,000,000 | 100 | 100 | 100 | 100 | 物業發展 Property development |
| 天安置業發展(深圳)有限公司(11) | HK\$50,000,000 | 100 | - | 100 | - | 投資控股及管理 Investment holding and management |

附註:

- (i) 主要在中國經營運作。
- (ii) 在中國註冊成立和經營運作。
- (iii) 在英屬維京群島註冊成立。
- 40%權益則由一間附屬公司持有。

Notes:

- (i) Operating principally in the PRC.
- (ii) Established and operating principally in the PRC.
- (iii) Incorporated in the British Virgin Islands.
- (iv) 本公司直接持有天安上海60%權益,而餘下之 (iv) The 60% interest in TASH is held directly by the Company and the remaining 40% is held by a subsidiary.

53.主要附屬公司詳情(續)

53. PARTICULARS OF PRINCIPAL SUBSIDIARIES

以上所列出者乃董事會認為對本集團之業績 或資產有重大影響之附屬公司。董事會認為 列出其他附屬公司之詳情會令資料過於冗長。

The above table lists the subsidiaries of the Company which, in the opinion of the Directors, principally affected the results or assets of the Group. To give details of other subsidiaries would, in the opinion of the Directors, result in particulars of excessive length.

截至本年底並沒有任何附屬公司尚餘債務證 券。

None of the subsidiaries had any debt securities outstanding at the end of the year.

54. 主要聯營公司詳情

54. PARTICULARS OF PRINCIPAL ASSOCIATES

於報告期末,本集團於下列聯營公司擁有權 益,除另有説明外,這些公司均在香港計冊 成立及經營運作:

At the end of the reporting period, the Group had interests in the following associates, all of which are incorporated and are operating principally in Hong Kong except as otherwise indicated:

本集團所持已發行普通股

股本面值/ 註冊資本比例 **Proportion of nominal** value of issued ordinary share capital/ 聯營公司名稱 registered capital 主要業務 Name of associate held by the Group **Principal activities** 2010 2009 % Consco Investment Company Limited 31.25 投資控股 Investment holding 天津國際大廈有限公司(1) (11)及附註9 25 物業投資 Tianjin International Building Co., Ltd. (i) & (ii) & note 9 Property investment

附註:

Notes:

- (i) 在中國註冊成立及經營運作。
- (i) Established and operating in the PRC.
- (ii) 由本集團聯營公司持有之附屬公司。
- (ii) Subsidiaries held by the associates of the Group.

55.主要共同控制公司詳情

55.PARTICULARS OF PRINCIPAL JOINTLY **CONTROLLED ENTITIES**

於報告期末,本集團於下列共同控制公司擁 有權益,該等公司均為在中國成立之有限責 任公司:

At the end of the reporting period, the Group had interests in the following jointly controlled entities which are limited liability companies established in the PRC:

| 共同控制公司名稱 Name of jointly controlled entity | 主要經營地點 Principal place of operation | 本集團所 資本 Proport registere held by th | 比例 tion of d capital | 主要業務 Principal activities | | |
|--|--|--|----------------------------|---|--|--|
| | | 2010 | 2009 | | | |
| | | % | % | | | |
| 北京天安大廈有限公司 Beijing Tian An Building Company Limited | 北京 Beijing | 40 (i) | 40(1) | 物業投資 Property investment | | |
| 廣州市番禺節能科技園發展有限公司 Guangzhou Panyu Hi-Tech Ecological Park Development Co., Ltd. | 番禺 Panyu | 50(ii) | 50(ii) | 物業發展及投資 Property development and investment | | |
| 常州天安數碼城置業有限公司 | 常州 Changzhou | 50 (ii) | 50 ⁽ⁱⁱ⁾ | 物業發展 Property development | | |
| 重慶天安數碼城有限公司 | 重慶 Chongqing | 50 ⁽ⁱⁱ⁾ | _ | 物業發展 Property development | | |
| 東莞市天安數碼城有限公司 | 東莞 Dongguan | 39 (ii) | 39 ⁽ⁱⁱ⁾ | 物業發展 Property development | | |
| 佛山市天安數碼城有限公司 | 佛山 Foshan | 45 (ii) | 45 ⁽ⁱⁱ⁾ | 物業發展及投資 Property development and investment | | |
| 江陰天安數碼城置業有限公司 | 江陰 Jiangyin | 50 ⁽ⁱⁱ⁾ | _ | 物業發展 Property development | | |
| 深圳市天安物業管理有限公司 | 深圳 Shenzhen | 50 | 50 | 物業發展及投資控股 Property development and investment holding | | |

Notes to the Consolidated Financial Statements (For the year ended 31st December, 2010)

55.主要共同控制公司詳情(續)

55. PARTICULARS OF PRINCIPAL JOINTLY **CONTROLLED ENTITIES** (CONTINUED)

| 共同控制公司名稱 Name of jointly controlled entity | 主要經營地點 Principal place of operation | 本集團所 資本比 Proport registered held by th | 比例 ion of d capital | 主要業務 Principal activities |
|---|--|--|---------------------------|--|
| | | 2010 % | 2009 % | |
| 深圳市龍崗天安數碼新城有限公司 | 深圳 Shenzhen | 50 ⁽ⁱⁱ⁾ | 50 ⁽ⁱⁱ⁾ | 物業發展及投資 Property development and investment |
| 深圳天安駿業投資發展有限公司 | 深圳 Shenzhen | 50 | - | 物業發展 Property development |
| 天安數碼城(集團)有限公司 (前稱:深圳天安數碼城有限公司) | 深圳 Shenzhen | 50 | 50 | 物業發展和投資及投資控股 Property development and investment and investment holding |
| 天津天安數碼城有限公司 | 天津 Tianjin | 50 ⁽ⁱⁱ⁾ | - | 物業發展 Property development |

附註:

- (i) 根據合營者之間的合同協議,本集團及其他合 營者對該公司之財務及營運政策擁有共同控制
- (ii) 該公司為一間共同控制公司之附屬公司。

Notes:

- (i) Based on the contractual agreement between the venturers, the Group and other venturers have joint control over the financial and operating policies of the company.
- (ii) The company is a subsidiary of a jointly controlled entity.

財務概要 Financial Summary

| | | 2006 千港元 HK\$'000 | 2007 千港元 HK\$'000 | 2008 千港元 HK\$'000 | 2009 千港元 HK\$'000 | 2010 千港元 HK\$′000 |
|----------------------|--|-------------------------|-------------------------|-------------------------|-------------------------|-------------------------|
| 業績 | RESULTS | | | | | |
| 收入 年內本公司股東應佔 | Revenue Profit for the year attributable | 889,302 | 863,188 | 473,329 | 1,083,528 | 1,411,986 |
| 之溢利 | to owners of the Company | 51,496 | 702,976 | 711,087 | 1,067,379 | 1,432,455 |
| 資產及負債 | ASSETS AND LIABILITIES | | | | | |
| 總資產 | Total assets | 10,864,898 | 14,846,012 | 14,936,023 | 18,985,033 | 20,573,555 |
| 總負債 | Total liabilities | 4,513,721 | 5,582,904 | 4,797,702 | 7,599,516 | 7,207,392 |
| 非控股權益 | Non-controlling interests | 407,173 | 390,549 | 291,234 | 501,201 | 773,574 |
| 本公司股東應佔 之權益 | Equity attributable to owners of the Company | 5,944,004 | 8,872,559 | 9,847,087 | 10,884,316 | 12,592,589 |
| | | 2006 | 2007 | 2008 | 2009 | 2010 |
| 按每股基準 本公司股東應佔(附註) | PER SHARE BASIS ATTRIBUTABLE TO OWNERS OF THE COMPANY (Note) | | | | | |
| 每股基本盈利 (港仙) | Basic earnings per share (HK cents) | 4.39 | 54.55 | 46.98 | 70.84 | 95.07 |
| 每股股息(港仙) | Dividend per share (HK cents) | 2.5 | 10 | 3 | 7 | 10 |
| 每股資產淨值(港元) | Net assets per share (HK\$) | 5.3 | 5.9 | 6.5 | 7.2 | 8.4 |

零零七年之公開發售作出調整。

附註: 二零零六年年度之每股基本盈利已就於二 Note: Basic earnings per share for the year 2006 have been adjusted to reflect the Open Offer in 2007.

