Hong Kong Exchanges and Clearing Limited and The Stock Exchange of Hong Kong Limited takes no responsibility for the contents of this announcement, makes no representation as to its accuracy or completeness and expressly disclaims any liability whatsoever for any loss howsoever arising from or in reliance upon the whole or any part of the contents of this announcement.

康師傅控股

TINGYI (CAYMAN ISLANDS) HOLDING CORP.

康師傅控股有限公司*

(Incorporated in the Cayman Islands with limited liability)
(Stock Code: 0322)

PRESENTATION ON 2023 INTERIM RESULTS

A presentation in relation to the results of Tingyi (Cayman Islands) Holding Corp. and its subsidiaries for the Interim Results for the six months ended 30 June 2023 is appended to this announcement.

By order of the Board

Tingyi (Cayman Islands) Holding Corp.

Ip Pui Sum

Company Secretary

Hong Kong, 22 August 2023

As at the date of this announcement, Mr. Wei Hong-Ming, Mr. Junichiro Ida, Mr. Wei Hong-Chen, Mr. Koji Shinohara, Mr. Yuko Takahashi and Ms. Tseng Chien are executive Directors of the Company. Mr. Hsu Shin-Chun, Mr. Lee Tiong-Hock and Mr. Hiromu Fukada are independent non-executive Directors of the Company.

* For identification purposes only

website: http://www.masterkong.com.cn

http://www.irasia.com/listco/hk/tingyi



Disclaimer



The information contained in this presentation is intended solely for your personal reference. Such information is subject to change without notice and no representation or warranty express or implied is made as to, and no reliance, should be placed on, the fairness, accuracy, completeness or correctness of the information contained in this presentation. This presentation does not intend to provide, and you may not rely on this presentation as providing, a complete or comprehensive analysis of the Company's financial or trading position or prospects. None of the Company nor any of its respective affiliates, advisors or representatives shall have any liability (in negligence or otherwise) whatsoever for any loss or damage howsoever arising from any use of this presentation or its contents or otherwise arising in connection with this presentation.

This presentation contains projections and forward-looking statements that may reflect the Company's current views with respect to future events and financial performance. Readers are cautioned not to place undue reliance on these forward-looking statements which are subject to various risks and uncertainties and no assurance can be given that actual results will be consistent with these forward-looking statements. The Company undertakes no obligation to publicly update or revise any forward-looking statements, whether as a result of new information, future events or otherwise.

This presentation does not constitute an offer or invitation to purchase or subscribe for any securities or financial instruments or the provision of any investment advice, and no part of it shall form the basis of or be relied upon in connection with any contract, commitment or investment decision in relation thereto, nor does this presentation constitute a recommendation regarding the securities or financial instruments of the Company.

Financial Highlights



RMB in Million	1H2023	1H2022	YOY
Revenue	40,907	38,217	7.04%
Gross Profit	12,466	10,786	15.57%
Gross Margin	30.47%	28.22%	2.25ppt
EBITDA	4,302	3,418	25.87%
Net Profit	1,923	1,495	28.66%
Profit Attributable to Owners of the Company	1,638	1,253	30.66%
Net Margin	4.00%	3.28%	0.72ppt
EPS (cents)	29.07	22.25	6.82
Proposed Interim Special Dividend (cents) *	0.00	44.38	-44.38

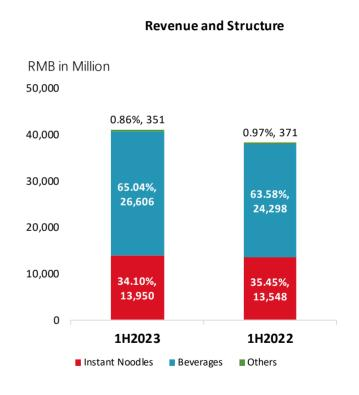
^{*}Comparative figures are re-presented in RMB



Revenue by Segment



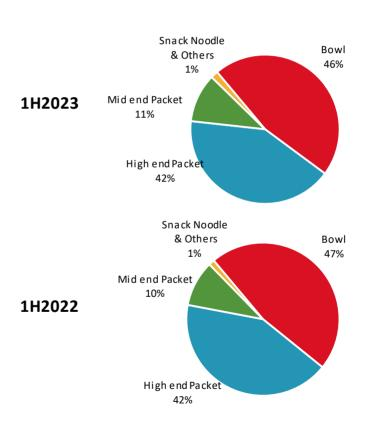
Revenue			Re	venue Struct	ure	
RMB in Million	1H2023	1H2022	YOY	1H2023	1H2022	YOY
Instant Noodles	13,950	13,548	2.97%	34.10%	35.45%	-1.35ppt
Beverages	26,606	24,298	9.50%	65.04%	63.58%	1.46ppt
Others	351	371	-5.49%	0.86%	0.97%	-0.11ppt
Total	40,907	38,217	7.04%	100%	100%	



Instant Noodle Revenue by Product



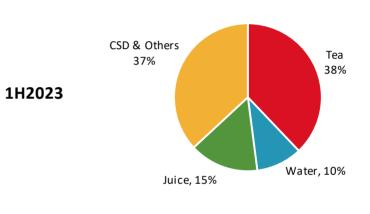
RMB in Million	1H2023	1H2022	YOY
Bowl	6,451	6,356	1.49%
High end Packet	5,804	5,715	1.56%
Mid end Packet	1,473	1,313	12.19%
Snack Noodle & Others	222	164	35.84%
Total	13,950	13,548	2.97%

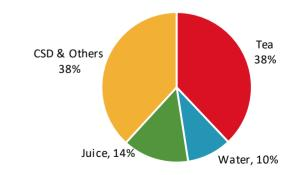


Beverage Revenue by Product



RMB in Million	1H2023	1H2022	YOY
Tea	10,080	9,219	9.34%
Water	2,678	2,331	14.91%
Juice	4,032	3,465	16.36%
CSD & Others	9,816	9,282	5.74%
Total	26,606	24,298	9.50%





1H2022

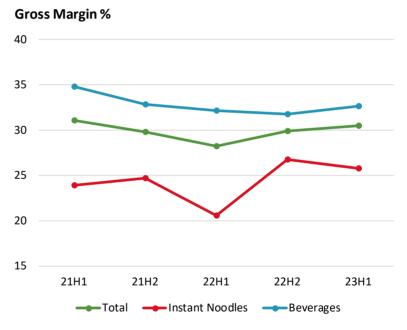
В

Business Review

Gross Margin by Segment



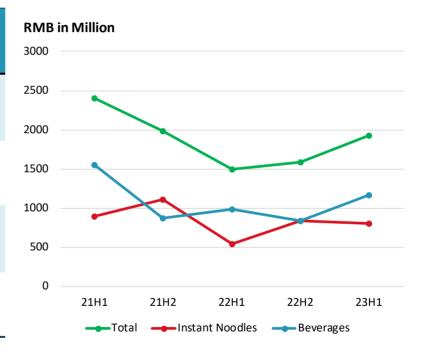
%	1H2023	1H2022	YOY
Instant Noodles	25.83	20.63	5.20ppt
Beverages	32.66	32.14	0.52ppt
Others	49.60	49.12	0.48ppt
Total	30.47	28.22	2.25ppt



Net Profit by Segment



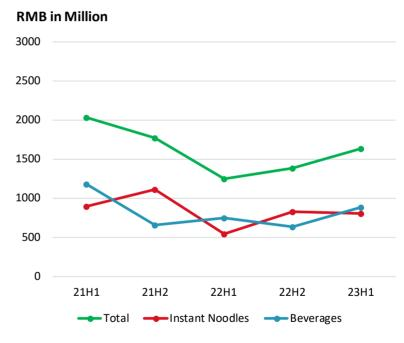
RMB in Million	1H2023	1H2022	YOY
Instant Noodles	806	544	48.11%
Beverages	1,164	986	18.11%
Others	-47	-35	-34.04%
Total	1,923	1,495	28.66%



父牙饮食美好を1世 Life+Delicacy

Profit Attributable to Owners of the Company

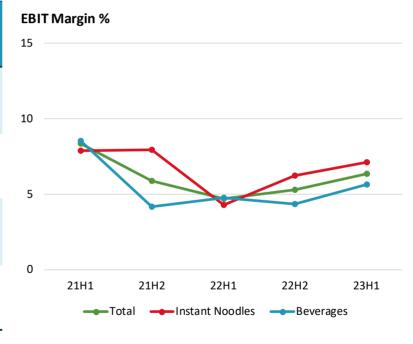
RMB in Million	1H2023	1H2022	YOY
Instant Noodles	806	544	48.11%
Beverages	879	744	18.06%
Others	-47	-35	-34.04%
Total	1,638	1,253	30.66%



EBIT Margin



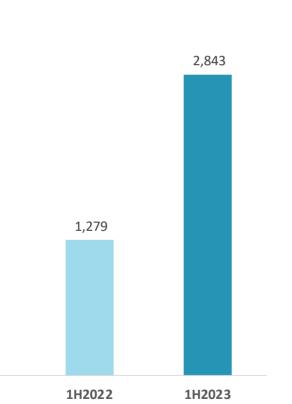
%	1H2023	1H2022	YOY
Instant Noodles	7.14	4.27	2.87ppt
Beverages	5.67	4.77	0.90ppt
Others	28.55	16.68	11.87ppt
Total	6.37	4.71	1.66ppt

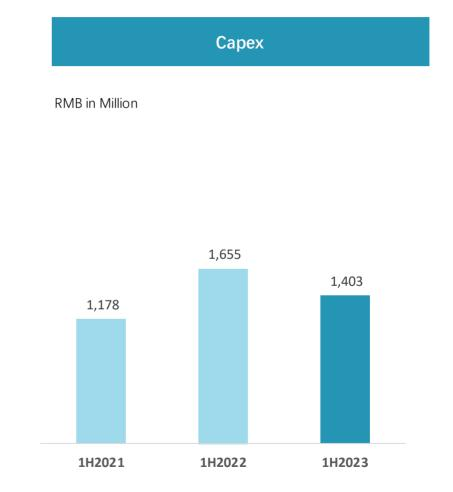


Cash Flow and Capex



Net Cash from Operating Activities RMB in Million 2,843 2,692





1H2021

Key Financial Indicators

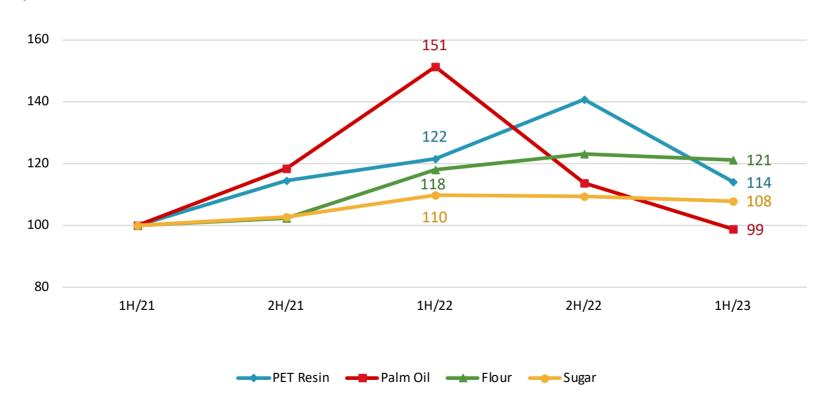


RMB in Million	1H2023	1H2022	YOY
ROA (Annualized)	8.85%	5.80%	3.05ppt
ROE (Annualized)	25.47%	14.72%	10.75ppt
Current Ratio	0.84	0.79	0.05
Gearing Ratio	-29.89%	-46.27%	16.38ppt
A/R Turnover Days	8.65	10.28	-1.63
Finished Goods Turnover Days	18.70	19.21	-0.51

吹ま饮食美好を居 Life+Delicacy

Material Price Index

1H/21=100



吹ま饮食美好を居 Life+Delicacy

Nation-wide Production and Distribution Network

	As at 30/6/2023	As at 31/12/2022
Production Lines		
Instant Noodles	165	165
Beverages	402	399
Others	11	11
Distribution Network		
Sales Office *	349	337
Warehouse	300	322
Wholesaler	81,463	76,528
Direct Retailer	241,697	254,975

^{*} Sales Office: The statistics are based on middle-sized sales units located in prefecture-level cities