

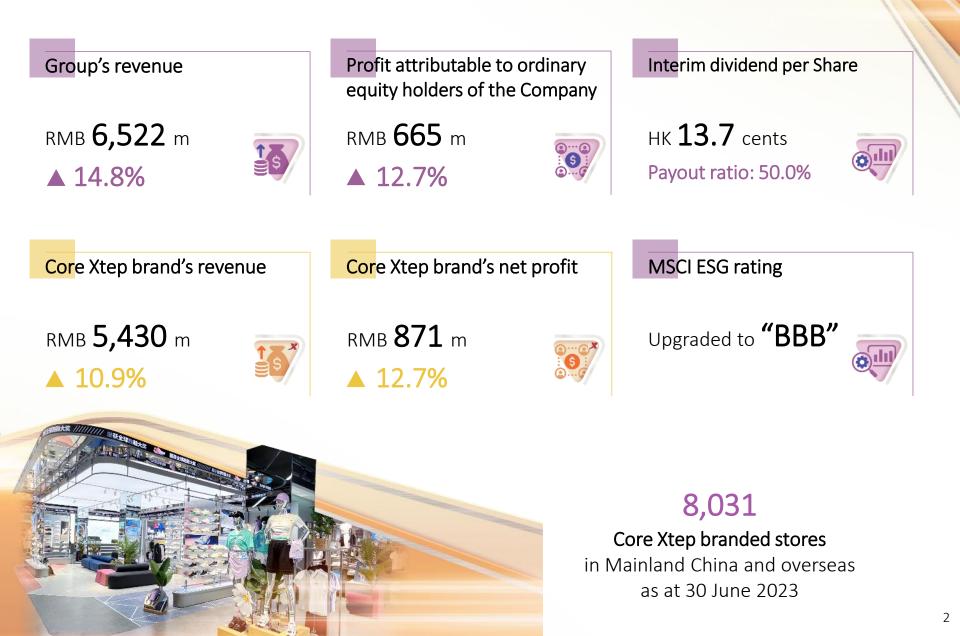
Xtep International Holdings Limited

(Incorporated in the Cayman Islands with Limited Liability) Stock Code: 1368.HK

2023 Interim Results Presentation

23 August 2023

2023 Interim Results Highlights



Financial Review

Consolidated Income Statement

RMB m	1H2023	1H2022	YoY change
Revenue	6,522	5,684	▲ 14.8%
Gross profit	2,797	2,387	▲ 17.2%
Selling & distribution and general & administrative expenses ("SG&A")	2,147	1,702	▲ 26.1%
Operating profit	987	922	▲ 7.0%
Profit attributable to ordinary equity holders	665	590	▲ 12.7%
Basic earnings per Share	RMB 26.4 cents	RMB 23.5 cents	▲ 12.3%
Gross profit margin	42.9%	42.0%	▲ 0.9% pt
SG&A to revenue ratio	32.9%	30.0%	▲ 2.9% pts
Operating profit margin	15.1%	16.2%	▼ 1.1% pts
Net profit margin	10.2%	10.4%	▼ 0.2% pt

Segment Performance¹ (RMB m)

	Mass N	Market	•	Athleisure		Professional Sports (Non-GAAP) Saucony MERRELL			
	1H2023	1H2022	YoY change	1H2023	1H2022	YoY change	1H2023	1H2022	YoY change
Revenue	5,430	4,898	▲ 10.9%	748	629	▲ 18.9%	344	157	▲ 119.9%
Gross profit	2,338	2,067	▲ 13.1%	314	251	▲ 25.3%	197	90	▲ 120.0%
Gross profit margin	43.1%	42.2%	▲ 0.9% pt	42.0%	39.8%	▲ 2.2% pts	57.2%	57.2%	No change
Operating profit / (loss)	1,106	1,008	▲ 9.8%	(66)	(54)	N/A	19	(12)	N/A
Operating profit margin	20.4%	20.6%	▼ 0.2% pt	N/A	N/A	N/A	5.5%	N/A	N/A
Net profit / (loss)	871	773	▲ 12.7%	(73)	(52)	N/A	19 ²	(10)	N/A
Net profit margin	16.0%	15.8%	▲ 0.2% pt	N/A	N/A	N/A	5.6%	N/A	N/A

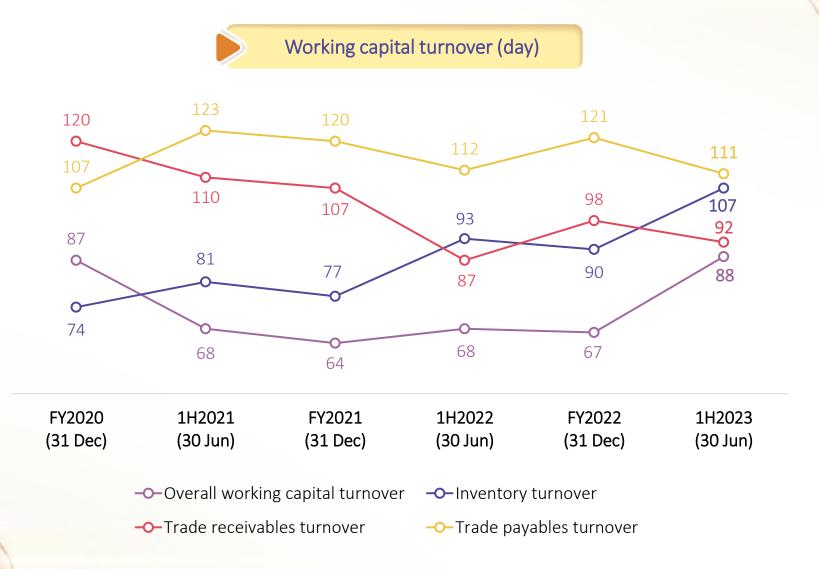
¹ Excluding corporate expenses, net finance costs and tax expenses amounted to RMB142 m and RMB124 m in 1H2023 and 1H2022, respectively

² For Professional Sports segment's GAAP financial highlights, please refer to P.30 of the appendix section

Consolidated Balance Sheet

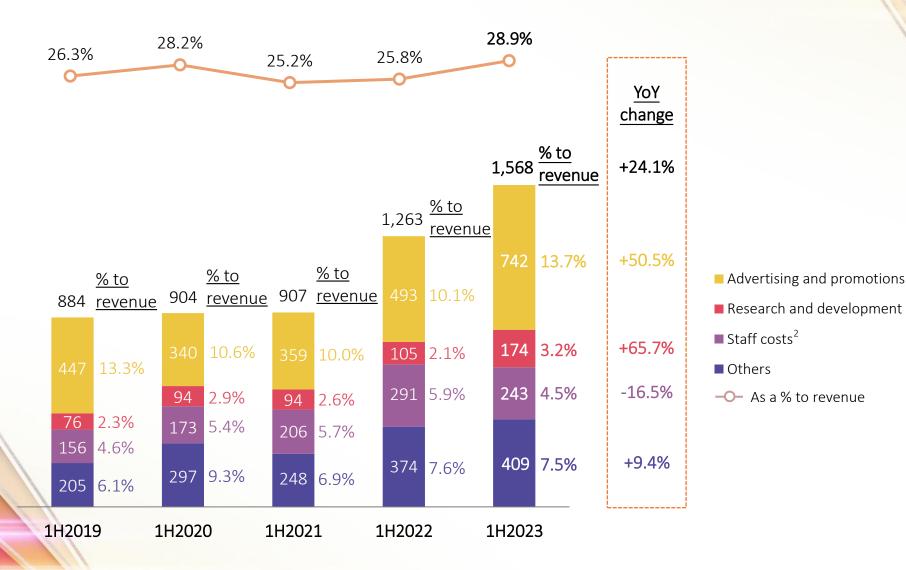
RMB m	30 Jun 2023	31 Dec 2022	Change
Current assets	11,974	12,338	▼ 2.9%
Current liabilities	5,833	6,645	▼ 12.2%
Cash and cash equivalents (A)	3,731	3,414	▲ 9.3%
Pledged bank deposits and term deposits (B)	716	1,047	▼ 31.7%
Bank borrowings (C)	2,398	2,424	▼ 1.1%
Convertible bonds (D)	872	812	▲ 7.3%
Net cash and cash equivalents = (A)+(B)-(C)-(D)	1,177	1,225	▼ 3.9%
Net current assets	6,142	5,693	▲ 7.9%
Current asset ratio (times)	2.1x	1.9x	▲ 0.2x
Shareholders' equity	8,728	8,244	▲ 5.9%
Net assets value per Share	RMB 3.34	RMB 3.15	▲ 6.0%

Group's Working Capital Analysis¹



¹ Remark: Turnover days are calculated on a 12-month rolling basis

Core Xtep Brand – SG&A Analysis¹ (RMB million)



¹ SG&A excluded corporate expenses

² Excluding the staff costs related to manufacturing and R&D


Business Review Mass Market – Core Xtep Brand



Core Xtep Brand – Professional Running



"160X" carbon fiber plate running shoes series



Top 10 Chinese male marathon athletes in 1H2023¹

Ranking	Athlete	Results	Xtep running shoe	
1	He Jie	2:07:30	160X PRO 🧳	
2	Yang Shaohui	2:07:49	160X 3.0 PRO	
3	Feng Peiyou	2:09:21	160X 3.0 PRO	
4	Dong Guojian	2:09:29	160X 3.0 PRO	
6	Wu Xiangdong	2:10:02	160X 3.0 PRO	
7	Huang Yongzheng	2:10:29	160X 3.0 PRO	

42% of the top 100 Chinese male marathon athletes wore Xtep running shoes in 1H2023¹



Stunning marathon performance



Wuhan Marathon Top three titles in male and female races



Beijing Half Marathon Broke the record of domestic half marathon



Huhhot Marathon

Championships in male and female races







Core Xtep Brand – Mass Market Running



Fluorescent "160X" collection





Douyin Night Run Challenge May 2023 "2,000 KM" running shoe



"Runners never graduate" collection





Xtep x Blacktoes crossover collection

Core Xtep Brand – Basketball and Sustainability



Basketball



"SKY01" basketball shoe



Jeremy Lin signing tour

Zhang Zhenlin

Malik Beasley



Sustainability



Collaboration with China Next Generation Education Foundation



FISU World University Games sponsorship



First Carbon Footprint Label PLA T-shirt and Recycled Fibers T-shirt

Core Xtep Brand – Retail Network and Xtep Kids



Retail network







Ninth-generation store in Kunming, Yunnan province (567 sqm)



Adult branded stores in Mainland China and overseas







Xtep Kids store in Urumqi, Xinjiang Uyghur Autonomous Region (243 sqm)



Kids branded stores in Mainland China

Core Xtep Brand – Strategic Focus

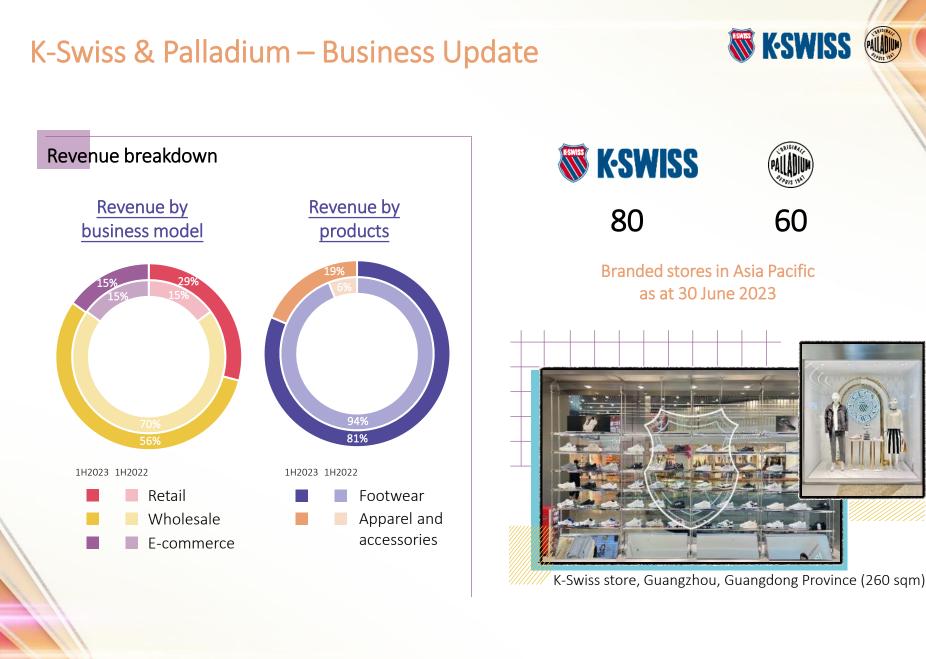
XEP

- Solidify leadership in running through enhancing our running ecosystem and building the largest running community in Mainland China
- Extend its reach from professional to mass market consumers by offering a comprehensive range of value-for-money products
- Deliver immersive customer experiences to showcase the brand DNA in running and raise brand awareness among younger consumers



Business Review Athleisure & Professional Sports





K-Swiss & Palladium – Business Update



Strategies

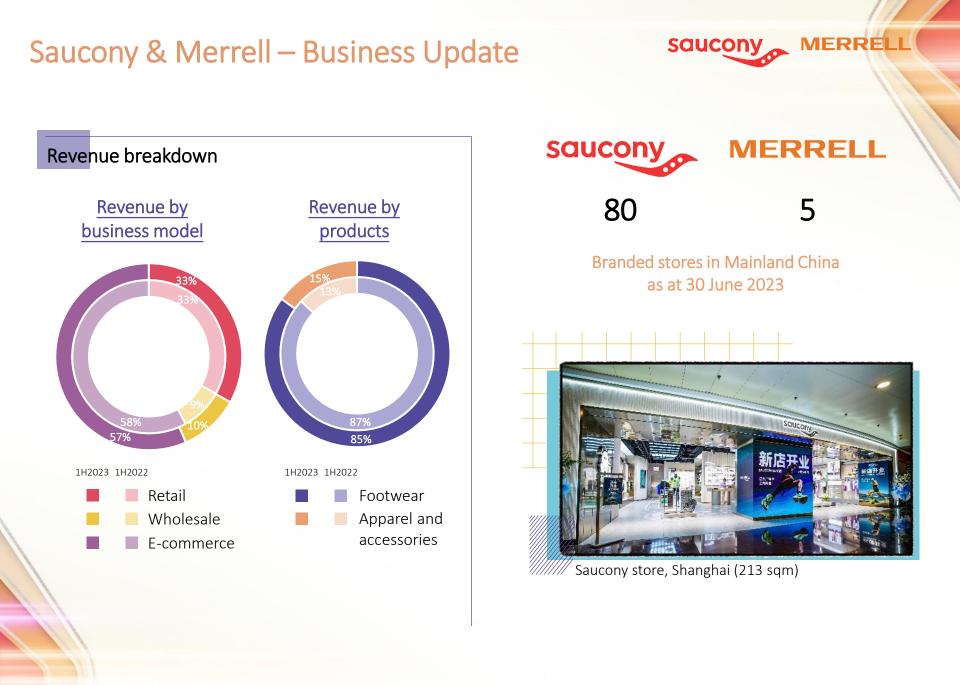
- Strong growth momentum of K-Swiss and Palladium in Mainland China has boosted our confidence in the sustainable development of the segment
- Weakened discretionary spending by consumers in the US and Europe amid rising interest rate has clouded the outlook of the overseas athleisure business
- Accelerate the opening of new stores in higher-tier cities and adjust the product mix



K-Swiss spokesperson Zhang Zhizhen set new records for China's men's singles in tennis

 "Palladium × Jeremy Lin" No.7 capsule collection





Saucony & Merrell – Business Update

Saucony MERRELL

Strategies

- Saucony is the first of all new brands among the Group to turn a profit
- Maximize synergy between the core Xtep brand and Saucony from product innovation and the retail network to marketing
- Drive growth and capitalize on the growing demand for professional sportswear by accelerating new store openings



Saucony became the first brand under the Group to utilize the newly opened Xtep Shanghai Operation Center

Wear rate of Saucony ranked among top three in Wuxi Marathon, Xiamen Marathon and Wuhan Marathon among all international brands







"KINVARA 14" collection

Prospects

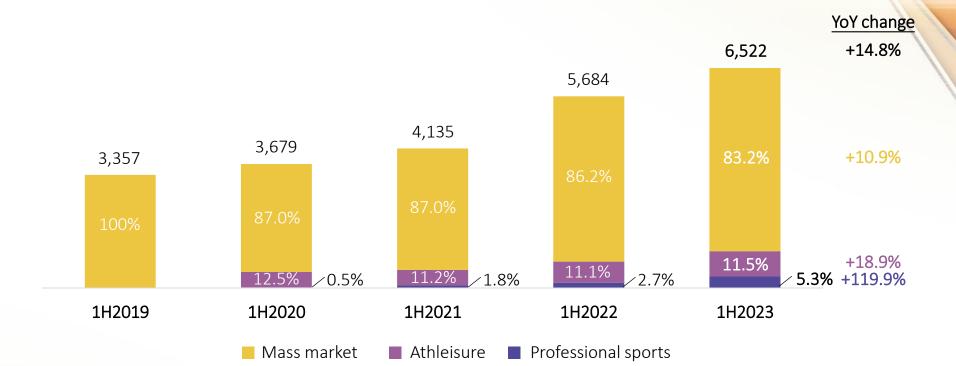
Prospects

- Remain cautiously optimistic about the industry outlook in the second half of 2023 amid economic uncertainties. However, consumers are suspending most of their discretionary spending in favor of mass market brands that offer value-for-money products, allowing the core Xtep brand to reap the maximum benefit
- Our foresight to focus on running, the fastest-growing sport of all categories, coupled with favorable market trends and national policies have reinforced our optimism in the longterm prospect of the sportswear sector and the Group's future growth
- The strong growth momentum of the new brands in Mainland China has boosted our confidence in the sustainable development of the athleisure and professional sports segments



Appendix

Group's Revenue by Brand Nature (RMB m)



RMB m	1H2023	1H2022	YoY change
Mass market	5,430	4,898	▲ 10.9%
Athleisure	748	629	▲ 18.9%
Professional sports	344	157	▲ 119.9%
Overall	6,522	5,684	▲ 14.8%

Group's Net Profit and Income Tax Breakdown



13.8% 10.4% 10.3% 10.2% YoY 6.7% change +12.7% 665 590 463 427 248 1H2019 1H2020 1H2021 1H2022 1H2023 Profit attributable to ordinary equity holders O- As a % to revenue

Inco

Income Tax Breakdown (RMB m)

RMB m	1H2023	1H2022
Tax provision for the period	233	224
Over provision in prior periods	(3)	(5)
Deferred tax	16	74
Total income tax (A)	246	293
Profit before tax (B)	917	882
Effective tax rate = (A) / (B)	26.8%	33.2%

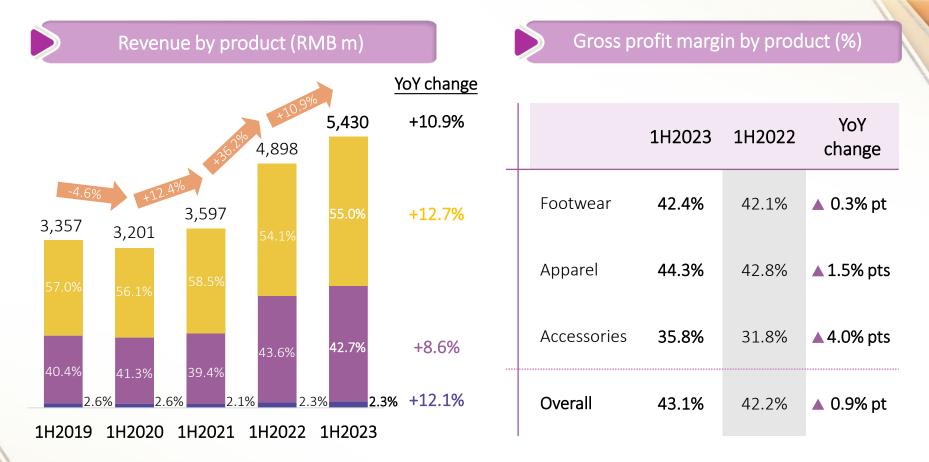
Core Xtep Brand – Income Statement



RMB m	1H2023	1H2022	YoY change
Revenue	5,430	4,898	▲ 10.9%
Gross profit	2,338	2,067	▲ 13.1%
Selling & distribution and general & administrative expenses ("SG&A") ¹	1,568	1,263	▲ 24.1%
Operating profit	1,106	1,008	▲ 9.8%
Net profit	871	773	▲ 12.7%
Gross profit margin	43.1%	42.2%	▲ 0.9% pt
SG&A to revenue ratio	28.9%	25.8%	▲ 3.1% pts
Operating profit margin	20.4%	20.6%	▼ 0.2% pt
Net profit margin	16.0%	15.8%	▲ 0.2% pt

Core Xtep Brand – Revenue and Gross Profit Analysis

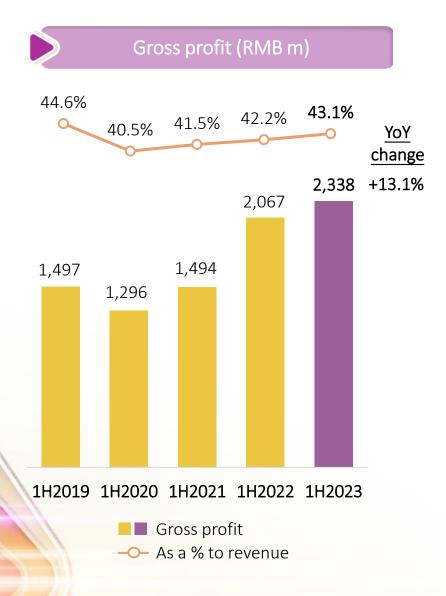


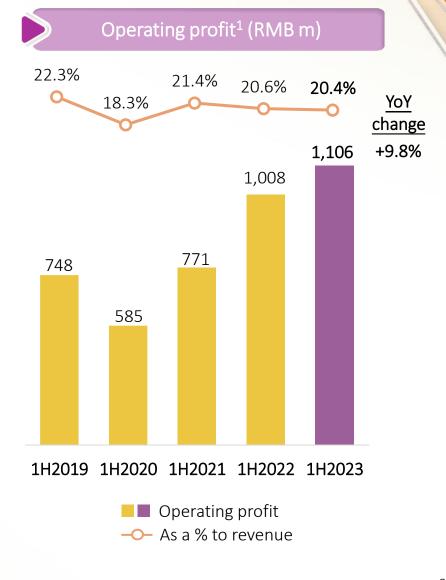




Core Xtep Brand – Profitability Analysis







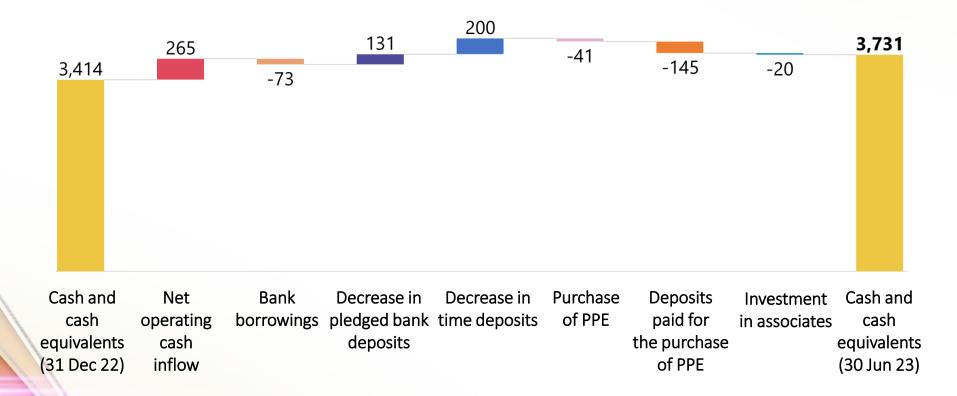
¹ Operating profit excluded corporate expenses

Core Xtep Brand – Mainstream Performance Products





Cash Flow Analysis (RMB m)



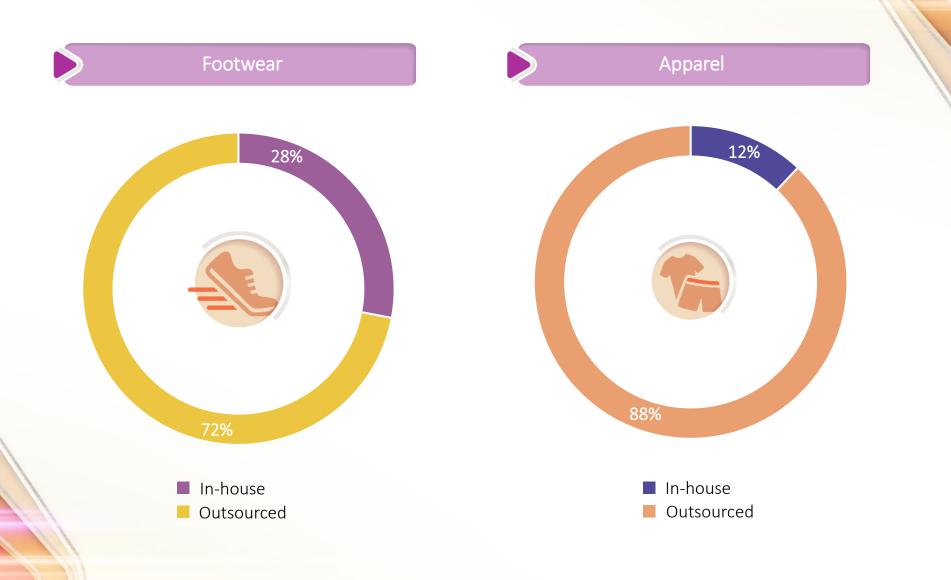
Saucony & Merrell – GAAP to Non-GAAP Measures Reconciliation of Income Statement

RMB m	1H2O23 GAAP	Adjustments	1H2023 Non-GAAP
Revenue	344	N/A	344
Gross profit	145	52	197
Gross profit margin	42.0%	N/A	57.2%
Operating profit	13	6	19
Operating profit margin	3.9%	N/A	5.5%
Net profit	9	10	19
Net profit margin	2.6%	N/A	5.6%

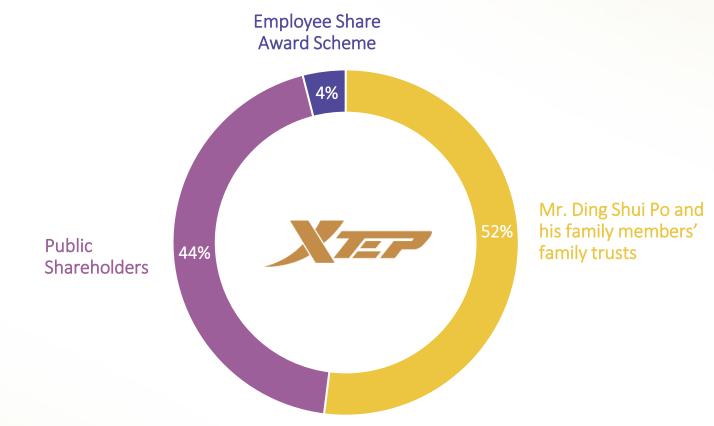
MERRELL

saucony

Group's Production Capacity Allocation



Shareholding Structure as at 30 June 2023



Total no. of issued shares as at 30 June 2023: 2,636,716,923

Disclaimer

This presentation is prepared by Xtep International Holdings Limited (the "Company") and is solely for the purpose of corporate communication and general reference only. The presentation is not intended as an offer to sell, or to solicit an offer to buy or form any basis of investment decision for any class of securities of the Company in any jurisdiction. All such information should not be used or relied on without professional advice. The presentation is a brief summary in nature and do not purport to be a complete description of Company, its business, its current or historical operating results or its future prospects.

This presentation is provided without any warranty or representation of any kind, either expressed or implied. The Company specifically disclaims all responsibilities in respect of any use or reliance of any information, whether financial or otherwise, contained in this presentation.

This presentation contains certain forward-looking statements with respect to the financial condition, results of operations and business of the Company. These forward-looking statements represent the Company's expectations or beliefs concerning future events and involve known and unknown risks and uncertainty that could cause actual results, performance or events to differ materially from those expressed or implied in such statements. Certain statements, such as those that include the words "potential", "estimated", "expect", "anticipates", "objective", "intends", "plans", "believes", "estimates", and similar expressions or variations on such expressions may be considered "forward-looking statements".

Forward-looking statements involve inherent risks and uncertainties. Readers should be cautioned that a number of factors could cause actual results to differ in some instances materially, from those anticipated or implied in any forward-looking statement. Forward-looking statements speak only as of the date they are made, and it should not be assumed that they have been reviewed or updated in the light of new information or future events. Trends and factors that are expected to affect the Company's results of operations are described in the "Financial Analysis", "Business Review" and "Future Plans".